Annual Report to Public

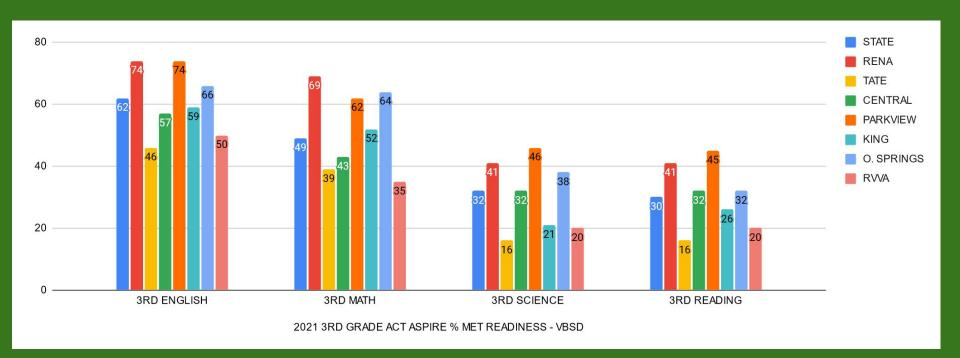
Van Buren School District October 12, 2021

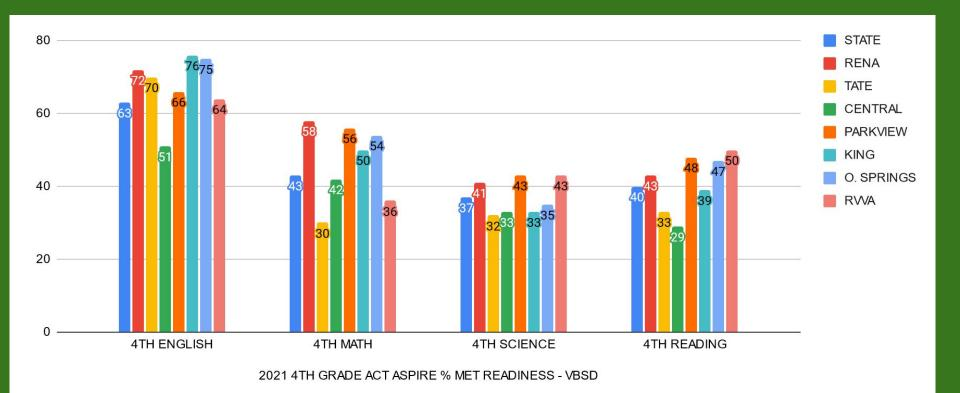
ENROLLMENT

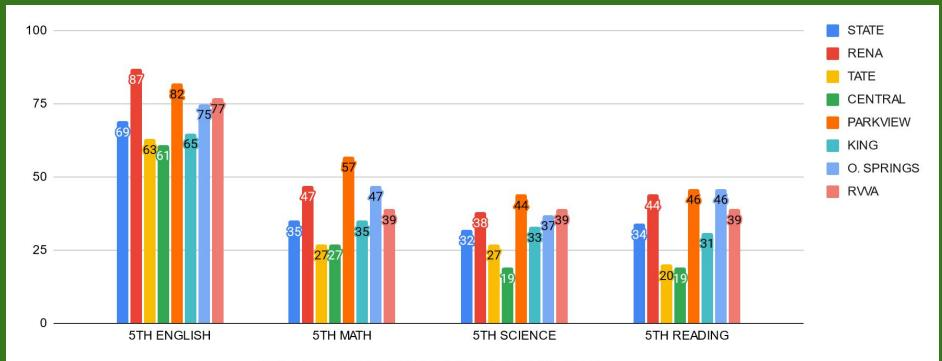
School	Female	Male	Total		
Central ES	211	233	444		
Parkview ES	195	177	372		
King ES	195	209	404		
Oliver Springs ES	207	217	424		
Rena ES	195	228	423		
Tate ES	199	188	387		
Butterfield MS	330	304	634		
Northridge MS	350	351	701		
Freshman Academy	207	237	444		
VBHS	555	583	1138		
RVVA	121	114	235		
Total	2765	2841	5606		

Free/Reduced Meal Status

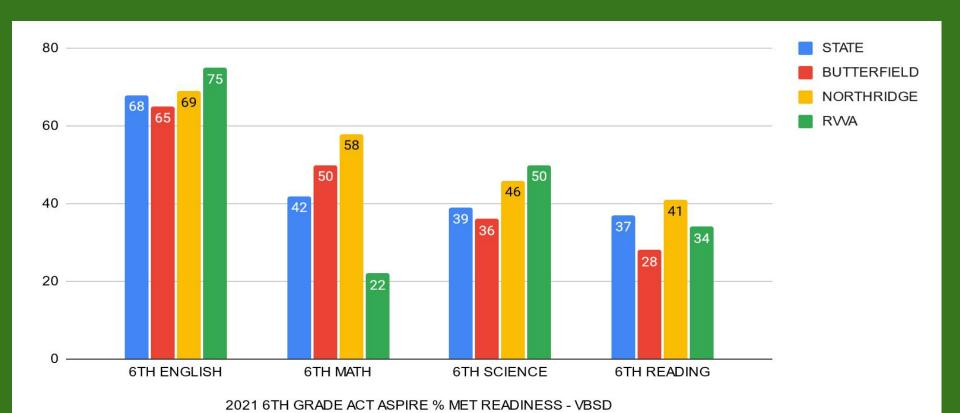
riee/Reduced Meal Status				
School	Percentage Free/Reduced			
Central ES	72.0			
King ES	78.7			
Oliver Springs ES	41.8			
Parkview ES	50.8			
Rena ES	42.3			
Tate ES	65.1			
Butterfield MS	68.9			
Northridge MS	43			
Freshman Academy	52.3			
VBHS	44			
RVVA	66			
Total District	54.6			

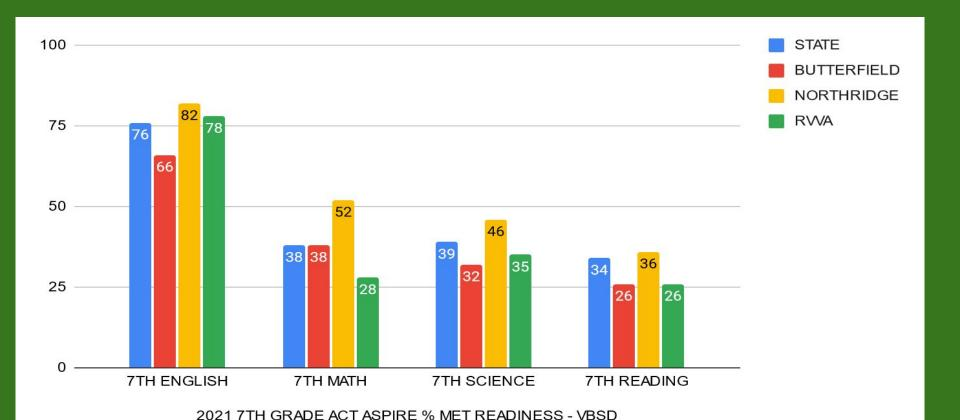


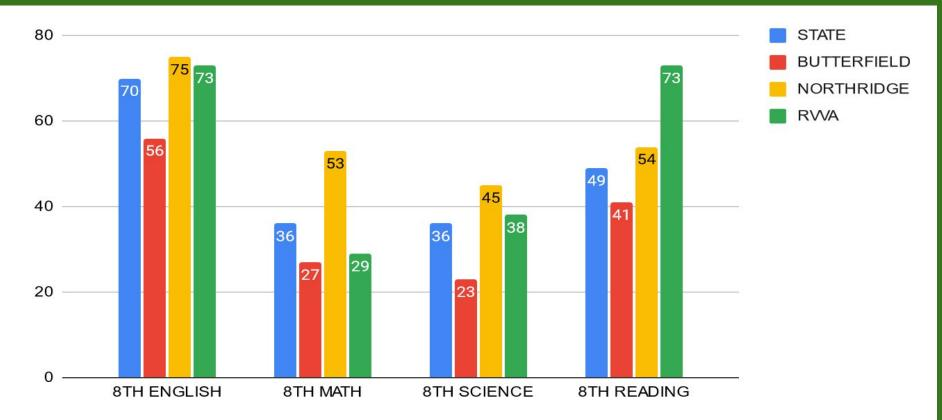




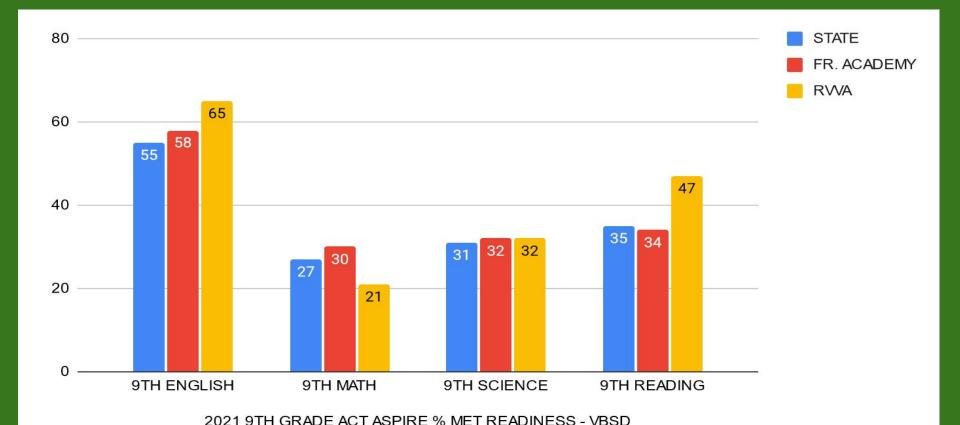
2021 5TH GRADE ACT ASPIRE % MET READINESS - VBSD

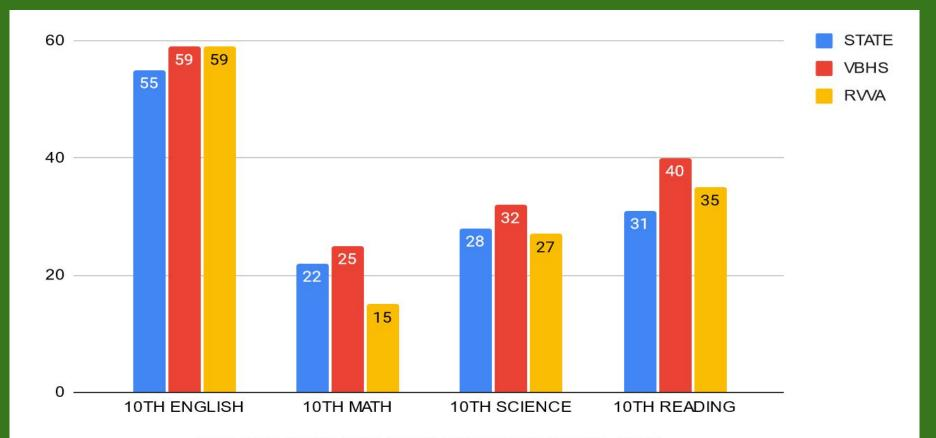






2021 8TH GRADE ACT ASPIRE % MET READINESS - VBSD





2021 10TH GRADE ACT ASPIRE % MET READINESS - VBSD

Concurrent Credit

Courses	<u>Students</u>
WATC- 11 Program of Studies	19
ATU- 7 classes	414
UAFS- 6	42

Advanced Placement

AP 2-D Art & Design	4
AP 3-D Art & Design	4
AP Biology	62
AP Calculus AB	35
AP Chemistry	11
AP Drawing	9
AP Language & Comp.	25
AP Literature & Comp.	70
AP Physics	11
AP Psychology	65
AP Spanish Language	32
AP Statistics	77
AP US Govt & Politics	23
AP US History	45
AP World History	60
AP Computer Science	5
Total	538

Accreditation 2020-2021

<u>School</u>	<u>Status</u>

Central Elementary Accredited
King Elementary Accredited

Oliver Springs Elementary Accredited

Parkview Elementary Accredited

Rena Elementary Accredited

Tate Elementary Accredited

Butterfield Trail Middle Accredited

Northridge Middle Accredited

Freshman Academy Accredited

Van Buren High Accredited

River Valley Virtual Academy Accredited