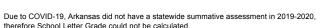


Central Elementary School

School Report Card 2019-2020 913 North 24th St | Van Buren, AR 72956 479-474-9000









The Purpose of the Report Card

The Report Card is a comprehensive report of state and federal accountability and additional reporting requirements. The Report Card is comprised of the School Report Card (state and federal reporting), ESSA School Index (federal accountability), Discipline Act 1015 of 2017 (state reporting), and Waivers. All stakeholders have access to aggregate data, data disaggregated by subgroups and grade levels (where applicable), and comparisons of schools, district, and state. The ESSA law in Section 1111(h)(1)(C)(i) requires states to report, "A clear and concise description of the State's accountability system. The State Accountability System empowers the State and public school districts to assess the effectiveness of student-focused education using multiple factors, measures, and indicators of student achievement and school quality, rather than relying solely on an annual statewide assessment. Stakeholders are encouraged to examine the Report Card and engage in communication with local schools and district.

Overview of the State's accountability system under Title I

Arkansas' ESSA plan was approved January 18, 2018. In this plan, Arkansas utilizes a summative (one final score) accountability system based on the following indicators: weighted achievement, value-added growth and English learner progress toward English language proficiency, cohort graduation rates, and school quality and student success. Arkansas's system is known as the ESSA School Index. As per stakeholder request, the indicators are weighted as noted in https://dese.ade.arkansas.gov/Files/20201126143234_What_is_the_ESSA_School_Index.pdf (https://dese.ade.arkansas.gov/Files/20201126143234_What is the ESSA School Index.pdf) The full ESSA School Index report for each school is located in Report Card - ESSA School Index.

Reporting the N-Size and Subgroup Membership

The ESSA law in Section 1111(h)(1)(C)(i)(l); seeks to determine how many students must be in a group for the data to be used for accountability. Arkansas uses an n size of 15 students to identify student subgroups. This means a school must have a minimum of 15 students in a subgroup to be held accountable for that subgroup. Arkansas reports on six subgroups of students including Black/African American, Hispanic/Latino, White, English Learners, Low-Income, and Special Education as required under federal requirements of Every Student Succeeds Act (ESSA). Arkansas will also report on additional subgroups of students including Gifted and Talented, Military Dependents, Foster, Homeless, and former English Learners in the School Report Card. The ESSA School Index identifies scores for each of the six subgroups of students are available under the School Rating tab (Accountability at-a-Glance Report) and on the ESSA School Index Report under the Reports tab.

Arkansas is committed to student privacy therefore n size of 10 is used for reporting. "N<10" is shown instead of a value if there are fewer than ten students in a subgroup. "RV" is Restricted Value. "RV" is used instead of a value so that information identifiable for individual students will not

How does the state differentiate to support public schools?

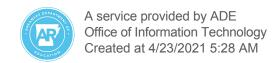
Arkansas is committed to supporting local education agencies to ensure all students are college, career and community ready. Arkansas's approved ESSA plan explains that in addition to supporting all districts and schools, the state will also differentiate support to schools in need of comprehensive support and improvement and schools in need of targeted support and improvement.

Arkansas offers support to schools that are in need of support for consistently underperforming subgroups.

The ESSA law in Section 1111 (h)(1)(C)(i)(IV)(cc) requires states to define consistently underperforming subgroup, as any subgroup, pursuant to ESEA Section 1111(C)(3), in any school that scores at or below the bottom one percent in each of the three prior years. Effective 2018-2019 and annually thereafter, Arkansas will identify schools with one or more subgroups that meet the above definition of consistently underperforming for Targeted Support and Improvement. In addition, ADE provides a statistical report annually that is posted on the Informational Documents webpage under the column Business Rules and Statistics on the ADE website at https://dese.ade.arkansas.gov/Offices/public-school-accountability/every-student-succeeds-act-essa/-informational-documents (https://dese.ade.arkansas.gov/Offices/public-school-accountability/every-student-succeeds-act-essa/-informational-documents).

Arkansas Identifies schools in need of comprehensive support and improvement (CSI).

The ESSA law in Section 1111 (h)(1)(C)(i)(IV)(dd) requires states to identify schools for comprehensive support and Improvement (CSI). (1) All schools will be assigned to one of three grade spans based on each school's grade configuration. (2) Schools receiving Title I, Part A funds will be ranked by ESSA School Index score within their respective grade span. (3) Schools receiving Title I, Part A funds will be SSA School Index scores at or below the ESSA School Index score of the lowest five percent in each grade span will be identified as in need of comprehensive support and improvement. (4) Arkansas will identify schools in need of comprehensive support and improvement in 2018-2019 and every three years thereafter.





Arkansas Identified schools can exit from comprehensive support and improvement.

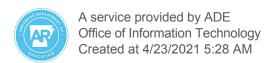
Section 1111 (h)(1)(C)(i)(VI) of the ESSA Law examines how identified schools can exit from comprehensive support and improvement to demonstrate continued progress by exhibiting an upward trend on the ESSA School Index for two or more years and meet or exceed the ESSA School Index score that initially led to identification (the 5% cut score). High schools will be exited from comprehensive support and improvement services after three years if the schools' four-year Adjusted Cohort Graduation Rate is greater than 66.667 percent.

Arkansas schools that have been identified as additional targeted support schools can exit.

Beginning in 2018-2019 (and every three years thereafter), schools will be identified in need of additional targeted support. Arkansas's exit criteria requires the school to demonstrate continued progress by exhibiting an upward trend on the ESSA School Index for two or more years for each identified subgroup of students and meet or exceed the ESSA School Index score that initially led to identification (the 5% cut score).



MODULE: Act	nievement																			
				2017-201						2018-201							2019-202			
	% Tested 2019-2020	In Need of Support	Close	Ready	Exceeding	Ready or Exceeding	In Need of Support	Close	Ready	Exceeding	Ready or Exceeding	District Avg Ready or Exceeding	State Avg Ready or Exceeding	In Need of Support	Close	Ready	Exceeding	Ready or Exceeding	District Avg Ready or Exceeding	State Avg Ready or Exceeding
All Grades All	Students	Reading																		
All Students Percentage of Students	CV						47.72	25.96	15.44	10.88	26.32		41.27	cv	cv	CV	cv	cv		cv
3rd Grade Eng	glish Lang	uage Arts (I	ELA)																	
All Students Percentage of Students	cv	43.24	18.92	18.92	18.92	37.84	51.69	22.47	RV	RV	25.84	37.29	41.00	cv	cv	cv	cv	cv		cv
All Students Nun Students	mber of	48	21	21	21	42	46	20	RV	RV	23			cv	cv	cv	CV	cv		
African American	cv	N<10	N<10	N<10	N<10	N<10	N<10	N<10	N<10	N<10	N<10	41.67	23.40	cv	cv	CV	CV	CV		cv
Hispanic	CV	54.55	RV	RV	9.09	18.18	RV	RV	<5%	18.75	18.75	27.63	34.25	cv	CV	CV	CV	CV		cv
Caucasian	cv	42.86	16.88	18.18	22.08	40.26	49.15	23.73	RV	RV	27.12	38.65	48.23	cv	CV	CV	CV	CV		CV
Economically Disadvantaged	cv	47.13	14.94	19.54	18.39	37.93	60.94	18.75	RV	RV	20.31	30.07	32.57	cv	cv	CV	CV	CV		cv
Non- Economically Disadvantaged	cv	RV	RV	16.67	20.83	37.50	RV	RV	<5%	36.00	40.00	50.60	59.50	CV	cv	CV	cv	cv		cv
Students with Disabilities	CV	60.61	RV	RV	15.15	30.30	RV	RV	6.25	<5%	6.25	14.61	14.51	cv	cv	CV	CV	CV		cv
Students without Disabilities	cv	35.90	23.08	20.51	20.51	41.03	46.58	23.29	RV	RV	30.14	42.56	45.59	CV	cv	cv	cv	cv		cv
Students with the assessment: Nur	-	-	e disabilities	who take an	alternate	RV (RV %)							RV (RV %)							CV (CV %)
Current English Learners (EL)	CV	RV	RV	14.29	7.14	21.43	RV	RV	<5%	20.00	20.00	22.64	33.45	CV	cv	CV	cv	CV		cv
Non-English Learners (includes Former EL Monitored 1-4 years)	cv	42.27	17.53	19.59	20.62	40.21	49.37	24.05	RV	RV	26.58	39.14	42.09	cv	cv	cv	cv	cv		cv
Former English Learner (Monitored 1-4 years)	cv						N<10	N<10	N<10	N<10	N<10	28.57	72.10	cv	cv	cv	cv	cv		cv
Recently Arrived Indicators: Numb			Excluded fr	om Accounta	ability	RV (RV %)							RV (RV %)							(%)
Homeless	cv	N<10	N<10	N<10	N<10	N<10	N<10	N<10	N<10	N<10	N<10	0.00	28.14	cv	cv	cv	cv	cv		cv
Children in Foster Care	cv						N<10	N<10	N<10	N<10	N<10	0.00	28.19	cv	cv	CV	CV	CV		CV

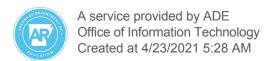




				2017-201	18					2018-201	9						2019-202)		
	% Tested 2019-2020	In Need of Support	Close	Ready	Exceeding	Ready or Exceeding	In Need of Support	Close	Ready	Exceeding	Ready or Exceeding	District Avg Ready or Exceeding	State Avg Ready or Exceeding	In Need of Support	Close	Ready	Exceeding	Ready or Exceeding	District Avg Ready or Exceeding	State Avg Ready or Exceeding
Children with Parent that is Military Connected	cv						N<10	N<10	N<10	N<10	N<10	50.00	51.21	cv	cv	cv	cv	cv		cv
Gifted and Talented	cv	N<10	N<10	N<10	N<10	N<10	N<10	N<10	N<10	N<10	N<10	91.43	88.38	cv	cv	cv	cv	CV		CV
Female Students	cv	43.10	20.69	17.24	18.97	36.21	46.15	RV	RV	23.08	32.69	40.93	46.06	cv	cv	cv	CV	cv		CV
Male Students	CV	43.40	RV	20.75	RV	39.62	59.46	RV	RV	8.11	16.22	32.86	36.21	cv	cv	CV	CV	CV		cv
Migrant	cv	N<10	N<10	N<10	N<10	N<10						100.00		cv	cv	CV	CV	CV		CV



MODULE. ACI	nievement																			
				2017-201	18					2018-201							2019-202	0		
	% Tested 2019-2020	In Need of Support	Close	Ready	Exceeding	Ready or Exceeding	In Need of Support	Close	Ready	Exceeding	Ready or Exceeding	District Avg Ready or Exceeding	State Avg Ready or Exceeding	In Need of Support	Close	Ready	Exceeding	Ready or Exceeding	District Avg Ready or Exceeding	State Avg Ready or Exceeding
3rd Grade Ma																				
All Students Percentage of Students	CV	14.41	29.73	41.44	14.41	55.86	RV	44.94	29.21	RV	39.33	59.11	61.47	cv	cv	CV	cv	cv		CV
All Students Nun Students	mber of	16	33	46	16	62	RV	40	26	RV	35			cv	cv	cv	CV	cv		
African American	CV	N<10	N<10	N<10	N<10	N<10	N<10	N<10	N<10	N<10	N<10	66.67	42.53	cv	cv	cv	CV	cv		cv
Hispanic	CV	RV	RV	45.45	18.18	63.64	RV	RV	37.50	6.25	43.75	46.05	54.19	cv	CV	CV	CV	CV		cv
Caucasian	cv	RV	32.47	40.26	RV	51.95	RV	45.76	30.51	RV	38.98	60.43	69.28	cv	cv	cv	cv	cv		cv
Economically Disadvantaged	CV	16.09	28.74	41.38	13.79	55.17	RV	50.00	21.88	RV	31.25	50.33	53.69	CV	cv	CV	CV	CV		cv
Non- Economically Disadvantaged	CV	RV	RV	41.67	16.67	58.33	RV	RV	48.00	12.00	60.00	75.30	78.53	cv	cv	cv	cv	cv		CV
Students with Disabilities	CV	33.33	RV	30.30	RV	39.39	RV	RV	6.25	6.25	12.50	25.84	24.28	cv	cv	CV	CV	CV		cv
Students without Disabilities	CV	RV	30.77	46.15	RV	62.82	RV	45.21	34.25	RV	45.21	66.84	67.92	cv	cv	CV	cv	cv		cv
Students with the assessment: Nur	-	-	e disabilities	who take ar	n alternate	RV (RV %)							RV (RV %)							CV (CV %)
Current English Learners (EL)	CV	RV	RV	50.00	14.29	64.29	RV	RV	40.00	10.00	50.00	49.06	53.06	cv	cv	CV	cv	CV		CV
Non-English Learners (includes Former EL Monitored 1-4 years)	cv	14.43	30.93	40.21	14.43	54.64	RV	46.84	27.85	RV	37.97	60.38	62.68	cv	cv	CV	CV	CV		CV
Former English Learner (Monitored 1-4 years)	cv						N<10	N<10	N<10	N<10	N<10	42.86	89.60	cv	CV	cv	cv	cv		cv
Recently Arrived Indicators: Numb			Excluded fr	om Accounta	ability	RV (RV %)							RV (RV %)							(%)
Homeless	cv	N<10	N<10	N<10	N<10	N<10	N<10	N<10	N<10	N<10	N<10	33.33	47.87	cv	cv	cv	cv	cv		cv
Children in Foster Care	cv						N<10	N<10	N<10	N<10	N<10	0.00	46.28	cv	cv	CV	cv	cv		cv
Children with Parent that is Military Connected	cv						N<10	N<10	N<10	N<10	N<10	66.67	74.17	cv	cv	cv	cv	cv		cv





				2017-201	18					2018-201	9						2019-202	0		
	% Tested 2019-2020	In Need of Support	Close	Ready	Exceeding	Ready or Exceeding	In Need of Support	Close	Ready	Exceeding	Ready or Exceeding	District Avg Ready or Exceeding	State Avg Ready or Exceeding	In Need of Support	Close	Ready	Exceeding	Ready or Exceeding	District Avg Ready or Exceeding	State Avg Ready or Exceeding
Gifted and Talented	cv	N<10	N<10	N<10	N<10	N<10	N<10	N<10	N<10	N<10	N<10	97.14	96.56	cv	cv	cv	cv	cv		cv
Female Students	cv	RV	20.69	44.83	RV	60.34	RV	38.46	34.62	RV	40.38	60.23	62.75	cv	cv	cv	cv	cv		CV
Male Students	cv	RV	39.62	37.74	RV	50.94	RV	54.05	RV	16.22	37.84	57.75	60.26	cv	CV	cv	cv	cv		cv
Migrant	CV	N<10	N<10	N<10	N<10	N<10						100.00		cv	cv	CV	CV	CV		CV



WIODULE: AC																				
				2017-201	18					2018-201							2019-2020			
	% Tested 2019-2020	In Need of Support	Close	Ready	Exceeding	Ready or Exceeding	In Need of Support	Close	Ready	Exceeding	Ready or Exceeding	District Avg Ready or Exceeding	State Avg Ready or Exceeding	In Need of Support	Close	Ready	Exceeding	Ready or Exceeding	District Avg Ready or Exceeding	State Avg Ready or Exceeding
3rd Grade Sci	ience																			
All Students Percentage of Students	CV	58.65	14.42	12.50	14.42	26.92	65.17	15.73	RV	RV	19.10	34.04	39.11	cv	cv	cv	cv	cv		cv
All Students Nun Students	mber of	61	15	13	15	28	58	14	RV	RV	17			cv	cv	cv	CV	cv		
African American	cv	N<10	N<10	N<10	N<10	N<10	N<10	N<10	N<10	N<10	N<10	33.33	18.73	cv	cv	CV	CV	cv		CV
Hispanic	cv	RV	RV	<5%	<5%	<5%	RV	RV	6.25	6.25	12.50	19.48	29.68	CV	cv	CV	CV	CV		CV
Caucasian	cv	59.15	RV	RV	16.90	30.99	61.02	RV	16.95	RV	22.03	36.20	48.17	cv	cv	cv	CV	CV		CV
Economically Disadvantaged	CV	64.20	13.58	RV	RV	22.22	73.44	17.19	RV	RV	9.38	25.16	30.43	cv	cv	CV	CV	CV		CV
Non- Economically Disadvantaged	cv	RV	RV	21.74	21.74	43.48	44.00	RV	RV	12.00	44.00	50.30	58.17	cv	cv	CV	cv	CV		CV
Students with Disabilities	cv	RV	RV	<5%	7.69	11.54	RV	RV	<5%	<5%	<5%	11.24	14.16	cv	cv	CV	CV	cv		CV
Students without Disabilities	cv	52.56	15.38	15.38	16.67	32.05	61.64	RV	16.44	RV	23.29	39.32	43.44	CV	cv	CV	cv	cv		cv
Students with the assessment: Nu	-	-	disabilities	who take ar	n alternate	RV (RV %)							RV (RV %)							CV (CV %)
Current English Learners (EL)	cv	RV	RV	14.29	<5%	14.29	RV	RV	<5%	10.00	10.00	18.87	28.20	cv	cv	cv	CV	cv		CV
Non-English Learners (includes Former EL Monitored 1-4 years)	CV	57.78	13.33	12.22	16.67	28.89	63.29	16.46	RV	RV	20.25	35.95	40.69	CV	cv	CV	cv	cv		cv
Former English Learner (Monitored 1-4 years)	cv						N<10	N<10	N<10	N<10	N<10	28.57	63.79	cv	cv	cv	cv	cv		cv
Recently Arrived	-		Excluded fr	om Accounta	ability	RV (RV %)							RV (RV %)							(%)
Indicators: Numb	CV (Percent)	N<10	N<10	N<10	N<10	N<10	N<10	N<10	N<10	N<10	N<10	0.00	25.85	cv	CV	CV	CV	cv		CV
Children in Foster Care	cv						N<10	N<10	N<10	N<10	N<10	0.00	28.34	cv	cv	cv	cv	cv		cv
Children with Parent that is Military Connected	cv						N<10	N<10	N<10	N<10	N<10	50.00	52.32	cv	cv	cv	cv	cv		cv



				2017-201	8					2018-201	9						2019-202	0		
	% Tested 2019-2020	In Need of Support	Close	Ready	Exceeding	Ready or Exceeding	In Need of Support	Close	Ready	Exceeding	Ready or Exceeding	District Avg Ready or Exceeding	State Avg Ready or Exceeding	In Need of Support	Close	Ready	Exceeding	Ready or Exceeding	District Avg Ready or Exceeding	State Avg Ready or Exceeding
Gifted and Talented	cv	N<10	N<10	N<10	N<10	N<10	N<10	N<10	N<10	N<10	N<10	94.29	87.58	cv	cv	cv	cv	cv		cv
Female Students	cv	63.16	17.54	RV	RV	19.30	69.23	RV	RV	5.77	21.15	33.08	38.62	cv	cv	cv	cv	cv		cv
Male Students	cv	53.19	RV	21.28	RV	36.17	59.46	RV	RV	5.41	16.22	35.21	39.57	cv	CV	cv	cv	cv		cv
Migrant	cv	N<10	N<10	N<10	N<10	N<10						0.00		cv	cv	CV	CV	CV		CV



MODULE: Ac	hievement																			
				2017-201						2018-201							2019-202			
	% Tested 2019-2020	In Need of Support	Close	Ready	Exceeding	Ready or Exceeding	In Need of Support	Close	Ready	Exceeding	Ready or Exceeding	District Avg Ready or Exceeding	State Avg Ready or Exceeding	In Need of Support	Close	Ready	Exceeding	Ready or Exceeding	District Avg Ready or Exceeding	State Avg Ready or Exceeding
4th Grade En	glish Lang	uage Arts (I	ELA)																	
All Students Percentage of Students	cv	44.19	23.26	19.77	12.79	32.56	43.64	24.55	19.09	12.73	31.82	42.77	44.98	cv	cv	CV	cv	cv		cv
All Students Nur Students	mber of	38	20	17	11	28	48	27	21	14	35			cv	cv	CV	cv	cv		
African American	cv	N<10	N<10	N<10	N<10	N<10	N<10	N<10	N<10	N<10	N<10	50.00	27.02	cv	cv	cv	CV	cv		cv
Hispanic	cv	RV	RV	22.22	27.78	50.00	RV	RV	19.05	9.52	28.57	33.70	36.26	cv	cv	cv	CV	cv		cv
Caucasian	cv	44.83	24.14	RV	RV	31.03	41.10	30.14	15.07	13.70	28.77	44.25	52.79	cv	CV	CV	cv	CV		CV
Economically Disadvantaged	cv	45.71	21.43	RV	RV	32.86	46.25	22.50	RV	RV	31.25	34.74	35.92	cv	cv	CV	CV	CV		CV
Non- Economically Disadvantaged	cv	RV	RV	18.75	12.50	31.25	36.67	RV	RV	16.67	33.33	56.82	64.30	cv	cv	CV	cv	CV		CV
Students with Disabilities	cv	RV	RV	25.00	6.25	31.25	RV	RV	9.09	<5%	9.09	10.14	13.41	cv	cv	cv	cv	cv		cv
Students without Disabilities	cv	41.43	25.71	18.57	14.29	32.86	34.09	28.41	21.59	15.91	37.50	48.19	50.44	cv	cv	cv	CV	cv		cv
Students with th assessment: Nu	-	-	e disabilities	who take ar	alternate	RV (RV %)							RV (RV %)							CV (CV %)
Current English Learners (EL)	cv	N<10	N<10	N<10	N<10	N<10	RV	RV	25.00	12.50	37.50	32.89	33.78	cv	cv	cv	cv	cv		CV
Non-English Learners (includes Former EL Monitored 1-4 years)	cv	45.57	22.78	18.99	12.66	31.65	42.55	26.60	18.09	12.77	30.85	44.61	46.57	cv	cv	CV	cv	cv		cv
Former English Learner (Monitored 1-4 years)	cv						N<10	N<10	N<10	N<10	N<10	76.92	71.49	cv	cv	CV	CV	CV		cv
Recently Arrived Indicators: Num	•	,	Excluded fr	om Accounta	ability	RV (RV %)							RV (RV %)							(%)
Homeless	cv	N<10	N<10	N<10	N<10	N<10	N<10	N<10	N<10	N<10	N<10	8.33	30.47	CV	CV	CV	CV	CV		CV
Children in Foster Care	cv						N<10	N<10	N<10	N<10	N<10	0.00	28.95	cv	cv	CV	cv	CV		cv
Children with Parent that is Military Connected	cv											80.00		cv	cv	cv	CV	cv		cv



				2017-201	8					2018-201	9						2019-202	0		
	% Tested 2019-2020	In Need of Support	Close	Ready	Exceeding	Ready or Exceeding	In Need of Support	Close	Ready	Exceeding	Ready or Exceeding	District Avg Ready or Exceeding	State Avg Ready or Exceeding	In Need of Support	Close	Ready	Exceeding	Ready or Exceeding	District Avg Ready or Exceeding	State Avg Ready or Exceeding
Gifted and Talented	cv	N<10	N<10	N<10	N<10	N<10	N<10	N<10	N<10	N<10	N<10	87.50	91.19	cv	cv	cv	cv	cv		cv
Female Students	cv	40.00	31.43	RV	RV	28.57	41.82	27.27	RV	RV	30.91	45.26	50.06	cv	cv	cv	cv	cv		cv
Male Students	cv	47.06	RV	19.61	RV	35.29	45.45	RV	23.64	RV	32.73	40.48	40.24	cv	cv	cv	cv	cv		cv
Migrant	cv						N<10	N<10	N<10	N<10	N<10	18.18	25.08	cv	cv	CV	CV	CV		cv



MODULE: Ac	hievement																			
				2017-201						2018-201							2019-202			
	% Tested 2019-2020	In Need of Support	Close	Ready	Exceeding	Ready or Exceeding	In Need of Support	Close	Ready	Exceeding	Ready or Exceeding	District Avg Ready or Exceeding	State Avg Ready or Exceeding	In Need of Support	Close	Ready	Exceeding	Ready or Exceeding	District Avg Ready or Exceeding	State Avg Ready or Exceeding
4th Grade Ma																				
All Students Percentage of Students	CV	RV	37.21	38.37	RV	53.49	RV	40.00	40.00	RV	47.27	53.51	53.37	cv	cv	cv	cv	cv		cv
All Students Nun Students	mber of	RV	32	33	RV	46	RV	44	44	RV	52			cv	cv	cv	CV	cv		
African American	CV	N<10	N<10	N<10	N<10	N<10	N<10	N<10	N<10	N<10	N<10	40.00	30.31	cv	cv	CV	CV	cv		CV
Hispanic	cv	RV	RV	22.22	33.33	55.56	RV	RV	47.62	<5%	52.38	51.09	50.45	cv	cv	cv	cv	CV		cv
Caucasian	cv	RV	32.76	46.55	RV	56.90	RV	39.73	39.73	RV	46.58	54.87	61.45	CV	cv	cv	CV	CV		CV
Economically Disadvantaged	cv	RV	41.43	34.29	RV	50.00	RV	41.25	43.75	RV	47.50	45.13	45.01	CV	cv	CV	CV	CV		CV
Non- Economically Disadvantaged	CV	RV	RV	56.25	12.50	68.75	RV	36.67	RV	16.67	46.67	68.18	71.21	CV	cv	CV	cv	CV		CV
Students with Disabilities	CV	RV	RV	50.00	12.50	62.50	RV	RV	9.09	<5%	9.09	18.84	20.00	cv	cv	CV	CV	CV		CV
Students without Disabilities	cv	RV	38.57	35.71	RV	51.43	RV	34.09	47.73	RV	56.82	59.28	59.15	cv	cv	cv	CV	cv		cv
Students with the assessment: Nu	•	•	disabilities	who take ar	n alternate	RV (RV %)							RV (RV %)							CV (CV %)
Current English Learners (EL)	cv	N<10	N<10	N<10	N<10	N<10	RV	RV	50.00	6.25	56.25	51.32	49.98	cv	cv	cv	cv	cv		cv
Non-English Learners (includes Former EL Monitored 1-4 years)	cv	RV	34.18	40.51	RV	55.70	RV	40.43	38.30	RV	45.74	53.92	53.85	cv	cv	CV	cv	cv		CV
Former English Learner (Monitored 1-4 years)	cv						N<10	N<10	N<10	N<10	N<10	84.62	79.88	cv	cv	cv	CV	cv		CV
Recently Arrived Indicators: Number	-		Excluded fr	rom Accounta	ability	RV (RV %)							RV (RV %)							(%)
Homeless	cv	N<10	N<10	N<10	N<10	N<10	N<10	N<10	N<10	N<10	N<10	25.00	37.75	cv	cv	cv	cv	cv		cv
Children in Foster Care	CV						N<10	N<10	N<10	N<10	N<10	0.00	40.00	cv	cv	CV	CV	cv		cv
Children with Parent that is Military Connected	cv											100.00		cv	cv	cv	cv	cv		cv



				2017-201	8					2018-201	9						2019-202	0		
	% Tested 2019-2020	In Need of Support	Close	Ready	Exceeding	Ready or Exceeding	In Need of Support	Close	Ready	Exceeding	Ready or Exceeding	District Avg Ready or Exceeding	State Avg Ready or Exceeding	In Need of Support	Close	Ready	Exceeding	Ready or Exceeding	District Avg Ready or Exceeding	State Avg Ready or Exceeding
Gifted and Talented	cv	N<10	N<10	N<10	N<10	N<10	N<10	N<10	N<10	N<10	N<10	96.88	92.26	cv	cv	cv	cv	cv		cv
Female Students	cv	RV	42.86	31.43	RV	42.86	RV	32.73	41.82	RV	54.55	55.60	53.08	cv	cv	cv	cv	cv		cv
Male Students	cv	RV	33.33	43.14	RV	60.78	RV	47.27	38.18	RV	40.00	51.59	53.64	cv	cv	cv	cv	cv		cv
Migrant	cv						N<10	N<10	N<10	N<10	N<10	54.55	38.80	cv	cv	CV	CV	CV		CV



MODULE: Ac	hievement																			
										2018-201							2019-2020			
	% Tested 2019-2020	In Need of Support	Close	Ready	Exceeding	Ready or Exceeding	In Need of Support	Close	Ready	Exceeding	Ready or Exceeding	District Avg Ready or Exceeding	State Avg Ready or Exceeding	In Need of Support	Close	Ready	Exceeding	Ready or Exceeding	District Avg Ready or Exceeding	State Avg Ready or Exceeding
4th Grade Sci	ence																			
All Students Percentage of Students	CV	39.51	32.10	13.58	14.81	28.40	47.27	26.36	RV	RV	26.36	39.67	41.97	cv	cv	CV	cv	cv		cv
All Students Nur Students	nber of	32	26	11	12	23	52	29	RV	RV	29			cv	cv	cv	CV	CV		
African American	CV	N<10	N<10	N<10	N<10	N<10	N<10	N<10	N<10	N<10	N<10	30.00	21.29	cv	cv	CV	CV	CV		CV
Hispanic	CV	RV	RV	23.53	23.53	47.06	RV	RV	23.81	<5%	23.81	33.70	33.93	CV	cv	CV	CV	CV		cv
Caucasian	cv	42.59	31.48	RV	RV	25.93	46.58	24.66	RV	RV	28.77	42.18	50.74	cv	CV	cv	CV	CV		CV
Economically Disadvantaged	CV	39.39	36.36	RV	RV	24.24	52.50	25.00	RV	RV	22.50	31.82	33.20	cv	CV	CV	CV	CV		CV
Non- Economically Disadvantaged	cv	RV	RV	33.33	13.33	46.67	33.33	RV	RV	13.33	36.67	53.41	60.68	cv	cv	cv	cv	cv		cv
Students with Disabilities	CV	RV	RV	<5%	<5%	<5%	RV	RV	<5%	<5%	<5%	11.59	13.55	cv	cv	CV	CV	CV		CV
Students without Disabilities	cv	32.86	34.29	15.71	17.14	32.86	38.64	29.55	RV	RV	31.82	44.34	46.89	cv	cv	cv	cv	cv		CV
Students with th assessment: Nu	-	-	e disabilities	who take ar	n alternate	RV (RV %)							RV (RV %)							CV (CV %)
Current English Learners (EL)	cv	N<10	N<10	N<10	N<10	N<10	RV	RV	31.25	<5%	31.25	31.58	31.32	cv	cv	cv	CV	cv		cv
Non-English Learners (includes Former EL Monitored 1-4 years)	CV	39.19	32.43	RV	RV	28.38	48.94	25.53	RV	RV	25.53	41.18	43.48	CV	cv	CV	cv	CV		cv
Former English Learner (Monitored 1-4 years)	cv						N<10	N<10	N<10	N<10	N<10	84.62	61.69	cv	cv	cv	cv	cv		cv
Recently Arrived Indicators: Numl	ū	, ,	Excluded fi	rom Accounta	ability	RV (RV %)							RV (RV %)							(%)
Homeless	cv	N<10	N<10	N<10	N<10	N<10	N<10	N<10	N<10	N<10	N<10	8.33	29.28	cv	cv	cv	cv	cv		cv
Children in Foster Care	cv						N<10	N<10	N<10	N<10	N<10	0.00	28.27	cv	cv	cv	cv	cv		cv
Children with Parent that is Military Connected	cv											60.00		cv	cv	cv	cv	cv		cv



				2017-201	8					2018-201	9						2019-2020	0		
	% Tested 2019-2020	In Need of Support	Close	Ready	Exceeding	Ready or Exceeding	In Need of Support	Close	Ready	Exceeding	Ready or Exceeding	District Avg Ready or Exceeding	State Avg Ready or Exceeding	In Need of Support	Close	Ready	Exceeding	Ready or Exceeding	District Avg Ready or Exceeding	State Avg Ready or Exceeding
Gifted and Talented	cv	N<10	N<10	N<10	N<10	N<10	N<10	N<10	N<10	N<10	N<10	100.00	88.18	cv	cv	cv	CV	CV		cv
Female Students	cv	51.43	RV	RV	11.43	22.86	50.91	RV	20.00	RV	29.09	39.66	41.26	cv	cv	cv	CV	cv		cv
Male Students	cv	30.43	36.96	RV	RV	32.61	43.64	32.73	RV	RV	23.64	39.68	42.63	cv	CV	cv	cv	CV		cv
Migrant	CV						N<10	N<10	N<10	N<10	N<10	27.27	23.75	cv	cv	CV	CV	CV		cv



MODULE: Ac	hievement																			
				2017-201						2018-201							2019-202	0		
	% Tested 2019-2020	In Need of Support	Close	Ready	Exceeding	Ready or Exceeding	In Need of Support	Close	Ready	Exceeding	Ready or Exceeding	District Avg Ready or Exceeding	State Avg Ready or Exceeding	In Need of Support	Close	Ready	Exceeding	Ready or Exceeding	District Avg Ready or Exceeding	State Avg Ready or Exceeding
5th Grade En			ELA)																	
All Students Percentage of Students	CV	28.24	27.06	28.24	16.47	44.71	36.96	26.09	23.91	13.04	36.96	43.91	44.42	cv	cv	CV	cv	cv		cv
All Students Nur Students	mber of	24	23	24	14	38	34	24	22	12	34			cv	cv	cv	CV	cv		
African American	cv	N<10	N<10	N<10	N<10	N<10	N<10	N<10	N<10	N<10	N<10	28.57	24.65	CV	cv	CV	CV	cv		cv
Hispanic	cv	RV	RV	36.84	15.79	52.63	RV	RV	31.58	21.05	52.63	38.46	38.79	CV	CV	CV	CV	cv		cv
Caucasian	CV	25.81	32.26	25.81	16.13	41.94	39.68	28.57	RV	RV	31.75	44.69	52.14	CV	CV	CV	CV	CV		CV
Economically Disadvantaged	CV	RV	33.87	27.42	RV	40.32	37.68	27.54	RV	RV	34.78	34.90	34.87	cv	cv	cv	cv	cv		CV
Non- Economically Disadvantaged	CV	RV	RV	30.43	26.09	56.52	RV	RV	30.43	13.04	43.48	60.49	64.36	CV	CV	CV	CV	CV		CV
Students with Disabilities	cv	RV	RV	27.78	11.11	38.89	RV	RV	7.14	<5%	7.14	3.33	11.12	CV	cv	CV	CV	cv		cv
Students without Disabilities	CV	22.39	31.34	28.36	17.91	46.27	26.92	30.77	26.92	15.38	42.31	50.00	49.74	cv	cv	cv	cv	cv		CV
Students with th assessment: Nu	-	-	e disabilities	who take ar	alternate	RV (RV %)							RV (RV %)							CV (CV %)
Current English Learners (EL)	cv	N<10	N<10	N<10	N<10	N<10	N<10	N<10	N<10	N<10	N<10	44.44	35.87	cv	cv	cv	cv	cv		cv
Non-English Learners (includes Former EL Monitored 1-4 years)	cv	25.00	28.95	27.63	18.42	46.05	38.82	28.24	18.82	14.12	32.94	43.83	45.53	CV	cv	CV	CV	CV		cv
Former English Learner (Monitored 1-4 years)	cv						N<10	N<10	N<10	N<10	N<10	92.31	67.64	cv	cv	CV	cv	cv		cv
Recently Arrived Indicators: Numl	•	,	Excluded fr	om Accounta	ability	RV (RV %)							RV (RV %)							(%)
Homeless	cv						N<10	N<10	N<10	N<10	N<10	40.00	29.55	cv	cv	cv	cv	cv		cv
Children in Foster Care	CV						N<10	N<10	N<10	N<10	N<10	0.00	31.91	cv	cv	CV	CV	cv		cv
Children with Parent that is Military Connected	cv													cv	cv	cv	cv	CV		cv



				2017-201	8					2018-201	9						2019-202	0		
	% Tested 2019-2020	In Need of Support	Close	Ready	Exceeding	Ready or Exceeding	In Need of Support	Close	Ready	Exceeding	Ready or Exceeding	District Avg Ready or Exceeding	State Avg Ready or Exceeding	In Need of Support	Close	Ready	Exceeding	Ready or Exceeding	District Avg Ready or Exceeding	State Avg Ready or Exceeding
Gifted and Talented	cv	N<10	N<10	N<10	N<10	N<10	N<10	N<10	N<10	N<10	N<10	91.43	89.86	cv	cv	cv	cv	cv		cv
Female Students	cv	RV	30.30	RV	27.27	48.48	RV	RV	39.47	13.16	52.63	52.17	50.99	cv	cv	cv	cv	cv		cv
Male Students	cv	32.69	RV	32.69	RV	42.31	46.30	27.78	RV	RV	25.93	35.65	38.12	cv	CV	cv	cv	cv		CV
Migrant	CV	N<10	N<10	N<10	N<10	N<10						37.50		cv	cv	CV	CV	CV		CV



MODULE: Ac	hievement																			
				2017-201						2018-201							2019-202			
	% Tested 2019-2020	In Need of Support	Close	Ready	Exceeding	Ready or Exceeding	In Need of Support	Close	Ready	Exceeding	Ready or Exceeding	District Avg Ready or Exceeding	State Avg Ready or Exceeding	In Need of Support	Close	Ready	Exceeding	Ready or Exceeding	District Avg Ready or Exceeding	State Avg Ready or Exceeding
5th Grade Ma	thematics																			
All Students Percentage of Students	CV	RV	40.00	44.71	RV	55.29	RV	40.22	40.22	RV	50.00	55.00	48.82	cv	cv	CV	cv	cv		cv
All Students Nur Students	mber of	RV	34	38	RV	47	RV	37	37	RV	46			cv	cv	CV	cv	cv		
African American	cv	N<10	N<10	N<10	N<10	N<10	N<10	N<10	N<10	N<10	N<10	35.71	25.89	cv	cv	cv	CV	cv		cv
Hispanic	cv	RV	RV	57.89	5.26	63.16	RV	RV	42.11	10.53	52.63	49.45	44.97	cv	cv	cv	CV	cv		cv
Caucasian	CV	RV	41.94	41.94	RV	53.23	RV	41.27	41.27	RV	47.62	56.59	57.29	cv	CV	CV	cv	CV		cv
Economically Disadvantaged	CV	RV	40.32	45.16	RV	54.84	RV	42.03	39.13	RV	49.28	48.32	39.40	cv	cv	cv	CV	cv		CV
Non- Economically Disadvantaged	cv	RV	RV	43.48	13.04	56.52	RV	RV	43.48	8.70	52.17	67.28	68.49	cv	cv	CV	cv	CV		CV
Students with Disabilities	cv	RV	RV	33.33	16.67	50.00	RV	RV	7.14	<5%	7.14	5.00	12.66	cv	cv	cv	cv	cv		cv
Students without Disabilities	cv	RV	38.81	47.76	RV	56.72	RV	37.18	46.15	RV	57.69	62.50	54.60	cv	cv	cv	CV	cv		cv
Students with th assessment: Nu	-	-	e disabilities	who take ar	alternate	RV (RV %)							RV (RV %)							CV (CV %)
Current English Learners (EL)	cv	N<10	N<10	N<10	N<10	N<10	N<10	N<10	N<10	N<10	N<10	53.97	42.92	cv	cv	cv	cv	cv		CV
Non-English Learners (includes Former EL Monitored 1-4 years)	cv	RV	38.16	46.05	RV	57.89	RV	40.00	38.82	RV	49.41	55.16	49.58	cv	cv	CV	cv	cv		cv
Former English Learner (Monitored 1-4 years)	cv						N<10	N<10	N<10	N<10	N<10	84.62	74.01	cv	cv	cv	cv	cv		cv
Recently Arrived Indicators: Numl	•	,	Excluded fr	om Accounta	ability	RV (RV %)							RV (RV %)							(%)
Homeless	cv						N<10	N<10	N<10	N<10	N<10	60.00	33.02	cv	cv	cv	cv	cv		cv
Children in Foster Care	CV						N<10	N<10	N<10	N<10	N<10	0.00	29.10	cv	cv	CV	CV	cv		cv
Children with Parent that is Military Connected	cv													cv	cv	cv	CV	cv		cv



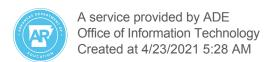
				2017-201	18					2018-201	9						2019-202	0		
	% Tested 2019-2020	In Need of Support	Close	Ready	Exceeding	Ready or Exceeding	In Need of Support	Close	Ready	Exceeding	Ready or Exceeding	District Avg Ready or Exceeding	State Avg Ready or Exceeding	In Need of Support	Close	Ready	Exceeding	Ready or Exceeding	District Avg Ready or Exceeding	State Avg Ready or Exceeding
Gifted and Talented	cv	N<10	N<10	N<10	N<10	N<10	N<10	N<10	N<10	N<10	N<10	100.00	89.56	cv	cv	cv	cv	cv		cv
Female Students	cv	RV	48.48	45.45	RV	48.48	RV	55.26	26.32	RV	36.84	53.04	49.75	cv	cv	cv	cv	cv		cv
Male Students	cv	RV	34.62	44.23	RV	59.62	RV	29.63	50.00	RV	59.26	56.96	47.92	cv	cv	cv	cv	cv		cv
Migrant	cv	N<10	N<10	N<10	N<10	N<10						37.50		cv	cv	CV	CV	CV		CV

Central Elementary School - 1705025



Van Buren School District - 1705000

MODULE: Ac	hievement																			
				2017-201						2018-201							2019-2020			
	% Tested 2019-2020	In Need of Support	Close	Ready	Exceeding	Ready or Exceeding	In Need of Support	Close	Ready	Exceeding	Ready or Exceeding	District Avg Ready or Exceeding	State Avg Ready or Exceeding	In Need of Support	Close	Ready	Exceeding	Ready or Exceeding	District Avg Ready or Exceeding	State Avg Ready or Exceeding
5th Grade Sci	ence																			
All Students Percentage of Students	cv	38.82	16.47	25.88	18.82	44.71	33.70	33.70	RV	RV	32.61	40.43	40.46	CV	cv	CV	CV	cv		cv
All Students Nun Students	mber of	33	14	22	16	38	31	31	RV	RV	30			cv	cv	CV	CV	cv		
African American	CV	N<10	N<10	N<10	N<10	N<10	N<10	N<10	N<10	N<10	N<10	28.57	17.58	cv	cv	cv	CV	CV		CV
Hispanic	cv	RV	RV	10.53	36.84	47.37	RV	RV	36.84	5.26	42.11	32.97	33.35	cv	cv	cv	cv	cv		cv
Caucasian	CV	37.10	RV	30.65	RV	45.16	39.68	28.57	RV	RV	31.75	42.44	49.72	CV	CV	CV	CV	CV		CV
Economically Disadvantaged	cv	45.16	RV	27.42	RV	43.55	31.88	36.23	RV	RV	31.88	30.87	30.93	cv	cv	CV	CV	cv		cv
Non- Economically Disadvantaged	cv	RV	RV	21.74	26.09	47.83	RV	RV	30.43	<5%	34.78	58.02	60.36	cv	cv	cv	cv	cv		cv
Students with Disabilities	cv	RV	RV	<5%	5.56	5.56	RV	RV	<5%	<5%	<5%	5.00	12.09	cv	cv	CV	CV	cv		cv
Students without Disabilities	cv	26.87	17.91	32.84	22.39	55.22	RV	33.33	32.05	RV	38.46	45.75	44.99	cv	cv	cv	cv	cv		cv
Students with the assessment: Nu			disabilities	who take ar	alternate	RV (RV %)							RV (RV %)							CV (CV %)
Current English Learners (EL)	CV	N<10	N<10	N<10	N<10	N<10	N<10	N<10	N<10	N<10	N<10	33.33	30.39	cv	cv	CV	cv	cv		cv
Non-English Learners (includes Former EL Monitored 1-4 years)	CV	38.16	17.11	26.32	18.42	44.74	35.29	32.94	RV	RV	31.76	41.56	41.77	cv	cv	cv	cv	cv		cv
Former English Learner (Monitored 1-4 years)	cv						N<10	N<10	N<10	N<10	N<10	84.62	54.08	cv	CV	cv	cv	cv		cv
Recently Arrived Indicators: Numb	ū	, ,	Excluded fr	om Accounta	ability	RV (RV %)							RV (RV %)							(%)
Homeless	cv						N<10	N<10	N<10	N<10	N<10	40.00	27.13	cv	cv	cv	cv	cv		cv
Children in Foster Care	cv						N<10	N<10	N<10	N<10	N<10	0.00	26.20	cv	cv	cv	cv	cv		cv
Children with Parent that is Military Connected	cv													CV	cv	CV	cv	CV		cv





				2017-201	18					2018-201	9						2019-202	0		
	% Tested 2019-2020	In Need of Support	Close	Ready	Exceeding	Ready or Exceeding	In Need of Support	Close	Ready	Exceeding	Ready or Exceeding	District Avg Ready or Exceeding	State Avg Ready or Exceeding	In Need of Support	Close	Ready	Exceeding	Ready or Exceeding	District Avg Ready or Exceeding	State Avg Ready or Exceeding
Gifted and Talented	cv	N<10	N<10	N<10	N<10	N<10	N<10	N<10	N<10	N<10	N<10	91.43	86.11	cv	cv	cv	cv	cv		cv
Female Students	cv	33.33	RV	30.30	RV	45.45	31.58	42.11	RV	RV	26.32	38.26	39.93	cv	cv	cv	cv	cv		CV
Male Students	cv	42.31	RV	23.08	RV	44.23	35.19	RV	35.19	RV	37.04	42.61	40.96	cv	CV	cv	cv	cv		cv
Migrant	CV	N<10	N<10	N<10	N<10	N<10						25.00		cv	cv	CV	CV	CV		CV



Van Buren School District - 1705000

Central Elementary School - 1705025

MODULE: Growth

															2019-2			
	English Language Arts (ELA)	Math	Average ELA + Math (Content)	Science	ELP*	Content** with ELP	English Language Arts (ELA)	Math	Average ELA + Math (Content)	Science	ELP*	Content** with ELP	English Language Arts (ELA)	Math	Average ELA + Math (Content)	Science	ELP*	Content** with ELP
Grade 1																		
All Students	N/A	N/A	N/A	N/A	N<10	N/A	N/A	N/A	N/A	N/A	N<10	N/A	N/A	N/A	N/A	N/A	cv	N/A
African-American	N/A	N/A	N/A	N/A		N/A	N/A	N/A	N/A	N/A		N/A	N/A	N/A	N/A	N/A	cv	N/A
Hispanic	N/A	N/A	N/A	N/A	N<10	N/A	N/A	N/A	N/A	N/A	N<10	N/A	N/A	N/A	N/A	N/A	cv	N/A
Caucasian	N/A	N/A	N/A	N/A	N<10	N/A	N/A	N/A	N/A	N/A		N/A	N/A	N/A	N/A	N/A	cv	N/A
Economically Disadvantaged	N/A	N/A	N/A	N/A	N<10	N/A	N/A	N/A	N/A	N/A	N<10	N/A	N/A	N/A	N/A	N/A	cv	N/A
Non-Economically Disadvantaged	N/A	N/A	N/A	N/A	N<10	N/A	N/A	N/A	N/A	N/A	N<10	N/A	N/A	N/A	N/A	N/A	cv	N/A
Students with Disabilities	N/A	N/A	N/A	N/A		N/A	N/A	N/A	N/A	N/A		N/A	N/A	N/A	N/A	N/A	cv	N/A
Students without Disabilities	N/A	N/A	N/A	N/A	N<10	N/A	N/A	N/A	N/A	N/A	N<10	N/A	N/A	N/A	N/A	N/A	cv	N/A
Current English Learners (EL)	N/A	N/A	N/A	N/A	N<10	N/A	N/A	N/A	N/A	N/A	N<10	N/A	N/A	N/A	N/A	N/A	cv	N/A
Non-English Learners (includes Former EL Monitored 1-4 years)	N/A	N/A	N/A	N/A		N/A	N/A	N/A	N/A	N/A		N/A	N/A	N/A	N/A	N/A	cv	N/A
Former English Learner (Monitored 1-4 years)	N/A	N/A	N/A	N/A		N/A	N/A	N/A	N/A	N/A		N/A	N/A	N/A	N/A	N/A	cv	N/A
Homeless	N/A	N/A	N/A	N/A		N/A	N/A	N/A	N/A	N/A		N/A	N/A	N/A	N/A	N/A	cv	N/A
Children in Foster Care	N/A	N/A	N/A	N/A		N/A	N/A	N/A	N/A	N/A		N/A	N/A	N/A	N/A	N/A	cv	N/A
Children with Parent that is Military Connected	N/A	N/A	N/A	N/A		N/A	N/A	N/A	N/A	N/A		N/A	N/A	N/A	N/A	N/A	cv	N/A
Gifted and Talented	N/A	N/A	N/A	N/A		N/A	N/A	N/A	N/A	N/A		N/A	N/A	N/A	N/A	N/A	cv	N/A
Female Students	N/A	N/A	N/A	N/A	N<10	N/A	N/A	N/A	N/A	N/A	N<10	N/A	N/A	N/A	N/A	N/A	cv	N/A
Male Students	N/A	N/A	N/A	N/A	N<10	N/A	N/A	N/A	N/A	N/A	N<10	N/A	N/A	N/A	N/A	N/A	cv	N/A
Migrant	N/A	N/A	N/A	N/A		N/A	N/A	N/A	N/A	N/A		N/A	N/A	N/A	N/A	N/A	cv	N/A

CV is shown instead of a value because the ACT Aspire assessment was not given in school year 2019-2020 due to the COVID-19 outbreak.

*ELP is English Learner Progress toward English language proficiency from ELPA21. Content with ELP is the school growth score. ELP is proportionately weighted in school growth depending on the percentage of students with ELP growth. Schools without a tested grade get growth from their paired school.

															2019-2			
	English Language Arts (ELA)	Math	Average ELA + Math (Content)	Science	ELP*	Content** with ELP	English Language Arts (ELA)	Math	Average ELA + Math (Content)	Science	ELP*	Content** with ELP	English Language Arts (ELA)	Math	Average ELA + Math (Content)	Science	ELP*	Content** with ELP
Grade 2																		
All Students	N/A	N/A	N/A	N/A	N<10	N/A	N/A	N/A	N/A	N/A	N<10	N/A	N/A	N/A	N/A	N/A	cv	N/A
African-American	N/A	N/A	N/A	N/A		N/A	N/A	N/A	N/A	N/A		N/A	N/A	N/A	N/A	N/A	cv	N/A
Hispanic	N/A	N/A	N/A	N/A	N<10	N/A	N/A	N/A	N/A	N/A	N<10	N/A	N/A	N/A	N/A	N/A	cv	N/A
Caucasian	N/A	N/A	N/A	N/A		N/A	N/A	N/A	N/A	N/A		N/A	N/A	N/A	N/A	N/A	cv	N/A
Economically Disadvantaged	N/A	N/A	N/A	N/A	N<10	N/A	N/A	N/A	N/A	N/A	N<10	N/A	N/A	N/A	N/A	N/A	cv	N/A
Non-Economically Disadvantaged	N/A	N/A	N/A	N/A	N<10	N/A	N/A	N/A	N/A	N/A	N<10	N/A	N/A	N/A	N/A	N/A	cv	N/A
Students with Disabilities	N/A	N/A	N/A	N/A	N<10	N/A	N/A	N/A	N/A	N/A		N/A	N/A	N/A	N/A	N/A	cv	N/A
Students without Disabilities	N/A	N/A	N/A	N/A	N<10	N/A	N/A	N/A	N/A	N/A	N<10	N/A	N/A	N/A	N/A	N/A	cv	N/A
Current English Learners (EL)	N/A	N/A	N/A	N/A	N<10	N/A	N/A	N/A	N/A	N/A	N<10	N/A	N/A	N/A	N/A	N/A	cv	N/A
Non-English Learners (includes Former EL Monitored 1-4 years)	N/A	N/A	N/A	N/A		N/A	N/A	N/A	N/A	N/A		N/A	N/A	N/A	N/A	N/A	cv	N/A
Former English Learner (Monitored 1-4 years)	N/A	N/A	N/A	N/A		N/A	N/A	N/A	N/A	N/A		N/A	N/A	N/A	N/A	N/A	cv	N/A
Homeless	N/A	N/A	N/A	N/A		N/A	N/A	N/A	N/A	N/A		N/A	N/A	N/A	N/A	N/A	cv	N/A
Children in Foster Care	N/A	N/A	N/A	N/A		N/A	N/A	N/A	N/A	N/A		N/A	N/A	N/A	N/A	N/A	cv	N/A
Children with Parent that is Military Connected	N/A	N/A	N/A	N/A		N/A	N/A	N/A	N/A	N/A		N/A	N/A	N/A	N/A	N/A	cv	N/A
Gifted and Talented	N/A	N/A	N/A	N/A		N/A	N/A	N/A	N/A	N/A		N/A	N/A	N/A	N/A	N/A	cv	N/A
Female Students	N/A	N/A	N/A	N/A	N<10	N/A	N/A	N/A	N/A	N/A	N<10	N/A	N/A	N/A	N/A	N/A	cv	N/A
Male Students	N/A	N/A	N/A	N/A	N<10	N/A	N/A	N/A	N/A	N/A	N<10	N/A	N/A	N/A	N/A	N/A	cv	N/A
Migrant	N/A	N/A	N/A	N/A		N/A	N/A	N/A	N/A	N/A	N<10	N/A	N/A	N/A	N/A	N/A	cv	N/A

CV is shown instead of a value because the ACT Aspire assessment was not given in school year 2019-2020 due to the COVID-19 outbreak.



*ELP is English Learner Progress toward English language proficiency from ELPA21. Content with ELP is the school growth score. ELP is proportionately weighted in school growth depending on the percentage of students with ELP growth. Schools without a tested grade get growth from their paired school.



Van Buren School District - 1705000

Central Elementary School - 1705025

MODULE: Growth

															2019-2			
	English Language Arts (ELA)	Math	Average ELA + Math (Content)	Science	ELP*	Content** with ELP	English Language Arts (ELA)	Math	Average ELA + Math (Content)	Science	ELP*	Content** with ELP	English Language Arts (ELA)	Math	Average ELA + Math (Content)	Science	ELP*	Content** with ELP
Grade 3																		
All Students	83.5927	81.3120	82.4524	N/A	78.7790	82.0052	78.7112	77.1161	77.9136	N/A	N<10	78.1405	cv	cv	cv	N/A	cv	cv
African-American	N<10	N<10	N<10	N/A	N<10		N<10	N<10	N<10	N/A	N<10		cv	cv	cv	N/A	cv	cv
Hispanic	85.8998	90.9023	88.4011	N/A	78.8504	84.6387	76.6510	76.3511	76.5011	N/A	N<10	77.8256	cv	cv	cv	N/A	cv	cv
Caucasian	82.8547	79.0544	80.9545	N/A	N<10		78.5170	76.8295	77.6732	N/A	N<10		cv	cv	cv	N/A	cv	cv
Economically Disadvantaged	83.5986	82.0583	82.8285	N/A	79.0861	82.2997	77.1119	77.0907	77.1013	N/A	N<10	77.1793	cv	cv	cv	N/A	cv	cv
Non-Economically Disadvantaged	83.5717	78.6320	81.1018	N/A	N<10	80.8272	82.3574	77.1739	79.7657	N/A	N<10	80.2411	cv	cv	cv	N/A	cv	cv
Students with Disabilities	81.1441	80.6053	80.8747	N/A	N<10	80.2382	79.0143	77.7754	78.3949	N/A	N<10		cv	cv	cv	N/A	cv	cv
Students without Disabilities	84.4416	81.5570	82.9993	N/A	N<10	82.6573	78.6487	76.9803	77.8145	N/A	N<10	78.0911	cv	cv	cv	N/A	cv	cv
Current English Learners (EL)	90.3591	94.3293	92.3442	N/A	78.7790	85.5616	N<10	N<10	N<10	N/A	N<10	N<10	cv	cv	cv	N/A	cv	cv
Non-English Learners (includes Former EL Monitored 1-4 years)	82.5039	79.2173	80.8606	N/A	N<10		78.4723	76.8482	77.6603	N/A	N<10		cv	cv	cv	N/A	cv	cv
Former English Learner (Monitored 1-4 years)				N/A			N<10	N<10	N<10	N/A	N<10		cv	cv	cv	N/A	cv	cv
Homeless	N<10	N<10	N<10	N/A	N<10					N/A			cv	cv	cv	N/A	cv	cv
Children in Foster Care				N/A						N/A			cv	cv	cv	N/A	cv	cv
Children with Parent that is Military Connected				N/A			N<10	N<10	N<10	N/A	N<10		cv	cv	cv	N/A	cv	cv
Gifted and Talented	N<10	N<10	N<10	N/A	N<10		N<10	N<10	N<10	N/A	N<10		cv	cv	cv	N/A	cv	cv
Female Students	85.3313	82.6686	83.9999	N/A	N<10	83.3015	80.7419	76.1548	78.4483	N/A	N<10	78.6454	cv	cv	cv	N/A	cv	cv
Male Students	81.4291	79.6238	80.5265	N/A	N<10	80.3200	76.1163	78.3443	77.2303	N/A	N<10	77.5028	cv	cv	cv	N/A	cv	cv
Migrant	N<10	N<10	N<10	N/A	N<10	N<10				N/A			cv	cv	cv	N/A	cv	cv

CV is shown instead of a value because the ACT Aspire assessment was not given in school year 2019-2020 due to the COVID-19 outbreak.

*ELP is English Learner Progress toward English language proficiency from ELPA21. Content with ELP is the school growth score. ELP is proportionately weighted in school growth depending on the percentage of students with ELP growth. Schools without a tested grade get growth from their paired school.

															2019-2			
	English Language Arts (ELA)	Math	Average ELA + Math (Content)	Science	ELP*	Content** with ELP	English Language Arts (ELA)	Math	Average ELA + Math (Content)	Science	ELP*	Content** with ELP	English Language Arts (ELA)	Math	Average ELA + Math (Content)	Science	ELP*	Content** with ELP
Grade 4																		
All Students	80.8938	84.7080	82.8009	79.3676	N<10	82.8303	81.6966	80.9537	81.3252	79.4726	86.7230	82.0172	cv	cv	cv	cv	cv	cv
African-American	N<10	N<10	N<10	N<10	N<10		N<10	N<10	N<10	N<10	N<10		cv	cv	cv	cv	cv	cv
Hispanic	84.3799	87.5754	85.9777	79.7017	N<10	85.1450	85.5711	84.1621	84.8666	82.6648	86.1225	85.3689	cv	cv	cv	cv	cv	cv
Caucasian	81.1809	85.4602	83.3206	79.5558	N<10		80.1547	80.1555	80.1551	78.9613	N<10		cv	cv	cv	cv	cv	cv
Economically Disadvantaged	80.8561	84.5635	82.7098	78.9724	N<10	82.7532	82.6373	81.6756	82.1564	79.6371	84.6336	82.4981	cv	cv	cv	cv	cv	cv
Non-Economically Disadvantaged	81.0608	85.3482	83.2045	81.1003	N<10		79.0836	78.9486	79.0161	79.0460	N<10	80.6225	cv	cv	cv	cv	cv	cv
Students with Disabilities	80.4513	95.8889	88.1701	70.7248	N<10		78.6846	84.5895	81.6370	77.6324	N<10	80.7740	cv	cv	cv	cv	cv	cv
Students without Disabilities	80.9609	83.0139	81.9874	80.8081	N<10	82.0886	82.2990	80.2266	81.2628	79.8092	90.2201	82.2892	cv	cv	cv	cv	cv	cv
Current English Learners (EL)	N<10	N<10	N<10	N<10	N<10	83.8553	90.8733	91.0440	90.9587	84.0519	86.7230	88.7678	cv	cv	cv	cv	cv	cv
Non-English Learners (includes Former EL Monitored 1-4 years)	80.6371	84.6720	82.6546	80.0241	N<10		80.2367	79.3485	79.7926	78.7002	N<10		cv	cv	cv	cv	cv	cv
Former English Learner (Monitored 1-4 years)							N<10	N<10	N<10	N<10	N<10		cv	cv	cv	cv	cv	cv
Homeless	N<10	N<10	N<10	N<10	N<10								cv	cv	cv	cv	cv	cv
Children in Foster Care							N<10	N<10	N<10	N<10	N<10		cv	cv	cv	cv	cv	cv
Children with Parent that is Military Connected													cv	cv	cv	cv	cv	cv
Gifted and Talented	N<10	N<10	N<10	N<10	N<10		N<10	N<10	N<10	N<10	N<10		cv	cv	cv	cv	cv	cv
Female Students	80.4680	81.2365	80.8522	75.6807	N<10	81.1622	81.4227	81.9946	81.7086	79.9415	87.5376	82.6488	cv	cv	cv	cv	cv	cv
Male Students	81.1872	87.0995	84.1434	81.9754	N<10	84.0724	81.9815	79.8713	80.9264	78.9527	N<10	81.3052	cv	cv	cv	cv	cv	cv
Migrant							N<10	N<10	N<10	N<10	N<10	N<10	cv	cv	cv	cv	cv	cv

CV is shown instead of a value because the ACT Aspire assessment was not given in school year 2019-2020 due to the COVID-19 outbreak.



*ELP is English Learner Progress toward English language proficiency from ELPA21. Content with ELP is the school growth score. ELP is proportionately weighted in school growth depending on the percentage of students with ELP growth. Schools without a tested grade get growth from their paired school.



Van Buren School District - 1705000

Central Elementary School - 1705025

MODULE: Growth

															2019-2			
	English Language Arts (ELA)	Math	Average ELA + Math (Content)	Science	ELP*	Content** with ELP	English Language Arts (ELA)	Math	Average ELA + Math (Content)	Science	ELP*	Content** with ELP	English Language Arts (ELA)	Math	Average ELA + Math (Content)	Science	ELP*	Content** with ELP
Grade 5																		
All Students	86.7596	83.5658	85.1627	85.2976	N<10	85.2314	81.8653	83.1175	82.4914	81.0613	N<10	82.4335	cv	cv	cv	cv	cv	cv
African-American	N<10	N<10	N<10	N<10	N<10		N<10	N<10	N<10	N<10	N<10		cv	cv	cv	cv	cv	cv
Hispanic	84.7308	86.5238	85.6273	90.4775	N<10	85.7274	84.1137	82.9879	83.5508	80.6477	N<10	83.1376	cv	cv	cv	cv	cv	cv
Caucasian	87.2221	82.4125	84.8173	84.0532	N<10		81.6587	81.9918	81.8252	81.4949	N<10		cv	cv	cv	cv	cv	cv
Economically Disadvantaged	87.3609	82.7035	85.0322	85.6445	N<10	85.1441	81.5706	84.1858	82.8782	81.5100	N<10	82.7808	cv	cv	cv	cv	cv	cv
Non-Economically Disadvantaged	85.4205	85.4864	85.4535	84.4882	N<10		82.7917	79.7599	81.2758	79.7154	N<10		cv	cv	cv	cv	cv	cv
Students with Disabilities	N<10	N<10	N<10	N<10	N<10	89.0189	72.8491	81.1254	76.9873	81.9676	N<10		cv	cv	cv	cv	cv	cv
Students without Disabilities	86.8571	82.6441	84.7506	84.5873	N<10	84.6744	83.1703	83.4058	83.2880	80.9389	N<10	83.1824	cv	cv	cv	cv	cv	cv
Current English Learners (EL)	N<10	N<10	N<10	N<10	N<10	86.3504	N<10	N<10	N<10	N<10	N<10	N<10	cv	cv	cv	cv	cv	cv
Non-English Learners (includes Former EL Monitored 1-4 years)	86.8154	83.1578	84.9866	84.0571	N<10		81.6945	82.9325	82.3135	80.9929	N<10		cv	cv	cv	cv	cv	cv
Former English Learner (Monitored 1-4 years)							N<10	N<10	N<10	N<10	N<10		cv	cv	cv	cv	cv	cv
Homeless							N<10	N<10	N<10	N<10	N<10		cv	cv	cv	cv	cv	cv
Children in Foster Care							N<10	N<10	N<10	N<10	N<10		cv	cv	cv	cv	cv	cv
Children with Parent that is Military Connected													cv	cv	cv	cv	cv	cv
Gifted and Talented	N<10	N<10	N<10	N<10	N<10		N<10	N<10	N<10	N<10	N<10		cv	cv	cv	cv	cv	cv
Female Students	88.5527	82.5441	85.5484	81.1607	N<10	85.8343	82.9306	79.4843	81.2074	80.7861	N<10	80.5965	cv	cv	cv	cv	cv	cv
Male Students	85.3700	84.3577	84.8638	88.5859	N<10	84.7406	81.0770	85.8060	83.4415	81.2678	N<10	83.8113	cv	cv	cv	cv	cv	cv
Migrant	N<10	N<10	N<10	N<10	N<10	N<10							cv	cv	cv	cv	cv	cv

CV is shown instead of a value because the ACT Aspire assessment was not given in school year 2019-2020 due to the COVID-19 outbreak.

*ELP is English Learner Progress toward English language proficiency from ELPA21. Content with ELP is the school growth score. ELP is proportionately weighted in school growth depending on the percentage of students with ELP growth. Schools without a tested grade get growth from their paired school.

															2019-2			
	English Language Arts (ELA)	Math	Average ELA + Math (Content)	Science	ELP*	Content** with ELP	English Language Arts (ELA)	Math	Average ELA + Math (Content)	Science	ELP*	Content** with ELP	English Language Arts (ELA)	Math	Average ELA + Math (Content)	Science	ELP*	Content** with ELP
All Grades																		
All Students	83.6723	82.9980	83.3351	82.3326	82.7830	83.2552	80.8474	80.4872	80.6673	80.2099	83.5475	81.0050	cv	cv	cv	cv	cv	cv
African-American	N<10	N<10	N<10	N<10	N<10		N<10	N<10	N<10	N<10	N<10		cv	cv	cv	cv	cv	cv
Hispanic	85.1156	88.6549	86.8852	85.0896	81.9956	84.7247	82.6349	81.6262	82.1305	81.7093	83.3406	82.5928	cv	cv	cv	cv	cv	cv
Caucasian	83.6659	81.9946	82.8303	81.8713	N<10	83.0127	80.1656	79.7717	79.9687	80.1749	N<10		cv	cv	cv	cv	cv	cv
Economically Disadvantaged	83.6739	83.0422	83.3581	82.0567	83.0513	83.3092	80.6911	81.1924	80.9418	80.5243	82.3257	81.1132	cv	cv	cv	cv	cv	cv
Non-Economically Disadvantaged	83.6669	82.8531	83.2600	83.1928	N<10	83.0643	81.2715	78.5742	79.9228	79.3388	N<10	80.7032	cv	cv	cv	cv	cv	cv
Students with Disabilities	81.8681	85.9369	83.9025	79.6483	N<10	83.3934	77.2662	81.4109	79.3385	79.3665	N<10	79.1444	cv	cv	cv	cv	cv	cv
Students without Disabilities	84.0614	82.3641	83.2128	82.7286	83.2953	83.2243	81.5042	80.3177	80.9110	80.3451	84.3527	81.3330	cv	cv	cv	CV	cv	cv
Current English Learners (EL)	87.8559	90.4613	89.1586	85.3401	82.7830	85.2778	88.5155	88.7179	88.6167	83.6916	83.5475	85.4703	cv	cv	cv	cv	cv	cv
Non-English Learners (includes Former EL Monitored 1-4 years)	83.1612	82.0862	82.6237	82.0247	N<10		80.1699	79.7599	79.9649	79.8254	N<10		cv	cv	cv	cv	cv	cv
Former English Learner (Monitored 1-4 years)							76.2468	78.2425	77.2446	N<10	N<10		cv	cv	cv	cv	cv	cv
Homeless	N<10	N<10	N<10	N<10	N<10		N<10	N<10	N<10	N<10	N<10		cv	cv	cv	cv	cv	cv
Children in Foster Care							N<10	N<10	N<10	N<10	N<10		cv	cv	cv	cv	cv	cv
Children with Parent that is Military Connected							N<10	N<10	N<10	N<10	N<10		cv	cv	cv	cv	cv	cv
Gifted and Talented	87.8387	91.1979	89.5183	88.4137	N<10		77.3187	81.2140	79.2664	86.2407	N<10		cv	cv	cv	cv	cv	cv
Female Students	84.9000	82.2597	83.5798	78.5120	83.8837	83.6329	81.6040	79.3167	80.4604	80.2910	83.7152	80.8985	cv	cv	cv	cv	cv	cv
Male Students	82.5579	83.6681	83.1130	85.1980	81.1642	82.8877	80.0964	81.6490	80.8727	80.1349	83.3128	81.1151	cv	cv	cv	cv	cv	cv
Migrant	N<10	N<10	N<10	N<10	N<10	N<10	N<10	N<10	N<10	N<10	N<10	N<10	cv	cv	cv	cv	cv	cv

CV is shown instead of a value because the ACT Aspire assessment was not given in school year 2019-2020 due to the COVID-19 outbreak.



*ELP is English Learner Progress toward English language proficiency from ELPA21. Content with ELP is the school growth score. ELP is proportionately weighted in school growth depending on the percentage of students with ELP growth. Schools without a tested grade get growth from their paired school.



2019-2020 LEA# 1705025

Van Buren School District - 1705000

Central Elementary School - 1705025

MODULE: English Language Proficiency of English Learners on English Language Proficiency Exam (ELPA21)

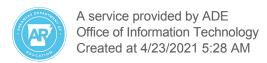
					2018-2019			2019-2020	
	Number ELs Tested	Number ELs Proficient	Percent ELs Proficient	Number ELs Tested	Number ELs Proficient	Percent ELs Proficient	Number ELs Tested	Number ELs Proficient	Percent ELs Proficient
Grade All	59	16	27.12 %	56	8	14.29 %	63	12	19.05 %
Grade K	11	3	27.27 %	RV	RV	<5%	N<10	N<10	N<10
Grade 01	N<10	N<10	N<10	N<10	N<10	N<10	20	4	20.00 %
Grade 02	N<10	N<10	N<10	N<10	N<10	N<10	N<10	N<10	N<10
Grade 03	15	1	6.67 %	N<10	N<10	N<10	N<10	N<10	N<10
Grade 04	N<10	N<10	N<10	15	5	33.33 %	N<10	N<10	N<10
Grade 05	N<10	N<10	N<10	N<10	N<10	N<10	13	2	15.38 %



MODULE: SQSS

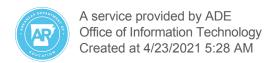
	SQSS												,											
						2	018-2019											20	019-2020					
	Student Engagement	Science Achievement	Reading At Grade Level	Science Growth	ACT Composite >=19	Final GPA >=2.8	Community Service Learning	Computer Science Credits	On- Time Credits	ACT Readiness Benchmark	AP/IB/Concurrent Credit	Total	Student Engagement	Science Achievement	Reading At Grade Level	Science Growth	ACT Composite >=19	Final GPA >=2.8	Community Service Learning	Computer Science Credits	On- Time Credits	ACT Readiness Benchmark	AP/IB/Concurrent Credit	То
indergarten																								
I Students frican- merican	58.70 N<10	N<10 N<10	N<10 N<10	N<10 N<10	N<10 N<10	N<10 N<10	N<10 N<10	N<10 N<10	N<10 N<10	N<10 N<10	N<10 N<10	58.70 N<10	cv	N/A N/A	N/A N/A	N/A N/A	N/A N/A	N/A N/A	N/A N/A	N/A N/A	N/A N/A	N/A N/A	N/A N/A	C
spanic	72.22	N<10	N<10	N<10	N<10	N<10	N<10	N<10	N<10	N<10	N<10	72.22	cv	N/A	N/A	N/A	N/A	N/A	N/A	N/A	N/A	N/A	N/A	С
aucasian	55.56	N<10	N<10	N<10	N<10	N<10	N<10	N<10	N<10	N<10	N<10	55.56	cv	N/A	N/A	N/A	N/A	N/A	N/A	N/A	N/A	N/A	N/A	С
conomically isadvantaged	51.79	N<10	N<10	N<10	N<10	N<10	N<10	N<10	N<10	N<10	N<10	51.79	cv	N/A	N/A	N/A	N/A	N/A	N/A	N/A	N/A	N/A	N/A	С
on- conomically sadvantaged	69.44	N<10	N<10	N<10	N<10	N<10	N<10	N<10	N<10	N<10	N<10	69.44	CV	N/A	N/A	N/A	N/A	N/A	N/A	N/A	N/A	N/A	N/A	C
tudents with isabilities	60.00	N<10	N<10	N<10	N<10	N<10	N<10	N<10	N<10	N<10	N<10	60.00	cv	N/A	N/A	N/A	N/A	N/A	N/A	N/A	N/A	N/A	N/A	С
itudents vithout visabilities	58.44	N<10	N<10	N<10	N<10	N<10	N<10	N<10	N<10	N<10	N<10	58.44	cv	N/A	N/A	N/A	N/A	N/A	N/A	N/A	N/A	N/A	N/A	C
urrent nglish earners (EL)	65.91	N<10	N<10	N<10	N<10	N<10	N<10	N<10	N<10	N<10	N<10	65.91	cv	N/A	N/A	N/A	N/A	N/A	N/A	N/A	N/A	N/A	N/A	С
n-English arners cludes mer EL nitored 1-4 ars)	56.43	N<10	N<10	N<10	N<10	N<10	N<10	N<10	N<10	N<10	N<10	56.43	CV	N/A	N/A	N/A	N/A	N/A	N/A	N/A	N/A	N/A	N/A	(
ormer English earner Monitored 1-4 ears)													cv	N/A	N/A	N/A	N/A	N/A	N/A	N/A	N/A	N/A	N/A	•
omeless	N<10	N<10	N<10	N<10	N<10	N<10	N<10	N<10	N<10	N<10	N<10	N<10	cv	N/A	N/A	N/A	N/A	N/A	N/A	N/A	N/A	N/A	N/A	C
nildren in oster Care	N<10	N<10	N<10	N<10	N<10	N<10	N<10	N<10	N<10	N<10	N<10	N<10	cv	N/A	N/A	N/A	N/A	N/A	N/A	N/A	N/A	N/A	N/A	C
hildren with arent that is lilitary onnected													cv	N/A	N/A	N/A	N/A	N/A	N/A	N/A	N/A	N/A	N/A	C
ifted and alented													cv	N/A	N/A	N/A	N/A	N/A	N/A	N/A	N/A	N/A	N/A	C
emale tudents	59.09	N<10	N<10	N<10	N<10	N<10	N<10	N<10	N<10	N<10	N<10	59.09	cv	N/A	N/A	N/A	N/A	N/A	N/A	N/A	N/A	N/A	N/A	C
ale Students	58.33	N<10	N<10	N<10	N<10	N<10	N<10	N<10	N<10	N<10	N<10		CV	N/A	N/A	N/A	N/A	N/A	N/A	N/A	N/A	N/A	N/A	C
grant													cv	N/A	N/A	N/A	N/A	N/A	N/A	N/A	N/A	N/A	N/A	С
						2	018-2019											20	019-2020					
	Student Engagement	Science Achievement	Reading At Grade Level	Science Growth	ACT Composite >=19	Final GPA >=2.8	Community Service Learning	Computer Science Credits	On- Time Credits	ACT Readiness Benchmark	AP/IB/Concurrent Credit	Total	Student Engagement	Science Achievement	Reading At Grade Level	Science Growth	ACT Composite >=19	Final GPA >=2.8	Community Service Learning	Computer Science Credits	On- Time Credits	ACT Readiness Benchmark	AP/IB/Concurrent Credit	
ade 1																								
l Students	58.93	N<10	N<10	N<10	N<10	N<10	N<10	N<10	N<10	N<10	N<10	58.93	cv	N/A	N/A	N/A	N/A	N/A	N/A	N/A	N/A	N/A	N/A	(
frican- merican	N<10	N<10	N<10	N<10	N<10	N<10	N<10	N<10	N<10	N<10	N<10	N<10	cv	N/A	N/A	N/A	N/A	N/A	N/A	N/A	N/A	N/A	N/A	(
spanic	75.00	N<10	N<10	N<10	N<10	N<10	N<10	N<10	N<10	N<10	N<10	75.00	CV	N/A	N/A	N/A	N/A	N/A	N/A	N/A	N/A	N/A	N/A	C

59.68 CV





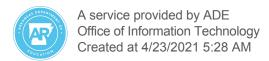
Economically Disadvantaged	50.91	N<10	50.91	cv	N/A	cv																		
Non- Economically Disadvantaged	74.14	N<10	74.14	cv	N/A	cv																		
Students with Disabilities	61.76	N<10	61.76	cv	N/A	cv																		
Students without Disabilities	58.21	N<10	58.21	cv	N/A	cv																		
Current English Learners (EL)	N<10	N<10	N<10	N<10	N<10	N<10	N<10	N<10	N<10	N<10	N<10	N<10	cv	N/A	cv									
Non-English Learners (includes Former EL Monitored 1-4 years)	57.79	N<10	57.79	cv	N/A	cv																		
Former English Learner (Monitored 1-4 years)	N<10	N<10	N<10	N<10	N<10	N<10	N<10	N<10	N<10	N<10	N<10	N<10	cv	N/A	cv									
Homeless	N<10	N<10	N<10	N<10	N<10	N<10	N<10	N<10	N<10	N<10	N<10	N<10	cv	N/A	cv									
Children in Foster Care	N<10	N<10	N<10	N<10	N<10	N<10	N<10	N<10	N<10	N<10	N<10	N<10	cv	N/A	cv									
Children with Parent that is Military Connected													cv	N/A	cv									
Gifted and Talented													cv	N/A	cv									
Female Students	64.29	N<10	64.29	cv	N/A	cv																		
Male Students	53.57	N<10	53.57	cv	N/A	cv																		
Migrant													cv	N/A	cv									





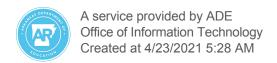
MODULE: SQSS

MODULE:	SQSS																							
						2	018-2019											20	019-2020					
	Student Engagement	Science Achievement	Reading At Grade Level	Science Growth	ACT Composite >=19	Final GPA >=2.8	Service	Computer Science Credits	On- Time Credits	ACT Readiness Benchmark	AP/IB/Concurrent Credit	Total	Student Engagement	Science Achievement	Reading At Grade Level	Science Growth	ACT Composite >=19	Final GPA >=2.8	Community Service Learning	Computer Science Credits	On- Time Credits	ACT Readiness Benchmark	AP/IB/Concurrent Credit	Tota
Grade 2																								
All Students African-	61.76 N<10	N<10 N<10	N<10 N<10	N<10 N<10	N<10 N<10	N<10 N<10	N<10 N<10	N<10 N<10	N<10 N<10	N<10 N<10	N<10 N<10	61.76 N<10		N/A N/A	N/A N/A	N/A N/A	N/A N/A	N/A N/A	N/A N/A	N/A N/A	N/A N/A	N/A N/A	N/A N/A	cv
American																								
Hispanic	65.00	N<10	N<10	N<10	N<10	N<10	N<10	N<10	N<10	N<10	N<10	65.00		N/A	N/A	N/A	N/A	N/A	N/A	N/A	N/A	N/A	N/A	cv
Caucasian	63.85	N<10	N<10	N<10	N<10	N<10	N<10	N<10	N<10	N<10	N<10	63.85		N/A	N/A	N/A	N/A	N/A	N/A	N/A	N/A	N/A	N/A	CV
Economically Disadvantaged	53.33	N<10	N<10	N<10	N<10	N<10	N<10	N<10	N<10	N<10	N<10	53.33	CV	N/A	N/A	N/A	N/A	N/A	N/A	N/A	N/A	N/A	N/A	cv
Non- Economically Disadvantaged	71.25	N<10	N<10	N<10	N<10	N<10	N<10	N<10	N<10	N<10	N<10	71.25	cv	N/A	N/A	N/A	N/A	N/A	N/A	N/A	N/A	N/A	N/A	cv
Students with Disabilities	N<10	N<10	N<10	N<10	N<10	N<10	N<10	N<10	N<10	N<10	N<10	N<10	cv	N/A	N/A	N/A	N/A	N/A	N/A	N/A	N/A	N/A	N/A	cv
Students without Disabilities	61.84	N<10	N<10	N<10	N<10	N<10	N<10	N<10	N<10	N<10	N<10	61.84	cv	N/A	N/A	N/A	N/A	N/A	N/A	N/A	N/A	N/A	N/A	cv
Current English Learners (EL)	N<10	N<10	N<10	N<10	N<10	N<10	N<10	N<10	N<10	N<10	N<10	N<10	cv	N/A	N/A	N/A	N/A	N/A	N/A	N/A	N/A	N/A	N/A	cv
Non-English Learners (includes Former EL Monitored 1-4 years)	61.39	N<10	N<10	N<10	N<10	N<10	N<10	N<10	N<10	N<10	N<10	61.39	cv	N/A	N/A	N/A	N/A	N/A	N/A	N/A	N/A	N/A	N/A	cv
Former English Learner (Monitored 1-4 years)	N<10	N<10	N<10	N<10	N<10	N<10	N<10	N<10	N<10	N<10	N<10	N<10	cv	N/A	N/A	N/A	N/A	N/A	N/A	N/A	N/A	N/A	N/A	CV
Homeless	N<10	N<10	N<10	N<10	N<10	N<10	N<10	N<10	N<10	N<10	N<10	N<10	cv	N/A	N/A	N/A	N/A	N/A	N/A	N/A	N/A	N/A	N/A	cv
Children in Foster Care													cv	N/A	N/A	N/A	N/A	N/A	N/A	N/A	N/A	N/A	N/A	cv
Children with Parent that is Military Connected	N<10	N<10	N<10	N<10	N<10	N<10	N<10	N<10	N<10	N<10	N<10	N<10	cv	N/A	N/A	N/A	N/A	N/A	N/A	N/A	N/A	N/A	N/A	cv
Gifted and Talented													cv	N/A	N/A	N/A	N/A	N/A	N/A	N/A	N/A	N/A	N/A	cv
Female Students	64.29	N<10	N<10	N<10	N<10	N<10	N<10	N<10	N<10	N<10	N<10	64.29	cv	N/A	N/A	N/A	N/A	N/A	N/A	N/A	N/A	N/A	N/A	cv
Male Students	59.30	N<10	N<10	N<10	N<10	N<10	N<10	N<10	N<10	N<10	N<10	59.30	cv	N/A	N/A	N/A	N/A	N/A	N/A	N/A	N/A	N/A	N/A	cv
Migrant	N<10	N<10	N<10	N<10	N<10	N<10	N<10	N<10	N<10	N<10	N<10	N<10	cv	N/A	N/A	N/A	N/A	N/A	N/A	N/A	N/A	N/A	N/A	cv
						2	018-2019											20	019-2020					
	Student Engagement	Science Achievement	Reading At Grade Level	Science Growth	ACT Composite >=19	Final GPA >=2.8	Community Service Learning	Computer Science Credits	On- Time Credits	ACT Readiness Benchmark	AP/IB/Concurrent Credit	Total	Student Engagement	Science Achievement	Reading At Grade Level	Science Growth	ACT Composite >=19	Final GPA >=2.8	Community Service Learning	Computer Science Credits	On- Time Credits	ACT Readiness Benchmark	AP/IB/Concurrent Credit	Tot
Grade 3																								
All Students	70.10	19.75	21.52	N<10	N<10	N<10	N<10	N<10	N<10	N<10	N<10	39.30	CV	cv	cv	N/A	N/A	N/A	N/A	N/A	N/A	N/A	N/A	cv
African- American	N<10	N<10	N<10	N<10	N<10	N<10	N<10	N<10	N<10	N<10	N<10	N<10	cv	cv	cv	N/A	N/A	N/A	N/A	N/A	N/A	N/A	N/A	CV
Hispanic	72.22	13.33	21.43	N<10	N<10	N<10	N<10	N<10	N<10	N<10	N<10	38.30		cv	cv	N/A	N/A	N/A	N/A	N/A	N/A	N/A	N/A	cv
Caucasian	67.97	22.64	21.15	N<10	N<10	N<10	N<10	N<10	N<10	N<10	N<10	39.35	cv	cv	CV	N/A	N/A	N/A	N/A	N/A	N/A	N/A	N/A	cv





Economically Disadvantaged	64.93	10.53	16.36	N<10	32.68	cv	cv	cv	N/A	cv														
Non- Economically Disadvantaged	81.67	41.67	33.33	N<10	54.49	cv	cv	cv	N/A	cv														
Students with Disabilities	63.89	0.00	0.00	N<10	25.00	cv	cv	cv	N/A	cv														
Students without Disabilities	71.52	24.24	25.76	N<10	42.42	cv	cv	cv	N/A	cv														
Current English Learners (EL)	N<10	N<10	N<10	N<10	N<10	N<10	N<10	N<10	N<10	N<10	N<10	N<10	cv	cv	cv	N/A	cv							
Non-English Learners (includes Former EL Monitored 1-4 years)	69.23	20.78	21.33	N<10	39.09	cv	cv	cv	N/A	cv														
Former English Learner (Monitored 1-4 years)	N<10	N<10	N<10	N<10	N<10	N<10	N<10	N<10	N<10	N<10	N<10	N<10	cv	cv	cv	N/A	cv							
Homeless	N<10	N<10	N<10	N<10	N<10	N<10	N<10	N<10	N<10	N<10	N<10	N<10	cv	cv	cv	N/A	cv							
Children in Foster Care	N<10	N<10	N<10	N<10	N<10	N<10	N<10	N<10	N<10	N<10	N<10	N<10	cv	cv	cv	N/A	cv							
Children with Parent that is Military Connected	N<10	N<10	N<10	N<10	N<10	N<10	N<10	N<10	N<10	N<10	N<10	N<10	cv	cv	cv	N/A	cv							
Gifted and Talented	N<10	N<10	N<10	N<10	N<10	N<10	N<10	N<10	N<10	N<10	N<10	N<10	cv	cv	cv	N/A	cv							
Female Students	66.07	20.41	23.40	N<10	38.16	cv	cv	cv	N/A	cv														
Male Students	75.61	18.75	18.75	N<10	40.95	cv	cv	cv	N/A	cv														
Migrant													cv	cv	cv	N/A	cv							



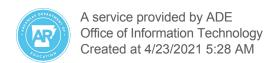


MODULE: SQSS

MODULE:	SQSS																							
																		20)19-2020					
	Student Engagement	Science Achievement	Reading At Grade Level	Science Growth	ACT Composite >=19	Final GPA >=2.8	Community Service Learning	Computer Science Credits	On- Time Credits	ACT Readiness Benchmark	AP/IB/Concurrent Credit	Total	Student Engagement	Science Achievement	Reading At Grade Level	Science Growth	ACT Composite >=19	Final GPA >=2.8	Community Service Learning	Computer Science Credits	On- Time Credits	ACT Readiness Benchmark	AP/IB/Concurrent Credit	То
Grade 4																								
All Students African- American	65.95 N<10	28.87 N<10	29.79 N<10	51.65 N<10	N<10 N<10	N<10 N<10	N<10 N<10	N<10 N<10	N<10 N<10	N<10 N<10	N<10 N<10	45.10 N<10		cv	cv	cv	N/A N/A	N/A N/A	N/A N/A	N/A N/A	N/A N/A	N/A N/A	N/A N/A	cv
Hispanic	84.09	25.00	15.00	60.00	N<10	N<10	N<10	N<10	N<10	N<10	N<10	46.95	cv	cv	cv	cv	N/A	N/A	N/A	N/A	N/A	N/A	N/A	cv
Caucasian	64.10	30.77	29.03	47.46	N<10	N<10	N<10	N<10	N<10	N<10	N<10	43.94	cv	cv	cv	cv	N/A	N/A	N/A	N/A	N/A	N/A	N/A	cv
Economically Disadvantaged	62.20	24.64	25.00	53.08	N<10	N<10	N<10	N<10	N<10	N<10	N<10	42.08	cv	cv	cv	cv	N/A	N/A	N/A	N/A	N/A	N/A	N/A	cv
Non- Economically Disadvantaged	75.00	39.29	42.31	48.08	N<10	N<10	N<10	N<10	N<10	N<10	N<10	52.63	cv	cv	cv	cv	N/A	N/A	N/A	N/A	N/A	N/A	N/A	cv
Students with Disabilities	52.00	4.76	0.00	43.33	N<10	N<10	N<10	N<10	N<10	N<10	N<10	25.95	cv	cv	cv	cv	N/A	N/A	N/A	N/A	N/A	N/A	N/A	cv
Students without Disabilities	69.78	35.53	36.84	53.29	N<10	N<10	N<10	N<10	N<10	N<10	N<10	49.84	cv	cv	cv	cv	N/A	N/A	N/A	N/A	N/A	N/A	N/A	cv
Current English Learners (EL)	78.57	30.77	30.77	64.29	N<10	N<10	N<10	N<10	N<10	N<10	N<10	51.85	cv	cv	cv	cv	N/A	N/A	N/A	N/A	N/A	N/A	N/A	cv
Non-English Learners includes Former EL Monitored 1-4 (rears)	64.22	28.57	29.63	49.35	N<10	N<10	N<10	N<10	N<10	N<10	N<10	44.04	cv	cv	cv	cv	N/A	N/A	N/A	N/A	N/A	N/A	N/A	cv
Former English Learner (Monitored 1-4 years)	N<10	N<10	N<10	N<10	N<10	N<10	N<10	N<10	N<10	N<10	N<10	N<10	cv	cv	cv	cv	N/A	N/A	N/A	N/A	N/A	N/A	N/A	cv
Homeless													cv	cv	cv	cv	N/A	N/A	N/A	N/A	N/A	N/A	N/A	cv
Children in Foster Care	N<10	N<10	N<10	N<10	N<10	N<10	N<10	N<10	N<10	N<10	N<10	N<10	cv	cv	cv	CV	N/A	N/A	N/A	N/A	N/A	N/A	N/A	cv
Children with Parent that is Military Connected													cv	cv	cv	cv	N/A	N/A	N/A	N/A	N/A	N/A	N/A	cv
Gifted and Talented	N<10	N<10	N<10	N<10	N<10	N<10	N<10	N<10	N<10	N<10	N<10	N<10	cv	cv	cv	cv	N/A	N/A	N/A	N/A	N/A	N/A	N/A	cv
Female Students	70.83	30.61	20.83	53.13	N<10	N<10	N<10	N<10	N<10	N<10	N<10	45.37	cv	cv	cv	cv	N/A	N/A	N/A	N/A	N/A	N/A	N/A	cv
Male Students	60.71	27.08	39.13	50.00	N<10	N<10	N<10	N<10	N<10	N<10	N<10	44.82		cv	cv	cv	N/A	N/A	N/A	N/A	N/A	N/A	N/A	cv
Migrant	N<10	N<10	N<10	N<10	N<10	N<10	N<10	N<10	N<10	N<10	N<10	N<10	cv	cv	cv	cv	N/A	N/A	N/A	N/A	N/A	N/A	N/A	cv
						2	018-2019											20	019-2020					
	Student Engagement	Science Achievement	Reading At Grade Level	Science Growth	ACT Composite >=19	Final GPA >=2.8	Community Service Learning	Computer Science Credits	On- Time Credits	ACT Readiness Benchmark	AP/IB/Concurrent Credit	Total	Student Engagement	Science Achievement	Reading At Grade Level	Science Growth	ACT Composite >=19	Final GPA >=2.8	Community Service Learning	Computer Science Credits	On- Time Credits	ACT Readiness Benchmark	AP/IB/Concurrent Credit	Tot
Grade 5																								
All Students	61.96 No.10	35.71 No.10	31.33	52.56 N=10	N<10	N<10		N<10	N<10	N<10	N<10	45.70 N=10		CV	CV	CV	N/A	N/A	N/A	N/A	N/A	N/A	N/A	CV
African- American	N<10	N<10	N<10	N<10	N<10	N<10	N<10	N<10	N<10	N<10	N<10		CV	CV	cv	cv	N/A	N/A	N/A	N/A	N/A	N/A	N/A	cv
Hispanic Caucasian	47.37 65.08	44.44 35.09	44.44 26.79	55.88 51.89	N<10 N<10	N<10 N<10	N<10 N<10	N<10 N<10	N<10 N<10	N<10 N<10	N<10 N<10	47.92 45.20	cv	cv	CV	CV	N/A N/A	N/A N/A	N/A N/A	N/A N/A	N/A N/A	N/A N/A	N/A	cv



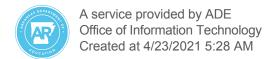
Economically Disadvantaged	58.82	36.07	29.51	54.39	N<10	44.94	cv	cv	cv	cv	N/A	cv												
Non- Economically Disadvantaged	70.83	34.78	36.36	47.62	N<10	47.78	cv	cv	cv	cv	N/A	cv												
Students with Disabilities	53.85	0.00	0.00	N<10	N<10	N<10	N<10	N<10	N<10	N<10	N<10	26.19	cv	cv	cv	cv	N/A	cv						
Students without Disabilities	63.29	41.10	35.62	52.86	N<10	48.47	cv	cv	cv	cv	N/A	cv												
Current English Learners (EL)	N<10	N<10	N<10	N<10	N<10	N<10	N<10	N<10	N<10	N<10	N<10	N<10	cv	cv	cv	cv	N/A	cv						
Non-English Learners (includes Former EL Monitored 1-4 years)	63.07	36.25	31.65	52.03	N<10	46.11	cv	cv	cv	cv	N/A	cv												
Former English Learner (Monitored 1-4 years)	N<10	N<10	N<10	N<10	N<10	N<10	N<10	N<10	N<10	N<10	N<10	N<10	cv	cv	cv	cv	N/A	cv						
Homeless	N<10	N<10	N<10	N<10	N<10	N<10	N<10	N<10	N<10	N<10	N<10	N<10	cv	cv	cv	cv	N/A	cv						
Children in Foster Care	N<10	N<10	N<10	N<10	N<10	N<10	N<10	N<10	N<10	N<10	N<10	N<10	cv	cv	cv	cv	N/A	cv						
Children with Parent that is Military Connected													cv	cv	cv	cv	N/A	cv						
Gifted and Talented	N<10	N<10	N<10	N<10	N<10	N<10	N<10	N<10	N<10	N<10	N<10	N<10	cv	cv	cv	cv	N/A	cv						
Female Students	59.21	29.41	26.47	51.52	N<10	42.09	cv	cv	cv	cv	N/A	cv												
Male Students	63.89	40.00	34.69	53.33	N<10	48.23	cv	cv	cv	cv	N/A	cv												
Migrant													cv	cv	cv	cv	N/A	cv						






MODULE: SQSS

MODULE:	SQSS																							
																			019-2020					
	Student Engagement	Science Achievement	Reading At Grade Level	Science Growth	ACT Composite >=19	Final GPA >=2.8	Service	Computer Science Credits	On- Time Credits	ACT Readiness Benchmark	AP/IB/Concurrent Credit	Total	Student Engagement	Science Achievement	Reading At Grade Level	Science Growth	ACT Composite >=19	Final GPA >=2.8	Community Service Learning	Computer Science Credits	On- Time Credits	ACT Readiness Benchmark	AP/IB/Concurrent Credit	Tota
Grade 6																								
All Students African-	N<10	N<10	N<10	N<10	N<10	N<10	N<10	N<10	N<10	N<10	N<10	N<10	cv	cv	cv	cv	N/A N/A	N/A N/A	N/A N/A	N/A N/A	N/A N/A	N/A N/A	N/A N/A	cv
American													CV	CV	CV	CV	N/A	N/A	N/A	N/A	N/A	N/A	NA	CV
Hispanic	N<10	N<10	N<10	N<10	N<10	N<10	N<10	N<10	N<10	N<10	N<10	N<10	cv	cv	cv	cv	N/A	N/A	N/A	N/A	N/A	N/A	N/A	cv
Caucasian	N<10	N<10	N<10	N<10	N<10	N<10	N<10	N<10	N<10	N<10	N<10	N<10	CV	CV	cv	cv	N/A	N/A	N/A	N/A	N/A	N/A	N/A	cv
Economically Disadvantaged	N<10	N<10	N<10	N<10	N<10	N<10	N<10	N<10	N<10	N<10	N<10	N<10	cv	CV	cv	CV	N/A	N/A	N/A	N/A	N/A	N/A	N/A	cv
Non- Economically Disadvantaged	N<10	N<10	N<10	N<10	N<10	N<10	N<10	N<10	N<10	N<10	N<10	N<10	cv	cv	cv	cv	N/A	N/A	N/A	N/A	N/A	N/A	N/A	cv
Students with Disabilities	N<10	N<10	N<10	N<10	N<10	N<10	N<10	N<10	N<10	N<10	N<10	N<10	cv	cv	cv	cv	N/A	N/A	N/A	N/A	N/A	N/A	N/A	cv
Students without Disabilities													cv	cv	cv	cv	N/A	N/A	N/A	N/A	N/A	N/A	N/A	cv
Current English Learners (EL)													cv	cv	cv	cv	N/A	N/A	N/A	N/A	N/A	N/A	N/A	cv
Non-English Learners (includes Former EL Monitored 1-4 years)	N<10	N<10	N<10	N<10	N<10	N<10	N<10	N<10	N<10	N<10	N<10	N<10	cv	cv	cv	cv	N/A	N/A	N/A	N/A	N/A	N/A	N/A	cv
Former English Learner (Monitored 1-4 years)													cv	cv	cv	cv	N/A	N/A	N/A	N/A	N/A	N/A	N/A	cv
Homeless													cv	cv	cv	cv	N/A	N/A	N/A	N/A	N/A	N/A	N/A	cv
Children in Foster Care													cv	cv	cv	CV	N/A	N/A	N/A	N/A	N/A	N/A	N/A	CV
Children with Parent that is Military Connected	***												cv	cv	cv	cv	N/A	N/A	N/A	N/A	N/A	N/A	N/A	cv
Gifted and Talented													cv	cv	cv	cv	N/A	N/A	N/A	N/A	N/A	N/A	N/A	cv
Female Students													cv	cv	cv	cv	N/A	N/A	N/A	N/A	N/A	N/A	N/A	cv
Male Students	N<10	N<10	N<10	N<10	N<10	N<10	N<10	N<10	N<10	N<10	N<10	N<10	cv	cv	cv	cv	N/A	N/A	N/A	N/A	N/A	N/A	N/A	cv
Migrant													cv	cv	cv	cv	N/A	N/A	N/A	N/A	N/A	N/A	N/A	CV
						2	018-2019											20	019-2020					
	Student Engagement	Science Achievement	Reading At Grade Level	Science Growth	ACT Composite >=19	Final GPA >=2.8	Service	Computer Science Credits	On- Time Credits	ACT Readiness Benchmark	AP/IB/Concurrent Credit	Total	Student Engagement	Science Achievement	Reading At Grade Level	Science Growth	ACT Composite >=19	Final GPA >=2.8	Community Service Learning	Computer Science Credits	On- Time Credits	ACT Readiness Benchmark	AP/IB/Concurrent Credit	Total
Grade 7													01/	01/	01/	01/		hu-						0
All Students African-													cv	cv	cv	cv	N/A N/A	N/A N/A	N/A N/A	N/A N/A	N/A N/A	N/A N/A	N/A N/A	cv
American															CV	CV	N/A	N/A	n/A	n/A	IN/A	n/A	IWA	CV
Hispanic													cv	cv	cv	cv	N/A	N/A	N/A	N/A	N/A	N/A	N/A	cv
Caucasian													cv	cv	CV	CV	N/A	N/A	N/A	N/A	N/A	N/A	N/A	cv





Economically Disadvantaged	 	 	 	 	 	 	cv	cv	cv	cv	N/A	cv						
Non- Economically Disadvantaged	 	 	 	 	 	 	cv	cv	cv	cv	N/A	cv						
Students with Disabilities	 	 	 	 	 	 	cv	cv	cv	cv	N/A	cv						
Students without Disabilities	 	 	 	 	 	 	cv	cv	cv	cv	N/A	cv						
Current English Learners (EL)	 	 	 	 	 	 	cv	cv	cv	cv	N/A	cv						
Non-English Learners (includes Former EL Monitored 1-4 years)	 	 	 	 	 	 	cv	cv	cv	cv	N/A	cv						
Former English Learner (Monitored 1-4 years)	 	 	 	 	 	 	cv	cv	CV	cv	N/A	cv						
Homeless	 	 	 	 	 	 	cv	cv	cv	cv	N/A	cv						
Children in Foster Care	 	 	 	 	 	 	cv	CV	cv	cv	N/A	cv						
Children with Parent that is Military Connected	 	 	 	 	 	 	cv	cv	cv	cv	N/A	cv						
Gifted and Talented	 	 	 	 	 	 	cv	cv	cv	cv	N/A	cv						
Female Students	 	 	 	 	 	 	CV	cv	cv	cv	N/A	cv						
Male Students	 	 	 	 	 	 	cv	cv	cv	cv	N/A	cv						
Migrant	 	 	 	 	 	 	cv	cv	cv	cv	N/A	cv						

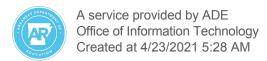




MODULE: SQSS

MODULE:	SQSS																							
						2	018-2019											2	019-2020					
	Student Engagement	Science Achievement	Reading At Grade Level	Science Growth	ACT Composite >=19	Final GPA >=2.8	Community Service Learning	Computer Science Credits	On- Time Credits	ACT Readiness Benchmark	AP/IB/Concurrent Credit	Total	Student Engagement	Science Achievement	Reading At Grade Level	Science Growth	ACT Composite >=19	Final GPA >=2.8	Community Service Learning	Computer Science Credits	On- Time Credits	ACT Readiness Benchmark	AP/IB/Concurrent Credit	Tot
Grade 8																								
All Students	N<10	N<10	N<10	N<10	N<10	N<10	N<10	N<10	N<10	N<10	N<10	N<10	CV	CV	cv	CV	N/A	N/A	N/A	N/A	N/A	N/A	N/A	cv
African- American													cv	cv	cv	cv	N/A	N/A	N/A	N/A	N/A	N/A	N/A	cv
Hispanic	N<10	N<10	N<10	N<10	N<10	N<10	N<10	N<10	N<10	N<10	N<10	N<10	cv	cv	cv	cv	N/A	N/A	N/A	N/A	N/A	N/A	N/A	cv
Caucasian													cv	cv	cv	cv	N/A	N/A	N/A	N/A	N/A	N/A	N/A	cv
Economically Disadvantaged	N<10	N<10	N<10	N<10	N<10	N<10	N<10	N<10	N<10	N<10	N<10	N<10	cv	cv	cv	cv	N/A	N/A	N/A	N/A	N/A	N/A	N/A	cv
Non- Economically Disadvantaged													cv	CV	cv	cv	N/A	N/A	N/A	N/A	N/A	N/A	N/A	cv
Students with Disabilities	N<10	N<10	N<10	N<10	N<10	N<10	N<10	N<10	N<10	N<10	N<10	N<10	cv	cv	cv	cv	N/A	N/A	N/A	N/A	N/A	N/A	N/A	cv
Students without Disabilities													cv	CV	cv	CV	N/A	N/A	N/A	N/A	N/A	N/A	N/A	cv
Current English Learners (EL)													cv	cv	cv	cv	N/A	N/A	N/A	N/A	N/A	N/A	N/A	cv
Non-English Learners (includes Former EL Monitored 1-4 years)	N<10	N<10	N<10	N<10	N<10	N<10	N<10	N<10	N<10	N<10	N<10	N<10	CV	CV	cv	cv	N/A	N/A	N/A	N/A	N/A	N/A	N/A	cv
Former English Learner Monitored 1-4 years)													cv	cv	cv	cv	N/A	N/A	N/A	N/A	N/A	N/A	N/A	cv
Homeless													cv	cv	cv	cv	N/A	N/A	N/A	N/A	N/A	N/A	N/A	cv
Children in Foster Care													cv	cv	cv	cv	N/A	N/A	N/A	N/A	N/A	N/A	N/A	cv
Children with Parent that is Military Connected													cv	cv	cv	cv	N/A	N/A	N/A	N/A	N/A	N/A	N/A	cv
Gifted and Talented													cv	cv	cv	cv	N/A	N/A	N/A	N/A	N/A	N/A	N/A	cv
Female Students	N<10	N<10	N<10	N<10	N<10	N<10	N<10	N<10	N<10	N<10	N<10	N<10	cv	cv	cv	cv	N/A	N/A	N/A	N/A	N/A	N/A	N/A	cv
Male Students													cv	cv	cv	cv	N/A	N/A	N/A	N/A	N/A	N/A	N/A	cv
Migrant													cv	cv	cv	cv	N/A	N/A	N/A	N/A	N/A	N/A	N/A	cv
						2	018-2019											2	019-2020					
	Student Engagement	Science Achievement	Reading At Grade Level	Science Growth	ACT Composite >=19	Final	Community Service Learning	Computer Science Credits	On- Time Credits	ACT Readiness Benchmark	AP/IB/Concurrent Credit	Total	Student Engagement	Science Achievement	Reading At Grade Level	Science Growth	ACT Composite >=19	Final	Community Service Learning	Computer Science Credits	On- Time Credits	ACT Readiness Benchmark	AP/IB/Concurrent Credit	Tot
All Grades																								
All Students	63.16	28.09	27.73	52.07	N<10	N<10	N<10	N<10	N<10	N<10	N<10	47.02	cv	cv	cv	cv	N<10	N<10	N<10	N<10	N<10	N<10	N<10	cv
African- American	50.00	N<10	N<10	N<10	N<10	N<10	N<10	N<10	N<10	N<10	N<10	58.33	cv	cv	cv	cv	N<10	N<10	N<10	N<10	N<10	N<10	N<10	cv
Hispanic	69.59	26.79	26.92	58.11	N<10	N<10	N<10	N<10	N<10	N<10	N<10	48.76	cv	cv	cv	cv	N<10	N<10	N<10	N<10	N<10	N<10	N<10	cv
Saucenien	62.70	20.04	25.00	40 EE	N-40	NI-40	NI-d0	NI-40	NI-40	NI-40	N-40	40.00	CV	CV	CV	CV	N -40	11-40	N -40	N -40	N -40	N -40	11-40	01/

46.90 CV





Economically Disadvantaged	57.77	24.08	23.91	53.69	N<10	42.64	cv	cv	cv	cv	N<10	cv												
Non- Economically Disadvantaged	73.58	38.16	37.50	47.87	N<10	56.83	cv	cv	cv	cv	N<10	cv												
Students with Disabilities	58.25	3.85	0.00	45.65	N<10	32.39	cv	cv	cv	cv	N<10	cv												
Students without Disabilities	64.18	33.95	33.02	53.08	N<10	50.00	cv	cv	cv	cv	N<10	cv												
Current English Learners (EL)	69.49	23.81	28.57	63.89	N<10	53.36	cv	cv	cv	cv	N<10	cv												
Non-English Learners (includes Former EL Monitored 1-4 years)	62.43	28.46	27.66	50.66	N<10	46.36	cv	cv	cv	cv	N<10	cv												
Former English Learner (Monitored 1-4 years)	76.47	36.36	20.00	N<10	N<10	N<10	N<10	N<10	N<10	N<10	N<10	52.38	cv	cv	cv	cv	N<10	cv						
Homeless	N<10	N<10	N<10	N<10	N<10	N<10	N<10	N<10	N<10	N<10	N<10	N<10	cv	cv	cv	cv	N<10	cv						
Children in Foster Care	N<10	N<10	N<10	N<10	N<10	N<10	N<10	N<10	N<10	N<10	N<10	N<10	cv	cv	cv	cv	N<10	cv						
Children with Parent that is Military Connected	N<10	N<10	N<10	N<10	N<10	N<10	N<10	N<10	N<10	N<10	N<10	N<10	cv	CV	CV	CV	N<10	cv						
Gifted and Talented	65.38	92.31	84.62	63.64	N<10	77.00	cv	cv	cv	cv	N<10	cv												
Female Students	64.54	26.32	23.26	52.47	N<10	46.32	cv	cv	cv	cv	N<10	cv												
Male Students	61.80	29.85	32.28	51.70	N<10	47.71	cv	cv	cv	cv	N<10	cv												
Migrant	N<10	N<10	N<10	N<10	N<10	N<10	N<10	N<10	N<10	N<10	N<10	N<10	cv	cv	cv	cv	N<10	cv						



Van Buren School District - 1705000

MODULE: Graduation Rates

SEARCH • COMPARE • INFORM

					2018-2019			2019-2020	
-	School	District	State	School	District	State	School	District	State
Four-Year Graduation Rate									
Four-Year Graduation Rate All Students		87.3 %	89.2 %		89.1 %	87.6 %		90.2 %	88.8 %
Four-Year Graduation Rate African-American		>95%	85.6 %		91.7 %	83.4 %		90.0 %	84.5 %
Four-Year Graduation Rate Asian		>95%	94.7 %		>95%	93.9 %		>95%	93.6 %
Four-Year Graduation Rate Caucasian		86.4 %	91.2 %		87.3 %	89.6 %		88.6 %	90.9 %
Four-Year Graduation Rate Hawaiian/Pacific Islander		N<10	72.6 %		N<10	76.1 %		N<10	70.5 %
Four-Year Graduation Rate Hispanic		85.1 %	85.8 %		>95%	84.7 %		90.9 %	86.8 %
Four-Year Graduation Rate Native American		N<10	84.0 %		N<10	78.6 %		N<10	88.7 %
Four-Year Graduation Rate Two or More Races		>95%	89.9 %		88.5 %	87.1 %		>95%	85.8 %
Four-Year Graduation Rate Economically Disadvantaged		85.0 %	86.8 %		86.2 %	84.8 %		86.7 %	86.3 %
Four-Year Graduation Rate Non-Economically Disadvantaged	N/A	N/A	N/A	N/A	N/A	N/A	N/A	N/A	N/A
Four-Year Graduation Rate Students with Disabilities		80.4 %	84.6 %		85.4 %	82.6 %		70.9 %	84.1 %
Four-Year Graduation Rate Students without Disabilities	N/A	N/A	N/A	N/A	N/A	N/A	N/A	N/A	N/A
Four-Year Graduation Rate Current English Learners (EL)		84.6 %	82.7 %		94.3 %	82.8 %		>95%	84.5 %
Four-Year Graduation Rate Non-English Learners (includes Former EL Monitored 1-4 years)	N/A	N/A	N/A	N/A	N/A	N/A	N/A	N/A	N/A
Four-Year Graduation Rate Homeless		N<10	81.3 %		N<10	75.6 %		N<10	77.6 %
Four-Year Graduation Rate Children in Foster Care		N<10	73.5 %		N<10	68.0 %		N<10	64.6 %
Four-Year Graduation Rate Children with Parent that is Military Connected		N<10	94.3 %		N<10	95.3 %		N<10	94.9 %
Four-Year Graduation Rate Gifted and Talented		N<10	97.8 %		N<10	97.3 %		N<10	97.9 %
Four-Year Graduation Rate Female Students		89.8 %	92.0 %		91.0 %	90.0 %		91.1 %	91.3 %
Four-Year Graduation Rate Male Students		84.8 %	86.6 %		87.3 %	85.2 %		89.1 %	86.4 %
Four-Year Graduation Rate Migrant		85.7 %	82.8 %		>95%	82.6 %		90.0 %	81.1 %
		2017-2018			2018-2019			2019-2020	
	School	District	State	School	District	State	School	District	State
Five-Year Graduation Rate									
Five-Year Graduation Rate All Students		92.1 %	90.7 %		88.5 %	90.2 %		89.8 %	89.0 %
Five-Year Graduation Rate African-American		>95%	87.7 %		>95%	86.8 %		91.7 %	85.1 %
Five-Year Graduation Rate Asian		>95%	94.8 %		>95%	96.3 %		>95%	95.5 %
Five-Year Graduation Rate Caucasian		91.9 %	92.1 %		87.1 %	91.8 %		87.7 %	90.8 %

Five-Year Graduation Rate Hawaiian/Pacific Islander		N<10	76.4 %		N<10	77.1 %		N<10	79.2 %
Five-Year Graduation Rate Hispanic		91.2 %	89.2 %		89.2 %	87.5 %		>95%	86.8 %
Five-Year Graduation Rate Native American		N<10	91.6 %		N<10	85.7 %		N<10	82.7 %
Five-Year Graduation Rate Two or More Races		86.7 %	88.1 %		>95%	90.5 %		92.3 %	88.2 %
Five-Year Graduation Rate Economically Disadvantaged		89.0 %	88.0 %		87.4 %	87.9 %		87.2 %	86.4 %
Five-Year Graduation Rate Non-Economically Disadvantaged	N/A	N/A	N/A	N/A	N/A	N/A	N/A	N/A	N/A
Five-Year Graduation Rate Students with Disabilities		89.8 %	87.7 %		83.9 %	86.7 %		90.0 %	85.2 %
Five-Year Graduation Rate Students without Disabilities	N/A	N/A	N/A	N/A	N/A	N/A	N/A	N/A	N/A
Five-Year Graduation Rate Current English Learners (EL)		>95%	86.3 %		92.1 %	85.3 %		94.3 %	85.2 %
Five-Year Graduation Rate Non-English Learners (includes Former EL Monitored 1-4 years)	N/A	N/A	N/A	N/A	N/A	N/A	N/A	N/A	N/A
Five-Year Graduation Rate Homeless		N<10	88.5 %		N<10	82.7 %		N<10	77.9 %
Five-Year Graduation Rate Children in Foster Care		N<10	87.5 %		N<10	77.3 %		N<10	68.5 %
Five-Year Graduation Rate Children with Parent that is Military Connected		N<10	100.0 %		N<10	94.7 %		N<10	96.2 %
Five-Year Graduation Rate Gifted and Talented		N<10	100.0 %		N<10	97.8 %		N<10	97.6 %
Five-Year Graduation Rate Female Students		92.0 %	92.7 %		90.0 %	92.7 %		92.4 %	91.2 %
Five-Year Graduation Rate Male Students		92.3 %	88.8 %		86.9 %	87.8 %		87.4 %	86.9 %
Five-Year Graduation Rate Migrant		94.1 %	85.9 %		>95%	86.2 %		>95%	83.7 %



Van Buren School District - 1705000

MODULE: College Readiness

SEARCH • COMPARE • INFORM

					2018-2019			2019-2020	
	School	District	State	School	District	State	School	District	State
American College Test (ACT)									
Participation in Grade 11 Statewide ACT Administration		416	31,425		424	31,568		359	28,61
District Provided Remediation for Students Taking ACT								Y	237
Number of Students Taking ACT in Grades 9- 11		562	40,561		560	39,377		451	34,97
Number of Graduates that have taken ACT in High School		388	29,421		390	29,631		396	29,97
ACT Reading Average		20.54	20.32		20.26	20.18		20.52	20.0
ACT English Average		19.28	19.44		19.79	19.28		19.45	18.9
ACT Math Average		19.39	19.12		19.66	18.91		19.34	18.5
ACT Science Average		19.86	19.95		20.13	19.74		20.16	19.5
ACT Composite Average		19.94	19.86		20.11	19.68		20.02	19.4
The School Performance website at the following link h (https://dese.ade.arkansas.gov/Offices/public-school-ar				://dese.ade.arkans	sas.gov/Offices/pub	lic-school-accoun	tability/school-perf	ormance/report-car	d
SAT® by College Board									
Number of Students Taking SAT College Admission Test		2	1,388		8	1,351		4	916
SAT Critical Reading Mean		610	589		545	591		615	592
SAT Math Mean		530	569		555	569		608	573
SAT Writing Mean									
Advanced Placement Courses (AP)									
Number of Students Taking Advanced Placement (AP) Courses		361	29,031		375	28,163		378	28,69
Number of AP Exams Taken		538	45,874		593	46,500		503	37,1
Number of AP Exams Scored 3, 4, or 5		199	15,869		255	16,863		245	16,88
nternational Baccalaureate Courses									
Number of Students Taking International Baccalaureate Courses			460			367			404
College Going Rates									
All Students		48.9 %	49.1 %		45.3 %	48.8 %		45.5 %	44.3
African-American		35.7 %	45.0 %		45.5 %	43.8 %		22.2 %	38.9
Hispanic		46.9 %	38.9 %		46.1 %	39.8 %		58.6 %	35.7
Caucasian		50.2 %	52.4 %		44.0 %	52.3 %		42.2 %	48.0
Economically Disadvantaged		36.4 %	41.3 %		37.7 %	41.2 %		36.9 %	36.9
Students with Disabilities		0.0 %	15.1 %		9.1 %	18.3 %		13.3 %	20.2
Current English Learners (EL)		37.5 %	24.0 %		31.0 %	25.9 %		18.8 %	22.6
Homeless		40.0 %	33.7 %		25.0 %	32.7 %		0.0 %	26.5
Children in Foster Care		0.0 %	40.9 %		100.0 %	40.5 %		0.0 %	29.8
Children with Parent that is Military Connected		0.0 %	58.9 %		0.0 %	54.1 %		0.0 %	51.9
Gifted and Talented		86.1 %	69.8 %		62.9 %	71.8 %		91.7 %	67.1

College Credit Accumulation Rates						
All Students	 64.8 %	54.1 %	 59.4 %	56.1 %	 63.0 %	53.9 %
African-American	 40.0 %	37.9 %	 20.0 %	39.4 %	 60.0 %	37.8 %
Hispanic	 61.1 %	49.7 %	 54.8 %	47.5 %	 55.6 %	48.1 %
Caucasian	 63.6 %	58.9 %	 61.4 %	61.4 %	 67.2 %	58.7 %
Economically Disadvantaged	 50.0 %	42.9 %	 53.4 %	44.9 %	 49.3 %	43.8 %
Students with Disabilities	 0.0 %	30.2 %	 40.0 %	23.5 %	 0.0 %	31.9 %
Current English Learners (EL)	 55.6 %	32.5 %	 55.6 %	38.1 %	 14.3 %	33.3 %
Homeless	 23.1 %	35.0 %	 28.6 %	35.5 %	 22.2 %	33.7 %
Children in Foster Care	 0.0 %	51.6 %	 0.0 %	42.0 %	 100.0 %	41.4 %
Children with Parent that is Military Connected	 100.0 %	60.8 %	 0.0 %	60.8 %	 0.0 %	53.5 %
Gifted and Talented	 72.7 %	76.5 %	 86.1 %	71.2 %	 65.7 %	73.2 %

^{*} The College Credit Accumulation Rate definition from the U.S. Department of Education gives high school graduates two years at an institution of higher education to complete at least one year's worth of college credit that is applicable to a degree. Students graduating in the last school year listed have not yet had two years to complete a year of college credit. Only a basic level of suppression had been applied to CGR adatasets.



Van Buren School District - 1705000

MODULE: School Performance

PHa	MY SCHOOL INFO
	SEARCH • COMPARE • INFORM

		2017-2018			2018-2019			2019-2020	
	School	District	State	School	District	State	School	District	State
School Performance Rating	С	N/A	N/A	С	N/A	N/A	cv	N/A	N/A
Overall ESSA Index Score	71	N/A	N/A	67.39	N/A	N/A	CV	N/A	N/A
The following link h https://dese.ade.ar (https://dese.ade.a card)	kansas.gov/Offi	ces/public-schoo	l-accountability/						
Count of Schools with Rating = A		3	152		3	169		CV	cv
Count of Schools with Rating = B		2	313		3	311		cv	cv
Count of Schools with Rating = C		6	380		5	358		cv	cv
Count of Schools with Rating = D		0	145		0	150		cv	cv
Count of Schools with Rating = F		0	44		0	38		cv	cv
CV is shown ins have a statewide 2019-2020 due t	summative a	ssessment in s							
District Provide	es Textbook	s or Digital Re	sources for	all Pupils					
District Provides Textbooks or Digital Resources for all Pupils		Y	100 %		Y	100 %		Y	100 %
Annual Accred	itation Status	S							
Accredited	Υ	12	1,046	Υ	11	1,053	Y	11	1,04
Accredited Cited	N	0	5	N	0	0	N	0	1
Accredited Probationary	N	0	1	N	0	1	N	0	0
Attendance Ra	te								
Attendance Rate All Students	93.55 %	93.36 %	93.92 %	93.95 %	95.1 %	94.11 %	93.87 %	94.65 %	94.03
Attendance Rate African American	91.69 %	93.68 %	93.83 %	93.2 %	94.7 %	93.87 %	91.6 %	94.23 %	93.57

Attendance Rate Hispanic	94.95 %	94.48 %	93.95 %	94.72 %	95.92 %	94.25 %	94.64 %	95.25 %	94.33 %
Attendance Rate Caucasian	93.05 %	92.96 %	93.53 %	93.71 %	94.68 %	93.68 %	94.34 %	94.38 %	93.76 %
Attendance Rate Economically Disadvantaged	93.11 %	92.75 %	93.65 %	93.8 %	94.85 %	93.83 %	93.43 %	94.09 %	93.73 %
Attendance Rate Non- Economically Disadvantaged	94.82 %	93.49 %	93.63 %	94.29 %	95.68 %	93.67 %	95.11 %	95.66 %	93.72 %
Attendance Rate Students with Disabilities	93.86 %	94.14 %	93.8 %	94.08 %	94.96 %	93.91 %	93.31 %	94.46 %	93.8 %
Attendance Rate Students without Disabilities	93.44 %	93.29 %	93.93 %	93.92 %	95.17 %	94.16 %	94.03 %	94.73 %	94.06 %
Attendance Rate English Learners (EL)	94.64 %	94.69 %	94.79 %	94.8 %	96.12 %	94.72 %	94.9 %	95.5 %	94.42 %
Attendance Rate Non-EL (includes Former EL Monitored 1-4 years)	94.64 %	94.71 %	94.96 %	95.07 %	96.29 %	95.05 %	94.73 %	95.76 %	94.84 %
Attendance Rate Former EL (Monitored 1-4 years)		95.15 %	95.64 %	95.98 %	96.98 %	95.75 %	94.24 %	96.54 %	95.78 %
Attendance Rate Homeless	N<10	83.36 %	90.32 %	N<10	88.16 %	90.33 %	93.03 %	83.44 %	89.74 %
Attendance Rate Children in Foster Care	N<10	95.9 %	92.95 %	N<10	94.96 %	92.7 %	90.71 %	94.39 %	92.7 %
Attendance Rate Children with Parent on Active Military Duty	N<10	94.76 %	94.51 %	N<10	95.47 %	94.92 %	97.42 %	96.39 %	95.18 %
Attendance Rate Gifted and Talented	93.82 %	94.81 %	95.79 %	94.61 %	95.95 %	95.95 %	94.79 %	96.64 %	95.94 %
Attendance Rate Female Students	93.42 %	92.84 %	93.83 %	93.87 %	95.1 %	94.06 %	94.15 %	94.79 %	93.99 %
Attendance Rate Male Students	93.66 %	93.76 %	93.96 %	94.03 %	95.06 %	94.15 %	93.59 %	94.47 %	94.05 %
Attendance Rate Migrant	N<10	93.87 %	92.07 %	N<10	95.33 %	91.92 %	94.78 %	94.49 %	91.49 %



Dropout Rate		2.20 %	2.36 %		2.10 %	2.00 %		1.18 %	1.31 %
College Remed	iation Rate								
College Remediation Rate		64.4 %	62.8 %		57.7 %	64.9 %		59.1 %	67.1 %
Enrollment									
October 1 Enrollment	527	5,798	479,258	528	5,732	478,318	530	5,637	479,432



Van Buren School District - 1705000

MODULE: School Environment

MY SCHOOL INFO
SEARCH • COMPARE • INFORM

Central	Elementary	3011001 -	1703023

					2018-2019			2019-2020	
	School	District	State	School	District	State	School	District	State
Discipline Policies Distributed to Parents	Y	100 %	100 %	Y	100 %	100 %	Y	100 %	100 %
Discipline Training Provided to Staff	Y	100 %	100 %	Y	100 %	100 %	Y	100 %	100 %
Parental Involvement Plan Adopted	Υ	100 %	100 %	Y	100 %	100 %	Y	100 %	100 %
District Alternative Learning Environment Compliance		Y	100 %		Y	100 %		Y	100 %
Expulsions	1	6	979		15	926		1	617
Weapons ncidents	1	13	840	2	20	787		7	660
Staff Assaults			852	2	2	744		1	687
Student Assaults		1	3,339	3	8	2,761	4	21	3,112
Referrals to _aw Enforcement			66	0	0	95		0	55
School- elated Arrests			10	0	0	30		0	9

Civil Rights	Data	Collection	(CRDC)	2016-2017

	Chronic	In-School	Out-of-	Expulsions	Incidents	Referrals to	School-
	Absences	Suspensions	School		of	Law	Related
		•	Suspensions		Violence	Enforcement	Arrests
All Students	RV	RV	RV	RV	RV	RV	RV
African-American	RV	RV	RV	RV		RV	RV
Hispanic	RV	RV	RV	RV		RV	RV
Caucasian	RV	RV	RV	RV		RV	RV
Economically							
Disadvantaged							
Students with Disabilities	RV	RV	RV	RV		RV	RV
English Learner	RV	RV	RV	RV		RV	RV
Male	RV	RV	RV	RV		RV	RV
Female	RV	RV	RV	RV		RV	RV



Civil Rights Data Collection (CRDC) 2016-2017										
	Pre-K Enrollment	Percentage in Pre-K	AP Enrollment	IB Enrollment	Concurrent Enrollment	Percentage in AP/IB/Concurrent				
All Students	RV	0.00 %	RV	RV	RV	0.00 %				
African-American	RV	0.00 %	RV	RV	RV	0.00 %				
Hispanic	RV	0.00 %	RV	RV	RV	0.00 %				
Caucasian	RV	0.00 %	RV	RV	RV	0.00 %				
Economically Disadvantaged										
Students with Disabilities	RV	0.00 %	RV	RV	RV	0.00 %				
English Learner	RV	0.00 %	RV	RV	RV	0.00 %				
Male	RV	0.00 %	RV	RV	RV	0.00 %				
Female	RV	0.00 %	RV	RV	RV	0.00 %				

Link for Civil Rights Data Collection: https://ocrdata.ed.gov/ (https://ocrdata.ed.gov/)

The CRDC is required by the Office for Civil Rights. CRDC collects data on key education and civil rights issues in the nation's public schools. It collects a variety of information on enrollment, programs, and services, most of which is disaggregated into the subgroups of race/ethnicity, sex, limited English proficiency, and disability. The latest CRDS data is from year 2016-2017.



Van Buren School District - 1705000

MODULE: Retention

							,		
					2018-2019			2019-2020	
	School	District	State	School	District	State	School	District	State
Number of Students Retained at Grade 1	1	2	1,085	0	1	948	0	0	597
Percent of Students Retained at Grade 1	1.27 %	0.46 %	2.95 %	0.00 %	0.25 %	2.58 %	0.00 %	0.00 %	1.63 %
Number of Students Retained at Grade 2	0	1	369	0	0	338	0	0	239
Percent of Students Retained at Grade 2	0.00 %	0.21 %	1.00 %	0.00 %	0.00 %	0.94 %	0.00 %	0.00 %	0.66 %
Number of Students Retained at Grade 3	0	0	158	0	0	133	0	0	88
Percent of Students Retained at Grade 3	0.00 %	0.00 %	0.42 %	0.00 %	0.00 %	0.36 %	0.00 %	0.00 %	0.24 %
Number of Students Retained at Grade 4	0	0	86	0	0	59	0	0	35
Percent of Students	0.00 %	0.00 %	0.22 %	0.00 %	0.00 %	0.16 %	0.00 %	0.00 %	0.10 %

Retained at Grade 4

Number of Students Retained at Grade 5	0	0	74	0	0	53	0	0	34
Percent of Students Retained at Grade	0.00 %	0.00 %	0.19 %	0.00 %	0.00 %	0.14 %	0.00 %	0.00 %	0.09 %
Number of Students Retained at Grade 6	0	1	139	0	1	129	0	0	59
Percent of Students Retained at Grade 6	0.00 %	0.23 %	0.38 %	0.00 %	0.22 %	0.33 %	0.00 %	0.00 %	0.15 %
Number of Students Retained at Grade 7	0	0	209	0	0	208	0	0	87
Percent of Students Retained at Grade 7	0.00 %	0.00 %	0.57 %	0.00 %	0.00 %	0.57 %	0.00 %	0.00 %	0.22 %
Number of Students Retained at Grade 8	0	0	222	0	0	169	0	0	110
Percent of Students Retained at Grade 3	0.00 %	0.00 %	0.61 %	0.00 %	0.00 %	0.46 %	0.00 %	0.00 %	0.30 %



Van Buren School District - 1705000

MODULE: Teacher Quality

		2017-2018			2018-2019			2019-2020	
	School	District	State	School	District	State	School	District	State
Percentage of Teachers Certified (Licensed)	100.0 %	92.0 %	96.8 %	100.0 %	92.1 %	95.9 %	94.4 %	91.5 %	93.1 %
Percentage of Teachers having Bachelor's Degree as Highest Degree Awarded	86.0 %	74.0 %	53.0 %	83.0 %	74.0 %	52.0 %	90.0 %	73.0 %	51.0 %
Percentage of Teachers having Master's Degree as Highest Degree Awarded	14.0 %	25.0 %	42.0 %	17.0 %	25.0 %	43.0 %	10.0 %	26.0 %	44.0 %
Percentage of Teachers with Advanced Degree	0.0 %	1.0 %	1.0 %	0.0 %	1.0 %	1.0 %	0.0 %	1.0 %	1.0 %
	School	District	State	School	District	State	School	District	State
All Economic Levels (All Quartiles All Schoo	ls)								
Number of Teachers (Certified Teachers)	29	511	41,834	33	488	42,200	35	400	43,029
Number of Teachers Required to Receive a Summative Evaluation this year under Teacher Excellence and Support System	15	134	8,035			6,952	7	134	5,362
Number of Teachers Effective or Above under Teacher Excellence and Support System	14	134	7,845			6,731	7	134	5,156
Number Certified by National Board for Professional Teaching Standards	3	31	2,287	5	44	2,377	4	37	2,179
Number of Teachers Teaching with Provisional License							1	3	532
Percentage of Teachers Teaching with Provisional License							2.9 %	0.8 %	1.2 %
Number of Teachers Teaching with Emergency Teaching Permit							0	0	740
Percentage of Teachers Teaching with Emergency Teaching Permit							0.0 %	0.0 %	1.7 %
Number of Teachers Teaching with Emergency or Provisional Credentials							1	3	1,272
Percentage of Teachers Teaching with Emergency or Provisional Credentials							2.9 %	0.8 %	1.7 %
Number of Teachers Teaching with Licensure Exceptions (AWL, CWL or SOI) *							0	29	1,482
Percentage of Teachers Teaching with Licensure Exceptions (AWL, CWL or SOI)							0.0 %	7.3 %	3.4 %
Number of Teachers Teaching Out-of-field on Additional Licensure Plan (ALP)							1	21	2,063
Percentage of Teachers Teaching Out-of-field on Additional Licensure Plan (ALP)							2.9 %	5.3 %	4.8 %
Number of Inexperienced Teachers	9	192	7,134	7	61	7,348	13	99	13,902
Percentage of Teachers who are Inexperienced	31.0 %	37.6 %	17.1 %	21.2 %	12.5 %	17.4 %	37.1 %	24.8 %	32.3 %
Number of Teachers, Principals, and Assistant Principals	31	534	43,663	35	510	1,862	37	423	45,458
Number of Inexperienced Teachers, Principals, and Assistant Principals		192					14	101	14,024



Percentage of Teachers, Principals, and Assistant Principals who are Inexperienced		36.0 %					37.8 %	23.9 %	30.9 %
*AWL - Act 1240 Waive Licensure, CWL - Charte	r School Waive	e Licensure, SOI	- Schools of Inn	ovation					
	School	District	State	School	District	State	School	District	State
High Poverty (Highest Quartile of Schools F	ree and Redu	uced Lunch Per	rcentage)						
Number of Teachers (Certified Teachers)		21	9,078			6,990			9,862
Number of Teachers Required to Receive a Summative Evaluation this year under Teacher Excellence and Support System			1,324			875			879
Number of Teachers Effective or Above under Teacher Excellence and Support System			1,262			819			825
Number Certified by National Board for Professional Teaching Standards			339			251			373
Number of Teachers Teaching with Provisional .icense									181
Percentage of Teachers Teaching with Provisional License									1.8 %
Number of Teachers Teaching with Emergency Teaching Permit									259
Percentage of Teachers Teaching with Emergency Teaching Permit									2.6 %
lumber of Teachers Teaching with Emergency or Provisional Credentials									440
Percentage of Teachers Teaching with Emergency or Provisional Credentials									4.5 %
Number of Teachers Teaching with Licensure Exceptions (AWL, CWL or SOI) *									675
Percentage of Teachers Teaching with Licensure Exceptions (AWL, CWL or SOI)									6.8 %
Number of Teachers Teaching Out-of-field on Additional Licensure Plan (ALP)									499
Percentage of Teachers Teaching Out-of-field on Additional Licensure Plan (ALP)									5.1 %
Number of Inexperienced Teachers		1	1,747			1,367			3,861
Percentage of Teachers who are nexperienced		4.8 %	19.2 %			19.6 %			39.2 %
Number of Teachers, Principals, and Assistant Principals		23	9,504			302			10,436
lumber of Inexperienced Teachers, Principals, and Assistant Principals									3,892
Percentage of Teachers, Principals, and Assistant Principals who are Inexperienced									37.3 %
AWL - Act 1240 Waive Licensure, CWL - Charte	r School Waive	e Licensure, SOI	- Schools of Inn	ovation					
	School	District	State	School	District	State	School	District	State
ow Poverty (Lowest Quartile of Schools Fr	ee and Redu	ced Lunch Perd	centage)						
Number of Teachers (Certified Teachers)		64	12,453		73	14,212			12,546
Number of Teachers Required to Receive a Summative Evaluation this year under Feacher Excellence and Support System		7	2,507			2,466			1,583

Number of Teachers Effective or Above under Teacher Excellence and Support System	 7	2,464	 	2,407	 	1,514
Number Certified by National Board for Professional Teaching Standards	 10	877	 13	1,085	 	831
Number of Teachers Teaching with Provisional License	 		 		 	109
Percentage of Teachers Teaching with Provisional License	 		 		 	0.9 %
Number of Teachers Teaching with Emergency Teaching Permit	 		 		 	94
Percentage of Teachers Teaching with Emergency Teaching Permit	 		 		 	0.7 %
Number of Teachers Teaching with Emergency or Provisional Credentials	 		 		 	203
Percentage of Teachers Teaching with Emergency or Provisional Credentials	 		 		 	1.6 %
Number of Teachers Teaching with Licensure Exceptions (AWL, CWL or SOI) *	 		 		 	301
Percentage of Teachers Teaching with Licensure Exceptions (AWL, CWL or SOI)	 		 		 	2.4 %
Number of Teachers Teaching Out-of-field on Additional Licensure Plan (ALP)	 		 		 	493
Percentage of Teachers Teaching Out-of-field on Additional Licensure Plan (ALP)	 		 		 	3.9 %
Number of Inexperienced Teachers	 2	1,926	 11	2,422	 	3,570
Percentage of Teachers who are Inexperienced	 3.1 %	15.5 %	 15.1 %	17.0 %	 	28.5 %
Number of Teachers, Principals, and Assistant Principals	 67	12,978	 77	643	 	13,210
Number of Inexperienced Teachers, Principals, and Assistant Principals	 		 		 	3,597
Percentage of Teachers, Principals, and Assistant Principals who are Inexperienced	 		 		 	27.2 %

*AWL - Act 1240 Waive Licensure, CWL - Charter School Waive Licensure, SOI - Schools of Innovation

	2017-2018				2019-2020		
	Distri	ct	Distri	ct	District		
School Board Training							
	School Board Member	Hours of Training	School Board Member	Hours of Training	School Board Member	Hours of Training	
	Kevin Bell	11.00	Kevin Bell	10.50	Kevin Bell	21.00	
	Theresa Bell	20.75	Theresa Bell	17.75	Theresa Bell	28.75	
	Bob Freeman	0.00	Bob Freeman	34.50	Bob Freeman	45.00	
	Lance Lanier	10.00	Lance Lanier	33.75	Lance Lanier	43.75	
	Christy Mayo	22.00	Christy Mayo	23.25	Christy Mayo	34.25	
	Candice Settle-Beshears	8.00	Candice Settle-Beshears	16.50	Candice Settle-Beshears	33.00	
	Carman Young	21.25	Carman Young	23.25	Carman Young	34.25	



Van Buren School District - 1705000

MODULE: School Expenditures

		2017-2018			2018-2019			2019-2020	
	School	District	State	School	District	State	School	District	State
State and Local Expend	ditures								
State and Local Personnel Expenditures	\$2,638,600	\$35,743,511	\$2,960,908,776	\$2,837,913	\$35,428,484	\$3,000,419,199	\$2,996,694	\$36,345,034	\$3,057,685,304
State and Local Non- Personnel Expenditures	\$619,670	\$8,979,691	\$990,242,548	\$702,110	\$9,510,709	\$1,026,560,444	\$630,412	\$8,560,020	\$973,723,400
State and Local Grand Total Expenditures	\$3,258,270	\$44,723,203	\$3,951,151,324	\$3,540,023	\$44,939,193	\$4,026,979,643	\$3,627,106	\$44,905,054	\$4,031,408,703
State and Local Personnel Per-pupil Expenditures	\$5,077	\$6,202	\$6,231	\$5,298	\$6,201	\$6,316	\$5,626	\$6,456	\$6,419
State and Local Non- Personnel Per-pupil Expenditures	\$1,192	\$1,558	\$2,084	\$1,311	\$1,665	\$2,161	\$1,184	\$1,521	\$2,044
State and Local Perpupil Expenditures	\$6,269	\$7,760	\$8,315	\$6,609	\$7,866	\$8,477	\$6,810	\$7,977	\$8,463
	School	District	State	School	District	State	School	District	State
Federal Expenditures									
Federal Personnel Expenditures	\$950,031	\$5,051,767	\$608,514,045	\$1,006,588	\$5,240,337	\$622,312,827	\$1,088,241	\$5,470,751	\$630,872,733
Federal Non-Personnel Expenditures	\$506,221	\$1,960,500	\$151,320,564	\$394,856	\$1,880,982	\$157,024,285	\$405,125	\$2,068,816	\$152,961,414
Federal Grand Total Expenditures	\$1,456,251	\$7,012,267	\$759,834,609	\$1,401,444	\$7,121,319	\$779,337,112	\$1,493,366	\$7,539,567	\$783,834,148
Federal Personnel Perpupil Expenditures	\$1,828	\$877	\$1,281	\$1,879	\$917	\$1,310	\$2,043	\$972	\$1,324
Federal Non-Personnel Per-pupil Expenditures	\$974	\$340	\$318	\$737	\$329	\$331	\$761	\$368	\$321
Federal Per-pupil Expenditures	\$2,802	\$1,217	\$1,599	\$2,616	\$1,246	\$1,641	\$2,804	\$1,339	\$1,646
	School	District	State	School	District	State	School	District	State
Total Expenditures									
Total Personnel Expenditures	\$3,588,631	\$40,795,278	\$3,569,422,821	\$3,844,502	\$40,668,821	\$3,622,732,026	\$4,084,935	\$41,815,785	\$3,688,558,037
Total Non-Personnel Expenditures	\$1,125,891	\$10,940,192	\$1,141,563,112	\$1,096,966	\$11,391,691	\$1,183,584,728	\$1,035,537	\$10,628,836	\$1,126,684,814



Total Grand Total Expenditures	\$4,714,522	\$51,735,470	\$4,710,985,933	\$4,941,467	\$52,060,512	\$4,806,316,754	\$5,120,472	\$52,444,621	\$4,815,242,851
Total Personnel Perpupil Expenditures	\$6,905	\$7,078	\$7,511	\$7,177	\$7,118	\$7,626	\$7,669	\$7,428	\$7,744
Total Non-Personnel Per-pupil Expenditures	\$2,166	\$1,898	\$2,402	\$2,048	\$1,994	\$2,491	\$1,944	\$1,888	\$2,365
Total Per-pupil Expenditures	\$9,072	\$8,977	\$9,914	\$9,225	\$9,112	\$10,117	\$9,613	\$9,316	\$10,109

^{*} Personnel Expenditures Salaries and Employee Benefits (Object Series 100 and 200)

^{**} Non-Personnel Expenditures = Personnel Expenditures subtracted from Total Expenditures.

from Total Expend	illuies.						,		
		2017-20 ⁻	18		2018-201			2019-202	20
	School	District	State	School	District	State	School	District	State
Mills Voted		42.6	38.4		42.6	38.5		42.6	38.8
Average Teacher Salary		\$50,318	\$49,840		\$51,731	\$50,295		\$53,048	\$51,336
Extracurricular Expenditures		\$4,585,507	\$187,202,332		\$4,608,569	\$188,643,761		\$3,991,558	\$201,696,124
Capital Expenditures		\$4,191,955	\$573,071,733		\$11,580,875	\$728,022,446		\$8,533,115	\$728,645,955
Debt Service Expenditures		\$5,089,631	\$294,033,249		\$5,082,321	\$317,051,272		\$4,661,161	\$312,921,645
Free and Redu	ced Meals	s							
Percent of Students Eligible for Free and Reduced Meals	75.9 %	61.2 %	60.2 %	68.6 %	59.4 %	59.6 %	74.2 %	59.6 %	60.2 %
State Free and Reduced- Price Meal Rate††			60.6 %			59.7 %			61.0 %
National Free and Reduced- Price Meal Rate†			57.9 %			56.9 %			57.5 %

[†] Source: FNS National databank.

^{††} State Free and Reduced Meal Rate includes preschool and adult education students.



2019-2020 LEA# 1705025

Central Elementary School - 1705025

Van Buren School District - 1705000

MODULE: Alternatively Tested

					2018-2019			2019-2020	
	ELA	Math	Science	ELA	Math	Science	ELA	Math	Science
Grade 3	RV	RV	RV	RV	RV	RV	CV	cv	cv
Grade 4	RV	RV	RV	RV	RV	RV	cv	CV	CV
Grade 5	RV	RV	RV	RV	RV	RV	cv	cv	cv
Grade 6	RV	RV		RV	RV	RV	cv	cv	cv
Grade 7	RV	RV	RV				cv	cv	cv
Grade 8				RV	RV	RV	cv	cv	cv

Dynamic Learning Maps assessments were not given in school year 2019-2020 due to the COVID-19 outbreak.



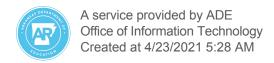
Van Buren School District - 1705000

	2019-2020						
	% Tested	% In Need of Support	% Close	% Ready	% Exceeds		
Grade 3 English Language Arts (ELA)							
All	cv	CV	CV	CV	CV		
Students with Disabilities	cv	CV	CV	CV	CV		
Students without Disabilities	cv	CV	cv	CV	cv		
English Learner	cv	cv	cv	CV	CV		
Non-English Learner	cv	cv	cv	CV	CV		
English Learner Students with Disabilities	cv	cv	cv	CV	CV		
English Learner Students without Disabilities	cv	cv	cv	CV	CV		
Non-English Learner Students with Disabilities	cv	CV	CV	CV	CV		
Non-English Learner Students without Disabilities	cv	CV	CV	CV	CV		
Female	CV	cv	CV	CV	CV		
Female Students with Disabilities	CV	cv	CV	CV	CV		
Female Students without Disabilities	cv	cv	CV	CV	CV		
Female English Learner	cv	cv	CV	CV	CV		
Female Non-English Learner	cv	cv	cv	CV	CV		
Female English Learner with Disabilities	cv	CV	CV	CV	CV		
Female English Learner without Disabilities	cv	cv	CV	CV	CV		
Female Non-English Learner with Disabilities	cv	cv	cv	CV	CV		
Female Non-English Learner without Disabilities	cv	cv	cv	CV	CV		
Male	cv	CV	CV	CV	CV		
Male Students with Disabilities	cv	CV	CV	CV	CV		
Male Students without Disabilities	cv	CV	CV	CV	CV		
Male English Learner	cv	cv	cv	CV	CV		
Male Non-English Learner	cv	CV	CV	CV	CV		
Male English Learner with Disabilities	cv	cv	CV	CV	CV		
Male English Learner without Disabilities	cv	cv	CV	CV	CV		
Male Non-English Learner with Disabilities	cv	CV	CV	CV	CV		
Male Non-English Learner without Disabilities	cv	cv	CV	CV	CV		
African-American	cv	cv	CV	CV	CV		
African-American Students with Disabilities	cv	cv	CV	CV	CV		
African-American Students without Disabilities	CV	CV	CV	CV	CV		
African-American Non-English Learner	CV	cv	CV	CV	CV		
African-American Non-English Learner with Disabilities	cv	cv	CV	CV	CV		
African-American Non-English Learner without Disabilities	cv	cv	CV	CV	CV		
African-American Female	CV	cv	CV	CV	CV		
African-American Female with Disabilities	cv	cv	CV	CV	CV		
African-American Female without Disabilities	CV	cv	CV	CV	cv		
African-American Female Non-English Learner	CV	cv	CV	CV	cv		
African-American Female Non-English Learner with Disabilities	cv	CV	cv	cv	cv		

African-American Female Non-English Learner without Disabilities African-American Male African-American Male with Disabilities African-American Male without Disabilities African-American Male Non-English Learner African-American Male Non-English Learner with Disabilities African-American Male Non-English Learner without Disabilities Hispanic Hispanic Students with Disabilities Hispanic Students without Disabilities Hispanic English Learner Hispanic Non-English Learner Hispanic English Learner with Disabilities			2019-2020		
African-American Male with Disabilities African-American Male without Disabilities African-American Male Non-English Learner African-American Male Non-English Learner with Disabilities African-American Male Non-English Learner without Disabilities Hispanic Hispanic Students with Disabilities Hispanic Students without Disabilities Hispanic English Learner Hispanic Non-English Learner Hispanic English Learner with Disabilities	cv	cv	cv	cv	cv
African-American Male without Disabilities African-American Male Non-English Learner African-American Male Non-English Learner with Disabilities African-American Male Non-English Learner without Disabilities Hispanic Hispanic Students with Disabilities Hispanic Students without Disabilities Hispanic English Learner Hispanic Non-English Learner Hispanic English Learner with Disabilities	cv	CV	CV	CV	cv
African-American Male Non-English Learner African-American Male Non-English Learner with Disabilities African-American Male Non-English Learner without Disabilities Hispanic Hispanic Students with Disabilities Hispanic Students without Disabilities Hispanic English Learner Hispanic Non-English Learner Hispanic English Learner with Disabilities	cv	CV	CV	CV	CV
African-American Male Non-English Learner with Disabilities African-American Male Non-English Learner without Disabilities Hispanic Hispanic Students with Disabilities Hispanic Students without Disabilities Hispanic English Learner Hispanic Non-English Learner Hispanic English Learner with Disabilities	cv	CV	CV	CV	cv
African-American Male Non-English Learner without Disabilities Hispanic Hispanic Students with Disabilities Hispanic Students without Disabilities Hispanic English Learner Hispanic Non-English Learner Hispanic English Learner with Disabilities	cv	CV	CV	CV	cv
Hispanic Hispanic Students with Disabilities Hispanic Students without Disabilities Hispanic English Learner Hispanic Non-English Learner Hispanic English Learner with Disabilities	cv	CV	CV	CV	cv
Hispanic Students with Disabilities Hispanic Students without Disabilities Hispanic English Learner Hispanic Non-English Learner Hispanic English Learner with Disabilities	cv	CV	CV	CV	cv
Hispanic Students without Disabilities Hispanic English Learner Hispanic Non-English Learner Hispanic English Learner with Disabilities	cv	CV	CV	CV	cv
Hispanic English Learner Hispanic Non-English Learner Hispanic English Learner with Disabilities	cv	CV	CV	CV	cv
Hispanic Non-English Learner Hispanic English Learner with Disabilities	cv	CV	CV	CV	cv
Hispanic English Learner with Disabilities	cv	CV	CV	CV	cv
· •	cv	CV	CV	CV	cv
	cv	CV	CV	CV	cv
Hispanic English Learner without Disabilities	cv	CV	CV	CV	cv
Hispanic Non-English Learner with Disabilities	CV	CV	CV	CV	CV
Hispanic Non-English Learner without Disabilities	CV	CV	CV	cv	CV
Hispanic Female	CV	CV	CV	cv	CV
Hispanic Female with Disabilities	CV	CV	CV	cv	CV
Hispanic Female without Disabilities	CV	CV	CV	CV	CV
Hispanic Female English Learner	CV	CV	CV	CV	CV
Hispanic Female Non-English Learner	CV	CV	CV	CV	CV
Hispanic Female English Learner with Disabilities	CV	CV	CV	CV	CV
Hispanic Female English Learner without Disabilities	CV	CV	CV	CV	CV
Hispanic Female Non-English Learner with Disabilities	cv	CV	cv	cv	cv
Hispanic Female Non-English Learner without Disabilities	CV	CV	CV	CV	CV
Hispanic Male	CV	CV	CV	CV	CV
Hispanic Male with Disabilities	CV	CV	CV	CV	CV
Hispanic Male without Disabilities	cv	CV	cv	cv	cv
Hispanic Male English Learner	CV	CV	CV	CV	CV
Hispanic Male Non-English Learner	CV	CV	CV	CV	CV
Hispanic Male English Learner with Disabilities	CV	CV	CV	CV	CV
Hispanic Male English Learner without Disabilities	CV	CV	CV	CV	CV
Hispanic Male Non-English Learner with Disabilities	cv	cv	cv	cv	cv
Hispanic Male Non-English Learner without Disabilities	cv	CV	CV	CV	CV
Caucasian	CV	CV	CV	CV	CV
Caucasian Students with Disabilities	cv	CV	CV	CV	CV
Caucasian Students with Disabilities	cv	CV	CV	CV	CV
Caucasian English Learner	cv	cv	cv	cv	cv
Caucasian Non-English Learner	cv	CV	CV	CV	CV
Caucasian English Learner without Disabilities	cv	cv	CV	CV	CV
Caucasian Non-English Learner with Disabilities	cv	CV	CV	CV	CV
Caucasian Non-English Learner without Disabilities	cv				
Caucasian Female		CV	CV	CV	CV



			2019-20	20	
			2019-20	120	
Caucasian Female with Disabilities	CV	cv	CV	CV	cv
Caucasian Female without Disabilities	CV	CV	CV	CV	cv
Caucasian Female English Learner	CV	cv	CV	CV	cv
Caucasian Female Non-English Learner	cv	CV	CV	CV	cv
Caucasian Female English Learner without Disabilities	cv	CV	cv	cv	cv
Caucasian Female Non-English Learner with Disabilities	cv	cv	cv	cv	cv
Caucasian Female Non-English Learner without Disabilities	cv	CV	CV	CV	cv
Caucasian Male	cv	CV	CV	CV	cv
Caucasian Male with Disabilities	cv	CV	CV	CV	cv
Caucasian Male without Disabilities	cv	cv	cv	cv	cv
Caucasian Male English Learner	cv	cv	cv	CV	cv
Caucasian Male Non-English Learner	cv	cv	cv	CV	cv
Caucasian Male English Learner without Disabilities	cv	cv	cv	CV	cv
Caucasian Male Non-English Learner with Disabilities	CV	cv	cv	cv	cv
Caucasian Male Non-English Learner without Disabilities	CV	cv	cv	cv	cv





Van Buren School District - 1705000

		2019-2020				
	% Tested	% In Need of Support	% Close	% Ready	% Exceeds	
Grade 3 Mathematics						
All	CV	CV	CV	CV	cv	
Students with Disabilities	CV	CV	CV	CV	CV	
Students without Disabilities	CV	cv	CV	CV	CV	
English Learner	CV	CV	CV	CV	CV	
Non-English Learner	CV	CV	CV	CV	CV	
English Learner Students with Disabilities	CV	CV	CV	CV	CV	
English Learner Students without Disabilities	CV	CV	CV	CV	CV	
Non-English Learner Students with Disabilities	cv	cv	cv	CV	CV	
Non-English Learner Students without Disabilities	cv	cv	CV	CV	cv	
Female	cv	cv	CV	CV	cv	
Female Students with Disabilities	cv	cv	CV	CV	cv	
Female Students without Disabilities	cv	cv	cv	CV	CV	
Female English Learner	CV	cv	cv	CV	CV	
Female Non-English Learner	cv	cv	cv	CV	CV	
Female English Learner with Disabilities	cv	cv	cv	CV	CV	
Female English Learner without Disabilities	CV	cv	cv	CV	CV	
Female Non-English Learner with Disabilities	CV	cv	cv	CV	CV	
Female Non-English Learner without Disabilities	CV	cv	cv	CV	CV	
Male	cv	cv	cv	CV	CV	
Male Students with Disabilities	CV	cv	cv	CV	CV	
Male Students without Disabilities	CV	cv	cv	CV	CV	
Male English Learner	CV	cv	cv	CV	CV	
Male Non-English Learner	CV	cv	cv	CV	CV	
Male English Learner with Disabilities	CV	CV	CV	CV	CV	
Male English Learner without Disabilities	CV	CV	CV	CV	CV	
Male Non-English Learner with Disabilities	cv	cv	CV	CV	CV	
Male Non-English Learner without Disabilities	cv	cv	CV	CV	CV	
African-American	CV	CV	cv	CV	cv	
African-American Students with Disabilities	CV	cv	CV	CV	cv	
African-American Students without Disabilities	CV	cv	CV	CV	cv	
African-American Non-English Learner	CV	cv	CV	CV	cv	
African-American Non-English Learner with Disabilities	CV	CV	cv	CV	cv	
African-American Non-English Learner without Disabilities	CV	CV	cv	CV	cv	
African-American Female	CV	CV	cv	CV	cv	
African-American Female with Disabilities	CV	cv	CV	CV	CV	
African-American Female without Disabilities	CV	CV	cv	CV	cv	
African-American Female Non-English Learner	cv	cv	CV	CV	cv	
African-American Female Non-English Learner with Disabilities	CV	cv	cv	CV	CV	

African-American Female Non-English Learner without Disabilities African-American Male African-American Male with Disabilities African-American Male without Disabilities African-American Male Non-English Learner African-American Male Non-English Learner with Disabilities African-American Male Non-English Learner without Disabilities Hispanic Hispanic Students with Disabilities Hispanic Students without Disabilities Hispanic English Learner Hispanic Non-English Learner Hispanic English Learner with Disabilities			2019-2020		
African-American Male with Disabilities African-American Male without Disabilities African-American Male Non-English Learner African-American Male Non-English Learner with Disabilities African-American Male Non-English Learner without Disabilities Hispanic Hispanic Students with Disabilities Hispanic Students without Disabilities Hispanic English Learner Hispanic Non-English Learner Hispanic English Learner with Disabilities	cv	cv	cv	cv	cv
African-American Male without Disabilities African-American Male Non-English Learner African-American Male Non-English Learner with Disabilities African-American Male Non-English Learner without Disabilities Hispanic Hispanic Students with Disabilities Hispanic Students without Disabilities Hispanic English Learner Hispanic Non-English Learner Hispanic English Learner with Disabilities	cv	CV	CV	CV	cv
African-American Male Non-English Learner African-American Male Non-English Learner with Disabilities African-American Male Non-English Learner without Disabilities Hispanic Hispanic Students with Disabilities Hispanic Students without Disabilities Hispanic English Learner Hispanic Non-English Learner Hispanic English Learner with Disabilities	cv	CV	CV	CV	CV
African-American Male Non-English Learner with Disabilities African-American Male Non-English Learner without Disabilities Hispanic Hispanic Students with Disabilities Hispanic Students without Disabilities Hispanic English Learner Hispanic Non-English Learner Hispanic English Learner with Disabilities	cv	CV	CV	CV	cv
African-American Male Non-English Learner without Disabilities Hispanic Hispanic Students with Disabilities Hispanic Students without Disabilities Hispanic English Learner Hispanic Non-English Learner Hispanic English Learner with Disabilities	cv	CV	CV	CV	cv
Hispanic Hispanic Students with Disabilities Hispanic Students without Disabilities Hispanic English Learner Hispanic Non-English Learner Hispanic English Learner with Disabilities	cv	CV	CV	CV	cv
Hispanic Students with Disabilities Hispanic Students without Disabilities Hispanic English Learner Hispanic Non-English Learner Hispanic English Learner with Disabilities	cv	CV	CV	CV	cv
Hispanic Students without Disabilities Hispanic English Learner Hispanic Non-English Learner Hispanic English Learner with Disabilities	cv	CV	CV	CV	cv
Hispanic English Learner Hispanic Non-English Learner Hispanic English Learner with Disabilities	cv	CV	CV	CV	cv
Hispanic Non-English Learner Hispanic English Learner with Disabilities	cv	CV	CV	CV	cv
Hispanic English Learner with Disabilities	cv	CV	CV	CV	cv
· •	cv	CV	CV	CV	cv
	cv	CV	CV	CV	cv
Hispanic English Learner without Disabilities	cv	CV	CV	CV	cv
Hispanic Non-English Learner with Disabilities	CV	CV	CV	CV	CV
Hispanic Non-English Learner without Disabilities	CV	CV	CV	cv	CV
Hispanic Female	CV	CV	CV	cv	CV
Hispanic Female with Disabilities	CV	CV	CV	cv	CV
Hispanic Female without Disabilities	CV	CV	CV	CV	CV
Hispanic Female English Learner	CV	CV	CV	CV	CV
Hispanic Female Non-English Learner	CV	CV	CV	CV	CV
Hispanic Female English Learner with Disabilities	CV	CV	CV	CV	CV
Hispanic Female English Learner without Disabilities	CV	CV	CV	CV	CV
Hispanic Female Non-English Learner with Disabilities	cv	CV	cv	cv	cv
Hispanic Female Non-English Learner without Disabilities	CV	CV	CV	CV	CV
Hispanic Male	CV	CV	CV	CV	CV
Hispanic Male with Disabilities	CV	CV	CV	CV	CV
Hispanic Male without Disabilities	cv	CV	cv	cv	cv
Hispanic Male English Learner	CV	CV	CV	CV	CV
Hispanic Male Non-English Learner	CV	CV	CV	CV	CV
Hispanic Male English Learner with Disabilities	CV	CV	CV	CV	CV
Hispanic Male English Learner without Disabilities	CV	CV	CV	CV	CV
Hispanic Male Non-English Learner with Disabilities	cv	cv	cv	cv	cv
Hispanic Male Non-English Learner without Disabilities	cv	CV	CV	CV	CV
Caucasian	CV	CV	CV	CV	CV
Caucasian Students with Disabilities	cv	CV	CV	CV	CV
Caucasian Students with Disabilities	cv	CV	CV	CV	CV
Caucasian English Learner	cv	cv	cv	cv	cv
Caucasian Non-English Learner	cv	CV	CV	CV	CV
Caucasian English Learner without Disabilities	cv	cv	CV	CV	CV
Caucasian Non-English Learner with Disabilities	cv	CV	CV	CV	CV
Caucasian Non-English Learner without Disabilities	cv				
Caucasian Female		CV	CV	CV	CV



			2019-20	20	
Caucasian Female with Disabilities	cv	CV	cv	cv	CV
Caucasian Female without Disabilities	CV	cv	CV	CV	CV
Caucasian Female English Learner	CV	cv	CV	CV	CV
Caucasian Female Non-English Learner	CV	cv	CV	CV	CV
Caucasian Female English Learner without Disabilities	cv	CV	cv	cv	cv
Caucasian Female Non-English Learner with Disabilities	cv	CV	cv	cv	CV
Caucasian Female Non-English Learner without Disabilities	CV	cv	CV	CV	CV
Caucasian Male	CV	cv	CV	CV	CV
Caucasian Male with Disabilities	cv	CV	cv	CV	CV
Caucasian Male without Disabilities	cv	CV	cv	cv	CV
Caucasian Male English Learner	cv	CV	cv	cv	CV
Caucasian Male Non-English Learner	cv	CV	cv	cv	cv
Caucasian Male English Learner without Disabilities	cv	CV	cv	cv	cv
Caucasian Male Non-English Learner with Disabilities	cv	CV	cv	cv	CV
Caucasian Male Non-English Learner without Disabilities	cv	cv	CV	CV	CV



Van Buren School District - 1705000

2019-2020 % Tested % In Need % Close % Ready % Exceeds of Support				
% Tested % In Need % Close % Ready % Exceeds				
•		2019-2020		
	% Tested	% Close	% Ready	% Exceeds

			2019-2020		
	% Tested	% In Need of Support	% Close	% Ready	% Exceeds
Grade 3 Science					
All	CV	CV	cv	CV	CV
Students with Disabilities	CV	CV	CV	CV	CV
Students without Disabilities	CV	CV	CV	CV	CV
English Learner	CV	CV	cv	CV	CV
Non-English Learner	CV	CV	CV	CV	CV
English Learner Students with Disabilities	CV	CV	CV	CV	CV
English Learner Students without Disabilities	CV	CV	CV	CV	CV
Non-English Learner Students with Disabilities	CV	CV	CV	CV	CV
Non-English Learner Students without Disabilities	CV	CV	CV	CV	CV
Female	CV	CV	CV	CV	CV
Female Students with Disabilities	CV	CV	CV	CV	CV
Female Students without Disabilities	CV	CV	cv	CV	CV
Female English Learner	CV	CV	CV	CV	CV
Female Non-English Learner	CV	CV	CV	CV	CV
Female English Learner with Disabilities	CV	cv	CV	CV	CV
Female English Learner without Disabilities	CV	CV	CV	CV	CV
Female Non-English Learner with Disabilities	CV	cv	CV	CV	CV
Female Non-English Learner without Disabilities	CV	CV	CV	CV	CV
Male	CV	CV	CV	CV	CV
Male Students with Disabilities	CV	CV	CV	CV	CV
Male Students without Disabilities	CV	CV	CV	CV	CV
Male English Learner	CV	CV	CV	CV	CV
Male Non-English Learner	CV	CV	CV	CV	CV
Male English Learner with Disabilities	CV	CV	CV	CV	CV
Male English Learner without Disabilities	CV	CV	CV	CV	CV
Male Non-English Learner with Disabilities	CV	CV	CV	CV	CV
Male Non-English Learner without Disabilities	CV	CV	CV	CV	CV
African-American	CV	CV	CV	CV	CV
African-American Students with Disabilities	CV	CV	CV	CV	CV
African-American Students without Disabilities	CV	CV	CV	CV	CV
African-American Non-English Learner	CV	CV	CV	CV	CV
African-American Non-English Learner with Disabilities	CV	CV	CV	CV	CV
African-American Non-English Learner without Disabilities	CV	CV	CV	CV	CV
African-American Female	CV	CV	CV	CV	CV
African-American Female with Disabilities	cv	cv	CV	cv	CV
African-American Female without Disabilities	cv	cv	cv	cv	CV
African-American Female Non-English Learner	CV	CV	cv	CV	CV
African-American Female Non-English Learner with Disabilities	cv	cv	cv	cv	cv

			2019-20	20	
African-American Female Non-English Learner without Disabilities	cv	cv	cv	cv	cv
African-American Male	CV	CV	CV	cv	cv
African-American Male with Disabilities	CV	CV	cv	CV	cv
African-American Male without Disabilities	CV	CV	CV	cv	cv
African-American Male Non-English Learner	CV	cv	CV	cv	cv
African-American Male Non-English Learner with Disabilities	cv	cv	CV	CV	cv
African-American Male Non-English Learner without Disabilities	CV	CV	CV	cv	cv
Hispanic	cv	cv	CV	CV	cv
Hispanic Students with Disabilities	cv	cv	CV	CV	cv
Hispanic Students without Disabilities	cv	cv	CV	CV	cv
Hispanic English Learner	CV	CV	CV	cv	cv
Hispanic Non-English Learner	CV	CV	cv	CV	cv
Hispanic English Learner with Disabilities	CV	CV	CV	cv	cv
Hispanic English Learner without Disabilities	CV	CV	cv	CV	cv
Hispanic Non-English Learner with Disabilities	CV	CV	CV	CV	cv
Hispanic Non-English Learner without Disabilities	CV	CV	CV	CV	cv
Hispanic Female	CV	CV	CV	CV	cv
Hispanic Female with Disabilities	CV	CV	CV	CV	cv
Hispanic Female without Disabilities	CV	CV	CV	CV	CV
Hispanic Female English Learner	cv	cv	cv	cv	CV
Hispanic Female Non-English Learner	cv	cv	cv	cv	CV
Hispanic Female English Learner with Disabilities	cv	cv	cv	cv	cv
Hispanic Female English Learner without Disabilities	cv	cv	cv	CV	cv
Hispanic Female Non-English Learner with Disabilities	cv	cv	cv	cv	CV
Hispanic Female Non-English Learner without Disabilities	cv	cv	cv	cv	CV
Hispanic Male	cv	cv	cv	cv	cv
Hispanic Male with Disabilities	cv	cv	cv	cv	cv
Hispanic Male with Disabilities	cv	cv	CV	CV	CV
Hispanic Male English Learner	CV	CV	CV	CV	cv
Hispanic Male Non-English Learner	cv	cv	cv	cv	cv
Hispanic Male English Learner with Disabilities	cv	cv	cv	cv	cv
Hispanic Male English Learner with Disabilities	CV	CV	CV	CV	CV
Hispanic Male Non-English Learner with Disabilities	CV	CV	CV	CV	cv
Hispanic Male Non-English Learner without Disabilities	cv	cv	CV	CV	CV
Caucasian	CV	CV	CV	cv	CV
Caucasian Caucasian Students with Disabilities	CV	CV	CV	CV	CV
Caucasian Students with Disabilities Caucasian Students without Disabilities	CV	CV	CV	CV	CV
Caucasian English Learner	CV	CV	CV	CV	CV
Caucasian Non-English Learner	CV	CV	CV	CV	CV
Caucasian Non-English Learner Caucasian English Learner without Disabilities	CV	CV	CV	CV	CV
Caucasian English Learner without Disabilities Caucasian Non-English Learner with Disabilities	CV	CV	CV	CV	CV
•					
Caucasian Non-English Learner without Disabilities	CV	CV	CV	CV	CV
Caucasian Female	CV	CV	CV	cv	CV



			2019-20	20	
Caucasian Female with Disabilities	cv	cv	cv	cv	cv
Caucasian Female without Disabilities	CV	cv	CV	CV	cv
Caucasian Female English Learner	cv	CV	cv	CV	CV
Caucasian Female Non-English Learner	CV	cv	CV	CV	CV
Caucasian Female English Learner without Disabilities	cv	CV	cv	cv	CV
Caucasian Female Non-English Learner with Disabilities	CV	cv	CV	CV	CV
Caucasian Female Non-English Learner without Disabilities	cv	CV	cv	CV	CV
Caucasian Male	cv	CV	cv	CV	CV
Caucasian Male with Disabilities	cv	cv	cv	CV	cv
Caucasian Male without Disabilities	CV	cv	CV	CV	CV
Caucasian Male English Learner	cv	CV	cv	CV	CV
Caucasian Male Non-English Learner	cv	CV	cv	cv	CV
Caucasian Male English Learner without Disabilities	cv	CV	cv	cv	CV
Caucasian Male Non-English Learner with Disabilities	CV	cv	CV	CV	cv
Caucasian Male Non-English Learner without Disabilities	CV	cv	CV	CV	CV



Van Buren School District - 1705000

			2019-2020		
	% Tested	% In Need of Support	% Close	% Ready	% Exceeds
Grade 4 English Language Arts (ELA)					
All	CV	CV	cv	CV	cv
Students with Disabilities	CV	CV	cv	CV	CV
Students without Disabilities	cv	CV	cv	CV	cv
English Learner	CV	CV	cv	CV	CV
Non-English Learner	CV	CV	cv	CV	cv
English Learner Students with Disabilities	CV	CV	cv	CV	CV
English Learner Students without Disabilities	CV	CV	cv	CV	cv
Non-English Learner Students with Disabilities	CV	CV	CV	CV	cv
Non-English Learner Students without Disabilities	CV	CV	CV	CV	cv
Female	CV	CV	CV	CV	cv
Female Students with Disabilities	CV	CV	CV	CV	cv
Female Students without Disabilities	CV	CV	CV	CV	CV
Female English Learner	CV	CV	CV	CV	cv
Female Non-English Learner	CV	CV	CV	CV	cv
Female English Learner with Disabilities	CV	CV	CV	CV	cv
Female English Learner without Disabilities	CV	CV	CV	CV	CV
Female Non-English Learner with Disabilities	CV	CV	CV	CV	CV
Female Non-English Learner without Disabilities	CV	CV	cv	CV	CV
Male	CV	CV	CV	CV	CV
Male Students with Disabilities	CV	CV	cv	CV	CV
Male Students without Disabilities	CV	CV	cv	CV	CV
Male English Learner	CV	CV	CV	CV	cv
Male Non-English Learner	CV	CV	CV	CV	CV
Male English Learner with Disabilities	CV	CV	cv	CV	cv
Male English Learner without Disabilities	CV	CV	cv	CV	cv
Male Non-English Learner with Disabilities	CV	CV	cv	CV	cv
Male Non-English Learner without Disabilities	CV	CV	cv	CV	CV
African-American	CV	CV	CV	CV	cv
African-American Students with Disabilities	CV	CV	cv	CV	cv
African-American Students without Disabilities	CV	CV	cv	CV	cv
African-American Non-English Learner	CV	CV	cv	CV	CV
African-American Non-English Learner with Disabilities	CV	CV	CV	CV	CV
African-American Non-English Learner without Disabilities	CV	CV	CV	CV	CV
African-American Female	cv	CV	CV	CV	cv
African-American Female with Disabilities	cv	CV	CV	CV	cv
African-American Female without Disabilities	cv	CV	CV	CV	cv
African-American Female Non-English Learner	CV	CV	CV	CV	cv
African-American Female Non-English Learner with Disabilities	CV	CV	CV	CV	CV

)20		
African-American Female Non-English Learner without Disabilities	cv	cv	cv	cv	cv
African-American Male	cv	cv	CV	cv	cv
African-American Male with Disabilities	cv	cv	CV	CV	cv
African-American Male without Disabilities	cv	cv	cv	cv	CV
African-American Male Non-English Learner	cv	CV	CV	cv	cv
African-American Male Non-English Learner with Disabilities	cv	CV	CV	CV	CV
African-American Male Non-English Learner without Disabilities	cv	CV	CV	cv	cv
Hispanic	cv	CV	CV	CV	CV
Hispanic Students with Disabilities	cv	CV	CV	CV	CV
Hispanic Students without Disabilities	cv	CV	CV	CV	CV
Hispanic English Learner	cv	CV	CV	cv	cv
Hispanic Non-English Learner	cv	CV	CV	cv	cv
Hispanic English Learner with Disabilities	cv	CV	CV	cv	cv
Hispanic English Learner without Disabilities	cv	CV	CV	cv	cv
Hispanic Non-English Learner with Disabilities	cv	cv	cv	CV	cv
Hispanic Non-English Learner without Disabilities	cv	cv	cv	CV	cv
Hispanic Female	cv	cv	cv	CV	cv
Hispanic Female with Disabilities	cv	cv	cv	CV	cv
Hispanic Female without Disabilities	cv	CV	CV	CV	cv
Hispanic Female English Learner	cv	CV	CV	CV	cv
Hispanic Female Non-English Learner	cv	CV	CV	CV	cv
Hispanic Female English Learner with Disabilities	cv	CV	CV	CV	cv
Hispanic Female English Learner without Disabilities	cv	CV	CV	CV	cv
Hispanic Female Non-English Learner with Disabilities	cv	CV	CV	CV	cv
Hispanic Female Non-English Learner without Disabilities	cv	cv	cv	CV	cv
Hispanic Male	cv	cv	cv	CV	cv
Hispanic Male with Disabilities	cv	CV	CV	CV	cv
Hispanic Male without Disabilities	cv	CV	CV	CV	cv
Hispanic Male English Learner	cv	CV	CV	CV	cv
Hispanic Male Non-English Learner	cv	CV	CV	CV	cv
Hispanic Male English Learner with Disabilities	cv	CV	CV	CV	cv
Hispanic Male English Learner without Disabilities	cv	CV	CV	CV	cv
Hispanic Male Non-English Learner with Disabilities	cv	CV	CV	CV	cv
Hispanic Male Non-English Learner without Disabilities	cv	CV	CV	CV	CV
Caucasian	cv	CV	CV	CV	cv
Caucasian Students with Disabilities	cv	CV	CV	CV	CV
Caucasian Students without Disabilities	cv	cv	CV	CV	cv
Caucasian English Learner	cv	CV	CV	CV	CV
Caucasian Non-English Learner	cv	CV	CV	CV	cv
Caucasian English Learner without Disabilities	cv	CV	CV	CV	cv
Caucasian Non-English Learner with Disabilities	cv	CV	CV	CV	cv
Caucasian Non-English Learner without Disabilities	CV	CV	CV	CV	cv
Caucasian Female	cv	cv	cv	cv	cv



	2019-2020				
Caucasian Female with Disabilities	cv	cv	cv	cv	cv
Caucasian Female without Disabilities	CV	cv	CV	CV	cv
Caucasian Female English Learner	CV	cv	CV	CV	CV
Caucasian Female Non-English Learner	CV	cv	CV	CV	CV
Caucasian Female English Learner without Disabilities	cv	CV	cv	cv	CV
Caucasian Female Non-English Learner with Disabilities	cv	CV	cv	cv	cv
Caucasian Female Non-English Learner without Disabilities	CV	cv	CV	CV	CV
Caucasian Male	CV	cv	CV	CV	CV
Caucasian Male with Disabilities	cv	CV	cv	CV	CV
Caucasian Male without Disabilities	cv	CV	cv	cv	cv
Caucasian Male English Learner	cv	CV	cv	cv	cv
Caucasian Male Non-English Learner	cv	CV	cv	cv	cv
Caucasian Male English Learner without Disabilities	cv	CV	cv	cv	CV
Caucasian Male Non-English Learner with Disabilities	cv	CV	cv	cv	cv
Caucasian Male Non-English Learner without Disabilities	cv	cv	CV	CV	CV



Van Buren School District - 1705000

			2019-2020		
	% Tested	% In Need of Support	% Close	% Ready	% Exceeds
Grade 4 Mathematics					
All	cv	CV	CV	CV	cv
Students with Disabilities	cv	CV	CV	CV	cv
Students without Disabilities	cv	CV	CV	CV	cv
English Learner	cv	CV	CV	CV	cv
Non-English Learner	cv	CV	CV	CV	cv
English Learner Students with Disabilities	cv	CV	CV	CV	cv
English Learner Students without Disabilities	cv	cv	CV	CV	cv
Non-English Learner Students with Disabilities	cv	cv	CV	CV	cv
Non-English Learner Students without Disabilities	cv	cv	CV	CV	cv
Female	cv	cv	CV	CV	cv
Female Students with Disabilities	cv	cv	CV	CV	cv
Female Students without Disabilities	CV	CV	cv	CV	CV
Female English Learner	cv	cv	CV	CV	cv
Female Non-English Learner	cv	cv	CV	CV	cv
Female English Learner with Disabilities	cv	cv	CV	CV	cv
Female English Learner without Disabilities	CV	CV	cv	CV	CV
Female Non-English Learner with Disabilities	cv	cv	CV	CV	cv
Female Non-English Learner without Disabilities	cv	cv	CV	CV	cv
Male	cv	cv	CV	CV	cv
Male Students with Disabilities	CV	CV	cv	CV	cv
Male Students without Disabilities	CV	CV	cv	CV	CV
Male English Learner	CV	CV	cv	CV	cv
Male Non-English Learner	CV	CV	cv	CV	CV
Male English Learner with Disabilities	cv	cv	CV	CV	cv
Male English Learner without Disabilities	cv	cv	CV	CV	cv
Male Non-English Learner with Disabilities	CV	CV	cv	CV	CV
Male Non-English Learner without Disabilities	CV	CV	cv	CV	CV
African-American	cv	cv	CV	CV	cv
African-American Students with Disabilities	cv	cv	CV	CV	cv
African-American Students without Disabilities	cv	cv	CV	CV	cv
African-American Non-English Learner	cv	cv	CV	CV	cv
African-American Non-English Learner with Disabilities	cv	cv	CV	CV	cv
African-American Non-English Learner without Disabilities	cv	cv	CV	CV	cv
African-American Female	cv	cv	cv	CV	cv
African-American Female with Disabilities	cv	cv	cv	CV	cv
African-American Female without Disabilities	cv	cv	CV	CV	cv
African-American Female Non-English Learner	cv	cv	CV	CV	cv
African-American Female Non-English Learner with Disabilities	cv	cv	cv	cv	cv

			2019-20	20	
African-American Female Non-English Learner without Disabilities	cv	cv	cv	cv	cv
African-American Male	CV	CV	CV	cv	cv
African-American Male with Disabilities	CV	CV	CV	CV	cv
African-American Male without Disabilities	CV	CV	CV	CV	cv
African-American Male Non-English Learner	cv	CV	CV	CV	cv
African-American Male Non-English Learner with Disabilities	cv	cv	cv	cv	cv
African-American Male Non-English Learner without Disabilities	cv	CV	CV	CV	cv
Hispanic	cv	CV	CV	CV	cv
Hispanic Students with Disabilities	cv	CV	CV	CV	cv
Hispanic Students without Disabilities	cv	CV	CV	CV	cv
Hispanic English Learner	CV	CV	CV	cv	cv
Hispanic Non-English Learner	CV	CV	CV	CV	cv
Hispanic English Learner with Disabilities	cv	CV	CV	CV	cv
Hispanic English Learner without Disabilities	CV	CV	CV	cv	cv
Hispanic Non-English Learner with Disabilities	CV	CV	CV	CV	cv
Hispanic Non-English Learner without Disabilities	CV	CV	CV	CV	cv
Hispanic Female	CV	CV	CV	CV	cv
Hispanic Female with Disabilities	CV	CV	CV	CV	cv
Hispanic Female without Disabilities	CV	CV	CV	CV	CV
Hispanic Female English Learner	CV	CV	CV	CV	CV
Hispanic Female Non-English Learner	CV	CV	CV	CV	CV
Hispanic Female English Learner with Disabilities	CV	CV	CV	CV	CV
Hispanic Female English Learner without Disabilities	CV	CV	CV	CV	CV
Hispanic Female Non-English Learner with Disabilities	CV	CV	CV	CV	CV
Hispanic Female Non-English Learner without Disabilities	CV	CV	CV	CV	cv
Hispanic Male	CV	CV	CV	CV	cv
Hispanic Male with Disabilities	CV	CV	CV	CV	CV
Hispanic Male without Disabilities	CV	CV	CV	CV	CV
Hispanic Male English Learner	CV	CV	CV	CV	cv
Hispanic Male Non-English Learner	CV	CV	CV	CV	cv
Hispanic Male English Learner with Disabilities	CV	CV	CV	CV	cv
Hispanic Male English Learner without Disabilities	CV	CV	CV	CV	CV
Hispanic Male Non-English Learner with Disabilities	CV	CV	CV	CV	CV
Hispanic Male Non-English Learner without Disabilities	cv	cv	cv	cv	cv
Caucasian	cv	cv	cv	cv	cv
Caucasian Students with Disabilities	cv	cv	CV	CV	CV
Caucasian Students with Disabilities Caucasian Students without Disabilities	cv	CV	CV	CV	CV
Caucasian English Learner	cv	cv	cv	cv	cv
Caucasian Non-English Learner	cv	CV	CV	CV	CV
·	CV	cv	CV	CV	CV
•					
•					
<u> </u>					
Caucasian English Learner without Disabilities Caucasian Non-English Learner with Disabilities Caucasian Non-English Learner without Disabilities Caucasian Female	cv cv cv	cv cv cv	cv cv cv	cv cv cv	cv cv cv



			2019-20		
Caucasian Female with Disabilities	cv	cv	cv	cv	cv
Caucasian Female without Disabilities	CV	cv	CV	CV	cv
Caucasian Female English Learner	cv	CV	cv	CV	CV
Caucasian Female Non-English Learner	CV	CV	CV	CV	CV
Caucasian Female English Learner without Disabilities	cv	CV	cv	CV	cv
Caucasian Female Non-English Learner with Disabilities	CV	CV	CV	CV	CV
Caucasian Female Non-English Learner without Disabilities	cv	CV	cv	CV	CV
Caucasian Male	cv	CV	cv	CV	CV
Caucasian Male with Disabilities	cv	CV	CV	CV	CV
Caucasian Male without Disabilities	CV	CV	CV	CV	CV
Caucasian Male English Learner	cv	CV	cv	CV	CV
Caucasian Male Non-English Learner	cv	CV	cv	CV	CV
Caucasian Male English Learner without Disabilities	cv	CV	cv	CV	cv
Caucasian Male Non-English Learner with Disabilities	cv	CV	cv	CV	CV
Caucasian Male Non-English Learner without Disabilities	CV	CV	CV	CV	CV



Van Buren School District - 1705000

			2019-2020		
	% Tested	% In Need of Support	% Close	% Ready	% Exceeds
Grade 4 Science					
All	cv	CV	CV	CV	cv
Students with Disabilities	cv	CV	cv	CV	cv
Students without Disabilities	cv	CV	cv	CV	cv
English Learner	cv	cv	CV	CV	cv
Non-English Learner	cv	cv	CV	CV	cv
English Learner Students with Disabilities	cv	cv	CV	CV	cv
English Learner Students without Disabilities	cv	cv	CV	CV	cv
Non-English Learner Students with Disabilities	cv	cv	CV	CV	cv
Non-English Learner Students without Disabilities	cv	cv	CV	CV	cv
Female	cv	cv	CV	CV	cv
Female Students with Disabilities	cv	cv	CV	CV	cv
Female Students without Disabilities	cv	cv	CV	CV	cv
Female English Learner	cv	cv	CV	CV	cv
Female Non-English Learner	cv	cv	CV	CV	cv
Female English Learner with Disabilities	cv	cv	CV	CV	cv
Female English Learner without Disabilities	cv	cv	CV	CV	cv
Female Non-English Learner with Disabilities	cv	cv	CV	CV	cv
Female Non-English Learner without Disabilities	cv	cv	CV	CV	cv
Male	cv	cv	CV	CV	cv
Male Students with Disabilities	cv	cv	CV	CV	cv
Male Students without Disabilities	cv	cv	CV	CV	cv
Male English Learner	cv	cv	CV	CV	cv
Male Non-English Learner	cv	cv	CV	CV	cv
Male English Learner with Disabilities	CV	CV	cv	CV	cv
Male English Learner without Disabilities	CV	CV	cv	CV	cv
Male Non-English Learner with Disabilities	cv	cv	CV	CV	cv
Male Non-English Learner without Disabilities	cv	cv	CV	CV	cv
African-American	cv	cv	CV	CV	cv
African-American Students with Disabilities	cv	cv	CV	CV	cv
African-American Students without Disabilities	cv	cv	CV	CV	cv
African-American Non-English Learner	cv	cv	CV	CV	cv
African-American Non-English Learner with Disabilities	cv	cv	CV	CV	cv
African-American Non-English Learner without Disabilities	cv	cv	CV	CV	cv
African-American Female	cv	cv	CV	CV	cv
African-American Female with Disabilities	cv	cv	CV	CV	cv
African-American Female without Disabilities	cv	cv	CV	CV	cv
African-American Female Non-English Learner	cv	cv	CV	CV	cv
African-American Female Non-English Learner with Disabilities	cv	cv	cv	cv	cv

			2019-20	20	
African-American Female Non-English Learner without Disabilities	cv	cv	cv	cv	cv
African-American Male	CV	CV	CV	cv	cv
African-American Male with Disabilities	CV	CV	CV	CV	cv
African-American Male without Disabilities	CV	CV	CV	CV	cv
African-American Male Non-English Learner	cv	CV	CV	CV	cv
African-American Male Non-English Learner with Disabilities	cv	cv	cv	cv	cv
African-American Male Non-English Learner without Disabilities	cv	CV	CV	CV	cv
Hispanic	cv	CV	CV	CV	cv
Hispanic Students with Disabilities	cv	CV	CV	CV	cv
Hispanic Students without Disabilities	cv	CV	CV	CV	cv
Hispanic English Learner	CV	CV	CV	cv	cv
Hispanic Non-English Learner	CV	CV	CV	CV	cv
Hispanic English Learner with Disabilities	cv	CV	CV	CV	cv
Hispanic English Learner without Disabilities	CV	CV	CV	cv	cv
Hispanic Non-English Learner with Disabilities	CV	CV	CV	CV	cv
Hispanic Non-English Learner without Disabilities	CV	CV	CV	CV	cv
Hispanic Female	CV	CV	CV	CV	cv
Hispanic Female with Disabilities	CV	CV	CV	CV	cv
Hispanic Female without Disabilities	CV	CV	CV	CV	CV
Hispanic Female English Learner	CV	CV	CV	CV	CV
Hispanic Female Non-English Learner	CV	CV	CV	CV	CV
Hispanic Female English Learner with Disabilities	CV	CV	CV	CV	CV
Hispanic Female English Learner without Disabilities	CV	CV	CV	CV	CV
Hispanic Female Non-English Learner with Disabilities	CV	CV	CV	CV	CV
Hispanic Female Non-English Learner without Disabilities	CV	CV	CV	CV	cv
Hispanic Male	CV	CV	CV	CV	cv
Hispanic Male with Disabilities	CV	CV	CV	CV	CV
Hispanic Male without Disabilities	CV	CV	CV	CV	CV
Hispanic Male English Learner	CV	CV	CV	CV	cv
Hispanic Male Non-English Learner	CV	CV	CV	CV	cv
Hispanic Male English Learner with Disabilities	CV	CV	CV	CV	cv
Hispanic Male English Learner without Disabilities	CV	CV	CV	CV	CV
Hispanic Male Non-English Learner with Disabilities	CV	CV	CV	CV	CV
Hispanic Male Non-English Learner without Disabilities	cv	cv	cv	cv	cv
Caucasian	cv	cv	cv	cv	cv
Caucasian Students with Disabilities	cv	CV	CV	CV	cv
Caucasian Students with Disabilities Caucasian Students without Disabilities	cv	CV	CV	CV	cv
Caucasian English Learner	cv	cv	cv	cv	cv
Caucasian Non-English Learner	cv	CV	CV	CV	cv
·	CV	cv	CV	CV	cv
•					
•					
<u> </u>					
Caucasian English Learner without Disabilities Caucasian Non-English Learner with Disabilities Caucasian Non-English Learner without Disabilities Caucasian Female	cv cv cv	cv cv cv	cv cv cv	cv cv cv	cv cv cv



	2019-2020					
Caucasian Female with Disabilities	cv	cv	cv	cv	cv	
Caucasian Female without Disabilities	CV	cv	CV	CV	CV	
Caucasian Female English Learner	cv	CV	cv	CV	CV	
Caucasian Female Non-English Learner	cv	CV	cv	CV	CV	
Caucasian Female English Learner without Disabilities	cv	CV	cv	CV	CV	
Caucasian Female Non-English Learner with Disabilities	cv	CV	cv	CV	CV	
Caucasian Female Non-English Learner without Disabilities	cv	CV	cv	CV	CV	
Caucasian Male	CV	cv	cv	CV	CV	
Caucasian Male with Disabilities	CV	cv	cv	CV	cv	
Caucasian Male without Disabilities	CV	cv	CV	CV	CV	
Caucasian Male English Learner	cv	CV	cv	CV	CV	
Caucasian Male Non-English Learner	cv	CV	cv	CV	CV	
Caucasian Male English Learner without Disabilities	cv	CV	cv	cv	CV	
Caucasian Male Non-English Learner with Disabilities	cv	CV	cv	CV	CV	
Caucasian Male Non-English Learner without Disabilities	CV	cv	CV	CV	CV	



Van Buren School District - 1705000

	2019-2020					
	% Tested	% In Need of Support	% Close	% Ready	% Exceeds	
Grade 5 English Language Arts (ELA)						
All	CV	CV	CV	CV	cv	
Students with Disabilities	cv	CV	cv	CV	CV	
Students without Disabilities	CV	CV	CV	CV	cv	
English Learner	cv	CV	cv	CV	CV	
Non-English Learner	cv	CV	cv	CV	cv	
English Learner Students with Disabilities	cv	CV	cv	CV	cv	
English Learner Students without Disabilities	cv	CV	cv	CV	CV	
Non-English Learner Students with Disabilities	cv	cv	cv	CV	CV	
Non-English Learner Students without Disabilities	CV	cv	CV	CV	cv	
Female	cv	cv	cv	CV	CV	
Female Students with Disabilities	cv	cv	cv	CV	CV	
Female Students without Disabilities	CV	CV	CV	CV	CV	
Female English Learner	CV	CV	CV	CV	CV	
Female Non-English Learner	cv	cv	CV	CV	CV	
Female English Learner with Disabilities	cv	cv	cv	CV	CV	
Female English Learner without Disabilities	cv	cv	cv	CV	cv	
Female Non-English Learner with Disabilities	cv	CV	cv	CV	cv	
Female Non-English Learner without Disabilities	cv	CV	cv	CV	cv	
Male	CV	CV	CV	CV	CV	
Male Students with Disabilities	cv	CV	cv	CV	cv	
Male Students without Disabilities	cv	CV	cv	CV	cv	
Male English Learner	CV	CV	CV	CV	CV	
Male Non-English Learner	CV	CV	CV	CV	CV	
Male English Learner with Disabilities	cv	cv	cv	CV	cv	
Male English Learner without Disabilities	cv	cv	cv	CV	cv	
Male Non-English Learner with Disabilities	cv	cv	cv	CV	cv	
Male Non-English Learner without Disabilities	cv	cv	cv	CV	cv	
African-American	cv	cv	cv	CV	CV	
African-American Students with Disabilities	cv	cv	cv	CV	CV	
African-American Students without Disabilities	CV	cv	CV	CV	cv	
African-American Non-English Learner	CV	cv	CV	CV	cv	
African-American Non-English Learner with Disabilities	CV	cv	CV	CV	cv	
African-American Non-English Learner without Disabilities	CV	cv	CV	CV	cv	
African-American Female	cv	cv	cv	CV	cv	
African-American Female with Disabilities	cv	cv	cv	CV	cv	
African-American Female without Disabilities	cv	cv	CV	CV	CV	
African-American Female Non-English Learner	cv	cv	CV	CV	CV	
African-American Female Non-English Learner with Disabilities	CV	CV	CV	CV	CV	

African-American Female Non-English Learner without Disabilities	cv	cv	cv	cv	cv
African-American Male	cv	cv	cv	cv	cv
African-American Male with Disabilities	cv	cv	CV	CV	cv
African-American Male without Disabilities	cv	cv	cv	cv	CV
African-American Male Non-English Learner	cv	CV	cv	cv	cv
African-American Male Non-English Learner with Disabilities	cv	CV	CV	CV	CV
African-American Male Non-English Learner without Disabilities	cv	CV	cv	cv	cv
Hispanic	cv	CV	CV	CV	CV
Hispanic Students with Disabilities	cv	CV	CV	CV	CV
Hispanic Students without Disabilities	cv	CV	CV	CV	CV
Hispanic English Learner	cv	CV	cv	cv	cv
Hispanic Non-English Learner	cv	CV	cv	cv	cv
Hispanic English Learner with Disabilities	cv	CV	cv	cv	cv
Hispanic English Learner without Disabilities	cv	CV	cv	cv	cv
Hispanic Non-English Learner with Disabilities	cv	cv	cv	cv	cv
Hispanic Non-English Learner without Disabilities	cv	cv	cv	cv	cv
Hispanic Female	cv	cv	cv	cv	cv
Hispanic Female with Disabilities	cv	cv	cv	cv	cv
Hispanic Female without Disabilities	CV	CV	CV	CV	cv
Hispanic Female English Learner	CV	CV	CV	CV	cv
Hispanic Female Non-English Learner	cv	CV	CV	CV	cv
Hispanic Female English Learner with Disabilities	CV	CV	CV	CV	cv
Hispanic Female English Learner without Disabilities	CV	CV	CV	CV	cv
Hispanic Female Non-English Learner with Disabilities	CV	CV	CV	CV	cv
Hispanic Female Non-English Learner without Disabilities	cv	cv	cv	cv	cv
Hispanic Male	cv	cv	cv	cv	cv
Hispanic Male with Disabilities	CV	CV	CV	CV	cv
Hispanic Male without Disabilities	CV	CV	CV	CV	cv
Hispanic Male English Learner	cv	CV	CV	CV	cv
Hispanic Male Non-English Learner	CV	CV	CV	CV	cv
Hispanic Male English Learner with Disabilities	CV	CV	CV	CV	cv
Hispanic Male English Learner without Disabilities	cv	CV	CV	CV	cv
Hispanic Male Non-English Learner with Disabilities	cv	CV	CV	CV	cv
Hispanic Male Non-English Learner without Disabilities	cv	CV	CV	CV	cv
Caucasian	cv	CV	CV	CV	CV
Caucasian Students with Disabilities	CV	CV	CV	CV	cv
Caucasian Students without Disabilities	CV	CV	CV	CV	cv
Caucasian English Learner	cv	CV	CV	CV	CV
Caucasian Non-English Learner	CV	CV	CV	CV	cv
Caucasian English Learner without Disabilities	CV	CV	CV	CV	cv
Caucasian Non-English Learner with Disabilities	CV	CV	CV	CV	cv
Caucasian Non-English Learner without Disabilities	CV	CV	cv	CV	cv
Caucasian Female	cv	cv	cv	cv	cv



	2019-2020					
Caucasian Female with Disabilities	cv	CV	cv	cv	CV	
Caucasian Female without Disabilities	CV	CV	CV	CV	CV	
Caucasian Female English Learner	CV	CV	CV	CV	CV	
Caucasian Female Non-English Learner	CV	CV	CV	CV	CV	
Caucasian Female English Learner without Disabilities	cv	CV	cv	CV	cv	
Caucasian Female Non-English Learner with Disabilities	cv	CV	cv	CV	CV	
Caucasian Female Non-English Learner without Disabilities	CV	CV	CV	CV	CV	
Caucasian Male	CV	CV	CV	CV	CV	
Caucasian Male with Disabilities	cv	CV	cv	CV	CV	
Caucasian Male without Disabilities	cv	CV	cv	CV	CV	
Caucasian Male English Learner	cv	CV	cv	CV	CV	
Caucasian Male Non-English Learner	cv	CV	cv	CV	CV	
Caucasian Male English Learner without Disabilities	cv	CV	cv	CV	cv	
Caucasian Male Non-English Learner with Disabilities	cv	CV	cv	CV	CV	
Caucasian Male Non-English Learner without Disabilities	cv	CV	CV	CV	CV	



Van Buren School District - 1705000

	2019-2020					
	% Tested	% In Need of Support	% Close	% Ready	% Exceeds	
Grade 5 Mathematics						
All	cv	cv	CV	cv	cv	
Students with Disabilities	CV	CV	cv	CV	CV	
Students without Disabilities	CV	CV	CV	CV	CV	
English Learner	cv	CV	cv	CV	CV	
Non-English Learner	cv	CV	CV	CV	CV	
English Learner Students with Disabilities	cv	CV	CV	CV	CV	
English Learner Students without Disabilities	cv	CV	CV	CV	CV	
Non-English Learner Students with Disabilities	cv	CV	CV	CV	CV	
Non-English Learner Students without Disabilities	cv	CV	CV	CV	CV	
Female	CV	cv	cv	cv	cv	
Female Students with Disabilities	cv	cv	CV	cv	cv	
Female Students without Disabilities	cv	cv	CV	CV	cv	
Female English Learner	cv	cv	CV	CV	cv	
Female Non-English Learner	cv	cv	CV	CV	cv	
Female English Learner with Disabilities	cv	cv	CV	CV	cv	
Female English Learner without Disabilities	CV	CV	cv	CV	CV	
Female Non-English Learner with Disabilities	cv	cv	CV	CV	cv	
Female Non-English Learner without Disabilities	cv	cv	CV	CV	cv	
Male	cv	cv	CV	CV	CV	
Male Students with Disabilities	CV	CV	cv	CV	CV	
Male Students without Disabilities	cv	cv	CV	CV	cv	
Male English Learner	CV	CV	cv	CV	CV	
Male Non-English Learner	cv	cv	CV	CV	cv	
Male English Learner with Disabilities	CV	CV	cv	CV	CV	
Male English Learner without Disabilities	cv	CV	cv	CV	CV	
Male Non-English Learner with Disabilities	CV	CV	cv	CV	CV	
Male Non-English Learner without Disabilities	CV	CV	cv	CV	CV	
African-American	cv	cv	CV	cv	cv	
African-American Students with Disabilities	cv	CV	cv	CV	CV	
African-American Students without Disabilities	cv	CV	cv	CV	CV	
African-American Non-English Learner	CV	cv	CV	CV	CV	
African-American Non-English Learner with Disabilities	CV	cv	cv	cv	cv	
African-American Non-English Learner without Disabilities	CV	cv	cv	cv	cv	
African-American Female	CV	cv	cv	cv	cv	
African-American Female with Disabilities	cv	CV	cv	CV	CV	
African-American Female without Disabilities	CV	cv	cv	cv	cv	
African-American Female Non-English Learner	cv	cv	CV	CV	cv	
African-American Female Non-English Learner with Disabilities	cv	cv	cv	cv	cv	

African-American Female Non-English Learner without Disabilities	cv	cv	cv	cv	cv
African-American Male	CV	CV	CV	cv	cv
African-American Male with Disabilities	CV	CV	cv	CV	cv
African-American Male without Disabilities	CV	CV	CV	cv	cv
African-American Male Non-English Learner	CV	CV	CV	cv	cv
African-American Male Non-English Learner with Disabilities	cv	CV	CV	CV	cv
African-American Male Non-English Learner without Disabilities	CV	CV	CV	cv	cv
Hispanic	CV	CV	CV	cv	cv
Hispanic Students with Disabilities	cv	CV	CV	CV	cv
Hispanic Students without Disabilities	cv	CV	CV	CV	cv
Hispanic English Learner	CV	CV	CV	cv	cv
Hispanic Non-English Learner	CV	CV	cv	CV	cv
Hispanic English Learner with Disabilities	CV	CV	CV	cv	cv
Hispanic English Learner without Disabilities	CV	CV	cv	CV	cv
Hispanic Non-English Learner with Disabilities	CV	CV	CV	CV	cv
Hispanic Non-English Learner without Disabilities	CV	CV	CV	CV	cv
Hispanic Female	CV	CV	CV	CV	cv
Hispanic Female with Disabilities	CV	CV	CV	CV	cv
Hispanic Female without Disabilities	CV	CV	CV	CV	CV
Hispanic Female English Learner	cv	cv	cv	cv	CV
Hispanic Female Non-English Learner	cv	cv	cv	cv	CV
Hispanic Female English Learner with Disabilities	cv	cv	cv	cv	cv
Hispanic Female English Learner without Disabilities	cv	cv	cv	cv	cv
Hispanic Female Non-English Learner with Disabilities	cv	CV	CV	CV	CV
Hispanic Female Non-English Learner without Disabilities	cv	cv	cv	cv	cv
Hispanic Male	cv	cv	cv	cv	cv
Hispanic Male with Disabilities	cv	cv	cv	cv	cv
Hispanic Male with Disabilities	cv	CV	CV	CV	CV
Hispanic Male English Learner	CV	cv	CV	CV	cv
Hispanic Male Non-English Learner	cv	cv	cv	cv	cv
Hispanic Male English Learner with Disabilities	cv	cv	cv	cv	cv
Hispanic Male English Learner with Disabilities	CV	CV	CV	CV	CV
Hispanic Male Non-English Learner with Disabilities	CV	cv	CV	CV	cv
Hispanic Male Non-English Learner without Disabilities	CV	CV	CV	CV	CV
Caucasian	CV	CV	CV	cv	CV
Caucasian Students with Disabilities	CV	CV	CV	CV	CV
Caucasian Students with Disabilities Caucasian Students without Disabilities	CV	CV	CV	CV	CV
Caucasian English Learner	CV	CV	CV	CV	CV
Caucasian Non-English Learner	CV	CV	CV	CV	CV
·	CV	CV	CV	CV	CV
Caucasian English Learner without Disabilities	CV	CV	CV	CV	CV
Caucasian Non-English Learner with Disabilities					
Caucasian Non-English Learner without Disabilities	CV	CV	CV	CV	CV
Caucasian Female	CV	CV	CV	cv	CV



		2019-2020				
Caucasian Female with Disabilities	cv	cv	cv	cv	cv	
Caucasian Female without Disabilities	cv	CV	cv	CV	cv	
Caucasian Female English Learner	CV	cv	CV	CV	CV	
Caucasian Female Non-English Learner	CV	cv	CV	CV	CV	
Caucasian Female English Learner without Disabilities	CV	CV	cv	CV	CV	
Caucasian Female Non-English Learner with Disabilities	cv	CV	cv	CV	cv	
Caucasian Female Non-English Learner without Disabilities	CV	cv	CV	CV	CV	
Caucasian Male	CV	cv	CV	CV	CV	
Caucasian Male with Disabilities	CV	CV	cv	CV	CV	
Caucasian Male without Disabilities	cv	CV	cv	CV	cv	
Caucasian Male English Learner	cv	CV	cv	CV	cv	
Caucasian Male Non-English Learner	CV	CV	cv	CV	CV	
Caucasian Male English Learner without Disabilities	CV	CV	cv	CV	CV	
Caucasian Male Non-English Learner with Disabilities	CV	CV	CV	CV	CV	
Caucasian Male Non-English Learner without Disabilities	CV	cv	CV	cv	cv	



Van Buren School District - 1705000

			2019-2020		
	% Tested	% In Need of Support	% Close	% Ready	% Exceeds
Grade 5 Science					
All	cv	CV	cv	cv	cv
Students with Disabilities	CV	CV	CV	CV	cv
Students without Disabilities	cv	CV	CV	CV	cv
English Learner	cv	CV	CV	CV	cv
Non-English Learner	CV	CV	CV	CV	CV
English Learner Students with Disabilities	CV	CV	CV	CV	CV
English Learner Students without Disabilities	CV	CV	CV	CV	CV
Non-English Learner Students with Disabilities	cv	CV	cv	cv	cv
Non-English Learner Students without Disabilities	CV	CV	CV	CV	cv
Female	cv	CV	cv	CV	cv
Female Students with Disabilities	CV	CV	CV	cv	cv
Female Students without Disabilities	cv	CV	cv	cv	cv
Female English Learner	cv	CV	cv	cv	cv
Female Non-English Learner	cv	CV	cv	CV	cv
Female English Learner with Disabilities	cv	CV	cv	CV	cv
Female English Learner without Disabilities	cv	CV	cv	cv	cv
Female Non-English Learner with Disabilities	cv	CV	cv	cv	cv
Female Non-English Learner without Disabilities	cv	CV	cv	cv	cv
Male	cv	CV	cv	CV	cv
Male Students with Disabilities	cv	CV	CV	CV	cv
Male Students without Disabilities	cv	CV	cv	cv	cv
Male English Learner	cv	CV	cv	CV	cv
Male Non-English Learner	cv	CV	cv	CV	cv
Male English Learner with Disabilities	cv	CV	cv	CV	cv
Male English Learner without Disabilities	cv	CV	cv	CV	cv
Male Non-English Learner with Disabilities	cv	CV	cv	CV	cv
Male Non-English Learner without Disabilities	cv	CV	cv	cv	cv
African-American	cv	CV	cv	CV	cv
African-American Students with Disabilities	cv	CV	cv	CV	cv
African-American Students without Disabilities	CV	CV	CV	cv	cv
African-American Non-English Learner	cv	CV	cv	cv	cv
African-American Non-English Learner with Disabilities	CV	CV	CV	cv	cv
African-American Non-English Learner without Disabilities	CV	CV	CV	cv	cv
African-American Female	cv	CV	cv	cv	cv
African-American Female with Disabilities	CV	CV	CV	cv	cv
African-American Female without Disabilities	cv	CV	CV	CV	cv
African-American Female Non-English Learner	CV	CV	CV	cv	cv
African-American Female Non-English Learner with Disabilities	cv	CV	cv	cv	cv

		2019-2020				
African-American Female Non-English Learner without Disabilities	cv	cv	cv	cv	cv	
African-American Male	cv	cv	CV	CV	cv	
African-American Male with Disabilities	cv	cv	CV	CV	cv	
African-American Male without Disabilities	cv	cv	cv	cv	CV	
African-American Male Non-English Learner	CV	CV	cv	cv	cv	
African-American Male Non-English Learner with Disabilities	cv	CV	CV	CV	CV	
African-American Male Non-English Learner without Disabilities	CV	CV	cv	cv	cv	
Hispanic	cv	CV	CV	CV	CV	
Hispanic Students with Disabilities	cv	CV	CV	CV	CV	
Hispanic Students without Disabilities	cv	CV	CV	CV	CV	
Hispanic English Learner	CV	CV	cv	cv	cv	
Hispanic Non-English Learner	CV	CV	cv	cv	cv	
Hispanic English Learner with Disabilities	cv	CV	CV	CV	CV	
Hispanic English Learner without Disabilities	CV	CV	cv	cv	cv	
Hispanic Non-English Learner with Disabilities	cv	cv	cv	CV	cv	
Hispanic Non-English Learner without Disabilities	cv	cv	cv	CV	cv	
Hispanic Female	cv	cv	cv	CV	cv	
Hispanic Female with Disabilities	cv	cv	cv	CV	cv	
Hispanic Female without Disabilities	cv	CV	CV	CV	cv	
Hispanic Female English Learner	cv	CV	CV	CV	cv	
Hispanic Female Non-English Learner	cv	CV	CV	CV	cv	
Hispanic Female English Learner with Disabilities	cv	CV	CV	CV	cv	
Hispanic Female English Learner without Disabilities	cv	CV	CV	CV	cv	
Hispanic Female Non-English Learner with Disabilities	cv	CV	CV	CV	cv	
Hispanic Female Non-English Learner without Disabilities	cv	CV	CV	CV	cv	
Hispanic Male	cv	cv	cv	CV	cv	
Hispanic Male with Disabilities	cv	CV	CV	CV	cv	
Hispanic Male without Disabilities	cv	CV	CV	CV	cv	
Hispanic Male English Learner	cv	CV	CV	CV	cv	
Hispanic Male Non-English Learner	cv	CV	CV	CV	cv	
Hispanic Male English Learner with Disabilities	cv	CV	CV	CV	cv	
Hispanic Male English Learner without Disabilities	cv	CV	CV	CV	cv	
Hispanic Male Non-English Learner with Disabilities	cv	CV	CV	CV	cv	
Hispanic Male Non-English Learner without Disabilities	cv	cv	CV	CV	cv	
Caucasian	cv	CV	CV	CV	CV	
Caucasian Students with Disabilities	cv	CV	CV	CV	cv	
Caucasian Students without Disabilities	cv	CV	CV	CV	cv	
Caucasian English Learner	cv	CV	CV	CV	CV	
Caucasian Non-English Learner	cv	CV	CV	CV	cv	
Caucasian English Learner without Disabilities	cv	CV	CV	CV	cv	
Caucasian Non-English Learner with Disabilities	cv	CV	CV	CV	cv	
Caucasian Non-English Learner without Disabilities	cv	CV	cv	CV	CV	
Caucasian Female	cv	cv	cv	cv	cv	



	2019-2020					
Caucasian Female with Disabilities	cv	cv	cv	cv	cv	
Caucasian Female without Disabilities	CV	cv	CV	CV	cv	
Caucasian Female English Learner	cv	CV	cv	CV	cv	
Caucasian Female Non-English Learner	CV	cv	cv	CV	cv	
Caucasian Female English Learner without Disabilities	cv	CV	cv	cv	cv	
Caucasian Female Non-English Learner with Disabilities	CV	cv	CV	CV	cv	
Caucasian Female Non-English Learner without Disabilities	cv	CV	cv	CV	cv	
Caucasian Male	cv	CV	cv	CV	cv	
Caucasian Male with Disabilities	cv	cv	cv	CV	cv	
Caucasian Male without Disabilities	CV	cv	CV	CV	cv	
Caucasian Male English Learner	cv	CV	cv	cv	cv	
Caucasian Male Non-English Learner	cv	CV	cv	CV	cv	
Caucasian Male English Learner without Disabilities	cv	CV	cv	cv	cv	
Caucasian Male Non-English Learner with Disabilities	CV	cv	cv	CV	cv	
Caucasian Male Non-English Learner without Disabilities	CV	cv	cv	CV	cv	



Van Buren School District - 1705000

			2019-2020		
	% Tested	% In Need of Support	% Close	% Ready	% Exceeds
Grade 6 English Language Arts (ELA)					
All	cv	CV	cv	cv	CV
Students with Disabilities	cv	CV	cv	cv	cv
Students without Disabilities	cv	CV	cv	CV	cv
English Learner	cv	CV	cv	cv	cv
Non-English Learner	cv	CV	cv	CV	cv
English Learner Students with Disabilities	CV	CV	CV	CV	CV
English Learner Students without Disabilities	CV	CV	CV	CV	CV
Non-English Learner Students with Disabilities	CV	CV	cv	CV	cv
Non-English Learner Students without Disabilities	CV	CV	cv	CV	cv
Female	CV	CV	CV	CV	CV
Female Students with Disabilities	CV	CV	CV	CV	CV
Female Students without Disabilities	CV	CV	cv	CV	cv
Female English Learner	CV	CV	CV	CV	CV
Female Non-English Learner	CV	CV	CV	CV	CV
Female English Learner with Disabilities	CV	cv	CV	cv	CV
Female English Learner without Disabilities	CV	CV	CV	CV	CV
Female Non-English Learner with Disabilities	CV	CV	CV	CV	CV
Female Non-English Learner without Disabilities	CV	CV	CV	CV	CV
Male	CV	CV	CV	CV	CV
Male Students with Disabilities	CV	CV	CV	cv	CV
Male Students without Disabilities	CV	CV	CV	cv	CV
Male English Learner	CV	CV	CV	CV	CV
Male Non-English Learner	CV	CV	CV	CV	CV
Male English Learner with Disabilities	CV	CV	CV	CV	CV
Male English Learner without Disabilities	CV	CV	CV	cv	CV
Male Non-English Learner with Disabilities	CV	CV	CV	CV	CV
Male Non-English Learner without Disabilities	cv	CV	cv	cv	CV
African-American	CV	CV	CV	CV	CV
African-American Students with Disabilities	CV	CV	CV	CV	CV
African-American Students without Disabilities	cv	CV	cv	cv	CV
African-American Non-English Learner	cv	CV	cv	cv	CV
African-American Non-English Learner with Disabilities	CV	CV	CV	cv	CV
African-American Non-English Learner without Disabilities	CV	cv	CV	CV	CV
African-American Female	CV	cv	CV	CV	CV
African-American Female with Disabilities	cv	cv	CV	cv	CV
African-American Female without Disabilities	CV	cv	CV	CV	CV
African-American Female Non-English Learner	cv	cv	CV	cv	CV
African-American Female Non-English Learner with Disabilities	cv	cv	cv	cv	cv

		2019-2020				
African-American Female Non-English Learner without Disabilities	cv	cv	cv	cv	cv	
African-American Male	cv	cv	cv	cv	cv	
African-American Male with Disabilities	cv	cv	CV	CV	cv	
African-American Male without Disabilities	cv	cv	cv	cv	CV	
African-American Male Non-English Learner	cv	CV	cv	cv	cv	
African-American Male Non-English Learner with Disabilities	cv	CV	CV	CV	CV	
African-American Male Non-English Learner without Disabilities	cv	CV	cv	cv	cv	
Hispanic	cv	CV	CV	CV	CV	
Hispanic Students with Disabilities	cv	CV	CV	CV	CV	
Hispanic Students without Disabilities	cv	CV	CV	CV	CV	
Hispanic English Learner	cv	CV	cv	cv	cv	
Hispanic Non-English Learner	cv	CV	cv	cv	cv	
Hispanic English Learner with Disabilities	cv	CV	cv	cv	cv	
Hispanic English Learner without Disabilities	cv	CV	cv	cv	cv	
Hispanic Non-English Learner with Disabilities	cv	cv	cv	CV	cv	
Hispanic Non-English Learner without Disabilities	cv	cv	cv	CV	cv	
Hispanic Female	cv	cv	cv	CV	cv	
Hispanic Female with Disabilities	cv	cv	cv	CV	cv	
Hispanic Female without Disabilities	CV	CV	CV	CV	cv	
Hispanic Female English Learner	CV	CV	CV	CV	cv	
Hispanic Female Non-English Learner	CV	CV	CV	CV	cv	
Hispanic Female English Learner with Disabilities	CV	CV	CV	CV	cv	
Hispanic Female English Learner without Disabilities	CV	CV	CV	CV	cv	
Hispanic Female Non-English Learner with Disabilities	CV	CV	CV	CV	cv	
Hispanic Female Non-English Learner without Disabilities	cv	cv	cv	CV	cv	
Hispanic Male	cv	cv	cv	CV	cv	
Hispanic Male with Disabilities	CV	CV	CV	CV	cv	
Hispanic Male without Disabilities	CV	CV	CV	CV	cv	
Hispanic Male English Learner	CV	CV	CV	CV	cv	
Hispanic Male Non-English Learner	CV	CV	CV	CV	cv	
Hispanic Male English Learner with Disabilities	cv	CV	CV	CV	CV	
Hispanic Male English Learner without Disabilities	CV	CV	CV	CV	cv	
Hispanic Male Non-English Learner with Disabilities	CV	CV	CV	CV	cv	
Hispanic Male Non-English Learner without Disabilities	CV	CV	CV	CV	cv	
Caucasian	cv	CV	CV	CV	CV	
Caucasian Students with Disabilities	CV	CV	CV	CV	cv	
Caucasian Students without Disabilities	CV	CV	CV	CV	cv	
Caucasian English Learner	cv	CV	CV	CV	CV	
Caucasian Non-English Learner	CV	CV	CV	CV	cv	
Caucasian English Learner without Disabilities	CV	CV	CV	CV	cv	
Caucasian Non-English Learner with Disabilities	CV	CV	CV	CV	cv	
Caucasian Non-English Learner without Disabilities	CV	CV	cv	CV	CV	
Caucasian Female	cv	cv	cv	cv	cv	



		2019-2020				
Caucasian Female with Disabilities	CV	cv	cv	cv	cv	
Caucasian Female without Disabilities	CV	CV	cv	CV	cv	
Caucasian Female English Learner	CV	cv	CV	CV	CV	
Caucasian Female Non-English Learner	CV	cv	CV	CV	CV	
Caucasian Female English Learner without Disabilities	CV	CV	cv	CV	CV	
Caucasian Female Non-English Learner with Disabilities	CV	cv	CV	CV	CV	
Caucasian Female Non-English Learner without Disabilities	CV	cv	CV	CV	CV	
Caucasian Male	CV	cv	CV	CV	CV	
Caucasian Male with Disabilities	CV	CV	cv	CV	CV	
Caucasian Male without Disabilities	CV	CV	cv	CV	cv	
Caucasian Male English Learner	CV	CV	CV	CV	CV	
Caucasian Male Non-English Learner	CV	CV	cv	CV	CV	
Caucasian Male English Learner without Disabilities	CV	CV	cv	CV	CV	
Caucasian Male Non-English Learner with Disabilities	CV	CV	CV	CV	CV	
Caucasian Male Non-English Learner without Disabilities	cv	cv	CV	cv	cv	

Van Buren School District - 1705000

MY SCHOOL INFO SEARCH • COMPARE • INFORM

			2019-2020		
	% Tested	% In Need of Support	% Close	% Ready	% Exceeds
Grade 6 Mathematics					
All	cv	CV	cv	cv	CV
Students with Disabilities	cv	CV	cv	cv	CV
Students without Disabilities	cv	CV	cv	cv	CV
English Learner	CV	cv	cv	cv	cv
Non-English Learner	CV	cv	cv	cv	CV
English Learner Students with Disabilities	CV	cv	cv	cv	CV
English Learner Students without Disabilities	CV	cv	cv	cv	CV
Non-English Learner Students with Disabilities	CV	cv	CV	cv	CV
Non-English Learner Students without Disabilities	CV	cv	CV	cv	CV
Female	CV	cv	CV	cv	CV
Female Students with Disabilities	CV	cv	cv	cv	CV
Female Students without Disabilities	CV	cv	CV	cv	CV
Female English Learner	CV	cv	CV	cv	CV
Female Non-English Learner	CV	cv	CV	cv	CV
Female English Learner with Disabilities	CV	cv	cv	cv	CV
Female English Learner without Disabilities	CV	cv	CV	cv	CV
Female Non-English Learner with Disabilities	CV	cv	cv	cv	CV
Female Non-English Learner without Disabilities	CV	cv	cv	cv	CV
Male	CV	cv	cv	cv	CV
Male Students with Disabilities	CV	cv	CV	cv	CV
Male Students without Disabilities	CV	cv	cv	cv	CV
Male English Learner	CV	cv	cv	cv	CV
Male Non-English Learner	CV	cv	cv	cv	CV
Male English Learner with Disabilities	CV	cv	CV	cv	CV
Male English Learner without Disabilities	CV	cv	CV	cv	CV
Male Non-English Learner with Disabilities	CV	cv	CV	cv	CV
Male Non-English Learner without Disabilities	CV	cv	cv	cv	CV
African-American	CV	cv	cv	cv	cv
African-American Students with Disabilities	CV	cv	cv	cv	cv
African-American Students without Disabilities	CV	cv	cv	cv	cv
African-American Non-English Learner	cv	cv	CV	cv	cv
African-American Non-English Learner with Disabilities	CV	cv	cv	cv	cv
African-American Non-English Learner without Disabilities	CV	cv	cv	cv	CV
African-American Female	CV	cv	cv	cv	cv
African-American Female with Disabilities	CV	cv	cv	cv	cv
African-American Female without Disabilities	CV	cv	cv	cv	CV
African-American Female Non-English Learner	CV	cv	CV	cv	CV
African-American Female Non-English Learner with Disabilities	cv	cv	cv	cv	cv

	2019-2020				
African-American Female Non-English Learner without Disabilities	cv	cv	cv	cv	cv
African-American Male	cv	CV	CV	CV	CV
African-American Male with Disabilities	CV	CV	CV	cv	cv
African-American Male without Disabilities	CV	CV	CV	cv	cv
African-American Male Non-English Learner	cv	cv	CV	CV	cv
African-American Male Non-English Learner with Disabilities	cv	cv	CV	CV	cv
African-American Male Non-English Learner without Disabilities	CV	CV	CV	cv	cv
Hispanic	CV	CV	CV	cv	cv
Hispanic Students with Disabilities	cv	cv	CV	CV	cv
Hispanic Students without Disabilities	cv	cv	CV	CV	cv
Hispanic English Learner	cv	CV	CV	cv	cv
Hispanic Non-English Learner	CV	CV	CV	cv	cv
Hispanic English Learner with Disabilities	CV	CV	CV	cv	cv
Hispanic English Learner without Disabilities	CV	CV	CV	cv	cv
Hispanic Non-English Learner with Disabilities	CV	CV	CV	cv	cv
Hispanic Non-English Learner without Disabilities	CV	CV	CV	CV	CV
Hispanic Female	CV	CV	CV	CV	CV
Hispanic Female with Disabilities	CV	CV	CV	CV	CV
Hispanic Female without Disabilities	CV	CV	CV	CV	CV
Hispanic Female English Learner	cv	cv	cv	cv	CV
Hispanic Female Non-English Learner	cv	cv	cv	cv	CV
Hispanic Female English Learner with Disabilities	cv	cv	cv	cv	cv
Hispanic Female English Learner without Disabilities	cv	cv	cv	cv	CV
Hispanic Female Non-English Learner with Disabilities	cv	cv	cv	cv	CV
Hispanic Female Non-English Learner without Disabilities	cv	cv	cv	cv	CV
Hispanic Male	cv	cv	cv	cv	cv
Hispanic Male with Disabilities	cv	cv	cv	cv	cv
Hispanic Male with Disabilities	cv	cv	CV	CV	CV
Hispanic Male English Learner	CV	CV	CV	CV	CV
Hispanic Male Non-English Learner	cv	cv	cv	cv	cv
Hispanic Male English Learner with Disabilities	cv	cv	cv	cv	cv
Hispanic Male English Learner without Disabilities	CV	CV	CV	CV	CV
Hispanic Male Non-English Learner with Disabilities	CV	CV	CV	CV	CV
Hispanic Male Non-English Learner without Disabilities	cv	cv	CV	CV	CV
Caucasian	CV	CV	CV	CV	CV
Caucasian Students with Disabilities	CV	CV	CV	CV	CV
Caucasian Students with Disabilities Caucasian Students without Disabilities	CV	CV	CV	CV	CV
Caucasian English Learner	CV	CV	CV	CV	CV
Caucasian Non-English Learner	CV	CV	CV	CV	CV
Caucasian Non-English Learner Caucasian English Learner without Disabilities	CV	CV	CV	CV	CV
Caucasian Non-English Learner with Disabilities	CV	CV	CV	CV	CV
•					
Caucasian Non-English Learner without Disabilities	CV	CV	CV	CV	CV
Caucasian Female	CV	CV	cv	CV	CV



	2019-2020					
Caucasian Female with Disabilities	cv	cv	cv	cv	CV	
Caucasian Female without Disabilities	cv	cv	cv	CV	cv	
Caucasian Female English Learner	CV	CV	CV	CV	CV	
Caucasian Female Non-English Learner	CV	CV	CV	CV	CV	
Caucasian Female English Learner without Disabilities	cv	cv	cv	cv	cv	
Caucasian Female Non-English Learner with Disabilities	CV	CV	CV	CV	cv	
Caucasian Female Non-English Learner without Disabilities	CV	CV	CV	CV	cv	
Caucasian Male	CV	CV	CV	CV	cv	
Caucasian Male with Disabilities	cv	cv	cv	cv	cv	
Caucasian Male without Disabilities	CV	CV	CV	CV	cv	
Caucasian Male English Learner	cv	CV	cv	cv	cv	
Caucasian Male Non-English Learner	cv	CV	cv	cv	cv	
Caucasian Male English Learner without Disabilities	cv	cv	cv	cv	cv	
Caucasian Male Non-English Learner with Disabilities	CV	cv	CV	CV	cv	
Caucasian Male Non-English Learner without Disabilities	CV	cv	CV	CV	cv	



Van Buren School District - 1705000

			2019-2020		
	% Tested	% In Need of Support	% Close	% Ready	% Exceeds
Grade 6 Science					
All	cv	cv	CV	CV	CV
Students with Disabilities	cv	cv	CV	CV	CV
Students without Disabilities	cv	cv	CV	CV	CV
English Learner	cv	cv	CV	cv	cv
Non-English Learner	cv	cv	CV	cv	cv
English Learner Students with Disabilities	cv	cv	CV	cv	cv
English Learner Students without Disabilities	cv	cv	CV	cv	CV
Non-English Learner Students with Disabilities	cv	cv	CV	cv	CV
Non-English Learner Students without Disabilities	cv	cv	CV	cv	CV
Female	cv	cv	CV	cv	CV
Female Students with Disabilities	cv	cv	CV	cv	CV
Female Students without Disabilities	cv	cv	CV	cv	CV
Female English Learner	cv	cv	CV	cv	CV
Female Non-English Learner	cv	cv	CV	cv	CV
Female English Learner with Disabilities	cv	cv	CV	cv	CV
Female English Learner without Disabilities	cv	cv	CV	cv	CV
Female Non-English Learner with Disabilities	cv	cv	CV	cv	CV
Female Non-English Learner without Disabilities	cv	cv	CV	cv	cv
Male	cv	cv	CV	cv	CV
Male Students with Disabilities	cv	cv	CV	cv	CV
Male Students without Disabilities	cv	cv	CV	cv	CV
Male English Learner	cv	cv	CV	cv	CV
Male Non-English Learner	cv	cv	CV	cv	CV
Male English Learner with Disabilities	CV	CV	cv	CV	CV
Male English Learner without Disabilities	CV	CV	cv	CV	CV
Male Non-English Learner with Disabilities	cv	cv	CV	cv	CV
Male Non-English Learner without Disabilities	cv	cv	CV	cv	CV
African-American	CV	CV	cv	CV	CV
African-American Students with Disabilities	cv	cv	CV	cv	CV
African-American Students without Disabilities	cv	cv	CV	cv	CV
African-American Non-English Learner	cv	cv	CV	cv	CV
African-American Non-English Learner with Disabilities	CV	CV	cv	CV	CV
African-American Non-English Learner without Disabilities	CV	CV	cv	CV	CV
African-American Female	CV	cv	CV	cv	cv
African-American Female with Disabilities	CV	CV	CV	CV	CV
African-American Female without Disabilities	cv	cv	cv	cv	cv
African-American Female Non-English Learner	cv	cv	cv	cv	cv
African-American Female Non-English Learner with Disabilities	cv	cv	cv	cv	cv

African-American Female Non-English Learner without Disabilities African-American Male African-American Male with Disabilities African-American Male without Disabilities African-American Male Non-English Learner African-American Male Non-English Learner with Disabilities African-American Male Non-English Learner without Disabilities Hispanic Hispanic Students with Disabilities Hispanic Students without Disabilities Hispanic English Learner Hispanic Non-English Learner Hispanic English Learner with Disabilities					
African-American Male with Disabilities African-American Male without Disabilities African-American Male Non-English Learner African-American Male Non-English Learner with Disabilities African-American Male Non-English Learner without Disabilities Hispanic Hispanic Students with Disabilities Hispanic Students without Disabilities Hispanic English Learner Hispanic Non-English Learner Hispanic English Learner with Disabilities	cv	cv	cv	cv	cv
African-American Male without Disabilities African-American Male Non-English Learner African-American Male Non-English Learner with Disabilities African-American Male Non-English Learner without Disabilities Hispanic Hispanic Students with Disabilities Hispanic Students without Disabilities Hispanic English Learner Hispanic Non-English Learner Hispanic English Learner with Disabilities	cv	CV	CV	CV	cv
African-American Male Non-English Learner African-American Male Non-English Learner with Disabilities African-American Male Non-English Learner without Disabilities Hispanic Hispanic Students with Disabilities Hispanic Students without Disabilities Hispanic English Learner Hispanic Non-English Learner Hispanic English Learner with Disabilities	cv	CV	CV	CV	CV
African-American Male Non-English Learner with Disabilities African-American Male Non-English Learner without Disabilities Hispanic Hispanic Students with Disabilities Hispanic Students without Disabilities Hispanic English Learner Hispanic Non-English Learner Hispanic English Learner with Disabilities	cv	CV	CV	CV	cv
African-American Male Non-English Learner without Disabilities Hispanic Hispanic Students with Disabilities Hispanic Students without Disabilities Hispanic English Learner Hispanic Non-English Learner Hispanic English Learner with Disabilities	cv	CV	CV	CV	cv
Hispanic Hispanic Students with Disabilities Hispanic Students without Disabilities Hispanic English Learner Hispanic Non-English Learner Hispanic English Learner with Disabilities	cv	CV	CV	CV	cv
Hispanic Students with Disabilities Hispanic Students without Disabilities Hispanic English Learner Hispanic Non-English Learner Hispanic English Learner with Disabilities	cv	CV	CV	CV	cv
Hispanic Students without Disabilities Hispanic English Learner Hispanic Non-English Learner Hispanic English Learner with Disabilities	cv	CV	CV	CV	cv
Hispanic English Learner Hispanic Non-English Learner Hispanic English Learner with Disabilities	cv	CV	CV	CV	cv
Hispanic Non-English Learner Hispanic English Learner with Disabilities	cv	CV	CV	CV	cv
Hispanic English Learner with Disabilities	cv	CV	CV	CV	cv
· •	cv	CV	CV	CV	cv
	cv	CV	CV	CV	cv
Hispanic English Learner without Disabilities	cv	CV	CV	CV	cv
Hispanic Non-English Learner with Disabilities	CV	CV	CV	CV	CV
Hispanic Non-English Learner without Disabilities	CV	CV	CV	cv	CV
Hispanic Female	CV	CV	CV	cv	CV
Hispanic Female with Disabilities	CV	CV	CV	cv	CV
Hispanic Female without Disabilities	CV	CV	CV	CV	CV
Hispanic Female English Learner	CV	CV	CV	CV	CV
Hispanic Female Non-English Learner	CV	CV	CV	CV	CV
Hispanic Female English Learner with Disabilities	CV	CV	CV	CV	CV
Hispanic Female English Learner without Disabilities	CV	CV	CV	CV	CV
Hispanic Female Non-English Learner with Disabilities	cv	CV	cv	cv	cv
Hispanic Female Non-English Learner without Disabilities	CV	CV	CV	CV	CV
Hispanic Male	CV	CV	CV	CV	CV
Hispanic Male with Disabilities	CV	CV	CV	CV	CV
Hispanic Male without Disabilities	cv	CV	cv	cv	cv
Hispanic Male English Learner	CV	CV	CV	CV	CV
Hispanic Male Non-English Learner	CV	CV	CV	CV	CV
Hispanic Male English Learner with Disabilities	CV	CV	CV	CV	CV
Hispanic Male English Learner without Disabilities	CV	CV	CV	CV	CV
Hispanic Male Non-English Learner with Disabilities	cv	cv	cv	cv	cv
Hispanic Male Non-English Learner without Disabilities	cv	CV	CV	CV	CV
Caucasian	CV	CV	CV	CV	CV
Caucasian Students with Disabilities	cv	CV	CV	CV	CV
Caucasian Students with Disabilities	cv	CV	CV	CV	CV
Caucasian English Learner	cv	cv	cv	cv	cv
Caucasian Non-English Learner	cv	CV	CV	CV	CV
Caucasian English Learner without Disabilities	cv	cv	CV	CV	CV
Caucasian Non-English Learner with Disabilities	cv	CV	CV	CV	CV
Caucasian Non-English Learner without Disabilities	cv				
Caucasian Female		CV	CV	CV	CV



			2019-20			
Caucasian Female with Disabilities	cv	cv	cv	cv	cv	
Caucasian Female without Disabilities	CV	cv	CV	CV	cv	
Caucasian Female English Learner	cv	CV	cv	CV	CV	
Caucasian Female Non-English Learner	CV	CV	CV	CV	CV	
Caucasian Female English Learner without Disabilities	cv	CV	cv	CV	cv	
Caucasian Female Non-English Learner with Disabilities	CV	CV	CV	CV	CV	
Caucasian Female Non-English Learner without Disabilities	cv	CV	cv	CV	CV	
Caucasian Male	cv	CV	cv	CV	CV	
Caucasian Male with Disabilities	cv	CV	CV	CV	CV	
Caucasian Male without Disabilities	CV	CV	CV	CV	CV	
Caucasian Male English Learner	cv	CV	cv	CV	CV	
Caucasian Male Non-English Learner	cv	CV	cv	CV	CV	
Caucasian Male English Learner without Disabilities	cv	CV	cv	CV	cv	
Caucasian Male Non-English Learner with Disabilities	cv	CV	cv	CV	CV	
Caucasian Male Non-English Learner without Disabilities	CV	CV	CV	CV	cv	



Van Buren School District - 1705000

	2019-2020						
	% Tested	% In Need of Support	% Close	% Ready	% Exceeds		
Grade 7 English Language Arts (ELA)							
All	cv	cv	cv	CV	CV		
Students with Disabilities	cv	cv	cv	CV	CV		
Students without Disabilities	cv	cv	cv	CV	CV		
English Learner	cv	cv	cv	CV	cv		
Non-English Learner	cv	cv	cv	CV	CV		
English Learner Students with Disabilities	cv	cv	cv	CV	CV		
English Learner Students without Disabilities	cv	cv	cv	CV	CV		
Non-English Learner Students with Disabilities	cv	cv	cv	CV	CV		
Non-English Learner Students without Disabilities	CV	CV	CV	CV	CV		
Female	cv	cv	CV	CV	CV		
Female Students with Disabilities	CV	CV	CV	CV	CV		
Female Students without Disabilities	cv	cv	cv	CV	cv		
Female English Learner	CV	CV	CV	CV	CV		
Female Non-English Learner	CV	CV	CV	CV	CV		
Female English Learner with Disabilities	CV	CV	CV	CV	CV		
Female English Learner without Disabilities	cv	cv	cv	CV	cv		
Female Non-English Learner with Disabilities	cv	cv	cv	CV	cv		
Female Non-English Learner without Disabilities	cv	cv	cv	CV	cv		
Male	CV	CV	CV	CV	CV		
Male Students with Disabilities	cv	cv	cv	CV	cv		
Male Students without Disabilities	cv	cv	cv	CV	cv		
Male English Learner	cv	cv	cv	CV	cv		
Male Non-English Learner	cv	cv	cv	CV	cv		
Male English Learner with Disabilities	cv	cv	cv	CV	CV		
Male English Learner without Disabilities	cv	cv	cv	CV	cv		
Male Non-English Learner with Disabilities	cv	cv	cv	CV	cv		
Male Non-English Learner without Disabilities	cv	cv	cv	CV	cv		
African-American	cv	cv	cv	CV	CV		
African-American Students with Disabilities	cv	cv	cv	CV	cv		
African-American Students without Disabilities	cv	cv	cv	CV	cv		
African-American Non-English Learner	cv	cv	cv	CV	cv		
African-American Non-English Learner with Disabilities	cv	cv	CV	CV	CV		
African-American Non-English Learner without Disabilities	cv	cv	CV	CV	CV		
African-American Female	cv	cv	CV	CV	CV		
African-American Female with Disabilities	CV	cv	CV	CV	cv		
African-American Female without Disabilities	CV	CV	CV	CV	CV		
African-American Female Non-English Learner	CV	CV	CV	CV	CV		
African-American Female Non-English Learner with Disabilities	cv	cv	cv	cv	cv		

	2019-2020				
African-American Female Non-English Learner without Disabilities	с٧	cv	cv	cv	cv
African-American Male	cv	cv	CV	cv	cv
African-American Male with Disabilities	cv	cv	CV	cv	cv
African-American Male without Disabilities	cv	cv	CV	cv	cv
African-American Male Non-English Learner	cv	cv	CV	cv	cv
African-American Male Non-English Learner with Disabilities	cv	cv	CV	cv	cv
African-American Male Non-English Learner without Disabilities	cv	cv	CV	cv	cv
Hispanic	cv	cv	CV	cv	cv
Hispanic Students with Disabilities	cv	cv	CV	cv	cv
Hispanic Students without Disabilities	cv	cv	CV	cv	cv
Hispanic English Learner	cv	cv	CV	cv	cv
Hispanic Non-English Learner	cv	CV	CV	CV	cv
Hispanic English Learner with Disabilities	cv	cv	CV	cv	cv
Hispanic English Learner without Disabilities	cv	cv	CV	cv	cv
Hispanic Non-English Learner with Disabilities	CV	CV	CV	CV	cv
Hispanic Non-English Learner without Disabilities	cv	CV	CV	CV	cv
Hispanic Female	cv	CV	CV	CV	cv
Hispanic Female with Disabilities	CV	CV	CV	CV	cv
Hispanic Female without Disabilities	CV	CV	CV	CV	cv
Hispanic Female English Learner	CV	CV	CV	cv	CV
Hispanic Female Non-English Learner	CV	CV	CV	cv	CV
Hispanic Female English Learner with Disabilities	CV	CV	CV	CV	cv
Hispanic Female English Learner without Disabilities	CV	CV	CV	cv	cv
Hispanic Female Non-English Learner with Disabilities	cv	cv	cv	cv	cv
Hispanic Female Non-English Learner without Disabilities	CV	CV	CV	cv	CV
Hispanic Male	CV	CV	CV	cv	CV
Hispanic Male with Disabilities	CV	CV	CV	cv	cv
Hispanic Male without Disabilities	cv	cv	cv	cv	cv
Hispanic Male English Learner	CV	CV	CV	CV	cv
Hispanic Male Non-English Learner	CV	CV	CV	cv	CV
Hispanic Male English Learner with Disabilities	cv	CV	CV	cv	CV
Hispanic Male English Learner without Disabilities	cv	CV	CV	cv	CV
Hispanic Male Non-English Learner with Disabilities	cv	cv	cv	cv	cv
Hispanic Male Non-English Learner without Disabilities	cv	cv	cv	cv	cv
Caucasian	cv	cv	cv	cv	cv
Caucasian Students with Disabilities	CV	CV	cv	cv	cv
Caucasian Students with Disabilities Caucasian Students without Disabilities	CV	CV	cv	cv	cv
Caucasian English Learner	cv	CV	cv	cv	cv
Caucasian Non-English Learner	CV	CV	CV	cv	CV
Caucasian English Learner without Disabilities	CV	CV	CV	cv	CV
Caucasian Non-English Learner with Disabilities	CV	CV	CV	CV	CV
•					
Caucasian Non-English Learner without Disabilities	CV	CV	CV	CV	CV
Caucasian Female	CV	CV	CV	CV	CV



	2019-2020					
Caucasian Female with Disabilities	cv	CV	cv	cv	cv	
Caucasian Female without Disabilities	cv	cv	CV	CV	CV	
Caucasian Female English Learner	CV	cv	CV	CV	cv	
Caucasian Female Non-English Learner	CV	cv	CV	CV	cv	
Caucasian Female English Learner without Disabilities	CV	CV	cv	CV	cv	
Caucasian Female Non-English Learner with Disabilities	CV	CV	cv	CV	cv	
Caucasian Female Non-English Learner without Disabilities	CV	cv	CV	CV	cv	
Caucasian Male	CV	cv	CV	CV	cv	
Caucasian Male with Disabilities	CV	CV	cv	CV	cv	
Caucasian Male without Disabilities	CV	CV	cv	CV	cv	
Caucasian Male English Learner	CV	cv	CV	CV	cv	
Caucasian Male Non-English Learner	CV	CV	CV	CV	cv	
Caucasian Male English Learner without Disabilities	CV	CV	cv	CV	cv	
Caucasian Male Non-English Learner with Disabilities	CV	CV	cv	CV	cv	
Caucasian Male Non-English Learner without Disabilities	CV	CV	cv	CV	cv	



Van Buren School District - 1705000

			2019-2020		
	% Tested	% In Need of Support	% Close	% Ready	% Exceeds
Grade 7 Mathematics					
All	cv	cv	cv	cv	cv
Students with Disabilities	CV	CV	cv	CV	cv
Students without Disabilities	cv	cv	cv	cv	cv
English Learner	cv	cv	cv	cv	cv
Non-English Learner	cv	cv	cv	cv	cv
English Learner Students with Disabilities	cv	cv	cv	cv	cv
English Learner Students without Disabilities	CV	CV	cv	CV	cv
Non-English Learner Students with Disabilities	cv	cv	cv	cv	cv
Non-English Learner Students without Disabilities	cv	cv	cv	cv	cv
Female	cv	cv	cv	cv	cv
Female Students with Disabilities	cv	cv	cv	cv	cv
Female Students without Disabilities	CV	cv	CV	CV	cv
Female English Learner	CV	cv	CV	CV	cv
Female Non-English Learner	CV	cv	CV	CV	cv
Female English Learner with Disabilities	cv	cv	cv	cv	cv
Female English Learner without Disabilities	CV	cv	CV	CV	cv
Female Non-English Learner with Disabilities	CV	cv	CV	CV	cv
Female Non-English Learner without Disabilities	CV	cv	CV	CV	cv
Male	cv	cv	cv	cv	cv
Male Students with Disabilities	CV	cv	CV	CV	cv
Male Students without Disabilities	CV	cv	CV	CV	cv
Male English Learner	CV	cv	CV	CV	cv
Male Non-English Learner	CV	cv	CV	CV	cv
Male English Learner with Disabilities	CV	CV	CV	CV	CV
Male English Learner without Disabilities	CV	CV	CV	CV	CV
Male Non-English Learner with Disabilities	CV	CV	CV	CV	CV
Male Non-English Learner without Disabilities	CV	cv	CV	CV	cv
African-American	CV	CV	cv	CV	cv
African-American Students with Disabilities	CV	CV	cv	CV	cv
African-American Students without Disabilities	CV	CV	CV	CV	CV
African-American Non-English Learner	CV	CV	CV	CV	CV
African-American Non-English Learner with Disabilities	cv	cv	cv	cv	cv
African-American Non-English Learner without Disabilities	cv	cv	cv	cv	cv
African-American Female	CV	cv	CV	CV	cv
African-American Female with Disabilities	CV	cv	CV	CV	cv
African-American Female without Disabilities	CV	CV	cv	CV	cv
African-American Female Non-English Learner	cv	cv	CV	cv	cv
African-American Female Non-English Learner with Disabilities	cv	cv	CV	cv	cv
•					

			2019-20)20	
African-American Female Non-English Learner without Disabilities	cv	cv	cv	cv	cv
African-American Male	cv	cv	CV	cv	cv
African-American Male with Disabilities	cv	cv	CV	CV	CV
African-American Male without Disabilities	cv	cv	CV	CV	CV
African-American Male Non-English Learner	CV	CV	cv	cv	cv
African-American Male Non-English Learner with Disabilities	CV	CV	CV	cv	cv
African-American Male Non-English Learner without Disabilities	CV	CV	cv	cv	cv
Hispanic	CV	CV	cv	cv	cv
Hispanic Students with Disabilities	cv	CV	cv	cv	cv
Hispanic Students without Disabilities	cv	cv	cv	CV	cv
Hispanic English Learner	cv	cv	CV	CV	cv
Hispanic Non-English Learner	CV	CV	CV	CV	CV
Hispanic English Learner with Disabilities	cv	cv	CV	CV	cv
Hispanic English Learner without Disabilities	CV	CV	CV	CV	CV
Hispanic Non-English Learner with Disabilities	CV	CV	CV	CV	cv
Hispanic Non-English Learner without Disabilities	CV	CV	CV	CV	cv
Hispanic Female	CV	CV	CV	CV	cv
Hispanic Female with Disabilities	CV	CV	CV	CV	cv
Hispanic Female without Disabilities	CV	CV	CV	CV	cv
Hispanic Female English Learner	CV	CV	CV	CV	CV
Hispanic Female Non-English Learner	CV	CV	CV	CV	CV
Hispanic Female English Learner with Disabilities	CV	CV	CV	CV	cv
Hispanic Female English Learner without Disabilities	CV	CV	CV	CV	cv
Hispanic Female Non-English Learner with Disabilities	cv	cv	cv	cv	CV
Hispanic Female Non-English Learner without Disabilities	CV	CV	CV	CV	CV
Hispanic Male	CV	CV	CV	CV	CV
Hispanic Male with Disabilities	CV	CV	CV	CV	cv
Hispanic Male without Disabilities	cv	cv	cv	cv	CV
Hispanic Male English Learner	CV	CV	CV	CV	cv
Hispanic Male Non-English Learner	CV	CV	CV	CV	CV
Hispanic Male English Learner with Disabilities	CV	CV	CV	CV	CV
Hispanic Male English Learner without Disabilities	CV	CV	CV	cv	CV
Hispanic Male Non-English Learner with Disabilities	cv	cv	cv	cv	cv
Hispanic Male Non-English Learner without Disabilities	cv	cv	cv	cv	cv
Caucasian	CV	CV	CV	cv	cv
Caucasian Students with Disabilities	CV	CV	CV	cv	CV
Caucasian Students with Disabilities Caucasian Students without Disabilities	CV	CV	CV	cv	CV
Caucasian Students without Disabilities Caucasian English Learner	CV	CV	CV	cv	CV
Caucasian Non-English Learner	CV	CV	CV	CV	CV
Caucasian Non-English Learner without Disabilities	CV	CV	CV	CV	CV
Caucasian Non-English Learner with Disabilities	CV	CV	CV	CV	CV
Caucasian Non-English Learner with Disabilities Caucasian Non-English Learner without Disabilities	CV	cv	CV	cv	CV
•					
Caucasian Female	CV	CV	CV	CV	CV



	2019-2020					
Caucasian Female with Disabilities	cv	cv	cv	cv	cv	
Caucasian Female without Disabilities	cv	CV	cv	CV	cv	
Caucasian Female English Learner	cv	cv	CV	CV	cv	
Caucasian Female Non-English Learner	cv	cv	CV	CV	cv	
Caucasian Female English Learner without Disabilities	cv	CV	cv	CV	cv	
Caucasian Female Non-English Learner with Disabilities	cv	CV	cv	CV	cv	
Caucasian Female Non-English Learner without Disabilities	cv	cv	CV	CV	cv	
Caucasian Male	cv	cv	CV	CV	cv	
Caucasian Male with Disabilities	cv	CV	cv	CV	cv	
Caucasian Male without Disabilities	cv	CV	cv	CV	cv	
Caucasian Male English Learner	cv	CV	cv	CV	cv	
Caucasian Male Non-English Learner	cv	CV	CV	CV	cv	
Caucasian Male English Learner without Disabilities	cv	CV	cv	CV	cv	
Caucasian Male Non-English Learner with Disabilities	cv	CV	cv	CV	cv	
Caucasian Male Non-English Learner without Disabilities	cv	cv	CV	CV	cv	



Van Buren School District - 1705000

MY SCHOOL INFO SEARCH • COMPARE • INFORM
SEARCH • COMPARE • INFORM

	2019-2020						
	% Tested	% In Need of Support	% Close	% Ready	% Exceeds		
Grade 7 Science							
All	CV	CV	cv	CV	CV		
Students with Disabilities	CV	CV	cv	CV	CV		
Students without Disabilities	CV	CV	CV	CV	CV		
English Learner	CV	CV	cv	CV	CV		
Non-English Learner	CV	CV	cv	CV	CV		
English Learner Students with Disabilities	CV	CV	cv	CV	CV		
English Learner Students without Disabilities	CV	CV	CV	CV	CV		
Non-English Learner Students with Disabilities	CV	CV	cv	CV	cv		
Non-English Learner Students without Disabilities	CV	CV	CV	CV	cv		
Female	CV	CV	CV	CV	cv		
Female Students with Disabilities	CV	CV	CV	CV	CV		
Female Students without Disabilities	CV	CV	CV	CV	CV		
Female English Learner	CV	CV	CV	CV	CV		
Female Non-English Learner	CV	CV	CV	CV	CV		
Female English Learner with Disabilities	CV	CV	CV	CV	cv		
Female English Learner without Disabilities	CV	CV	CV	CV	CV		
Female Non-English Learner with Disabilities	CV	CV	CV	CV	CV		
Female Non-English Learner without Disabilities	CV	CV	CV	CV	CV		
Male	CV	CV	CV	CV	CV		
Male Students with Disabilities	CV	CV	cv	CV	cv		
Male Students without Disabilities	CV	CV	cv	CV	cv		
Male English Learner	CV	CV	cv	CV	cv		
Male Non-English Learner	CV	CV	cv	CV	CV		
Male English Learner with Disabilities	CV	CV	CV	CV	cv		
Male English Learner without Disabilities	CV	CV	CV	CV	CV		
Male Non-English Learner with Disabilities	CV	CV	CV	CV	CV		
Male Non-English Learner without Disabilities	cv	CV	cv	CV	cv		
African-American	CV	CV	CV	CV	CV		
African-American Students with Disabilities	CV	CV	CV	CV	CV		
African-American Students without Disabilities	CV	CV	CV	CV	cv		
African-American Non-English Learner	CV	CV	CV	CV	CV		
African-American Non-English Learner with Disabilities	CV	CV	CV	CV	CV		
African-American Non-English Learner without Disabilities	CV	CV	CV	CV	CV		
African-American Female	CV	CV	CV	CV	CV		
African-American Female with Disabilities	cv	CV	CV	CV	cv		
African-American Female without Disabilities	CV	CV	CV	CV	CV		
African-American Female Non-English Learner	CV	CV	CV	CV	CV		
African-American Female Non-English Learner with Disabilities	cv	CV	cv	cv	CV		
With Disabilities							

		2019-2020				
African-American Female Non-English Learner without Disabilities	cv	cv	cv	cv	cv	
African-American Male	CV	CV	CV	CV	cv	
African-American Male with Disabilities	CV	CV	CV	CV	cv	
African-American Male without Disabilities	cv	CV	CV	CV	cv	
African-American Male Non-English Learner	cv	cv	CV	cv	cv	
African-American Male Non-English Learner with Disabilities	cv	cv	cv	cv	cv	
African-American Male Non-English Learner without Disabilities	cv	CV	CV	CV	cv	
Hispanic	cv	cv	CV	cv	cv	
Hispanic Students with Disabilities	cv	cv	cv	cv	cv	
Hispanic Students without Disabilities	cv	cv	cv	cv	cv	
Hispanic English Learner	cv	CV	CV	CV	cv	
Hispanic Non-English Learner	cv	CV	CV	CV	cv	
Hispanic English Learner with Disabilities	cv	CV	CV	CV	cv	
Hispanic English Learner without Disabilities	CV	CV	CV	CV	cv	
Hispanic Non-English Learner with Disabilities	CV	CV	cv	cv	cv	
Hispanic Non-English Learner without Disabilities	CV	CV	cv	cv	CV	
Hispanic Female	CV	CV	cv	cv	CV	
Hispanic Female with Disabilities	CV	CV	cv	cv	cv	
Hispanic Female without Disabilities	CV	CV	CV	CV	cv	
Hispanic Female English Learner	CV	CV	CV	CV	CV	
Hispanic Female Non-English Learner	CV	CV	CV	CV	CV	
Hispanic Female English Learner with Disabilities	CV	CV	CV	CV	cv	
Hispanic Female English Learner without Disabilities	CV	cv	CV	CV	cv	
Hispanic Female Non-English Learner with Disabilities	CV	CV	CV	CV	CV	
Hispanic Female Non-English Learner without Disabilities	CV	CV	cv	cv	CV	
Hispanic Male	CV	CV	cv	cv	CV	
Hispanic Male with Disabilities	CV	CV	CV	CV	cv	
Hispanic Male without Disabilities	CV	CV	CV	CV	CV	
Hispanic Male English Learner	CV	CV	cv	cv	cv	
Hispanic Male Non-English Learner	CV	CV	cv	cv	CV	
Hispanic Male English Learner with Disabilities	CV	cv	CV	cv	cv	
Hispanic Male English Learner without Disabilities	CV	CV	CV	CV	CV	
Hispanic Male Non-English Learner with Disabilities	CV	CV	CV	CV	cv	
Hispanic Male Non-English Learner without Disabilities	CV	CV	CV	CV	CV	
Caucasian	CV	CV	CV	CV	CV	
Caucasian Students with Disabilities	cv	cv	CV	CV	cv	
Caucasian Students with Disabilities Caucasian Students without Disabilities	cv	cv	CV	CV	cv	
·						
·						
•						
<u> </u>						
<u> </u>						
Caucasian English Learner Caucasian Non-English Learner Caucasian English Learner without Disabilities Caucasian Non-English Learner with Disabilities Caucasian Non-English Learner without Disabilities Caucasian Female	cv cv cv cv	cv cv cv cv	cv cv cv cv	cv cv cv cv	cv cv cv cv	



	2019-2020						
Caucasian Female with Disabilities	cv	cv	cv	cv	cv		
Caucasian Female without Disabilities	CV	CV	CV	CV	CV		
Caucasian Female English Learner	cv	CV	cv	CV	CV		
Caucasian Female Non-English Learner	CV	CV	CV	CV	CV		
Caucasian Female English Learner without Disabilities	cv	CV	cv	CV	cv		
Caucasian Female Non-English Learner with Disabilities	CV	CV	CV	CV	CV		
Caucasian Female Non-English Learner without Disabilities	cv	CV	cv	CV	CV		
Caucasian Male	cv	CV	cv	CV	CV		
Caucasian Male with Disabilities	cv	CV	CV	CV	CV		
Caucasian Male without Disabilities	CV	CV	CV	CV	CV		
Caucasian Male English Learner	cv	CV	cv	CV	CV		
Caucasian Male Non-English Learner	cv	CV	cv	CV	CV		
Caucasian Male English Learner without Disabilities	cv	CV	cv	CV	cv		
Caucasian Male Non-English Learner with Disabilities	cv	CV	cv	CV	CV		
Caucasian Male Non-English Learner without Disabilities	CV	CV	CV	CV	CV		



Van Buren School District - 1705000

MY SCHOOL INFO SEARCH • COMPARE • INFORM
SEARCH • COMPARE • INFORM

	2019-2020						
	% Tested	% In Need of Support	% Close	% Ready	% Exceeds		
Grade 8 English Language Arts (ELA)							
All	cv	cv	cv	cv	cv		
Students with Disabilities	cv	cv	cv	cv	cv		
Students without Disabilities	CV	CV	CV	CV	CV		
English Learner	cv	CV	cv	CV	cv		
Non-English Learner	cv	CV	cv	CV	cv		
English Learner Students with Disabilities	cv	CV	cv	CV	cv		
English Learner Students without Disabilities	CV	CV	CV	CV	CV		
Non-English Learner Students with Disabilities	cv	cv	cv	cv	cv		
Non-English Learner Students without Disabilities	cv	cv	cv	cv	cv		
Female	cv	CV	cv	CV	cv		
Female Students with Disabilities	cv	CV	cv	CV	cv		
Female Students without Disabilities	cv	CV	CV	CV	cv		
Female English Learner	cv	cv	cv	cv	cv		
Female Non-English Learner	cv	cv	cv	cv	cv		
Female English Learner with Disabilities	cv	CV	cv	CV	cv		
Female English Learner without Disabilities	cv	cv	cv	cv	cv		
Female Non-English Learner with Disabilities	cv	cv	cv	cv	cv		
Female Non-English Learner without Disabilities	cv	CV	cv	CV	cv		
Male	cv	CV	cv	CV	cv		
Male Students with Disabilities	cv	CV	cv	CV	cv		
Male Students without Disabilities	cv	cv	cv	cv	cv		
Male English Learner	cv	CV	CV	CV	cv		
Male Non-English Learner	cv	CV	cv	CV	cv		
Male English Learner with Disabilities	cv	cv	CV	CV	cv		
Male English Learner without Disabilities	cv	CV	CV	CV	cv		
Male Non-English Learner with Disabilities	cv	CV	CV	CV	cv		
Male Non-English Learner without Disabilities	cv	cv	cv	cv	cv		
African-American	cv	CV	CV	CV	cv		
African-American Students with Disabilities	cv	cv	cv	cv	cv		
African-American Students without Disabilities	cv	CV	cv	CV	cv		
African-American Non-English Learner	cv	cv	cv	cv	cv		
African-American Non-English Learner with Disabilities	cv	CV	cv	CV	cv		
African-American Non-English Learner without Disabilities	cv	cv	CV	cv	cv		
African-American Female	cv	cv	cv	cv	cv		
African-American Female with Disabilities	cv	cv	cv	cv	cv		
African-American Female without Disabilities	cv	cv	CV	cv	cv		
African-American Female Non-English Learner	cv	cv	cv	cv	CV		
African-American Female Non-English Learner with Disabilities	cv	cv	cv	cv	cv		

		2019-2020			
African-American Female Non-English Learner without Disabilities	cv	cv	cv	cv	cv
African-American Male	cv	cv	CV	cv	cv
African-American Male with Disabilities	cv	cv	CV	CV	CV
African-American Male without Disabilities	cv	cv	cv	cv	cv
African-American Male Non-English Learner	cv	CV	CV	cv	cv
African-American Male Non-English Learner with Disabilities	cv	CV	CV	CV	cv
African-American Male Non-English Learner without Disabilities	cv	CV	CV	cv	cv
Hispanic	cv	CV	CV	CV	cv
Hispanic Students with Disabilities	cv	CV	CV	CV	cv
Hispanic Students without Disabilities	cv	CV	CV	CV	cv
Hispanic English Learner	cv	CV	CV	cv	cv
Hispanic Non-English Learner	cv	CV	CV	cv	cv
Hispanic English Learner with Disabilities	cv	CV	CV	cv	cv
Hispanic English Learner without Disabilities	cv	CV	CV	cv	cv
Hispanic Non-English Learner with Disabilities	cv	cv	cv	cv	cv
Hispanic Non-English Learner without Disabilities	cv	cv	cv	cv	cv
Hispanic Female	cv	cv	cv	cv	cv
Hispanic Female with Disabilities	cv	cv	cv	cv	cv
Hispanic Female without Disabilities	cv	CV	CV	CV	cv
Hispanic Female English Learner	cv	CV	CV	CV	cv
Hispanic Female Non-English Learner	cv	CV	CV	CV	cv
Hispanic Female English Learner with Disabilities	cv	CV	CV	CV	cv
Hispanic Female English Learner without Disabilities	cv	CV	CV	CV	cv
Hispanic Female Non-English Learner with Disabilities	cv	CV	CV	CV	cv
Hispanic Female Non-English Learner without Disabilities	cv	cv	cv	cv	cv
Hispanic Male	cv	cv	cv	cv	cv
Hispanic Male with Disabilities	cv	CV	CV	CV	cv
Hispanic Male without Disabilities	cv	CV	CV	CV	cv
Hispanic Male English Learner	cv	CV	CV	CV	cv
Hispanic Male Non-English Learner	cv	CV	CV	CV	cv
Hispanic Male English Learner with Disabilities	cv	CV	CV	CV	cv
Hispanic Male English Learner without Disabilities	cv	CV	CV	CV	cv
Hispanic Male Non-English Learner with Disabilities	cv	CV	CV	CV	cv
Hispanic Male Non-English Learner without Disabilities	cv	CV	CV	CV	cv
Caucasian	cv	CV	CV	CV	cv
Caucasian Students with Disabilities	cv	CV	CV	CV	cv
Caucasian Students without Disabilities	cv	cv	CV	CV	cv
Caucasian English Learner	cv	CV	CV	CV	cv
Caucasian Non-English Learner	cv	CV	CV	CV	cv
Caucasian English Learner without Disabilities	cv	CV	CV	CV	cv
Caucasian Non-English Learner with Disabilities	cv	CV	CV	CV	cv
Caucasian Non-English Learner without Disabilities	CV	CV	CV	cv	cv
Caucasian Female	cv	cv	cv	cv	CV



	2019-2020						
Caucasian Female with Disabilities	CV	cv	cv	cv	CV		
Caucasian Female without Disabilities	cv	cv	CV	cv	cv		
Caucasian Female English Learner	cv	cv	cv	cv	cv		
Caucasian Female Non-English Learner	cv	cv	cv	cv	cv		
Caucasian Female English Learner without Disabilities	cv	cv	cv	cv	cv		
Caucasian Female Non-English Learner with Disabilities	cv	CV	CV	CV	CV		
Caucasian Female Non-English Learner without Disabilities	cv	CV	CV	CV	CV		
Caucasian Male	cv	cv	cv	cv	cv		
Caucasian Male with Disabilities	CV	CV	CV	CV	cv		
Caucasian Male without Disabilities	cv	CV	CV	CV	CV		
Caucasian Male English Learner	cv	cv	cv	cv	cv		
Caucasian Male Non-English Learner	cv	cv	cv	cv	cv		
Caucasian Male English Learner without Disabilities	CV	cv	cv	CV	cv		
Caucasian Male Non-English Learner with Disabilities	cv	cv	cv	cv	cv		
Caucasian Male Non-English Learner without Disabilities	CV	cv	CV	CV	CV		



Van Buren School District - 1705000

			2019-2020		
	% Tested	% In Need of Support	% Close	% Ready	% Exceeds
Grade 8 Mathematics					
All	cv	CV	cv	cv	cv
Students with Disabilities	CV	CV	CV	CV	cv
Students without Disabilities	cv	CV	CV	CV	cv
English Learner	CV	CV	CV	CV	cv
Non-English Learner	CV	CV	CV	CV	CV
English Learner Students with Disabilities	CV	CV	CV	CV	cv
English Learner Students without Disabilities	CV	CV	CV	CV	CV
Non-English Learner Students with Disabilities	cv	CV	cv	CV	cv
Non-English Learner Students without Disabilities	cv	CV	cv	CV	cv
Female	cv	CV	cv	CV	cv
Female Students with Disabilities	CV	CV	CV	cv	cv
Female Students without Disabilities	cv	CV	cv	cv	cv
Female English Learner	cv	CV	cv	cv	cv
Female Non-English Learner	cv	CV	cv	CV	cv
Female English Learner with Disabilities	cv	CV	cv	CV	cv
Female English Learner without Disabilities	cv	CV	cv	cv	cv
Female Non-English Learner with Disabilities	cv	CV	cv	cv	cv
Female Non-English Learner without Disabilities	cv	CV	cv	CV	cv
Male	cv	CV	cv	CV	cv
Male Students with Disabilities	cv	CV	cv	CV	cv
Male Students without Disabilities	cv	CV	cv	cv	cv
Male English Learner	cv	CV	cv	CV	cv
Male Non-English Learner	cv	CV	cv	cv	cv
Male English Learner with Disabilities	cv	CV	cv	CV	cv
Male English Learner without Disabilities	cv	CV	cv	CV	cv
Male Non-English Learner with Disabilities	cv	CV	cv	CV	cv
Male Non-English Learner without Disabilities	cv	CV	cv	cv	cv
African-American	cv	CV	cv	CV	cv
African-American Students with Disabilities	cv	CV	cv	cv	cv
African-American Students without Disabilities	CV	CV	CV	cv	cv
African-American Non-English Learner	CV	CV	CV	cv	cv
African-American Non-English Learner with Disabilities	CV	CV	CV	cv	cv
African-American Non-English Learner without Disabilities	CV	CV	CV	cv	cv
African-American Female	cv	CV	cv	cv	cv
African-American Female with Disabilities	CV	CV	CV	cv	cv
African-American Female without Disabilities	cv	CV	CV	CV	cv
African-American Female Non-English Learner	CV	CV	CV	cv	cv
African-American Female Non-English Learner with Disabilities	cv	CV	cv	cv	cv

African-American Female Non-English Learner without Disabilities	CV	cv	cv	cv	cv
African-American Male	CV	cv	CV	cv	cv
African-American Male with Disabilities	CV	cv	CV	cv	cv
African-American Male without Disabilities	cv	cv	CV	cv	cv
African-American Male Non-English Learner	cv	cv	CV	cv	cv
African-American Male Non-English Learner with Disabilities	cv	cv	cv	cv	cv
African-American Male Non-English Learner without Disabilities	cv	cv	CV	cv	cv
Hispanic	cv	cv	CV	cv	cv
Hispanic Students with Disabilities	cv	cv	cv	cv	cv
Hispanic Students without Disabilities	cv	cv	cv	cv	cv
Hispanic English Learner	cv	cv	CV	cv	cv
Hispanic Non-English Learner	cv	cv	CV	cv	cv
Hispanic English Learner with Disabilities	cv	cv	CV	cv	cv
Hispanic English Learner without Disabilities	CV	cv	CV	cv	cv
Hispanic Non-English Learner with Disabilities	CV	CV	CV	CV	cv
Hispanic Non-English Learner without Disabilities	CV	CV	CV	CV	cv
Hispanic Female	CV	CV	CV	CV	cv
Hispanic Female with Disabilities	CV	CV	CV	CV	cv
Hispanic Female without Disabilities	CV	CV	CV	CV	cv
Hispanic Female English Learner	CV	CV	CV	cv	CV
Hispanic Female Non-English Learner	CV	CV	CV	cv	CV
Hispanic Female English Learner with Disabilities	CV	CV	CV	CV	cv
Hispanic Female English Learner without Disabilities	CV	CV	CV	cv	cv
Hispanic Female Non-English Learner with Disabilities	cv	cv	cv	cv	CV
Hispanic Female Non-English Learner without Disabilities	CV	CV	CV	cv	CV
Hispanic Male	CV	CV	CV	cv	CV
Hispanic Male with Disabilities	CV	CV	CV	cv	cv
Hispanic Male without Disabilities	cv	cv	cv	cv	CV
Hispanic Male English Learner	CV	CV	CV	CV	cv
Hispanic Male Non-English Learner	CV	CV	CV	cv	CV
Hispanic Male English Learner with Disabilities	CV	CV	CV	cv	CV
Hispanic Male English Learner without Disabilities	CV	CV	CV	cv	CV
Hispanic Male Non-English Learner with Disabilities	cv	cv	cv	cv	cv
Hispanic Male Non-English Learner without Disabilities	CV	CV	CV	cv	CV
Caucasian	cv	cv	cv	cv	cv
Caucasian Students with Disabilities	cv	cv	CV	cv	cv
Caucasian Students with Disabilities Caucasian Students without Disabilities	cv	cv	CV	cv	cv
Caucasian English Learner	cv	cv	cv	cv	cv
Caucasian Non-English Learner	cv	cv	CV	cv	cv
Caucasian English Learner without Disabilities	CV	CV	CV	cv	cv
Caucasian Non-English Learner with Disabilities	cv	cv	CV	cv	cv
Caucasian Non-English Learner without Disabilities	CV	CV	CV	cv	cv
<u>.</u>					
Caucasian Female	cv	cv	cv	cv	cv



	2019-2020						
Caucasian Female with Disabilities	cv	cv	cv	cv	cv		
Caucasian Female without Disabilities	cv	cv	CV	CV	cv		
Caucasian Female English Learner	CV	cv	CV	CV	CV		
Caucasian Female Non-English Learner	CV	CV	cv	cv	cv		
Caucasian Female English Learner without Disabilities	cv	CV	cv	cv	cv		
Caucasian Female Non-English Learner with Disabilities	cv	cv	CV	CV	cv		
Caucasian Female Non-English Learner without Disabilities	cv	cv	CV	CV	cv		
Caucasian Male	cv	cv	CV	CV	cv		
Caucasian Male with Disabilities	cv	cv	CV	CV	CV		
Caucasian Male without Disabilities	cv	cv	CV	CV	cv		
Caucasian Male English Learner	cv	cv	CV	CV	cv		
Caucasian Male Non-English Learner	cv	CV	cv	cv	cv		
Caucasian Male English Learner without Disabilities	cv	CV	cv	cv	cv		
Caucasian Male Non-English Learner with Disabilities	cv	cv	CV	CV	cv		
Caucasian Male Non-English Learner without Disabilities	cv	cv	cv	cv	cv		



Van Buren School District - 1705000

	2019-2020					
	% Tested	% In Need of Support	% Close	% Ready	% Exceeds	
Grade 8 Science						
All	CV	CV	CV	CV	cv	
Students with Disabilities	CV	CV	CV	CV	CV	
Students without Disabilities	CV	cv	CV	CV	CV	
English Learner	CV	CV	CV	CV	cv	
Non-English Learner	CV	CV	CV	CV	CV	
English Learner Students with Disabilities	CV	CV	CV	CV	CV	
English Learner Students without Disabilities	CV	CV	CV	CV	CV	
Non-English Learner Students with Disabilities	CV	CV	cv	CV	CV	
Non-English Learner Students without Disabilities	CV	CV	cv	CV	CV	
Female	CV	CV	cv	CV	CV	
Female Students with Disabilities	CV	CV	cv	CV	CV	
Female Students without Disabilities	CV	CV	cv	CV	CV	
Female English Learner	CV	CV	cv	CV	CV	
Female Non-English Learner	CV	CV	cv	CV	cv	
Female English Learner with Disabilities	CV	CV	cv	CV	cv	
Female English Learner without Disabilities	CV	CV	cv	CV	CV	
Female Non-English Learner with Disabilities	cv	cv	cv	CV	CV	
Female Non-English Learner without Disabilities	CV	CV	cv	CV	CV	
Male	CV	CV	cv	CV	CV	
Male Students with Disabilities	CV	CV	cv	CV	CV	
Male Students without Disabilities	cv	cv	cv	CV	CV	
Male English Learner	CV	CV	cv	CV	CV	
Male Non-English Learner	CV	CV	cv	CV	CV	
Male English Learner with Disabilities	CV	cv	cv	CV	CV	
Male English Learner without Disabilities	CV	CV	cv	CV	CV	
Male Non-English Learner with Disabilities	CV	CV	cv	CV	CV	
Male Non-English Learner without Disabilities	CV	CV	cv	CV	CV	
African-American	CV	CV	cv	CV	CV	
African-American Students with Disabilities	CV	CV	cv	CV	CV	
African-American Students without Disabilities	CV	CV	cv	CV	CV	
African-American Non-English Learner	cv	cv	CV	CV	cv	
African-American Non-English Learner with Disabilities	cv	cv	cv	CV	cv	
African-American Non-English Learner without Disabilities	cv	cv	CV	CV	cv	
African-American Female	cv	cv	CV	CV	cv	
African-American Female with Disabilities	cv	cv	CV	CV	cv	
African-American Female without Disabilities	cv	cv	CV	CV	cv	
African-American Female Non-English Learner	cv	cv	CV	CV	cv	
African-American Female Non-English Learner with Disabilities	cv	cv	cv	cv	CV	

		2019-2020			
African-American Female Non-English Learner without Disabilities	cv	cv	cv	cv	cv
African-American Male	CV	CV	CV	cv	cv
African-American Male with Disabilities	CV	CV	cv	cv	cv
African-American Male without Disabilities	CV	CV	CV	cv	cv
African-American Male Non-English Learner	CV	CV	CV	cv	cv
African-American Male Non-English Learner with Disabilities	cv	CV	CV	CV	cv
African-American Male Non-English Learner without Disabilities	CV	CV	CV	cv	cv
Hispanic	CV	CV	CV	cv	cv
Hispanic Students with Disabilities	CV	CV	CV	cv	cv
Hispanic Students without Disabilities	cv	CV	CV	CV	cv
Hispanic English Learner	CV	CV	cv	cv	cv
Hispanic Non-English Learner	CV	CV	cv	CV	cv
Hispanic English Learner with Disabilities	CV	CV	CV	cv	cv
Hispanic English Learner without Disabilities	CV	CV	cv	CV	cv
Hispanic Non-English Learner with Disabilities	CV	CV	CV	CV	cv
Hispanic Non-English Learner without Disabilities	CV	CV	CV	CV	cv
Hispanic Female	CV	CV	CV	CV	cv
Hispanic Female with Disabilities	CV	CV	CV	CV	cv
Hispanic Female without Disabilities	CV	CV	CV	CV	CV
Hispanic Female English Learner	cv	cv	cv	cv	CV
Hispanic Female Non-English Learner	cv	cv	cv	cv	CV
Hispanic Female English Learner with Disabilities	cv	cv	cv	cv	cv
Hispanic Female English Learner without Disabilities	cv	cv	cv	CV	cv
Hispanic Female Non-English Learner with Disabilities	cv	cv	cv	cv	CV
Hispanic Female Non-English Learner without Disabilities	cv	cv	cv	cv	CV
Hispanic Male	cv	cv	cv	cv	cv
Hispanic Male with Disabilities	cv	cv	cv	cv	cv
Hispanic Male with Disabilities	cv	CV	CV	CV	CV
Hispanic Male English Learner	CV	cv	CV	CV	cv
Hispanic Male Non-English Learner	cv	cv	cv	cv	cv
Hispanic Male English Learner with Disabilities	cv	cv	cv	cv	cv
Hispanic Male English Learner with Disabilities	CV	CV	CV	CV	CV
Hispanic Male Non-English Learner with Disabilities	CV	cv	CV	CV	cv
Hispanic Male Non-English Learner without Disabilities	cv	CV	CV	CV	CV
Caucasian	CV	CV	CV	cv	CV
Caucasian Students with Disabilities	CV	CV	CV	CV	CV
Caucasian Students with Disabilities Caucasian Students without Disabilities	CV	CV	CV	CV	CV
Caucasian English Learner	CV	CV	CV	CV	CV
	CV	CV	CV	CV	CV
Caucasian Non-English Learner	CV	CV	CV	CV	CV
Caucasian English Learner without Disabilities	CV	CV	CV	CV	CV
Caucasian Non-English Learner with Disabilities					
Caucasian Non-English Learner without Disabilities	CV	CV	CV	CV	CV
Caucasian Female	CV	CV	CV	cv	CV



	2019-2020				
Caucasian Female with Disabilities	CV	cv	cv	cv	cv
Caucasian Female without Disabilities	cv	cv	CV	cv	cv
Caucasian Female English Learner	CV	CV	cv	CV	cv
Caucasian Female Non-English Learner	CV	cv	CV	CV	cv
Caucasian Female English Learner without Disabilities	CV	CV	cv	CV	cv
Caucasian Female Non-English Learner with Disabilities	cv	cv	CV	cv	cv
Caucasian Female Non-English Learner without Disabilities	CV	CV	cv	CV	cv
Caucasian Male	CV	CV	cv	CV	cv
Caucasian Male with Disabilities	CV	cv	cv	CV	cv
Caucasian Male without Disabilities	cv	cv	CV	cv	cv
Caucasian Male English Learner	cv	cv	CV	cv	cv
Caucasian Male Non-English Learner	CV	CV	cv	CV	cv
Caucasian Male English Learner without Disabilities	CV	CV	cv	CV	cv
Caucasian Male Non-English Learner with Disabilities	CV	CV	cv	cv	cv
Caucasian Male Non-English Learner without Disabilities	cv	cv	cv	cv	cv

Central Elementary School - 1705025



Van Buren School District - 1705000

MODULE: Crosstab - ACT Aspire

			2019-2020		
	% Tested	% In Need of Support	% Close	% Ready	% Exceeds
All Grades English Language Arts (ELA)					
All	cv	CV	CV	CV	CV
Students with Disabilities	cv	CV	CV	CV	CV
Students without Disabilities	cv	CV	CV	CV	CV
English Learner	cv	cv	CV	CV	CV
Non-English Learner	cv	cv	CV	cv	CV
English Learner Students with Disabilities	cv	cv	CV	cv	CV
English Learner Students without Disabilities	cv	cv	CV	CV	CV
Non-English Learner Students with Disabilities	cv	cv	CV	CV	CV
Non-English Learner Students without Disabilities	cv	cv	CV	cv	CV
Female	cv	cv	CV	CV	CV
Female Students with Disabilities	cv	cv	CV	CV	CV
Female Students without Disabilities	cv	cv	CV	CV	cv
Female English Learner	cv	cv	CV	CV	cv
Female Non-English Learner	cv	cv	CV	CV	CV
Female English Learner with Disabilities	cv	cv	CV	cv	CV
Female English Learner without Disabilities	cv	cv	CV	CV	CV
Female Non-English Learner with Disabilities	cv	cv	CV	CV	cv
Female Non-English Learner without Disabilities	cv	cv	CV	CV	CV
Male	cv	cv	CV	CV	cv
Male Students with Disabilities	CV	CV	cv	CV	CV
Male Students without Disabilities	cv	cv	CV	CV	CV
Male English Learner	cv	cv	CV	CV	cv
Male Non-English Learner	cv	cv	CV	CV	CV
Male English Learner with Disabilities	CV	CV	cv	CV	CV
Male English Learner without Disabilities	CV	CV	cv	CV	CV
Male Non-English Learner with Disabilities	cv	cv	CV	CV	CV
Male Non-English Learner without Disabilities	cv	cv	CV	CV	CV
African-American	CV	CV	cv	CV	CV
African-American Students with Disabilities	cv	cv	CV	CV	CV
African-American Students without Disabilities	cv	cv	CV	CV	CV
African-American Non-English Learner	cv	cv	CV	CV	CV
African-American Non-English Learner with Disabilities	CV	CV	cv	CV	CV
African-American Non-English Learner without Disabilities	CV	CV	cv	CV	CV
African-American Female	CV	CV	cv	CV	CV
African-American Female with Disabilities	cv	cv	CV	CV	CV
African-American Female without Disabilities	cv	cv	cv	CV	cv
African-American Female Non-English Learner	cv	cv	cv	CV	cv
African-American Female Non-English Learner with Disabilities	cv	cv	cv	cv	cv

	, 2019-2020				
African-American Female Non-English Learner without Disabilities	CV	cv	cv	cv	cv
African-American Male	cv	cv	cv	cv	CV
African-American Male with Disabilities	CV	CV	CV	CV	CV
African-American Male without Disabilities	CV	CV	CV	CV	CV
African-American Male Non-English Learner	CV	CV	CV	CV	CV
African-American Male Non-English Learner with Disabilities	CV	CV	CV	CV	CV
African-American Male Non-English Learner without Disabilities	CV	CV	CV	CV	CV
Hispanic	cv	cv	cv	cv	CV
Hispanic Students with Disabilities	cv	cv	cv	cv	cv
Hispanic Students without Disabilities	cv	cv	cv	cv	cv
Hispanic English Learner	cv	cv	cv	cv	cv
Hispanic Non-English Learner	CV	CV	CV	CV	CV
Hispanic English Learner with Disabilities	CV	CV	cv	CV	CV
Hispanic English Learner with Disabilities Hispanic English Learner without Disabilities	CV	CV	CV	CV	CV
Hispanic Non-English Learner with Disabilities	CV	CV	CV	CV	CV
, ,	CV	CV	CV	CV	CV
Hispanic Non-English Learner without Disabilities					
Hispanic Female	CV	CV	CV	CV	CV
Hispanic Female with Disabilities	CV	CV	CV	CV	CV
Hispanic Female without Disabilities	CV	CV	CV	CV	CV
Hispanic Female English Learner	CV	CV	CV	CV	CV
Hispanic Female Non-English Learner	CV	CV	CV	CV	cv
Hispanic Female English Learner with Disabilities	CV	CV	CV	CV	cv
Hispanic Female English Learner without Disabilities	CV	CV	CV	CV	cv
Hispanic Female Non-English Learner with Disabilities	CV	CV	CV	CV	CV
Hispanic Female Non-English Learner without Disabilities	cv	CV	CV	CV	CV
Hispanic Male	cv	CV	CV	CV	CV
Hispanic Male with Disabilities	CV	CV	CV	CV	CV
Hispanic Male without Disabilities	CV	CV	CV	CV	CV
Hispanic Male English Learner	CV	CV	CV	CV	cv
Hispanic Male Non-English Learner	CV	CV	CV	CV	cv
Hispanic Male English Learner with Disabilities	cv	CV	CV	CV	CV
Hispanic Male English Learner without Disabilities	CV	CV	CV	CV	CV
Hispanic Male Non-English Learner with Disabilities	CV	CV	cv	CV	CV
Hispanic Male Non-English Learner without Disabilities	CV	CV	cv	CV	CV
Caucasian	CV	CV	cv	CV	cv
Caucasian Students with Disabilities	cv	cv	cv	cv	cv
Caucasian Students without Disabilities	cv	cv	CV	cv	cv
Caucasian English Learner	cv	cv	CV	cv	cv
Caucasian Non-English Learner	CV	CV	cv	CV	cv
Caucasian English Learner without Disabilities	cv	cv	cv	cv	CV
Caucasian Non-English Learner with Disabilities	cv	cv	cv	cv	CV
Caucasian Non-English Learner without Disabilities	cv	CV	CV	cv	cv
• • • • • • • • • • • • • • • • • • • •	CV	CV	CV	CV	CV



			2019-20		
Caucasian Female with Disabilities	CV	cv	cv	cv	cv
Caucasian Female without Disabilities	cv	CV	cv	CV	cv
Caucasian Female English Learner	CV	cv	CV	CV	cv
Caucasian Female Non-English Learner	CV	cv	CV	CV	cv
Caucasian Female English Learner without Disabilities	cv	CV	cv	CV	cv
Caucasian Female Non-English Learner with Disabilities	cv	CV	cv	CV	cv
Caucasian Female Non-English Learner without Disabilities	CV	cv	CV	CV	cv
Caucasian Male	CV	cv	CV	CV	cv
Caucasian Male with Disabilities	cv	CV	cv	CV	cv
Caucasian Male without Disabilities	cv	CV	cv	CV	cv
Caucasian Male English Learner	cv	CV	cv	CV	cv
Caucasian Male Non-English Learner	CV	CV	cv	CV	cv
Caucasian Male English Learner without Disabilities	cv	CV	cv	CV	cv
Caucasian Male Non-English Learner with Disabilities	cv	CV	cv	CV	cv
Caucasian Male Non-English Learner without Disabilities	cv	cv	CV	cv	cv

Central Elementary School - 1705025



Van Buren School District - 1705000

MODULE: Crosstab - ACT Aspire

MY SCHOOL INFO SEARCH • COMPARE • INFORM
SEARCH • COMPARE • INFORM

	2019-2020				
	% Tested	% In Need of Support	% Close	% Ready	% Exceeds
All Grades Mathematics					
All	cv	CV	cv	cv	CV
Students with Disabilities	cv	cv	CV	cv	cv
Students without Disabilities	CV	CV	cv	CV	cv
English Learner	cv	cv	cv	cv	CV
Non-English Learner	CV	CV	cv	CV	cv
English Learner Students with Disabilities	cv	cv	CV	cv	cv
English Learner Students without Disabilities	cv	cv	CV	cv	cv
Non-English Learner Students with Disabilities	cv	CV	cv	cv	CV
Non-English Learner Students without Disabilities	CV	CV	cv	CV	cv
Female	cv	cv	CV	cv	CV
Female Students with Disabilities	cv	cv	CV	cv	CV
Female Students without Disabilities	cv	cv	CV	cv	CV
Female English Learner	cv	cv	CV	cv	cv
Female Non-English Learner	cv	cv	CV	cv	cv
Female English Learner with Disabilities	cv	cv	CV	cv	CV
Female English Learner without Disabilities	cv	cv	CV	cv	CV
Female Non-English Learner with Disabilities	cv	cv	CV	cv	CV
Female Non-English Learner without Disabilities	cv	cv	CV	cv	CV
Male	cv	cv	CV	cv	cv
Male Students with Disabilities	cv	cv	CV	cv	cv
Male Students without Disabilities	cv	cv	CV	cv	CV
Male English Learner	cv	CV	CV	cv	cv
Male Non-English Learner	cv	CV	CV	cv	cv
Male English Learner with Disabilities	cv	cv	CV	cv	cv
Male English Learner without Disabilities	cv	cv	CV	cv	cv
Male Non-English Learner with Disabilities	cv	CV	CV	cv	cv
Male Non-English Learner without Disabilities	cv	CV	cv	CV	CV
African-American	cv	CV	CV	cv	cv
African-American Students with Disabilities	cv	CV	CV	cv	cv
African-American Students without Disabilities	cv	CV	CV	cv	cv
African-American Non-English Learner	cv	cv	cv	CV	CV
African-American Non-English Learner with Disabilities	cv	cv	cv	CV	CV
African-American Non-English Learner without Disabilities	cv	cv	cv	CV	CV
African-American Female	cv	cv	cv	CV	CV
African-American Female with Disabilities	cv	cv	cv	CV	CV
African-American Female without Disabilities	cv	cv	cv	CV	CV
African-American Female Non-English Learner	cv	cv	cv	CV	CV
African-American Female Non-English Learner with Disabilities	CV	CV	cv	cv	CV

African-American Female Non-English Learner without Disabilities African-American Male African-American Male with Disabilities African-American Male without Disabilities African-American Male Non-English Learner African-American Male Non-English Learner with Disabilities African-American Male Non-English Learner without Disabilities Hispanic Hispanic Students with Disabilities Hispanic Students without Disabilities Hispanic English Learner Hispanic Non-English Learner Hispanic English Learner with Disabilities			2019-2020		
African-American Male with Disabilities African-American Male without Disabilities African-American Male Non-English Learner African-American Male Non-English Learner with Disabilities African-American Male Non-English Learner without Disabilities Hispanic Hispanic Students with Disabilities Hispanic Students without Disabilities Hispanic English Learner Hispanic Non-English Learner Hispanic English Learner with Disabilities	cv	cv	cv	cv	cv
African-American Male without Disabilities African-American Male Non-English Learner African-American Male Non-English Learner with Disabilities African-American Male Non-English Learner without Disabilities Hispanic Hispanic Students with Disabilities Hispanic Students without Disabilities Hispanic English Learner Hispanic Non-English Learner Hispanic English Learner with Disabilities	cv	CV	CV	CV	cv
African-American Male Non-English Learner African-American Male Non-English Learner with Disabilities African-American Male Non-English Learner without Disabilities Hispanic Hispanic Students with Disabilities Hispanic Students without Disabilities Hispanic English Learner Hispanic Non-English Learner Hispanic English Learner with Disabilities	cv	CV	CV	CV	CV
African-American Male Non-English Learner with Disabilities African-American Male Non-English Learner without Disabilities Hispanic Hispanic Students with Disabilities Hispanic Students without Disabilities Hispanic English Learner Hispanic Non-English Learner Hispanic English Learner with Disabilities	cv	CV	CV	CV	cv
African-American Male Non-English Learner without Disabilities Hispanic Hispanic Students with Disabilities Hispanic Students without Disabilities Hispanic English Learner Hispanic Non-English Learner Hispanic English Learner with Disabilities	cv	CV	CV	CV	cv
Hispanic Hispanic Students with Disabilities Hispanic Students without Disabilities Hispanic English Learner Hispanic Non-English Learner Hispanic English Learner with Disabilities	cv	CV	CV	CV	cv
Hispanic Students with Disabilities Hispanic Students without Disabilities Hispanic English Learner Hispanic Non-English Learner Hispanic English Learner with Disabilities	cv	CV	CV	CV	cv
Hispanic Students without Disabilities Hispanic English Learner Hispanic Non-English Learner Hispanic English Learner with Disabilities	cv	CV	CV	CV	cv
Hispanic English Learner Hispanic Non-English Learner Hispanic English Learner with Disabilities	cv	CV	CV	CV	cv
Hispanic Non-English Learner Hispanic English Learner with Disabilities	cv	CV	CV	CV	cv
Hispanic English Learner with Disabilities	cv	CV	CV	CV	cv
· •	cv	CV	CV	CV	cv
	cv	CV	CV	CV	cv
Hispanic English Learner without Disabilities	cv	CV	CV	CV	cv
Hispanic Non-English Learner with Disabilities	CV	CV	CV	CV	CV
Hispanic Non-English Learner without Disabilities	CV	CV	CV	cv	CV
Hispanic Female	CV	CV	CV	cv	CV
Hispanic Female with Disabilities	CV	CV	CV	cv	CV
Hispanic Female without Disabilities	CV	CV	CV	CV	CV
Hispanic Female English Learner	CV	CV	CV	CV	CV
Hispanic Female Non-English Learner	CV	CV	CV	CV	CV
Hispanic Female English Learner with Disabilities	CV	CV	CV	CV	CV
Hispanic Female English Learner without Disabilities	CV	CV	CV	CV	CV
Hispanic Female Non-English Learner with Disabilities	cv	CV	cv	cv	cv
Hispanic Female Non-English Learner without Disabilities	CV	CV	CV	CV	CV
Hispanic Male	CV	CV	CV	CV	CV
Hispanic Male with Disabilities	CV	CV	CV	CV	CV
Hispanic Male without Disabilities	cv	CV	cv	cv	cv
Hispanic Male English Learner	CV	CV	CV	CV	CV
Hispanic Male Non-English Learner	CV	CV	CV	CV	CV
Hispanic Male English Learner with Disabilities	CV	CV	CV	CV	CV
Hispanic Male English Learner without Disabilities	CV	CV	CV	CV	CV
Hispanic Male Non-English Learner with Disabilities	cv	cv	cv	cv	cv
Hispanic Male Non-English Learner without Disabilities	cv	CV	CV	CV	CV
Caucasian	CV	CV	CV	CV	CV
Caucasian Students with Disabilities	cv	CV	CV	CV	CV
Caucasian Students with Disabilities	cv	CV	CV	CV	CV
Caucasian English Learner	cv	cv	cv	cv	cv
Caucasian Non-English Learner	cv	CV	CV	CV	CV
Caucasian English Learner without Disabilities	cv	cv	CV	CV	CV
Caucasian Non-English Learner with Disabilities	cv	CV	CV	CV	CV
Caucasian Non-English Learner without Disabilities	cv				
Caucasian Female		CV	CV	CV	CV



	2019-2020					
Caucasian Female with Disabilities	cv	CV	cv	cv	cv	
Caucasian Female without Disabilities	cv	CV	cv	CV	cv	
Caucasian Female English Learner	CV	cv	CV	CV	cv	
Caucasian Female Non-English Learner	CV	cv	CV	CV	cv	
Caucasian Female English Learner without Disabilities	cv	CV	cv	CV	cv	
Caucasian Female Non-English Learner with Disabilities	cv	CV	cv	CV	cv	
Caucasian Female Non-English Learner without Disabilities	CV	cv	CV	CV	cv	
Caucasian Male	CV	cv	CV	CV	cv	
Caucasian Male with Disabilities	cv	CV	CV	CV	cv	
Caucasian Male without Disabilities	cv	CV	cv	CV	cv	
Caucasian Male English Learner	CV	cv	CV	CV	cv	
Caucasian Male Non-English Learner	cv	CV	CV	CV	cv	
Caucasian Male English Learner without Disabilities	cv	CV	cv	CV	cv	
Caucasian Male Non-English Learner with Disabilities	cv	CV	cv	CV	cv	
Caucasian Male Non-English Learner without Disabilities	CV	cv	CV	CV	cv	

Central Elementary School - 1705025



Van Buren School District - 1705000

MODULE: Crosstab - ACT Aspire

	2019-2020				
	% Tested	% In Need of Support	% Close	% Ready	% Exceeds
All Grades Science					
All	cv	CV	cv	CV	CV
Students with Disabilities	CV	CV	CV	CV	CV
Students without Disabilities	cv	CV	CV	CV	CV
English Learner	CV	CV	CV	CV	CV
Non-English Learner	CV	CV	CV	CV	CV
English Learner Students with Disabilities	cv	CV	CV	CV	CV
English Learner Students without Disabilities	cv	CV	cv	CV	CV
Non-English Learner Students with Disabilities	cv	CV	CV	CV	CV
Non-English Learner Students without Disabilities	cv	CV	CV	CV	CV
Female	cv	CV	cv	CV	CV
Female Students with Disabilities	cv	CV	CV	CV	CV
Female Students without Disabilities	CV	CV	CV	CV	CV
Female English Learner	cv	CV	CV	CV	CV
Female Non-English Learner	cv	CV	CV	CV	CV
Female English Learner with Disabilities	cv	CV	CV	CV	CV
Female English Learner without Disabilities	CV	CV	CV	CV	CV
Female Non-English Learner with Disabilities	cv	CV	CV	CV	CV
Female Non-English Learner without Disabilities	CV	CV	CV	CV	CV
Male	cv	CV	cv	CV	CV
Male Students with Disabilities	CV	CV	CV	CV	CV
Male Students without Disabilities	CV	CV	CV	CV	CV
Male English Learner	cv	CV	CV	CV	CV
Male Non-English Learner	cv	CV	CV	CV	CV
Male English Learner with Disabilities	CV	CV	CV	CV	CV
Male English Learner without Disabilities	cv	CV	CV	CV	CV
Male Non-English Learner with Disabilities	cv	CV	cv	CV	CV
Male Non-English Learner without Disabilities	cv	CV	CV	CV	CV
African-American	cv	CV	CV	CV	CV
African-American Students with Disabilities	cv	CV	cv	CV	CV
African-American Students without Disabilities	cv	CV	cv	CV	CV
African-American Non-English Learner	cv	CV	CV	CV	CV
African-American Non-English Learner with Disabilities	CV	CV	CV	CV	CV
African-American Non-English Learner without Disabilities	cv	CV	CV	CV	CV
African-American Female	cv	CV	cv	CV	CV
African-American Female with Disabilities	cv	CV	cv	CV	CV
African-American Female without Disabilities	CV	CV	CV	CV	CV
African-American Female Non-English Learner	CV	CV	CV	CV	CV
African-American Female Non-English Learner with Disabilities	CV	cv	CV	cv	cv

	2019-2020				
African-American Female Non-English Learner without Disabilities	cv	cv	cv	cv	cv
African-American Male	cv	CV	CV	cv	cv
African-American Male with Disabilities	CV	CV	CV	CV	cv
African-American Male without Disabilities	CV	cv	CV	cv	cv
African-American Male Non-English Learner	CV	cv	cv	cv	cv
African-American Male Non-English Learner with Disabilities	CV	cv	cv	cv	cv
African-American Male Non-English Learner without Disabilities	CV	cv	CV	cv	cv
Hispanic	CV	cv	cv	cv	cv
Hispanic Students with Disabilities	CV	cv	cv	cv	cv
Hispanic Students without Disabilities	CV	cv	cv	cv	cv
Hispanic English Learner	CV	cv	cv	cv	cv
Hispanic Non-English Learner	CV	cv	CV	cv	cv
Hispanic English Learner with Disabilities	CV	cv	cv	cv	cv
Hispanic English Learner without Disabilities	CV	cv	cv	cv	cv
Hispanic Non-English Learner with Disabilities	CV	cv	CV	cv	cv
Hispanic Non-English Learner without Disabilities	CV	cv	CV	cv	cv
Hispanic Female	CV	CV	CV	CV	cv
Hispanic Female with Disabilities	CV	CV	CV	CV	cv
Hispanic Female without Disabilities	CV	CV	CV	CV	cv
Hispanic Female English Learner	CV	CV	CV	CV	cv
Hispanic Female Non-English Learner	CV	CV	CV	CV	cv
Hispanic Female English Learner with Disabilities	CV	CV	CV	CV	cv
Hispanic Female English Learner without Disabilities	CV	CV	CV	CV	cv
Hispanic Female Non-English Learner with Disabilities	CV	CV	CV	CV	cv
Hispanic Female Non-English Learner without Disabilities	CV	CV	CV	CV	cv
Hispanic Male	CV	cv	CV	cv	cv
Hispanic Male with Disabilities	CV	CV	CV	CV	cv
Hispanic Male without Disabilities	CV	CV	CV	CV	cv
Hispanic Male English Learner	CV	CV	CV	CV	cv
Hispanic Male Non-English Learner	CV	cv	CV	cv	cv
Hispanic Male English Learner with Disabilities	CV	CV	CV	CV	cv
Hispanic Male English Learner without Disabilities	CV	CV	CV	CV	cv
Hispanic Male Non-English Learner with Disabilities	CV	CV	CV	CV	cv
Hispanic Male Non-English Learner without Disabilities	CV	CV	CV	CV	cv
Caucasian	cv	CV	cv	CV	cv
Caucasian Students with Disabilities	cv	cv	cv	cv	cv
Caucasian Students without Disabilities	CV	CV	CV	CV	cv
Caucasian English Learner	CV	CV	cv	CV	cv
Caucasian Non-English Learner	cv	CV	cv	cv	cv
Caucasian English Learner without Disabilities	cv	cv	cv	cv	cv
Caucasian Non-English Learner with Disabilities	cv	CV	cv	cv	cv
Caucasian Non-English Learner without Disabilities	cv	cv	cv	CV	cv



	2019-2020					
			2019-20	120		
Caucasian Female with Disabilities	CV	cv	CV	CV	cv	
Caucasian Female without Disabilities	CV	CV	CV	CV	cv	
Caucasian Female English Learner	CV	cv	CV	CV	cv	
Caucasian Female Non-English Learner	cv	CV	CV	CV	cv	
Caucasian Female English Learner without Disabilities	cv	CV	cv	CV	cv	
Caucasian Female Non-English Learner with Disabilities	cv	cv	cv	cv	cv	
Caucasian Female Non-English Learner without Disabilities	cv	CV	CV	CV	cv	
Caucasian Male	cv	CV	CV	CV	cv	
Caucasian Male with Disabilities	cv	CV	CV	CV	cv	
Caucasian Male without Disabilities	cv	cv	cv	cv	cv	
Caucasian Male English Learner	cv	cv	cv	CV	cv	
Caucasian Male Non-English Learner	cv	cv	cv	CV	cv	
Caucasian Male English Learner without Disabilities	cv	cv	cv	CV	cv	
Caucasian Male Non-English Learner with Disabilities	CV	cv	cv	cv	cv	
Caucasian Male Non-English Learner without Disabilities	CV	cv	cv	cv	cv	



2019-2020 LEA# 1705025

Central Elementary School - 1705025

Van Buren School District - 1705000

MODULE: Crosstab - Graduation Rates

	2019-2020
Four Year Graduation Rates	
Four Year Graduation Rates are not available.	



2019-2020 LEA# 1705025

Central Elementary School - 1705025

Van Buren School District - 1705000

MODULE: Crosstab - Graduation Rates

	2019-2020
Five Year Graduation Rates	
Five Year Graduation Rates are not available.	



Van Buren School District - 1705000

MODULE: Crosstab - Growth

Central Elementary School - 1705025

	, 2019-2020						
	Mean Math VAS	Mean ELA VAS	Mean Content VAS	Mean Science VAS	Mean ELP VAS	Mean Content w/ELP VAS	
Grade 1							
All	cv	CV	CV	CV	cv	CV	
Students with Disabilities	CV	CV	CV	CV	CV	CV	
Students without Disabilities	cv	CV	cv	CV	CV	CV	
English Learner	cv	CV	cv	CV	CV	CV	
Non-English Learner	cv	CV	CV	CV	cv	CV	
English Learner Students with Disabilities	CV	CV	CV	CV	CV	CV	
English Learner Students without Disabilities	CV	CV	CV	CV	CV	CV	
Non-English Learner Students with Disabilities	cv	CV	cv	CV	CV	CV	
Non-English Learner Students without Disabilities	CV	CV	CV	CV	CV	CV	
Female	CV	CV	CV	CV	CV	CV	
Female Students with Disabilities	CV	CV	CV	CV	CV	CV	
Female Students without Disabilities	cv	CV	cv	CV	CV	CV	
Female English Learner	CV	CV	CV	CV	CV	CV	
Female Non-English Learner	CV	CV	CV	CV	CV	CV	
Female English Learner with Disabilities	cv	CV	CV	CV	cv	CV	
Female English Learner without Disabilities	CV	CV	CV	CV	CV	CV	
Female Non-English Learner with Disabilities	CV	CV	CV	CV	CV	CV	
Female Non-English Learner without Disabilities	CV	CV	CV	CV	CV	CV	
Male	CV	CV	CV	CV	CV	CV	
Male Students with Disabilities	cv	CV	cv	CV	cv	CV	
Male Students without Disabilities	CV	CV	CV	CV	CV	CV	
Male English Learner	cv	cv	cv	CV	CV	cv	
Male Non-English Learner	CV	CV	CV	CV	CV	CV	
Male English Learner with Disabilities	CV	CV	CV	CV	CV	CV	
Male English Learner without Disabilities	cv	CV	cv	cv	CV	CV	
Male Non-English Learner with Disabilities	CV	CV	CV	CV	CV	CV	
Male Non-English Learner without Disabilities	cv	CV	CV	CV	cv	CV	
African-American	CV	CV	CV	CV	CV	CV	
African-American Students with Disabilities	CV	CV	CV	CV	CV	CV	
African-American Students without Disabilities	CV	CV	CV	CV	CV	CV	
African-American Non-English Learner	CV	CV	CV	CV	CV	CV	
African-American Non-English Learner with Disabilities	CV	CV	CV	CV	CV	CV	
African-American Non-English Learner without Disabilities	cv	CV	cv	CV	cv	CV	
African-American Female	cv	CV	cv	CV	cv	CV	
African-American Female with Disabilities	cv	CV	CV	cv	cv	CV	
African-American Female without Disabilities	cv	CV	CV	cv	cv	CV	
African-American Female Non-English Learner	cv	cv	cv	cv	cv	cv	

				2019-2020		
African-American Female Non-English Learner with Disabilities	cv	cv	cv	cv	cv	cv
African-American Female Non-English Learner without Disabilities	cv	cv	cv	cv	cv	cv
African-American Male	cv	cv	cv	cv	cv	cv
African-American Male with Disabilities	cv	cv	cv	cv	cv	cv
African-American Male without Disabilities	cv	cv	cv	cv	cv	cv
African-American Male Non-English Learner	cv	cv	cv	cv	cv	cv
African-American Male Non-English Learner with Disabilities	cv	cv	cv	cv	cv	cv
African-American Male Non-English Learner without Disabilities	cv	cv	cv	cv	cv	cv
Hispanic	cv	cv	cv	CV	cv	cv
Hispanic Students with Disabilities	cv	cv	cv	CV	cv	cv
Hispanic Students without Disabilities	cv	cv	cv	CV	cv	cv
Hispanic English Learner	cv	cv	cv	CV	cv	cv
Hispanic Non-English Learner	cv	cv	cv	CV	cv	cv
Hispanic English Learner with Disabilities	cv	cv	cv	cv	cv	cv
Hispanic English Learner without Disabilities	cv	cv	cv	cv	cv	cv
Hispanic Non-English Learner with Disabilities	cv	cv	cv	cv	cv	cv
Hispanic Non-English Learner without Disabilities	cv	cv	cv	cv	cv	cv
Hispanic Female	cv	cv	cv	cv	cv	cv
Hispanic Female with Disabilities	cv	cv	cv	cv	cv	cv
Hispanic Female without Disabilities	cv	cv	cv	cv	cv	cv
Hispanic Female English Learner	cv	cv	cv	cv	cv	cv
Hispanic Female Non-English Learner	cv	cv	cv	cv	cv	cv
Hispanic Female English Learner with Disabilities	cv	cv	cv	CV	cv	cv
Hispanic Female English Learner without Disabilities	cv	CV	cv	CV	CV	cv
Hispanic Female Non-English Learner with Disabilities	cv	cv	cv	cv	cv	cv
Hispanic Female Non-English Learner without Disabilities	cv	CV	cv	CV	CV	cv
Hispanic Male	cv	CV	cv	CV	CV	cv
Hispanic Male with Disabilities	cv	cv	cv	cv	cv	cv
Hispanic Male without Disabilities	cv	CV	cv	CV	CV	cv
Hispanic Male English Learner	cv	cv	cv	cv	cv	cv
Hispanic Male Non-English Learner	cv	cv	cv	CV	cv	cv
Hispanic Male English Learner with Disabilities	cv	cv	cv	cv	cv	cv
Hispanic Male English Learner without Disabilities	cv	cv	cv	cv	cv	cv
Hispanic Male Non-English Learner with Disabilities	cv	cv	cv	cv	cv	cv
Hispanic Male Non-English Learner without Disabilities	cv	cv	cv	CV	cv	cv
Caucasian	cv	cv	cv	CV	cv	cv
Caucasian Students with Disabilities	cv	CV	cv	CV	CV	cv
Caucasian Students without Disabilities	cv	cv	cv	cv	cv	cv
Caucasian English Learner	cv	cv	cv	cv	cv	cv
Caucasian Non-English Learner	cv	cv	cv	cv	CV	cv
Caucasian English Learner without Disabilities	cv	cv	cv	cv	cv	cv
Caucasian Non-English Learner with Disabilities	cv	cv	cv	CV	cv	cv
Caucasian Non-English Learner without Disabilities	cv	cv	cv	cv	cv	cv
Caucasian Female	cv	cv	cv	cv	cv	cv



			201	9-2020		
Caucasian Female with Disabilities	cv	CV	CV	CV	CV	CV
Caucasian Female without Disabilities	cv	CV	CV	CV	CV	CV
Caucasian Female English Learner	cv	CV	CV	CV	CV	CV
Caucasian Female Non-English Learner	cv	CV	CV	CV	CV	CV
Caucasian Female English Learner without Disabilities	cv	cv	cv	CV	cv	cv
Caucasian Female Non-English Learner with Disabilities	cv	CV	cv	CV	CV	cv
Caucasian Female Non-English Learner without Disabilities	cv	CV	CV	CV	CV	CV
Caucasian Male	cv	CV	CV	CV	CV	CV
Caucasian Male with Disabilities	cv	CV	CV	CV	CV	CV
Caucasian Male without Disabilities	cv	CV	CV	CV	CV	CV
Caucasian Male Non-English Learner	cv	CV	CV	CV	CV	CV
Caucasian Male Non-English Learner with Disabilities	cv	CV	CV	CV	CV	CV
Caucasian Male Non-English Learner without Disabilities	cv	CV	CV	CV	CV	CV
	Mean Math VAS	Mean ELA VAS	Mean Content VAS	Mean Science VAS	Mean ELP VAS	Mean Content w/ELP VAS
Grade 2						
All	CV	cv	cv	CV	cv	cv
Students with Disabilities	cv	CV	CV	CV	CV	CV
Students without Disabilities	cv	CV	CV	CV	CV	CV
English Learner	cv	CV	CV	CV	CV	CV
Non-English Learner	cv	CV	CV	CV	CV	CV
English Learner Students with Disabilities	cv	CV	CV	CV	CV	CV
English Learner Students without Disabilities	cv	CV	CV	CV	CV	CV
Non-English Learner Students with Disabilities	cv	CV	CV	CV	CV	CV
Non-English Learner Students without Disabilities	cv	cv	cv	CV	cv	cv
Female	cv	CV	CV	CV	CV	CV
Female Students with Disabilities	cv	CV	cv	CV	CV	cv
Female Students without Disabilities	cv	CV	CV	CV	CV	CV
Female English Learner	cv	CV	cv	CV	CV	cv
Female Non-English Learner	cv	CV	cv	CV	CV	cv
Female English Learner with Disabilities	cv	CV	cv	CV	CV	cv
Female English Learner without Disabilities	CV	cv	cv	cv	cv	cv
Female Non-English Learner with Disabilities	CV	CV	cv	cv	cv	cv
Female Non-English Learner without Disabilities	CV	CV	cv	cv	cv	cv
Male	CV	CV	cv	cv	cv	cv
Male Students with Disabilities	CV	CV	cv	cv	cv	cv
Male Students without Disabilities	CV	CV	CV	cv	cv	cv
Male English Learner	CV	CV	CV	cv	cv	cv
Male Non-English Learner	CV	CV	CV	cv	cv	cv
Male English Learner with Disabilities	CV	CV	CV	CV	CV	cv
Male English Learner without Disabilities	CV	CV	CV	CV	CV	cv
Male Non-English Learner with Disabilities	CV	CV	CV	cv	cv	cv
Male Non-English Learner without Disabilities	cv	CV	CV	CV	CV	cv

				2019-2020		
African-American	cv	cv	cv	cv	cv	cv
African-American Students with Disabilities	cv	cv	cv	cv	cv	cv
African-American Students without Disabilities	cv	CV	cv	cv	cv	cv
African-American Non-English Learner	cv	cv	cv	cv	cv	cv
African-American Non-English Learner with Disabilities	cv	cv	cv	cv	cv	cv
African-American Non-English Learner without Disabilities	cv	cv	cv	cv	cv	cv
African-American Female	cv	cv	cv	cv	cv	cv
African-American Female with Disabilities	cv	cv	cv	cv	cv	cv
African-American Female without Disabilities	cv	cv	cv	cv	cv	cv
African-American Female Non-English Learner	cv	cv	cv	cv	cv	cv
African-American Female Non-English Learner with Disabilities	cv	cv	cv	cv	cv	cv
African-American Female Non-English Learner without Disabilities	cv	cv	cv	cv	cv	cv
African-American Male	cv	cv	cv	cv	cv	cv
African-American Male with Disabilities	cv	CV	cv	cv	cv	cv
African-American Male without Disabilities	cv	CV	cv	cv	cv	cv
African-American Male Non-English Learner	cv	CV	cv	cv	cv	cv
African-American Male Non-English Learner with Disabilities	cv	cv	cv	cv	cv	cv
African-American Male Non-English Learner without Disabilities	CV	cv	cv	cv	cv	cv
Hispanic	cv	CV	cv	cv	cv	cv
Hispanic Students with Disabilities	cv	cv	cv	cv	cv	cv
Hispanic Students without Disabilities	cv	cv	cv	cv	cv	cv
Hispanic English Learner	cv	CV	cv	cv	cv	cv
Hispanic Non-English Learner	cv	cv	cv	cv	cv	cv
Hispanic English Learner with Disabilities	cv	cv	cv	cv	cv	cv
Hispanic English Learner without Disabilities	cv	cv	cv	cv	cv	cv
Hispanic Non-English Learner with Disabilities	cv	cv	cv	cv	cv	cv
Hispanic Non-English Learner without Disabilities	cv	cv	cv	cv	cv	cv
Hispanic Female	cv	cv	cv	cv	cv	cv
Hispanic Female with Disabilities	cv	cv	cv	cv	cv	cv
Hispanic Female without Disabilities	cv	cv	cv	cv	cv	cv
Hispanic Female English Learner	cv	cv	cv	cv	cv	cv
Hispanic Female Non-English Learner	cv	cv	cv	cv	cv	cv
Hispanic Female English Learner with Disabilities	cv	cv	cv	cv	cv	cv
Hispanic Female English Learner without Disabilities	cv	cv	cv	cv	cv	cv
Hispanic Female Non-English Learner with Disabilities	cv	cv	cv	cv	cv	cv
Hispanic Female Non-English Learner without Disabilities	cv	cv	cv	cv	cv	cv
Hispanic Male	cv	cv	cv	cv	cv	cv
Hispanic Male with Disabilities	cv	cv	cv	cv	cv	cv
Hispanic Male without Disabilities						
	cv	CV	CV	CV	CV	CV
Hispanic Male English Learner	cv	cv	cv	cv	cv	cv
Hispanic Male English Learner Hispanic Male Non-English Learner						
· · · · · · · · · · · · · · · · · · ·	cv	cv	cv	cv	cv	cv
Hispanic Male Non-English Learner	cv cv	cv	cv	cv	cv	cv cv

			201	9-2020		
Hispanic Male Non-English Learner without Disabilities	cv	CV	cv	CV	CV	cv
Caucasian	cv	CV	cv	CV	CV	cv
Caucasian Students with Disabilities	cv	CV	cv	CV	CV	cv
Caucasian Students without Disabilities	CV	CV	cv	CV	CV	cv
Caucasian English Learner	cv	CV	cv	CV	CV	cv
Caucasian Non-English Learner	CV	CV	cv	CV	CV	cv
Caucasian English Learner without Disabilities	CV	CV	cv	CV	CV	cv
Caucasian Non-English Learner with Disabilities	CV	CV	cv	CV	CV	cv
Caucasian Non-English Learner without Disabilities	CV	CV	cv	CV	CV	cv
Caucasian Female	cv	CV	CV	CV	CV	CV
Caucasian Female with Disabilities	cv	CV	CV	CV	CV	CV
Caucasian Female without Disabilities	cv	CV	CV	CV	CV	CV
Caucasian Female English Learner	cv	CV	CV	CV	CV	CV
Caucasian Female Non-English Learner	cv	CV	cv	CV	CV	cv
Caucasian Female English Learner without Disabilities	cv	CV	cv	CV	CV	cv
Caucasian Female Non-English Learner with Disabilities	cv	CV	cv	CV	CV	cv
Caucasian Female Non-English Learner without Disabilities	cv	CV	cv	CV	CV	cv
Caucasian Male	cv	CV	cv	CV	CV	cv
Caucasian Male with Disabilities	cv	CV	cv	CV	CV	cv
Caucasian Male without Disabilities	cv	CV	cv	CV	CV	cv
Caucasian Male Non-English Learner	cv	CV	CV	CV	CV	cv
Caucasian Male Non-English Learner with Disabilities	cv	CV	cv	CV	CV	cv
Caucasian Male Non-English Learner without Disabilities	cv	CV	cv	CV	CV	cv
	Mean Math	Mean ELA	Mean	Mean		
	VAS	VAS	Content	Science VAS	Mean ELP VAS	Mean Content w/ELP VAS
Grade 3			Content	Science		Content
Grade 3			Content	Science		Content
	VAS	VAS	Content VAS	Science VAS	VAS	Content w/ELP VAS
All	VAS	VAS	Content VAS	Science VAS	VAS	Content w/ELP VAS
All Students with Disabilities	CV CV	CV CV	Content VAS	Science VAS	CV CV	Content w/ELP VAS
All Students with Disabilities Students without Disabilities	CV CV CV	CV CV CV	CV CV CV	Science VAS CV CV CV	CV CV CV	Content w/ELP VAS CV CV CV
All Students with Disabilities Students without Disabilities English Learner	CV CV CV CV	CV CV CV CV	CV CV CV	Science VAS CV CV CV CV	CV CV CV CV	Content w/ELP VAS CV CV CV CV
All Students with Disabilities Students without Disabilities English Learner Non-English Learner English Learner Students with Disabilities	CV CV CV CV	CV CV CV CV CV	CV CV CV CV	Science VAS CV CV CV CV CV	CV CV CV CV CV	Content w/ELP VAS CV CV CV CV CV
All Students with Disabilities Students without Disabilities English Learner Non-English Learner	CV CV CV CV CV	CV CV CV CV CV	Content VAS CV CV CV CV CV CV	Science VAS	CV CV CV CV CV	Content w/ELP VAS CV CV CV CV CV CV
All Students with Disabilities Students without Disabilities English Learner Non-English Learner English Learner Students with Disabilities English Learner Students without Disabilities	CV CV CV CV CV CV	CV CV CV CV CV	Content VAS CV CV CV CV CV CV CV	Science VAS CV CV CV CV CV CV CV CV	CV CV CV CV CV	Content w/ELP VAS CV CV CV CV CV CV CV
All Students with Disabilities Students without Disabilities English Learner Non-English Learner English Learner Students with Disabilities English Learner Students without Disabilities Non-English Learner Students with Disabilities	CV CV CV CV CV CV CV	CV CV CV CV CV CV	Content VAS CV CV CV CV CV CV CV CV	CV CV CV CV CV CV	CV CV CV CV CV CV	Content w/ELP VAS CV CV CV CV CV CV CV CV
All Students with Disabilities Students without Disabilities English Learner Non-English Learner English Learner Students with Disabilities English Learner Students without Disabilities Non-English Learner Students with Disabilities Non-English Learner Students with Disabilities Non-English Learner Students without Disabilities	CV CV CV CV CV CV CV CV	CV CV CV CV CV CV CV CV CV	Content VAS CV CV CV CV CV CV CV CV CV C	CV C	CV CV CV CV CV CV CV CV CV	Content w/ELP VAS CV CV CV CV CV CV CV CV CV
All Students with Disabilities Students without Disabilities English Learner Non-English Learner English Learner Students with Disabilities English Learner Students without Disabilities Non-English Learner Students with Disabilities Non-English Learner Students without Disabilities Female	CV CV CV CV CV CV CV CV CV	CV	Content VAS CV CV CV CV CV CV CV CV CV C	CV C	CV CV CV CV CV CV CV CV CV	Content w/ELP VAS CV
All Students with Disabilities Students without Disabilities English Learner Non-English Learner English Learner Students with Disabilities English Learner Students without Disabilities Non-English Learner Students without Disabilities Non-English Learner Students with Disabilities Female Female Students with Disabilities	CV	CV	Content VAS CV CV CV CV CV CV CV CV CV C	Science VAS CV	CV	Content w/ELP VAS CV CV CV CV CV CV CV CV CV C
All Students with Disabilities Students without Disabilities English Learner Non-English Learner English Learner Students with Disabilities English Learner Students with Disabilities English Learner Students without Disabilities Non-English Learner Students with Disabilities Non-English Learner Students without Disabilities Female Students with Disabilities Female Students with Disabilities Female Students without Disabilities Female Students without Disabilities Female English Learner	CV	CV	Content VAS CV CV CV CV CV CV CV CV CV C	Science VAS CV	CV	Content w/ELP VAS CV CV CV CV CV CV CV CV CV C
All Students with Disabilities Students without Disabilities English Learner Non-English Learner English Learner Students with Disabilities English Learner Students without Disabilities Non-English Learner Students without Disabilities Non-English Learner Students with Disabilities Non-English Learner Students without Disabilities Female Female Students with Disabilities Female Students with Disabilities Female Students without Disabilities Female Students without Disabilities Female Roun-English Learner	CV	CV	Content VAS CV CV CV CV CV CV CV CV CV C	Science VAS CV	CV	Content w/ELP VAS CV CV CV CV CV CV CV CV CV C
All Students with Disabilities Students without Disabilities English Learner Non-English Learner English Learner Students with Disabilities English Learner Students without Disabilities English Learner Students without Disabilities Non-English Learner Students without Disabilities Non-English Learner Students without Disabilities Female Students with Disabilities Female Students with Disabilities Female Students without Disabilities Female English Learner Female Ron-English Learner Female English Learner with Disabilities	CV C	CV C	Content VAS CV CV CV CV CV CV CV CV CV C	Science VAS CV CV CV CV CV CV CV CV CV C	CV C	Content w/ELP VAS CV CV CV CV CV CV CV CV CV C
All Students with Disabilities Students without Disabilities English Learner Non-English Learner English Learner Students with Disabilities English Learner Students without Disabilities Non-English Learner Students without Disabilities Non-English Learner Students with Disabilities Non-English Learner Students without Disabilities Female Female Students with Disabilities Female Students with Disabilities Female Students without Disabilities Female Students without Disabilities Female Roun-English Learner	CV C	CV	Content VAS CV CV CV CV CV CV CV CV CV C	Science VAS CV	CV	Content w/ELP VAS CV CV CV CV CV CV CV CV CV C

				2019-2020		
Female Non-English Learner without Disabilities	cv	cv	cv	cv	cv	cv
Male	cv	cv	cv	cv	cv	cv
Male Students with Disabilities	cv	cv	cv	cv	cv	cv
Male Students without Disabilities	cv	cv	cv	cv	cv	cv
Male English Learner	cv	cv	cv	cv	cv	cv
Male Non-English Learner	cv	cv	cv	cv	cv	cv
Male English Learner with Disabilities	cv	cv	cv	cv	cv	cv
Male English Learner without Disabilities	cv	cv	cv	cv	cv	cv
Male Non-English Learner with Disabilities	cv	cv	cv	CV	cv	CV
Male Non-English Learner without Disabilities	cv	cv	cv	cv	cv	cv
African-American	cv	cv	cv	CV	cv	CV
African-American Students with Disabilities	cv	cv	cv	CV	CV	cv
African-American Students without Disabilities	cv	cv	cv	CV	CV	cv
African-American Non-English Learner	cv	cv	cv	cv	cv	cv
African-American Non-English Learner with Disabilities	cv	cv	cv	CV	cv	CV
African-American Non-English Learner without Disabilities	cv	cv	cv	cv	cv	cv
African-American Female	cv	cv	cv	CV	cv	cv
African-American Female with Disabilities	cv	cv	cv	cv	cv	cv
African-American Female without Disabilities	cv	cv	cv	CV	cv	cv
African-American Female Non-English Learner	cv	cv	cv	CV	cv	cv
African-American Female Non-English Learner with Disabilities	cv	cv	cv	cv	cv	cv
African-American Female Non-English Learner without Disabilities	cv	cv	cv	CV	cv	cv
African-American Male	cv	cv	cv	CV	cv	cv
African-American Male with Disabilities	cv	CV	cv	cv	cv	cv
African-American Male without Disabilities	cv	cv	cv	CV	cv	cv
African-American Male Non-English Learner	cv	cv	cv	CV	CV	cv
African-American Male Non-English Learner with Disabilities	cv	cv	cv	CV	CV	cv
African-American Male Non-English Learner without Disabilities	cv	CV	cv	cv	cv	cv
Hispanic	cv	cv	cv	CV	cv	cv
Hispanic Students with Disabilities	cv	cv	cv	CV	CV	cv
Hispanic Students without Disabilities	cv	cv	cv	CV	CV	cv
Hispanic English Learner	cv	cv	cv	CV	CV	cv
Hispanic Non-English Learner	cv	cv	cv	cv	cv	cv
Hispanic English Learner with Disabilities	cv	cv	cv	cv	cv	cv
Hispanic English Learner without Disabilities	cv	cv	cv	cv	cv	cv
Hispanic Non-English Learner with Disabilities	cv	cv	cv	cv	cv	cv
Hispanic Non-English Learner without Disabilities	cv	cv	cv	cv	cv	cv
Hispanic Female	cv	cv	cv	cv	cv	cv
Hispanic Female with Disabilities	cv	cv	cv	CV	cv	cv
Hispanic Female without Disabilities	cv	cv	cv	cv	cv	cv
Hispanic Female English Learner	cv	cv	cv	cv	cv	cv
Hispanic Female Non-English Learner	cv	cv	cv	cv	cv	cv
Hispanic Female English Learner with Disabilities	cv	cv	cv	cv	cv	cv
Hispanic Female English Learner without Disabilities	cv	cv	cv	cv	cv	cv

			201	9-2020		
Harris French May French Language Mr. Dr. 1997	01/	01/			01	0.4
Hispanic Female Non-English Learner with Disabilities	CV	CV	CV	CV	CV	CV
Hispanic Female Non-English Learner without Disabilities	CV	CV	CV	CV	CV	CV
Hispanic Male	CV	CV	CV	CV	CV	CV
Hispanic Male with Disabilities	cv	cv	cv	cv	cv	cv
Hispanic Male without Disabilities						
Hispanic Male English Learner	CV	CV	CV	CV	CV	CV
Hispanic Male Non-English Learner	CV	CV	CV	CV	CV	CV
Hispanic Male English Learner with Disabilities	CV	CV	CV	CV	CV	CV
Hispanic Male English Learner without Disabilities	CV	CV	CV	CV	CV	CV
Hispanic Male Non-English Learner with Disabilities	CV	CV	CV	CV	CV	CV
Hispanic Male Non-English Learner without Disabilities	CV	CV	CV	CV	CV	CV
Caucasian	CV	CV	CV	CV	CV	CV
Caucasian Students with Disabilities	CV	CV	CV	CV	CV	CV
Caucasian Students without Disabilities	CV	CV	CV	CV	CV	CV
Caucasian English Learner	CV	CV	CV	CV	CV	CV
Caucasian Non-English Learner	CV	CV	CV	CV	CV	CV
Caucasian English Learner without Disabilities	CV	CV	CV	CV	CV	CV
Caucasian Non-English Learner with Disabilities	CV	CV	CV	CV	CV	CV
Caucasian Non-English Learner without Disabilities	CV	CV	CV	CV	cv	CV
Caucasian Female	CV	cv	CV	CV	cv	CV
Caucasian Female with Disabilities	CV	CV	CV	CV	cv	CV
Caucasian Female without Disabilities	CV	CV	CV	CV	CV	CV
Caucasian Female English Learner	CV	CV	CV	CV	cv	CV
Caucasian Female Non-English Learner	CV	cv	CV	CV	cv	CV
Caucasian Female English Learner without Disabilities	CV	cv	CV	CV	cv	CV
Caucasian Female Non-English Learner with Disabilities	CV	cv	CV	CV	cv	CV
Caucasian Female Non-English Learner without Disabilities	CV	cv	CV	CV	cv	CV
Caucasian Male	CV	cv	CV	CV	CV	CV
Caucasian Male with Disabilities	CV	CV	CV	CV	CV	CV
Caucasian Male without Disabilities	CV	CV	CV	CV	CV	CV
Caucasian Male Non-English Learner	CV	cv	CV	CV	cv	CV
Caucasian Male Non-English Learner with Disabilities	CV	CV	CV	CV	CV	cv
Caucasian Male Non-English Learner without Disabilities						
	cv	cv	cv	cv	cv	cv
	CV Mean Math VAS	CV Mean ELA VAS	Mean Content VAS	CV Mean Science VAS	CV Mean ELP VAS	Mean Content w/ELP VAS
Grade 4	Mean Math	Mean ELA	Mean Content	Mean Science	Mean ELP	Mean Content
, and the second	Mean Math	Mean ELA	Mean Content	Mean Science	Mean ELP	Mean Content
Grade 4	Mean Math VAS	Mean ELA VAS	Mean Content VAS	Mean Science VAS	Mean ELP VAS	Mean Content w/ELP VAS
Grade 4 All	Mean Math VAS	Mean ELA VAS	Mean Content VAS	Mean Science VAS	Mean ELP VAS	Mean Content w/ELP VAS
Grade 4 All Students with Disabilities	Mean Math VAS	Mean ELA VAS	Mean Content VAS	Mean Science VAS	Mean ELP VAS	Mean Content w/ELP VAS
Grade 4 All Students with Disabilities Students without Disabilities	Mean Math VAS CV CV	Mean ELA VAS CV CV	Mean Content VAS CV CV	Mean Science VAS	Mean ELP VAS	Mean Content w/ELP VAS
Grade 4 All Students with Disabilities Students without Disabilities English Learner	Mean Math VAS CV CV CV CV	Mean ELA VAS CV CV CV CV	Mean Content VAS CV CV CV	Mean Science VAS CV CV CV	Mean ELP VAS CV CV CV CV	Mean Content w/ELP VAS CV CV CV

				2019-2020		
Non-English Learner Students with Disabilities	cv	cv	cv	cv	cv	cv
Non-English Learner Students without Disabilities	cv	cv	cv	cv	cv	cv
Female	cv	cv	cv	cv	cv	cv
Female Students with Disabilities	cv	cv	cv	cv	cv	cv
Female Students without Disabilities	cv	cv	cv	cv	cv	cv
Female English Learner	cv	cv	cv	cv	cv	cv
Female Non-English Learner	cv	cv	cv	cv	cv	cv
Female English Learner with Disabilities	cv	cv	cv	cv	cv	cv
Female English Learner without Disabilities	cv	cv	cv	cv	cv	cv
Female Non-English Learner with Disabilities	cv	cv	cv	cv	cv	cv
Female Non-English Learner without Disabilities	cv	CV	cv	cv	cv	cv
Male	cv	CV	cv	cv	cv	cv
Male Students with Disabilities	cv	CV	cv	cv	cv	cv
Male Students without Disabilities	cv	cv	cv	cv	cv	cv
Male English Learner	cv	cv	cv	cv	cv	cv
Male Non-English Learner	cv	cv	cv	cv	cv	cv
Male English Learner with Disabilities	cv	cv	cv	cv	cv	cv
Male English Learner without Disabilities	cv	cv	cv	cv	cv	cv
Male Non-English Learner with Disabilities	cv	cv	cv	cv	cv	cv
Male Non-English Learner without Disabilities	cv	cv	cv	cv	cv	cv
African-American	cv	cv	cv	cv	cv	cv
African-American Students with Disabilities	cv	cv	cv	cv	cv	cv
African-American Students without Disabilities	cv	CV	cv	cv	cv	cv
African-American Non-English Learner	cv	CV	cv	cv	cv	cv
African-American Non-English Learner with Disabilities	cv	cv	cv	cv	cv	cv
African-American Non-English Learner without Disabilities	cv	CV	cv	cv	cv	cv
African-American Female	cv	CV	CV	CV	CV	cv
African-American Female with Disabilities	cv	cv	cv	cv	cv	cv
African-American Female without Disabilities	cv	CV	cv	cv	cv	cv
African-American Female Non-English Learner	cv	CV	CV	CV	CV	cv
African-American Female Non-English Learner with Disabilities	cv	cv	cv	cv	cv	cv
African-American Female Non-English Learner without Disabilities	cv	cv	cv	cv	cv	cv
African-American Male	cv	cv	cv	cv	cv	cv
African-American Male with Disabilities	cv	cv	cv	cv	cv	cv
African-American Male without Disabilities	cv	cv	cv	cv	cv	CV
African-American Male Non-English Learner	cv	cv	cv	cv	cv	CV
African-American Male Non-English Learner with Disabilities	cv	CV	CV	CV	CV	cv
African-American Male Non-English Learner without Disabilities	cv	CV	CV	CV	CV	cv
Hispanic	cv	cv	cv	cv	cv	cv
Hispanic Students with Disabilities	cv	cv	cv	cv	cv	cv
Hispanic Students without Disabilities	cv	cv	cv	cv	cv	cv
Hispanic English Learner	cv	CV	cv	cv	cv	cv
Hispanic Non-English Learner	cv	cv	cv	cv	cv	cv
Hispanic English Learner with Disabilities	cv	cv	cv	cv	cv	cv

				2019-2020		
Hispanic English Learner without Disabilities	CV	CV	cv	cv	cv	cv
Hispanic Non-English Learner with Disabilities	CV	CV	CV	CV	CV	cv
Hispanic Non-English Learner without Disabilities	CV	CV	CV	CV	CV	cv
Hispanic Female	CV	cv	cv	cv	cv	CV
Hispanic Female with Disabilities	CV	cv	cv	cv	cv	CV
Hispanic Female without Disabilities	CV	CV	CV	cv	cv	CV
Hispanic Female English Learner	CV	CV	CV	CV	CV	CV
Hispanic Female Non-English Learner	CV	CV	CV	CV	CV	CV
Hispanic Female English Learner with Disabilities	CV	CV	CV	CV	CV	CV
Hispanic Female English Learner without Disabilities	CV	cv	cv	cv	cv	CV
Hispanic Female Non-English Learner with Disabilities	CV	cv	cv	cv	cv	CV
Hispanic Female Non-English Learner without Disabilities	CV	CV	CV	CV	CV	CV
Hispanic Male	CV	cv	CV	cv	cv	CV
Hispanic Male with Disabilities	cv	cv	cv	cv	cv	cv
Hispanic Male without Disabilities	cv	cv	cv	cv	cv	cv
Hispanic Male English Learner	cv	cv	cv	cv	cv	cv
Hispanic Male Non-English Learner	cv	cv	cv	cv	cv	cv
Hispanic Male English Learner with Disabilities	cv	cv	cv	cv	cv	cv
Hispanic Male English Learner without Disabilities	cv	cv	cv	cv	cv	cv
Hispanic Male Non-English Learner with Disabilities	cv	cv	cv	cv	cv	cv
Hispanic Male Non-English Learner without Disabilities	cv	cv	cv	cv	cv	CV
Caucasian	cv	cv	CV	cv	cv	cv
Caucasian Students with Disabilities	cv	cv	cv	cv	cv	cv
Caucasian Students without Disabilities	cv	cv	cv	cv	cv	CV
Caucasian English Learner	cv	cv	cv	cv	cv	CV
Caucasian Non-English Learner	cv	cv	cv	cv	cv	CV
Caucasian English Learner without Disabilities	cv	cv	cv	cv	cv	CV
Caucasian Non-English Learner with Disabilities	cv	cv	cv	cv	cv	CV
Caucasian Non-English Learner without Disabilities	cv	cv	cv	cv	cv	CV
Caucasian Female	cv	cv	cv	cv	cv	CV
Caucasian Female with Disabilities	cv	cv	cv	cv	cv	CV
Caucasian Female without Disabilities	cv	cv	cv	cv	cv	CV
Caucasian Female English Learner	cv	cv	cv	cv	cv	CV
Caucasian Female Non-English Learner	cv	cv	cv	cv	cv	CV
Caucasian Female English Learner without Disabilities	cv	cv	cv	cv	cv	cv
Caucasian Female Non-English Learner with Disabilities	cv	cv	cv	cv	cv	CV
Caucasian Female Non-English Learner without Disabilities	CV	cv	CV	cv	cv	CV
Caucasian Male	CV	cv	CV	cv	cv	CV
Caucasian Male with Disabilities	CV	CV	CV	CV	CV	cv
Caucasian Male without Disabilities	CV	CV	CV	CV	CV	CV
Caucasian Male Non-English Learner	cv	cv	CV	CV	cv	CV
Caucasian Male Non-English Learner with Disabilities	cv	cv	cv	cv	cv	CV
Caucasian Male Non-English Learner without Disabilities	cv	cv	cv	cv	cv	CV
Cadadasan maio non Englion Edunior Without Dioabilitico	••	••	••	••	••	••



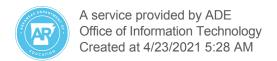
		2019-2020							
	Mean Math VAS	Mean ELA VAS	Mean Content VAS	Mean Science VAS	Mean ELP VAS	Mean Content w/ELP VAS			
Grade 5									
All	cv	cv	cv	CV	CV	cv			
Students with Disabilities	cv	cv	cv	cv	cv	CV			
Students without Disabilities	cv	CV	CV	CV	CV	CV			
English Learner	cv	CV	CV	CV	CV	CV			
Non-English Learner	cv	CV	CV	CV	CV	CV			
English Learner Students with Disabilities	cv	cv	cv	cv	cv	CV			
English Learner Students without Disabilities	cv	cv	cv	cv	cv	CV			
Non-English Learner Students with Disabilities	cv	CV	cv	cv	CV	cv			
Non-English Learner Students without Disabilities	cv	CV	cv	cv	CV	cv			
Female	cv	CV	cv	CV	CV	CV			
Female Students with Disabilities	cv	CV	cv	CV	CV	CV			
Female Students without Disabilities	cv	CV	cv	CV	CV	CV			
Female English Learner	cv	CV	cv	CV	CV	CV			
Female Non-English Learner	cv	CV	cv	CV	CV	CV			
Female English Learner with Disabilities	cv	CV	CV	CV	CV	CV			
Female English Learner without Disabilities	cv	CV	CV	CV	CV	CV			
Female Non-English Learner with Disabilities	cv	CV	cv	CV	CV	CV			
Female Non-English Learner without Disabilities	cv	CV	cv	CV	CV	cv			
Male	cv	CV	cv	CV	CV	CV			
Male Students with Disabilities	cv	CV	cv	CV	CV	CV			
Male Students without Disabilities	cv	CV	cv	CV	CV	CV			
Male English Learner	cv	CV	cv	CV	CV	CV			
Male Non-English Learner	cv	CV	cv	CV	CV	CV			
Male English Learner with Disabilities	cv	CV	cv	CV	CV	CV			
Male English Learner without Disabilities	cv	CV	cv	CV	CV	CV			
Male Non-English Learner with Disabilities	cv	CV	cv	CV	CV	cv			
Male Non-English Learner without Disabilities	cv	CV	cv	CV	CV	cv			
African-American	cv	CV	cv	CV	CV	cv			
African-American Students with Disabilities	cv	CV	cv	CV	CV	cv			
African-American Students without Disabilities	cv	CV	cv	CV	CV	CV			
African-American Non-English Learner	cv	CV	cv	CV	CV	CV			
African-American Non-English Learner with Disabilities	cv	CV	CV	cv	CV	cv			
African-American Non-English Learner without Disabilities	cv	CV	CV	cv	CV	cv			
African-American Female	cv	CV	CV	CV	CV	CV			
African-American Female with Disabilities	cv	CV	CV	CV	CV	CV			
African-American Female without Disabilities	cv	CV	CV	CV	CV	CV			
African-American Female Non-English Learner	cv	CV	CV	CV	CV	CV			
African-American Female Non-English Learner with Disabilities	cv	CV	CV	cv	cv	cv			
African-American Female Non-English Learner without Disabilities	cv	cv	CV	cv	cv	cv			
African-American Male	cv	CV	CV	cv	CV	cv			

				2019-2020		
African-American Male with Disabilities	cv	cv	cv	cv	cv	cv
African-American Male without Disabilities	cv	cv	cv	cv	cv	cv
African-American Male Non-English Learner	cv	cv	cv	cv	cv	cv
African-American Male Non-English Learner with Disabilities	cv	cv	cv	cv	cv	cv
African-American Male Non-English Learner without Disabilities	cv	cv	cv	cv	cv	cv
Hispanic	cv	cv	cv	cv	cv	cv
Hispanic Students with Disabilities	cv	cv	cv	cv	cv	cv
Hispanic Students without Disabilities	cv	cv	cv	cv	cv	cv
Hispanic English Learner	cv	cv	cv	CV	cv	cv
Hispanic Non-English Learner	cv	cv	cv	cv	cv	cv
Hispanic English Learner with Disabilities	cv	cv	cv	CV	cv	cv
Hispanic English Learner without Disabilities	cv	CV	CV	CV	CV	cv
Hispanic Non-English Learner with Disabilities	cv	CV	CV	CV	CV	cv
Hispanic Non-English Learner without Disabilities	cv	cv	cv	cv	cv	cv
Hispanic Female	cv	cv	cv	cv	cv	cv
Hispanic Female with Disabilities	cv	cv	cv	cv	cv	cv
Hispanic Female without Disabilities	cv	cv	cv	cv	cv	cv
Hispanic Female English Learner	cv	cv	cv	cv	cv	cv
Hispanic Female Non-English Learner	cv	cv	cv	CV	cv	cv
Hispanic Female English Learner with Disabilities	cv	cv	cv	CV	cv	cv
Hispanic Female English Learner without Disabilities	cv	cv	cv	cv	cv	cv
Hispanic Female Non-English Learner with Disabilities	cv	cv	cv	CV	cv	cv
Hispanic Female Non-English Learner without Disabilities	cv	cv	cv	CV	cv	cv
Hispanic Male	cv	cv	cv	cv	cv	cv
Hispanic Male with Disabilities	cv	cv	cv	CV	cv	cv
Hispanic Male without Disabilities	cv	CV	CV	CV	CV	cv
Hispanic Male English Learner	cv	CV	CV	CV	CV	cv
Hispanic Male Non-English Learner	cv	cv	cv	cv	cv	cv
Hispanic Male English Learner with Disabilities	cv	CV	CV	CV	CV	cv
Hispanic Male English Learner without Disabilities	cv	cv	cv	cv	cv	cv
Hispanic Male Non-English Learner with Disabilities	cv	cv	cv	CV	cv	CV
Hispanic Male Non-English Learner without Disabilities	cv	cv	cv	cv	cv	cv
Caucasian	cv	cv	cv	cv	cv	cv
Caucasian Students with Disabilities	cv	cv	cv	CV	cv	CV
Caucasian Students without Disabilities	cv	cv	cv	cv	cv	cv
Caucasian English Learner	cv	CV	cv	cv	cv	cv
Caucasian Non-English Learner	cv	cv	cv	cv	cv	cv
Caucasian English Learner without Disabilities	cv	cv	cv	CV	cv	cv
Caucasian Non-English Learner with Disabilities	cv	cv	cv	cv	cv	cv
Caucasian Non-English Learner without Disabilities	cv	CV	cv	cv	cv	cv
Caucasian Female	cv	cv	cv	CV	cv	cv
Caucasian Female with Disabilities	cv	cv	cv	CV	cv	cv
Caucasian Female without Disabilities	cv	cv	cv	CV	cv	cv
Caucasian Female English Learner	cv	cv	cv	cv	cv	cv



			2019	9-2020		
Caucasian Female Non-English Learner	cv	cv	cv	cv	cv	cv
Caucasian Female English Learner without Disabilities	cv	cv	cv	cv	cv	cv
Caucasian Female Non-English Learner with Disabilities	cv	CV	cv	cv	cv	cv
Caucasian Female Non-English Learner without Disabilities	cv	cv	cv	cv	cv	cv
Caucasian Male	cv	cv	cv	cv	cv	CV
Caucasian Male with Disabilities	cv	cv	cv	cv	cv	cv
Caucasian Male without Disabilities	cv	cv	cv	cv	cv	CV
Caucasian Male Non-English Learner	cv	cv	cv	CV	cv	cv
Caucasian Male Non-English Learner with Disabilities	cv	CV	CV	CV	cv	cv
Caucasian Male Non-English Learner without Disabilities	cv	cv	cv	CV	cv	CV
	Mean Math VAS	Mean ELA VAS	Mean Content VAS	Mean Science VAS	Mean ELP VAS	Mean Content w/ELP VAS
All Grades						
All	cv	cv	cv	cv	cv	CV
Students with Disabilities	CV	CV	CV	CV	CV	cv
Students without Disabilities	cv	CV	CV	CV	cv	CV
English Learner	CV	CV	CV	CV	CV	CV
Non-English Learner	CV	CV	CV	CV	CV	CV
English Learner Students with Disabilities	CV	CV	CV	CV	CV	CV
English Learner Students without Disabilities	cv	CV	CV	CV	cv	cv
Non-English Learner Students with Disabilities	CV	CV	CV	CV	CV	CV
Non-English Learner Students without Disabilities	CV	CV	CV	CV	CV	CV
Female	cv	CV	CV	cv	cv	CV
Female Students with Disabilities	CV	CV	CV	CV	CV	CV
Female Students without Disabilities	CV	CV	CV	CV	CV	CV
Female English Learner	cv	CV	CV	cv	cv	CV
Female Non-English Learner	cv	CV	CV	cv	cv	CV
Female English Learner with Disabilities	CV	CV	CV	CV	CV	CV
Female English Learner without Disabilities	CV	CV	CV	CV	CV	CV
Female Non-English Learner with Disabilities	CV	CV	CV	cv	CV	CV
Female Non-English Learner without Disabilities	CV	CV	CV	CV	CV	CV
Male	CV	CV	CV	CV	CV	CV
Male Students with Disabilities	CV	CV	CV	cv	CV	CV
Male Students without Disabilities	CV	CV	CV	CV	CV	CV
Male English Learner	CV	CV	CV	CV	CV	CV
Male Non-English Learner	CV	CV	CV	CV	CV	CV
Male English Learner with Disabilities	cv	cv	CV	cv	cv	CV
Male English Learner without Disabilities	cv	cv	CV	cv	cv	CV
Male Non-English Learner with Disabilities	cv	cv	CV	cv	cv	CV
Male Non-English Learner without Disabilities	cv	cv	CV	cv	cv	CV
African-American	cv	cv	CV	cv	cv	CV
African-American Students with Disabilities	cv	cv	cv	cv	cv	CV
African-American Students without Disabilities	CV	CV	CV	CV	CV	CV

	2019-2020						
African-American Non-English Learner	cv	cv	cv	cv	cv	cv	
African-American Non-English Learner with Disabilities	cv	cv	cv	cv	cv	cv	
African-American Non-English Learner without Disabilities	cv	cv	cv	cv	cv	cv	
African-American Female	cv	cv	cv	cv	cv	cv	
African-American Female with Disabilities	cv	cv	cv	cv	cv	cv	
African-American Female without Disabilities	cv	cv	cv	cv	cv	cv	
African-American Female Non-English Learner	cv	cv	cv	cv	cv	CV	
African-American Female Non-English Learner with Disabilities	cv	cv	cv	cv	CV	cv	
African-American Female Non-English Learner without Disabilities	cv	cv	cv	cv	cv	cv	
African-American Male	cv	cv	cv	cv	CV	cv	
African-American Male with Disabilities	cv	cv	cv	cv	cv	cv	
African-American Male without Disabilities	cv	cv	cv	cv	cv	cv	
African-American Male Non-English Learner	cv	cv	cv	cv	cv	cv	
African-American Male Non-English Learner with Disabilities	cv	CV	cv	CV	CV	cv	
African-American Male Non-English Learner without Disabilities	cv	cv	cv	cv	cv	cv	
Hispanic	cv	CV	cv	cv	cv	cv	
Hispanic Students with Disabilities	cv	cv	cv	cv	cv	cv	
Hispanic Students without Disabilities	cv	cv	cv	cv	cv	cv	
Hispanic English Learner	cv	cv	cv	cv	cv	cv	
Hispanic Non-English Learner	cv	cv	cv	cv	cv	cv	
Hispanic English Learner with Disabilities	cv	cv	cv	cv	cv	cv	
Hispanic English Learner without Disabilities	cv	cv	cv	cv	cv	cv	
Hispanic Non-English Learner with Disabilities	cv	cv	cv	cv	cv	cv	
Hispanic Non-English Learner without Disabilities	cv	cv	cv	cv	cv	cv	
Hispanic Female	cv	cv	cv	cv	cv	cv	
Hispanic Female with Disabilities	cv	cv	cv	cv	cv	cv	
Hispanic Female without Disabilities	cv	cv	cv	cv	cv	cv	
Hispanic Female English Learner	cv	cv	cv	cv	cv	cv	
Hispanic Female Non-English Learner	cv	cv	cv	cv	cv	cv	
Hispanic Female English Learner with Disabilities	cv	cv	cv	cv	cv	cv	
Hispanic Female English Learner without Disabilities	cv	cv	cv	cv	CV	CV	
Hispanic Female Non-English Learner with Disabilities	cv	CV	cv	cv	CV	cv	
Hispanic Female Non-English Learner without Disabilities	cv	cv	cv	CV	cv	CV	
Hispanic Male	cv	cv	cv	cv	CV	CV	
Hispanic Male with Disabilities	cv	CV	cv	CV	CV	CV	
Hispanic Male without Disabilities	cv	CV	cv	cv	cv	cv	
Hispanic Male English Learner	cv	CV	cv	cv	CV	cv	
Hispanic Male Non-English Learner	cv	CV	cv	CV	CV	CV	
Hispanic Male English Learner with Disabilities	cv	CV	cv	cv	cv	cv	
Hispanic Male English Learner without Disabilities	cv	CV	cv	cv	cv	cv	
Hispanic Male Non-English Learner with Disabilities	cv	CV	cv	cv	CV	cv	
Hispanic Male Non-English Learner without Disabilities	cv	CV	cv	cv	CV	cv	
Caucasian	cv	CV	cv	cv	CV	cv	
Caucasian Students with Disabilities	cv	cv	cv	cv	cv	cv	



		2019-2020						
Caucasian Students without Disabilities	cv	cv	cv	cv	cv	cv		
Caucasian English Learner	cv	cv	cv	cv	cv	cv		
Caucasian Non-English Learner	CV	CV	CV	CV	cv	cv		
Caucasian English Learner without Disabilities	cv	CV	CV	CV	cv	cv		
Caucasian Non-English Learner with Disabilities	cv	CV	CV	CV	cv	cv		
Caucasian Non-English Learner without Disabilities	cv	cv	CV	cv	CV	cv		
Caucasian Female	cv	cv	CV	cv	cv	cv		
Caucasian Female with Disabilities	CV	CV	CV	CV	cv	cv		
Caucasian Female without Disabilities	cv	CV	CV	CV	cv	cv		
Caucasian Female English Learner	cv	cv	CV	cv	CV	cv		
Caucasian Female Non-English Learner	CV	CV	CV	CV	cv	cv		
Caucasian Female English Learner without Disabilities	CV	CV	CV	CV	cv	cv		
Caucasian Female Non-English Learner with Disabilities	cv	CV	CV	CV	cv	cv		
Caucasian Female Non-English Learner without Disabilities	cv	cv	CV	cv	CV	cv		
Caucasian Male	cv	cv	CV	cv	CV	cv		
Caucasian Male with Disabilities	cv	cv	CV	cv	cv	cv		
Caucasian Male without Disabilities	cv	cv	cv	cv	cv	cv		
Caucasian Male Non-English Learner	cv	cv	cv	cv	cv	cv		
Caucasian Male Non-English Learner with Disabilities	cv	cv	cv	cv	cv	cv		
Caucasian Male Non-English Learner without Disabilities	cv	cv	cv	cv	cv	cv		

