


King Elementary School

School Report Card 2019-2020 411 North 20th St | Van Buren, AR 72956 479-474-1000



Principal Any House
Superintendent Harold Jeffcoat



Due to COVID-19, Arkansas did not have a statewide summative assessment in 2019-2020, therefore School Letter Grade could not be calculated.

The Purpose of the Report Card

The Report Card is a comprehensive report of state and federal accountability and additional reporting requirements. The Report Card is comprised of the School Report Card (state and federal reporting), ESSA School Index (federal accountability, Discipline Act 1015 of 2017 (state reporting), and Waivers. All stakeholders have access to aggregate data, data disaggregated by subgroups and grade levels (where applicable), and comparisons of schools, district, and state. The ESSA law in Section 1111(h)(1)(C)(i) requires states to report, "A clear and concise description of the State State Accountability system empowers the State and public school districts to assess the effectiveness of student-focused education using multiple factors, measures, and indicators of student achievement and school quality, rather than relying solely on an annual statewide assessment. Stakeholders are encouraged to examine the Report Card and engage in communication with local schools and district.

Overview of the State's accountability system under Title I

Arkansas' ESSA plan was approved January 18, 2018. In this plan, Arkansas utilizes a summative (one final score) accountability system based on the following indicators: weighted achievement, value-added growth and English learner progress toward English language proficiency, cohort graduation rates, and school quality and student success. Arkansas's system is known as the ESSA School Index. As per stakeholder request, the indicators are weighted as noted in https://dese.ade.arkansas.gov/Files/20201126143234_What_is_the_ESSA_School_Index.pdf (https://dese.ade.arkansas.gov/Files/20201126143234_What_is_the_ESSA_School_Index.pdf) The full ESSA School Index report for each school is located in Report Card - ESSA School Index.

Reporting the N-Size and Subgroup Membership

The ESSA law in Section 1111(h)(1)(C)(i)(l); seeks to determine how many students must be in a group for the data to be used for accountability. Arkansas uses an n size of 15 students to identify student subgroups. This means a school must have a minimum of 15 students in a subgroup to be held accountable for that subgroup. Arkansas reports on six subgroups of students including Black/African American, Hispanic/Latino, White, English Learners, Low-Income, and Special Education as required under federal requirements of Every Student Succeeds Act (ESSA). Arkansas will also report on additional subgroups of students including Gifted and Talented, Military Dependents, Foster, Homeless, and former English Learners in the School Report Card. The ESSA School Index identifies scores for each of the six subgroups of students are available under the School Rating tab (Accountability at-a-Glance Report) and on the ESSA School Index Report under the Reports tab.

Arkansas is committed to student privacy therefore n size of 10 is used for reporting. "N<10" is shown instead of a value if there are fewer than ten students in a subgroup. "RV" is Restricted Value. "RV" is used instead of a value so that information identifiable for individual students will not

How does the state differentiate to support public schools?

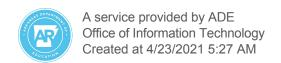
Arkansas is committed to supporting local education agencies to ensure all students are college, career and community ready. Arkansas's approved ESSA plan explains that in addition to supporting all districts and schools, the state will also differentiate support to schools in need of comprehensive support and improvement and schools in need of targeted support and improvement.

Arkansas offers support to schools that are in need of support for consistently underperforming subgroups.

The ESSA law in Section 1111 (h)(1)(C)(i)(IV)(cc) requires states to define consistently underperforming subgroup, as any subgroup, pursuant to ESEA Section 1111(C)(3), in any school that scores at or below the bottom one percent in each of the three prior years. Effective 2018-2019 and annually thereafter, Arkansas will identify schools with one or more subgroups that meet the above definition of consistently underperforming for Targeted Support and Improvement. In addition, ADE provides a statistical report annually that is posted on the Informational Documents webpage under the column Business Rules and Statistics on the ADE website at https://dese.ade.arkansas.gov/Offices/public-school-accountability/every-student-succeeds-act-essa/-informational-documents (https://dese.ade.arkansas.gov/Offices/public-school-accountability/every-student-succeeds-act-essa/-informational-documents).

Arkansas Identifies schools in need of comprehensive support and improvement (CSI).

The ESSA law in Section 1111 (h)(1)(C)(i)(IV)(dd) requires states to identify schools for comprehensive support and Improvement (CSI). (1) All schools will be assigned to one of three grade spans based on each school's grade configuration. (2) Schools receiving Title I, Part A funds will be ranked by ESSA School Index score within their respective grade span. (3) Schools receiving Title I, Part A funds will be SSA School Index scores at or below the ESSA School Index score of the lowest five percent in each grade span will be identified as in need of comprehensive support and improvement in 2018-2019 and every three years thereafter. (5) In addition, Arkansas will identify schools with a four-year Adjusted Cohort Graduation Rate below 66.667 percent for all students as in need of comprehensive support and improvement in 2018-2019 and every three years thereafter.





Arkansas Identified schools can exit from comprehensive support and improvement.

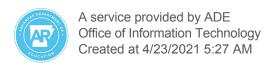
Section 1111 (h)(1)(C)(i)(VI) of the ESSA Law examines how identified schools can exit from comprehensive support and improvement to demonstrate continued progress by exhibiting an upward trend on the ESSA School Index for two or more years and meet or exceed the ESSA School Index score that initially led to identification (the 5% cut score). High schools will be exited from comprehensive support and improvement services after three years if the schools' four-year Adjusted Cohort Graduation Rate is greater than 66.667 percent.

Arkansas schools that have been identified as additional targeted support schools can exit.

Beginning in 2018-2019 (and every three years thereafter), schools will be identified in need of additional targeted support. Arkansas's exit criteria requires the school to demonstrate continued progress by exhibiting an upward trend on the ESSA School Index for two or more years for each identified subgroup of students and meet or exceed the ESSA School Index score that initially led to identification (the 5% cut score).



MODULE: Acr	nievement																			
										2018-201							2019-202			
	% Tested 2019-2020	In Need of Support	Close	Ready	Exceeding	Ready or Exceeding	In Need of Support	Close	Ready	Exceeding	Ready or Exceeding	District Avg Ready or Exceeding	State Avg Ready or Exceeding	In Need of Support	Close	Ready	Exceeding	Ready or Exceeding	District Avg Ready or Exceeding	State Avg Ready or Exceeding
All Grades All	Students	Reading																		
All Students Percentage of Students	CV						40.75	27.92	21.51	9.81	31.32		41.27	cv	cv	CV	cv	cv		cv
3rd Grade Eng	glish Lang	uage Arts (I	ELA)																	
All Students Percentage of Students	CV	43.82	20.22	23.60	12.36	35.96	48.91	22.83	16.30	11.96	28.26	37.29	41.00	cv	cv	cv	CV	CV		cv
All Students Num Students	nber of	39	18	21	11	32	45	21	15	11	26			cv	cv	cv	CV	cv		
African American	CV	N<10	N<10	N<10	N<10	N<10	N<10	N<10	N<10	N<10	N<10	41.67	23.40	cv	cv	CV	CV	CV		cv
Hispanic	CV	42.42	33.33	RV	RV	24.24	56.52	RV	RV	<5%	17.39	27.63	34.25	cv	CV	CV	CV	CV		CV
Caucasian	CV	45.65	RV	28.26	RV	43.48	50.00	23.21	RV	RV	26.79	38.65	48.23	cv	cv	CV	CV	CV		cv
Economically Disadvantaged	cv	43.24	21.62	21.62	13.51	35.14	50.00	22.50	RV	RV	27.50	30.07	32.57	cv	cv	CV	CV	CV		cv
Non- Economically Disadvantaged	CV	RV	RV	33.33	6.67	40.00	RV	RV	8.33	25.00	33.33	50.60	59.50	cv	cv	CV	cv	cv		cv
Students with Disabilities	cv	RV	RV	23.08	7.69	30.77	RV	RV	5.56	<5%	5.56	14.61	14.51	cv	cv	CV	CV	CV		cv
Students without Disabilities	cv	42.11	21.05	23.68	13.16	36.84	37.84	28.38	18.92	14.86	33.78	42.56	45.59	CV	cv	cv	cv	cv		CV
Students with the assessment: Nur	-	-	e disabilities	who take an	alternate	RV (RV %)							RV (RV %)							CV (CV %)
Current English Learners (EL)	CV	52.00	RV	RV	8.00	24.00	RV	RV	10.53	5.26	15.79	22.64	33.45	CV	cv	CV	cv	CV		CV
Non-English Learners (includes Former EL Monitored 1-4 years)	cv	40.63	RV	26.56	RV	40.63	46.58	21.92	17.81	13.70	31.51	39.14	42.09	cv	cv	cv	cv	cv		cv
Former English Learner (Monitored 1-4 years)	cv											28.57		cv	cv	cv	CV	CV		cv
Recently Arrived Indicators: Numb			Excluded fr	om Accounta	ability	RV (RV %)							RV (RV %)							(%)
Homeless	cv	N<10	N<10	N<10	N<10	N<10	N<10	N<10	N<10	N<10	N<10	0.00	28.14	cv	cv	cv	cv	cv		cv
Children in Foster Care	CV											0.00		cv	cv	CV	CV	CV		cv

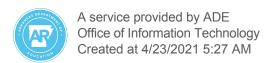




				2017-201	18					2018-201	9						2019-202)		
	% Tested 2019-2020	In Need of Support	Close	Ready	Exceeding	Ready or Exceeding	In Need of Support	Close	Ready	Exceeding	Ready or Exceeding	District Avg Ready or Exceeding	State Avg Ready or Exceeding	In Need of Support	Close	Ready	Exceeding	Ready or Exceeding	District Avg Ready or Exceeding	State Avg Ready or Exceeding
Children with Parent that is Military Connected	cv	N<10	N<10	N<10	N<10	N<10						50.00		cv	cv	cv	cv	cv		cv
Gifted and Talented	cv	N<10	N<10	N<10	N<10	N<10	N<10	N<10	N<10	N<10	N<10	91.43	88.38	cv	cv	CV	CV	CV		CV
Female Students	cv	34.78	RV	34.78	RV	45.65	48.98	RV	RV	16.33	32.65	40.93	46.06	cv	cv	CV	CV	cv		cv
Male Students	cv	53.49	RV	RV	13.95	25.58	48.84	27.91	RV	RV	23.26	32.86	36.21	cv	cv	CV	CV	CV		cv
Migrant	cv	N<10	N<10	N<10	N<10	N<10	N<10	N<10	N<10	N<10	N<10	100.00	24.17	cv	cv	cv	CV	cv		CV



MODULE: Ac	hievement																			
				2017-201						2018-201							2019-202			
	% Tested 2019-2020	In Need of Support	Close	Ready	Exceeding	Ready or Exceeding	In Need of Support	Close	Ready	Exceeding	Ready or Exceeding	District Avg Ready or Exceeding	State Avg Ready or Exceeding	In Need of Support	Close	Ready	Exceeding	Ready or Exceeding	District Avg Ready or Exceeding	State Avg Ready or Exceeding
3rd Grade Ma																				
All Students Percentage of Students	CV	21.35	33.71	32.58	12.36	44.94	20.65	22.83	40.22	16.30	56.52	59.11	61.47	cv	cv	cv	cv	cv		cv
All Students Nur Students	mber of	19	30	29	11	40	19	21	37	15	52			cv	cv	cv	CV	cv		
African American	cv	N<10	N<10	N<10	N<10	N<10	N<10	N<10	N<10	N<10	N<10	66.67	42.53	cv	cv	cv	cv	cv		CV
Hispanic	CV	RV	33.33	30.30	RV	42.42	RV	RV	34.78	<5%	39.13	46.05	54.19	CV	CV	CV	cv	CV		CV
Caucasian	cv	RV	34.78	32.61	RV	45.65	21.43	19.64	39.29	19.64	58.93	60.43	69.28	cv	cv	CV	CV	cv		cv
Economically Disadvantaged	CV	RV	32.43	35.14	RV	47.30	20.00	25.00	41.25	13.75	55.00	50.33	53.69	cv	cv	CV	CV	cv		CV
Non- Economically Disadvantaged	CV	RV	RV	20.00	13.33	33.33	RV	RV	33.33	33.33	66.67	75.30	78.53	cv	cv	cv	CV	cv		cv
Students with Disabilities	cv	RV	RV	<5%	15.38	15.38	RV	RV	16.67	<5%	16.67	25.84	24.28	cv	cv	cv	cv	cv		CV
Students without Disabilities	cv	RV	34.21	38.16	RV	50.00	RV	22.97	45.95	RV	66.22	66.84	67.92	cv	cv	cv	cv	cv		cv
Students with the assessment: Nu	-	-	e disabilities	who take ar	alternate	RV (RV %)							RV (RV %)							CV (CV %)
Current English Learners (EL)	cv	RV	40.00	RV	8.00	40.00	RV	RV	31.58	10.53	42.11	49.06	53.06	cv	cv	cv	cv	CV		CV
Non-English Learners (includes Former EL Monitored 1-4 years)	cv	RV	31.25	32.81	RV	46.88	19.18	20.55	42.47	17.81	60.27	60.38	62.68	cv	cv	CV	cv	cv		cv
Former English Learner (Monitored 1-4 years)	cv											42.86		cv	cv	CV	CV	CV		CV
Recently Arrived Indicators: Number	•	,	Excluded fr	om Accounta	ability	RV (RV %)							RV (RV %)							(%)
Homeless	cv	N<10	N<10	N<10	N<10	N<10	N<10	N<10	N<10	N<10	N<10	33.33	47.87	cv	cv	cv	cv	cv		CV
Children in Foster Care	CV											0.00		cv	cv	CV	CV	cv		CV
Children with Parent that is Military Connected	cv	N<10	N<10	N<10	N<10	N<10						66.67		cv	cv	cv	CV	cv		cv





				2017-201	18					2018-201	9						2019-202	0		
	% Tested 2019-2020	In Need of Support	Close	Ready	Exceeding	Ready or Exceeding	In Need of Support	Close	Ready	Exceeding	Ready or Exceeding	District Avg Ready or Exceeding	State Avg Ready or Exceeding	In Need of Support	Close	Ready	Exceeding	Ready or Exceeding	District Avg Ready or Exceeding	State Avg Ready or Exceeding
Gifted and Talented	cv	N<10	N<10	N<10	N<10	N<10	N<10	N<10	N<10	N<10	N<10	97.14	96.56	cv	cv	cv	cv	cv		cv
Female Students	cv	RV	36.96	26.09	RV	39.13	RV	RV	46.94	16.33	63.27	60.23	62.75	cv	cv	cv	cv	cv		CV
Male Students	cv	RV	30.23	39.53	RV	51.16	RV	27.91	32.56	RV	48.84	57.75	60.26	cv	CV	cv	cv	cv		cv
Migrant	CV	N<10	N<10	N<10	N<10	N<10	N<10	N<10	N<10	N<10	N<10	100.00	44.70	cv	cv	CV	CV	CV		CV



	mevement																			
				2017-201	18					2018-201							2019-202	0		
	% Tested 2019-2020	In Need of Support	Close	Ready	Exceeding	Ready or Exceeding	In Need of Support	Close	Ready	Exceeding	Ready or Exceeding	District Avg Ready or Exceeding	State Avg Ready or Exceeding	In Need of Support	Close	Ready	Exceeding	Ready or Exceeding	District Avg Ready or Exceeding	State Avg Ready or Exceeding
3rd Grade Sci	ience																			
All Students Percentage of Students	CV	64.29	RV	17.86	RV	26.19	53.26	19.57	RV	RV	27.17	34.04	39.11	CV	cv	CV	cv	cv		cv
All Students Nur Students	mber of	54	RV	15	RV	22	49	18	RV	RV	25			cv	cv	CV	cv	cv		
African American	cv	N<10	N<10	N<10	N<10	N<10	N<10	N<10	N<10	N<10	N<10	33.33	18.73	cv	cv	CV	CV	CV		CV
Hispanic	cv	58.06	RV	RV	9.68	25.81	RV	RV	8.70	<5%	13.04	19.48	29.68	cv	CV	CV	CV	CV		CV
Caucasian	cv	65.91	RV	22.73	RV	27.27	55.36	RV	RV	21.43	28.57	36.20	48.17	cv	cv	CV	cv	CV		CV
Economically Disadvantaged	CV	60.87	RV	20.29	RV	28.99	55.00	21.25	RV	RV	23.75	25.16	30.43	cv	cv	CV	CV	CV		CV
Non- Economically Disadvantaged	CV	RV	RV	6.67	6.67	13.33	RV	RV	16.67	33.33	50.00	50.30	58.17	cv	cv	CV	CV	cv		CV
Students with Disabilities	cv	N<10	N<10	N<10	N<10	N<10	RV	RV	<5%	<5%	<5%	11.24	14.16	cv	cv	CV	CV	CV		CV
Students without Disabilities	cv	60.53	RV	19.74	RV	28.95	43.24	22.97	RV	RV	33.78	39.32	43.44	cv	cv	cv	CV	cv		cv
Students with the assessment: Nu	-	-	e disabilities	who take ar	alternate	RV (RV %)							RV (RV %)							CV (CV %)
Current English Learners (EL)	cv	RV	RV	16.67	<5%	20.83	RV	RV	<5%	10.53	10.53	18.87	28.20	cv	cv	cv	cv	cv		cv
Non-English Learners (includes Former EL Monitored 1-4 years)	cv	63.33	RV	18.33	RV	28.33	49.32	RV	RV	19.18	31.51	35.95	40.69	cv	cv	cv	cv	CV		cv
Former English Learner (Monitored 1-4 years)	cv											28.57		cv	cv	cv	cv	cv		cv
Recently Arrived	-		Excluded fr	rom Accounta	ability	RV (RV %)							RV (RV %)							(%)
Homeless	CV	N<10	N<10	N<10	N<10	N<10	N<10	N<10	N<10	N<10	N<10	0.00	25.85	cv	CV	CV	cv	cv		CV
Children in Foster Care	cv											0.00		CV	cv	cv	cv	cv		CV
Children with Parent that is Military Connected	cv	N<10	N<10	N<10	N<10	N<10						50.00		cv	cv	cv	cv	cv		CV



				2017-201	8					2018-201	9						2019-202	0		
	% Tested 2019-2020	In Need of Support	Close	Ready	Exceeding	Ready or Exceeding	In Need of Support	Close	Ready	Exceeding	Ready or Exceeding	District Avg Ready or Exceeding	State Avg Ready or Exceeding	In Need of Support	Close	Ready	Exceeding	Ready or Exceeding	District Avg Ready or Exceeding	State Avg Ready or Exceeding
Gifted and Talented	cv	N<10	N<10	N<10	N<10	N<10	N<10	N<10	N<10	N<10	N<10	94.29	87.58	cv	cv	cv	cv	cv		cv
Female Students	cv	61.36	RV	RV	6.82	27.27	53.06	20.41	RV	RV	26.53	33.08	38.62	cv	cv	cv	cv	cv		CV
Male Students	cv	67.50	RV	RV	10.00	25.00	53.49	RV	RV	18.60	27.91	35.21	39.57	cv	CV	cv	cv	cv		cv
Migrant	cv	N<10	N<10	N<10	N<10	N<10	N<10	N<10	N<10	N<10	N<10	0.00	22.85	cv	CV	cv	cv	cv		CV



WODULE: ACI																				
				2017-201	18					2018-201							2019-2020			
	% Tested 2019-2020	In Need of Support	Close	Ready	Exceeding	Ready or Exceeding	In Need of Support	Close	Ready	Exceeding	Ready or Exceeding	District Avg Ready or Exceeding	State Avg Ready or Exceeding	In Need of Support	Close	Ready	Exceeding	Ready or Exceeding	District Avg Ready or Exceeding	State Avg Ready or Exceeding
4th Grade Eng																				
All Students Percentage of Students	CV	34.07	30.77	16.48	18.68	35.16	40.96	24.10	15.66	19.28	34.94	42.77	44.98	CV	cv	cv	cv	cv		cv
All Students Nun Students	nber of	31	28	15	17	32	34	20	13	16	29			cv	cv	CV	CV	cv		
African American	cv	N<10	N<10	N<10	N<10	N<10	N<10	N<10	N<10	N<10	N<10	50.00	27.02	cv	cv	cv	CV	cv		CV
Hispanic	cv	47.37	RV	RV	10.53	28.95	38.24	32.35	RV	RV	29.41	33.70	36.26	cv	cv	CV	CV	CV		CV
Caucasian	cv	26.32	31.58	RV	RV	42.11	36.84	RV	RV	26.32	44.74	44.25	52.79	cv	cv	cv	cv	cv		cv
Economically Disadvantaged	CV	36.71	31.65	15.19	16.46	31.65	44.62	24.62	15.38	15.38	30.77	34.74	35.92	cv	cv	cv	CV	cv		CV
Non- Economically Disadvantaged	cv	RV	RV	25.00	33.33	58.33	RV	RV	16.67	33.33	50.00	56.82	64.30	cv	cv	cv	cv	cv		cv
Students with Disabilities	cv	RV	RV	23.53	11.76	35.29	RV	RV	9.09	9.09	18.18	10.14	13.41	cv	cv	CV	CV	cv		CV
Students without Disabilities	CV	29.73	35.14	14.86	20.27	35.14	34.72	27.78	16.67	20.83	37.50	48.19	50.44	CV	cv	cv	cv	cv		cv
Students with the assessment: Nur	-	-	e disabilities	who take ar	n alternate	RV (RV %)							RV (RV %)							CV (CV %)
Current English Learners (EL)	CV	46.15	RV	RV	11.54	26.92	42.86	39.29	RV	RV	17.86	32.89	33.78	CV	cv	cv	CV	cv		CV
Non-English Learners (includes Former EL Monitored 1-4 years)	cv	29.23	32.31	16.92	21.54	38.46	40.00	RV	RV	23.64	43.64	44.61	46.57	cv	cv	cv	cv	cv		cv
Former English Learner (Monitored 1-4 years)	cv						N<10	N<10	N<10	N<10	N<10	76.92	71.49	cv	CV	cv	cv	cv		cv
Recently Arrived	-		Excluded fr	om Accounta	ability	RV (RV %)							RV (RV %)							(%)
Indicators: Numb	cv (Percent)	N<10	N<10	N<10	N<10	N<10	N<10	N<10	N<10	N<10	N<10	8.33	30.47	cv	CV	CV	CV	cv		CV
Children in Foster Care	cv	N<10	N<10	N<10	N<10	N<10						0.00		cv	cv	cv	cv	cv		cv
Children with Parent that is Military Connected	cv						N<10	N<10	N<10	N<10	N<10	80.00	59.37	cv	cv	cv	cv	cv		cv



				2017-201	8					2018-201	9						2019-202	0		
	% Tested 2019-2020	In Need of Support	Close	Ready	Exceeding	Ready or Exceeding	In Need of Support	Close	Ready	Exceeding	Ready or Exceeding	District Avg Ready or Exceeding	State Avg Ready or Exceeding	In Need of Support	Close	Ready	Exceeding	Ready or Exceeding	District Avg Ready or Exceeding	State Avg Ready or Exceeding
Gifted and Talented	cv	N<10	N<10	N<10	N<10	N<10	N<10	N<10	N<10	N<10	N<10	87.50	91.19	cv	cv	cv	cv	cv		cv
Female Students	cv	30.95	35.71	RV	RV	33.33	35.14	RV	RV	18.92	40.54	45.26	50.06	cv	cv	cv	cv	cv		cv
Male Students	cv	36.73	26.53	RV	RV	36.73	45.65	23.91	RV	RV	30.43	40.48	40.24	cv	CV	cv	cv	cv		cv
Migrant	cv	N<10	N<10	N<10	N<10	N<10	N<10	N<10	N<10	N<10	N<10	18.18	25.08	cv	cv	CV	CV	CV		CV



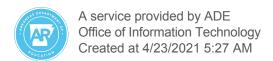
MODULE. ACI	nievement																			
				2017-201						2018-201							2019-202			
	% Tested 2019-2020	In Need of Support	Close	Ready	Exceeding	Ready or Exceeding	In Need of Support	Close	Ready	Exceeding	Ready or Exceeding	District Avg Ready or Exceeding	State Avg Ready or Exceeding	In Need of Support	Close	Ready	Exceeding	Ready or Exceeding	District Avg Ready or Exceeding	State Avg Ready or Exceeding
4th Grade Mat																				
All Students Percentage of Students	cv	RV	45.05	40.66	RV	49.45	19.28	28.92	39.76	12.05	51.81	53.51	53.37	cv	cv	cv	cv	cv		CV
All Students Nun Students	nber of	RV	41	37	RV	45	16	24	33	10	43			cv	cv	CV	CV	cv		
African American	CV	N<10	N<10	N<10	N<10	N<10	N<10	N<10	N<10	N<10	N<10	40.00	30.31	CV	cv	cv	CV	cv		cv
Hispanic	cv	RV	52.63	34.21	RV	39.47	RV	29.41	41.18	RV	50.00	51.09	50.45	CV	cv	cv	CV	CV		cv
Caucasian	CV	RV	44.74	42.11	RV	52.63	RV	26.32	42.11	RV	60.53	54.87	61.45	cv	cv	CV	CV	CV		cv
Economically Disadvantaged	CV	RV	48.10	39.24	RV	45.57	RV	30.77	36.92	RV	47.69	45.13	45.01	cv	cv	CV	cv	cv		CV
Non- Economically Disadvantaged	CV	RV	RV	50.00	25.00	75.00	RV	RV	50.00	16.67	66.67	68.18	71.21	CV	cv	CV	CV	CV		CV
Students with Disabilities	CV	RV	RV	35.29	<5%	35.29	RV	RV	9.09	9.09	18.18	18.84	20.00	cv	cv	CV	CV	CV		cv
Students without Disabilities	CV	RV	43.24	41.89	RV	52.70	RV	31.94	44.44	RV	56.94	59.28	59.15	cv	cv	CV	cv	cv		cv
Students with the assessment: Nur	-	-	e disabilities	who take ar	n alternate	RV (RV %)							RV (RV %)							CV (CV %)
Current English Learners (EL)	cv	RV	50.00	46.15	RV	50.00	RV	35.71	39.29	RV	42.86	51.32	49.98	cv	cv	cv	cv	cv		CV
Non-English Learners (includes Former EL Monitored 1-4 years)	CV	RV	43.08	38.46	RV	49.23	RV	25.45	40.00	RV	56.36	53.92	53.85	CV	cv	CV	cv	CV		cv
Former English Learner (Monitored 1-4 years)	cv						N<10	N<10	N<10	N<10	N<10	84.62	79.88	cv	cv	cv	cv	cv		cv
Recently Arrived Indicators: Numb			Excluded fr	om Accounta	ability	RV (RV %)							RV (RV %)							(%)
Homeless	cv	N<10	N<10	N<10	N<10	N<10	N<10	N<10	N<10	N<10	N<10	25.00	37.75	cv	cv	cv	cv	cv		cv
Children in Foster Care	CV	N<10	N<10	N<10	N<10	N<10						0.00		cv	cv	cv	cv	cv		CV
Children with Parent that is Military Connected	cv						N<10	N<10	N<10	N<10	N<10	100.00	65.24	cv	cv	cv	cv	cv		cv



				2017-201	8					2018-201	9						2019-202	0		
	% Tested 2019-2020	In Need of Support	Close	Ready	Exceeding	Ready or Exceeding	In Need of Support	Close	Ready	Exceeding	Ready or Exceeding	District Avg Ready or Exceeding	State Avg Ready or Exceeding	In Need of Support	Close	Ready	Exceeding	Ready or Exceeding	District Avg Ready or Exceeding	State Avg Ready or Exceeding
Gifted and Talented	cv	N<10	N<10	N<10	N<10	N<10	N<10	N<10	N<10	N<10	N<10	96.88	92.26	cv	cv	cv	cv	cv		cv
Female Students	cv	RV	45.24	40.48	RV	47.62	RV	RV	43.24	13.51	56.76	55.60	53.08	cv	cv	cv	cv	cv		cv
Male Students	cv	RV	44.90	40.82	RV	51.02	RV	34.78	36.96	RV	47.83	51.59	53.64	cv	cv	cv	cv	cv		cv
Migrant	cv	N<10	N<10	N<10	N<10	N<10	N<10	N<10	N<10	N<10	N<10	54.55	38.80	cv	cv	CV	CV	CV		CV



MODULE: Ac	hievement																			
				2017-201						2018-201							2019-202	0		
	% Tested 2019-2020	In Need of Support	Close	Ready	Exceeding	Ready or Exceeding	In Need of Support	Close	Ready	Exceeding	Ready or Exceeding	District Avg Ready or Exceeding	State Avg Ready or Exceeding	In Need of Support	Close	Ready	Exceeding	Ready or Exceeding	District Avg Ready or Exceeding	State Avg Ready or Exceeding
4th Grade Sci																				
All Students Percentage of Students	CV	45.88	29.41	RV	RV	24.71	46.99	20.48	20.48	12.05	32.53	39.67	41.97	cv	cv	CV	cv	cv		cv
All Students Nur Students	mber of	39	25	RV	RV	21	39	17	17	10	27			cv	cv	cv	CV	cv		
African American	cv	N<10	N<10	N<10	N<10	N<10	N<10	N<10	N<10	N<10	N<10	30.00	21.29	CV	cv	CV	CV	cv		cv
Hispanic	cv	52.63	31.58	RV	RV	15.79	44.12	RV	RV	11.76	29.41	33.70	33.93	cv	cv	CV	cv	cv		cv
Caucasian	CV	38.24	32.35	RV	RV	29.41	42.11	RV	26.32	RV	39.47	42.18	50.74	CV	CV	CV	CV	CV		CV
Economically Disadvantaged	CV	50.00	28.95	RV	RV	21.05	47.69	21.54	RV	RV	30.77	31.82	33.20	cv	cv	cv	cv	cv		CV
Non- Economically Disadvantaged	CV	N<10	N<10	N<10	N<10	N<10	RV	RV	27.78	11.11	38.89	53.41	60.68	CV	CV	CV	CV	CV		CV
Students with Disabilities	cv	RV	RV	<5%	9.09	9.09	RV	RV	18.18	<5%	18.18	11.59	13.55	cv	cv	CV	CV	CV		CV
Students without Disabilities	cv	40.54	32.43	RV	RV	27.03	41.67	23.61	20.83	13.89	34.72	44.34	46.89	cv	cv	cv	cv	cv		cv
Students with th assessment: Nu	-	-	e disabilities	who take ar	alternate	RV (RV %)							RV (RV %)							CV (CV %)
Current English Learners (EL)	cv	53.85	RV	RV	7.69	15.38	46.43	RV	RV	7.14	21.43	31.58	31.32	CV	cv	CV	cv	CV		CV
Non-English Learners (includes Former EL Monitored 1-4 years)	cv	42.37	28.81	RV	RV	28.81	47.27	RV	23.64	RV	38.18	41.18	43.48	cv	cv	CV	CV	CV		CV
Former English Learner (Monitored 1-4 years)	cv						N<10	N<10	N<10	N<10	N<10	84.62	61.69	cv	cv	cv	cv	cv		cv
Recently Arrived Indicators: Numl	•	,	Excluded fr	om Accounta	ability	RV (RV %)							RV (RV %)							(%)
Homeless	cv	N<10	N<10	N<10	N<10	N<10	N<10	N<10	N<10	N<10	N<10	8.33	29.28	cv	cv	cv	cv	cv		cv
Children in Foster Care	CV	N<10	N<10	N<10	N<10	N<10						0.00		cv	cv	cv	CV	cv		cv
Children with Parent that is Military Connected	cv						N<10	N<10	N<10	N<10	N<10	60.00	55.53	cv	cv	cv	CV	cv		cv

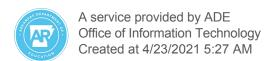




				2017-201	8					2018-201	9						2019-202	0		
	% Tested 2019-2020	In Need of Support	Close	Ready	Exceeding	Ready or Exceeding	In Need of Support	Close	Ready	Exceeding	Ready or Exceeding	District Avg Ready or Exceeding	State Avg Ready or Exceeding	In Need of Support	Close	Ready	Exceeding	Ready or Exceeding	District Avg Ready or Exceeding	State Avg Ready or Exceeding
Gifted and Talented	cv	N<10	N<10	N<10	N<10	N<10	N<10	N<10	N<10	N<10	N<10	100.00	88.18	cv	cv	cv	cv	cv		cv
Female Students	cv	51.22	29.27	RV	RV	19.51	48.65	RV	RV	10.81	35.14	39.66	41.26	cv	cv	cv	cv	cv		CV
Male Students	cv	40.91	29.55	RV	RV	29.55	45.65	23.91	RV	RV	30.43	39.68	42.63	cv	CV	cv	cv	cv		cv
Migrant	CV	N<10	N<10	N<10	N<10	N<10	N<10	N<10	N<10	N<10	N<10	27.27	23.75	cv	cv	CV	CV	CV		CV



MODULE: Ac	hievement																			
				2017-201						2018-201							2019-202			
	% Tested 2019-2020	In Need of Support	Close	Ready	Exceeding	Ready or Exceeding	In Need of Support	Close	Ready	Exceeding	Ready or Exceeding	District Avg Ready or Exceeding	State Avg Ready or Exceeding	In Need of Support	Close	Ready	Exceeding	Ready or Exceeding	District Avg Ready or Exceeding	State Avg Ready or Exceeding
5th Grade En	glish Lang	uage Arts (I	ELA)																	
All Students Percentage of Students	CV	47.13	20.69	12.64	19.54	32.18	32.61	25.00	23.91	18.48	42.39	43.91	44.42	CV	cv	CV	cv	cv		cv
All Students Nur Students	mber of	41	18	11	17	28	30	23	22	17	39			cv	cv	CV	cv	cv		
African American	cv	N<10	N<10	N<10	N<10	N<10	N<10	N<10	N<10	N<10	N<10	28.57	24.65	cv	cv	cv	CV	cv		CV
Hispanic	cv	38.46	RV	RV	11.54	26.92	34.21	26.32	RV	RV	39.47	38.46	38.79	cv	cv	cv	CV	cv		cv
Caucasian	cv	47.06	RV	RV	23.53	35.29	29.73	27.03	RV	RV	43.24	44.69	52.14	cv	CV	CV	cv	CV		CV
Economically Disadvantaged	cv	48.65	21.62	RV	RV	29.73	35.14	28.38	21.62	14.86	36.49	34.90	34.87	cv	cv	CV	CV	CV		CV
Non- Economically Disadvantaged	cv	RV	RV	15.38	30.77	46.15	RV	RV	33.33	33.33	66.67	60.49	64.36	cv	cv	cv	cv	cv		cv
Students with Disabilities	cv	RV	RV	<5%	5.88	5.88	RV	RV	<5%	<5%	<5%	3.33	11.12	cv	cv	cv	CV	cv		CV
Students without Disabilities	cv	38.57	22.86	15.71	22.86	38.57	19.74	28.95	28.95	22.37	51.32	50.00	49.74	cv	cv	cv	CV	cv		cv
Students with th assessment: Nu	-	-	e disabilities	who take ar	alternate	RV (RV %)							RV (RV %)							CV (CV %)
Current English Learners (EL)	CV	47.62	RV	RV	<5%	14.29	35.71	RV	RV	21.43	46.43	44.44	35.87	cv	cv	cv	cv	cv		cv
Non-English Learners (includes Former EL Monitored 1-4 years)	cv	46.97	RV	RV	24.24	37.88	31.25	28.13	23.44	17.19	40.63	43.83	45.53	cv	cv	CV	cv	CV		CV
Former English Learner (Monitored 1-4 years)	cv						N<10	N<10	N<10	N<10	N<10	92.31	67.64	cv	cv	cv	cv	cv		cv
Recently Arrived Indicators: Num	•	,	Excluded fr	om Accounta	ability	RV (RV %)							RV (RV %)							(%)
Homeless	cv	N<10	N<10	N<10	N<10	N<10	N<10	N<10	N<10	N<10	N<10	40.00	29.55	cv	cv	cv	cv	cv		cv
Children in Foster Care	CV											0.00		cv	cv	cv	CV	cv		cv
Children with Parent that is Military Connected	cv													cv	cv	cv	cv	CV		cv





				2017-201	18					2018-201	9						2019-202	0		
	% Tested 2019-2020	In Need of Support	Close	Ready	Exceeding	Ready or Exceeding	In Need of Support	Close	Ready	Exceeding	Ready or Exceeding	District Avg Ready or Exceeding	State Avg Ready or Exceeding	In Need of Support	Close	Ready	Exceeding	Ready or Exceeding	District Avg Ready or Exceeding	State Avg Ready or Exceeding
Gifted and Talented	cv	N<10	N<10	N<10	N<10	N<10	N<10	N<10	N<10	N<10	N<10	91.43	89.86	cv	cv	cv	cv	cv		cv
Female Students	cv	41.67	RV	RV	22.22	41.67	RV	31.71	24.39	RV	46.34	52.17	50.99	cv	cv	cv	cv	cv		cv
Male Students	cv	50.98	23.53	RV	RV	25.49	41.18	RV	23.53	RV	39.22	35.65	38.12	cv	cv	cv	cv	cv		cv
Migrant	CV	N<10	N<10	N<10	N<10	N<10	N<10	N<10	N<10	N<10	N<10	37.50	23.40	cv	cv	cv	CV	cv		cv




MODULE: Ac	hievement																			
				2017-201						2018-201							2019-202			
	% Tested 2019-2020	In Need of Support	Close	Ready	Exceeding	Ready or Exceeding	In Need of Support	Close	Ready	Exceeding	Ready or Exceeding	District Avg Ready or Exceeding	State Avg Ready or Exceeding	In Need of Support	Close	Ready	Exceeding	Ready or Exceeding	District Avg Ready or Exceeding	State Avg Ready or Exceeding
5th Grade Ma																				
All Students Percentage of Students	cv	12.79	45.35	29.07	12.79	41.86	10.87	34.78	42.39	11.96	54.35	55.00	48.82	CV	cv	CV	cv	cv		cv
All Students Nur Students	mber of	11	39	25	11	36	10	32	39	11	50			cv	cv	CV	CV	CV		
African American	cv	N<10	N<10	N<10	N<10	N<10	N<10	N<10	N<10	N<10	N<10	35.71	25.89	cv	cv	cv	cv	cv		CV
Hispanic	cv	RV	46.15	RV	19.23	46.15	RV	36.84	50.00	RV	55.26	49.45	44.97	cv	CV	CV	CV	CV		CV
Caucasian	cv	RV	42.00	30.00	RV	40.00	RV	32.43	40.54	RV	54.05	56.59	57.29	cv	cv	CV	cv	cv		CV
Economically Disadvantaged	cv	RV	45.21	31.51	RV	42.47	RV	41.89	41.89	RV	50.00	48.32	39.40	cv	cv	CV	CV	cv		CV
Non- Economically Disadvantaged	cv	RV	RV	15.38	23.08	38.46	RV	RV	44.44	27.78	72.22	67.28	68.49	cv	cv	cv	cv	cv		cv
Students with Disabilities	cv	RV	RV	11.76	<5%	11.76	RV	RV	6.25	<5%	6.25	5.00	12.66	cv	cv	CV	CV	CV		CV
Students without Disabilities	cv	RV	42.03	33.33	RV	49.28	RV	32.89	50.00	RV	64.47	62.50	54.60	cv	cv	cv	CV	cv		cv
Students with th assessment: Nu	-	-	e disabilities	who take ar	alternate	RV (RV %)							RV (RV %)							CV (CV %)
Current English Learners (EL)	cv	RV	47.62	RV	19.05	47.62	RV	RV	57.14	7.14	64.29	53.97	42.92	CV	cv	cv	cv	CV		CV
Non-English Learners (includes Former EL Monitored 1-4 years)	cv	RV	44.62	29.23	RV	40.00	RV	37.50	35.94	RV	50.00	55.16	49.58	cv	cv	CV	cv	cv		cv
Former English Learner (Monitored 1-4 years)	cv						N<10	N<10	N<10	N<10	N<10	84.62	74.01	cv	cv	CV	CV	CV		CV
Recently Arrived Indicators: Numl	Ü	,	Excluded fr	om Accounta	ability	RV (RV %)							RV (RV %)							(%)
Homeless	cv	N<10	N<10	N<10	N<10	N<10	N<10	N<10	N<10	N<10	N<10	60.00	33.02	cv	cv	cv	cv	cv		CV
Children in Foster Care	cv											0.00		cv	cv	CV	CV	cv		CV
Children with Parent that is Military Connected	cv													cv	cv	cv	CV	cv		cv



				2017-201	18					2018-201	9						2019-2020	0		
	% Tested 2019-2020	In Need of Support	Close	Ready	Exceeding	Ready or Exceeding	In Need of Support	Close	Ready	Exceeding	Ready or Exceeding	District Avg Ready or Exceeding	State Avg Ready or Exceeding	In Need of Support	Close	Ready	Exceeding	Ready or Exceeding	District Avg Ready or Exceeding	State Avg Ready or Exceeding
Gifted and Talented	cv	N<10	N<10	N<10	N<10	N<10	N<10	N<10	N<10	N<10	N<10	100.00	89.56	cv	cv	cv	cv	CV		cv
Female Students	cv	RV	48.57	28.57	RV	42.86	RV	34.15	48.78	RV	58.54	53.04	49.75	cv	cv	cv	cv	cv		CV
Male Students	cv	RV	43.14	29.41	RV	41.18	RV	35.29	37.25	RV	50.98	56.96	47.92	cv	CV	cv	cv	CV		cv
Migrant	CV	N<10	N<10	N<10	N<10	N<10	N<10	N<10	N<10	N<10	N<10	37.50	35.82	cv	cv	CV	CV	CV		CV



MODULE: Ac	hievement																			
				2017-201						2018-201							2019-202			
	% Tested 2019-2020	In Need of Support	Close	Ready	Exceeding	Ready or Exceeding	In Need of Support	Close	Ready	Exceeding	Ready or Exceeding	District Avg Ready or Exceeding	State Avg Ready or Exceeding	In Need of Support	Close	Ready	Exceeding	Ready or Exceeding	District Avg Ready or Exceeding	State Avg Ready or Exceeding
5th Grade Sci																				
All Students Percentage of Students	CV	41.38	32.18	RV	RV	26.44	27.17	34.78	27.17	10.87	38.04	40.43	40.46	cv	cv	CV	cv	cv		cv
All Students Nur Students	mber of	36	28	RV	RV	23	25	32	25	10	35			cv	cv	cv	CV	cv		
African American	cv	N<10	N<10	N<10	N<10	N<10	N<10	N<10	N<10	N<10	N<10	28.57	17.58	CV	cv	CV	CV	cv		CV
Hispanic	cv	RV	53.85	RV	11.54	23.08	28.95	42.11	RV	RV	28.95	32.97	33.35	cv	cv	CV	cv	CV		CV
Caucasian	CV	47.06	23.53	RV	RV	29.41	RV	37.84	32.43	RV	37.84	42.44	49.72	CV	CV	CV	CV	CV		CV
Economically Disadvantaged	CV	41.89	35.14	RV	RV	22.97	28.38	41.89	RV	RV	29.73	30.87	30.93	CV	cv	CV	CV	CV		CV
Non- Economically Disadvantaged	CV	RV	RV	38.46	7.69	46.15	RV	RV	44.44	27.78	72.22	58.02	60.36	cv	cv	cv	CV	cv		cv
Students with Disabilities	CV	RV	RV	11.76	<5%	11.76	RV	RV	6.25	<5%	6.25	5.00	12.09	cv	cv	CV	CV	CV		CV
Students without Disabilities	cv	32.86	37.14	RV	RV	30.00	17.11	38.16	31.58	13.16	44.74	45.75	44.99	cv	cv	cv	cv	cv		cv
Students with the assessment: Nu			e disabilities	who take ar	alternate	RV (RV %)							RV (RV %)							CV (CV %)
Current English Learners (EL)	CV	RV	52.38	RV	9.52	19.05	RV	35.71	RV	17.86	32.14	33.33	30.39	CV	cv	CV	cv	CV		CV
Non-English Learners (includes Former EL Monitored 1-4 years)	cv	45.45	25.76	RV	RV	28.79	RV	34.38	32.81	RV	40.63	41.56	41.77	cv	cv	CV	CV	CV		cv
Former English Learner (Monitored 1-4 years)	cv						N<10	N<10	N<10	N<10	N<10	84.62	54.08	cv	cv	cv	cv	cv		cv
Recently Arrived Indicators: Number	•	,	Excluded fr	om Accounta	ability	RV (RV %)							RV (RV %)							(%)
Homeless	cv	N<10	N<10	N<10	N<10	N<10	N<10	N<10	N<10	N<10	N<10	40.00	27.13	cv	cv	cv	cv	cv		cv
Children in Foster Care	CV											0.00		cv	cv	CV	CV	cv		cv
Children with Parent that is Military Connected	cv													cv	cv	cv	cv	cv		cv





				2017-201	8					2018-201	9						2019-202	0		
	% Tested 2019-2020	In Need of Support	Close	Ready	Exceeding	Ready or Exceeding	In Need of Support	Close	Ready	Exceeding	Ready or Exceeding	District Avg Ready or Exceeding	State Avg Ready or Exceeding	In Need of Support	Close	Ready	Exceeding	Ready or Exceeding	District Avg Ready or Exceeding	State Avg Ready or Exceeding
Gifted and Talented	cv	N<10	N<10	N<10	N<10	N<10	N<10	N<10	N<10	N<10	N<10	91.43	86.11	cv	cv	cv	cv	cv		cv
Female Students	cv	33.33	41.67	RV	RV	25.00	RV	36.59	29.27	RV	36.59	38.26	39.93	cv	cv	cv	cv	cv		cv
Male Students	cv	47.06	25.49	RV	RV	27.45	27.45	33.33	RV	RV	39.22	42.61	40.96	cv	cv	cv	CV	cv		cv
Migrant	CV	N<10	N<10	N<10	N<10	N<10	N<10	N<10	N<10	N<10	N<10	25.00	22.26	cv	cv	cv	cv	cv		cv



Van Buren School District - 1705000

King Elementary School - 1705022

MODULE: Growth

															2019-2			
	English Language Arts (ELA)	Math	Average ELA + Math (Content)	Science	ELP*	Content** with ELP	English Language Arts (ELA)	Math	Average ELA + Math (Content)	Science	ELP*	Content** with ELP	English Language Arts (ELA)	Math	Average ELA + Math (Content)	Science	ELP*	Content** with ELP
Grade 1																		
All Students	N/A	N/A	N/A	N/A	79.8787	N/A	N/A	N/A	N/A	N/A	85.7253	N/A	N/A	N/A	N/A	N/A	cv	N/A
African-American	N/A	N/A	N/A	N/A		N/A	N/A	N/A	N/A	N/A		N/A	N/A	N/A	N/A	N/A	cv	N/A
Hispanic	N/A	N/A	N/A	N/A	79.1805	N/A	N/A	N/A	N/A	N/A	85.6548	N/A	N/A	N/A	N/A	N/A	cv	N/A
Caucasian	N/A	N/A	N/A	N/A		N/A	N/A	N/A	N/A	N/A		N/A	N/A	N/A	N/A	N/A	cv	N/A
Economically Disadvantaged	N/A	N/A	N/A	N/A	79.9842	N/A	N/A	N/A	N/A	N/A	85.7381	N/A	N/A	N/A	N/A	N/A	cv	N/A
Non-Economically Disadvantaged	N/A	N/A	N/A	N/A	N<10	N/A	N/A	N/A	N/A	N/A	N<10	N/A	N/A	N/A	N/A	N/A	cv	N/A
Students with Disabilities	N/A	N/A	N/A	N/A	N<10	N/A	N/A	N/A	N/A	N/A		N/A	N/A	N/A	N/A	N/A	cv	N/A
Students without Disabilities	N/A	N/A	N/A	N/A	80.4437	N/A	N/A	N/A	N/A	N/A	85.7253	N/A	N/A	N/A	N/A	N/A	cv	N/A
Current English Learners (EL)	N/A	N/A	N/A	N/A	79.8787	N/A	N/A	N/A	N/A	N/A	85.7253	N/A	N/A	N/A	N/A	N/A	cv	N/A
Non-English Learners (includes Former EL Monitored 1-4 years)	N/A	N/A	N/A	N/A		N/A	N/A	N/A	N/A	N/A		N/A	N/A	N/A	N/A	N/A	cv	N/A
Former English Learner (Monitored 1-4 years)	N/A	N/A	N/A	N/A		N/A	N/A	N/A	N/A	N/A		N/A	N/A	N/A	N/A	N/A	cv	N/A
Homeless	N/A	N/A	N/A	N/A		N/A	N/A	N/A	N/A	N/A		N/A	N/A	N/A	N/A	N/A	cv	N/A
Children in Foster Care	N/A	N/A	N/A	N/A		N/A	N/A	N/A	N/A	N/A		N/A	N/A	N/A	N/A	N/A	cv	N/A
Children with Parent that is Military Connected	N/A	N/A	N/A	N/A		N/A	N/A	N/A	N/A	N/A		N/A	N/A	N/A	N/A	N/A	cv	N/A
Gifted and Talented	N/A	N/A	N/A	N/A		N/A	N/A	N/A	N/A	N/A		N/A	N/A	N/A	N/A	N/A	cv	N/A
Female Students	N/A	N/A	N/A	N/A	85.1490	N/A	N/A	N/A	N/A	N/A	N<10	N/A	N/A	N/A	N/A	N/A	cv	N/A
Male Students	N/A	N/A	N/A	N/A	76.2553	N/A	N/A	N/A	N/A	N/A	N<10	N/A	N/A	N/A	N/A	N/A	cv	N/A
Migrant	N/A	N/A	N/A	N/A		N/A	N/A	N/A	N/A	N/A	N<10	N/A	N/A	N/A	N/A	N/A	cv	N/A

CV is shown instead of a value because the ACT Aspire assessment was not given in school year 2019-2020 due to the COVID-19 outbreak.

*ELP is English Learner Progress toward English language proficiency from ELPA21. Content with ELP is the school growth score. ELP is proportionately weighted in school growth depending on the percentage of students with ELP growth. Schools without a tested grade get growth from their paired school.

			2017-	2018					2018-	2019					2019-2	020		
	English Language Arts (ELA)	Math	Average ELA + Math (Content)	Science	ELP*	Content** with ELP	English Language Arts (ELA)	Math	Average ELA + Math (Content)	Science	ELP*	Content** with ELP	English Language Arts (ELA)	Math	Average ELA + Math (Content)	Science	ELP*	Content** with ELP
Grade 2																		
All Students	N/A	N/A	N/A	N/A	78.9108	N/A	N/A	N/A	N/A	N/A	85.1437	N/A	N/A	N/A	N/A	N/A	cv	N/A
African-American	N/A	N/A	N/A	N/A		N/A	N/A	N/A	N/A	N/A		N/A	N/A	N/A	N/A	N/A	cv	N/A
Hispanic	N/A	N/A	N/A	N/A	78.7245	N/A	N/A	N/A	N/A	N/A	85.7013	N/A	N/A	N/A	N/A	N/A	cv	N/A
Caucasian	N/A	N/A	N/A	N/A	N<10	N/A	N/A	N/A	N/A	N/A		N/A	N/A	N/A	N/A	N/A	cv	N/A
Economically Disadvantaged	N/A	N/A	N/A	N/A	78.8663	N/A	N/A	N/A	N/A	N/A	84.8953	N/A	N/A	N/A	N/A	N/A	cv	N/A
Non-Economically Disadvantaged	N/A	N/A	N/A	N/A	N<10	N/A	N/A	N/A	N/A	N/A	N<10	N/A	N/A	N/A	N/A	N/A	cv	N/A
Students with Disabilities	N/A	N/A	N/A	N/A	N<10	N/A	N/A	N/A	N/A	N/A	N<10	N/A	N/A	N/A	N/A	N/A	cv	N/A
Students without Disabilities	N/A	N/A	N/A	N/A	79.3121	N/A	N/A	N/A	N/A	N/A	85.2078	N/A	N/A	N/A	N/A	N/A	cv	N/A
Current English Learners (EL)	N/A	N/A	N/A	N/A	78.9108	N/A	N/A	N/A	N/A	N/A	85.1437	N/A	N/A	N/A	N/A	N/A	cv	N/A
Non-English Learners (includes Former EL Monitored 1-4 years)	N/A	N/A	N/A	N/A		N/A	N/A	N/A	N/A	N/A		N/A	N/A	N/A	N/A	N/A	cv	N/A
Former English Learner (Monitored 1-4 years)	N/A	N/A	N/A	N/A		N/A	N/A	N/A	N/A	N/A		N/A	N/A	N/A	N/A	N/A	cv	N/A
Homeless	N/A	N/A	N/A	N/A		N/A	N/A	N/A	N/A	N/A		N/A	N/A	N/A	N/A	N/A	cv	N/A
Children in Foster Care	N/A	N/A	N/A	N/A		N/A	N/A	N/A	N/A	N/A		N/A	N/A	N/A	N/A	N/A	cv	N/A
Children with Parent that is Military Connected	N/A	N/A	N/A	N/A		N/A	N/A	N/A	N/A	N/A		N/A	N/A	N/A	N/A	N/A	cv	N/A
Gifted and Talented	N/A	N/A	N/A	N/A		N/A	N/A	N/A	N/A	N/A		N/A	N/A	N/A	N/A	N/A	cv	N/A
Female Students	N/A	N/A	N/A	N/A	N<10	N/A	N/A	N/A	N/A	N/A	85.9237	N/A	N/A	N/A	N/A	N/A	cv	N/A
Male Students	N/A	N/A	N/A	N/A	79.9699	N/A	N/A	N/A	N/A	N/A	84.5197	N/A	N/A	N/A	N/A	N/A	cv	N/A
Migrant	N/A	N/A	N/A	N/A	N<10	N/A	N/A	N/A	N/A	N/A		N/A	N/A	N/A	N/A	N/A	cv	N/A

CV is shown instead of a value because the ACT Aspire assessment was not given in school year 2019-2020 due to the COVID-19 outbreak.



*ELP is English Learner Progress toward English language proficiency from ELPA21. Content with ELP is the school growth score. ELP is proportionately weighted in school growth depending on the percentage of students with ELP growth. Schools without a tested grade get growth from their paired school.



Van Buren School District - 1705000

King Elementary School - 1705022

MODULE: Growth

															2019-2			
	English Language Arts (ELA)	Math	Average ELA + Math (Content)	Science	ELP*	Content** with ELP	English Language Arts (ELA)	Math	Average ELA + Math (Content)	Science	ELP*	Content** with ELP	English Language Arts (ELA)	Math	Average ELA + Math (Content)	Science	ELP*	Content** with ELP
Grade 3																		
All Students	80.2022	81.6011	80.9016	N/A	81.4249	81.0262	78.6228	79.9443	79.2835	N/A	82.0846	79.7928	cv	cv	cv	N/A	cv	cv
African-American	N<10	N<10	N<10	N/A	N<10		N<10	N<10	N<10	N/A	N<10		cv	cv	cv	N/A	cv	cv
Hispanic	83.9364	84.3538	84.1451	N/A	81.0501	82.8357	79.3282	78.5893	78.9587	N/A	81.6551	80.0941	cv	cv	cv	N/A	cv	cv
Caucasian	77.7999	79.7897	78.7948	N/A	N<10	78.7968	78.1529	79.9095	79.0312	N/A	N<10	79.2908	cv	cv	cv	N/A	cv	cv
Economically Disadvantaged	81.3611	81.8161	81.5886	N/A	80.2764	81.2495	79.4605	80.3087	79.8846	N/A	81.4857	80.1825	cv	cv	cv	N/A	cv	cv
Non-Economically Disadvantaged	74.7388	80.5871	77.6630	N/A	N<10	79.7842	73.2917	77.6256	75.4587	N/A	N<10	77.2151	cv	cv	cv	N/A	cv	cv
Students with Disabilities	N<10	N<10	N<10	N/A	N<10	N<10	76.5159	75.4628	75.9894	N/A	N<10	76.4879	cv	cv	cv	N/A	cv	cv
Students without Disabilities	80.9782	82.3641	81.6711	N/A	81.6724	81.6714	79.0256	80.8011	79.9133	N/A	83.2208	80.4780	cv	cv	cv	N/A	cv	cv
Current English Learners (EL)	85.3083	84.3489	84.8286	N/A	81.4249	83.0558	78.6876	79.0931	78.8903	N/A	82.0846	80.4443	cv	cv	cv	N/A	cv	cv
Non-English Learners (includes Former EL Monitored 1-4 years)	78.1418	80.4923	79.3171	N/A	N<10		78.6029	80.2052	79.4040	N/A	N<10		cv	cv	cv	N/A	cv	cv
Former English Learner (Monitored 1-4 years)				N/A						N/A			cv	cv	cv	N/A	cv	cv
Homeless	N<10	N<10	N<10	N/A	N<10		N<10	N<10	N<10	N/A	N<10		cv	cv	cv	N/A	cv	cv
Children in Foster Care				N/A						N/A			cv	cv	cv	N/A	cv	cv
Children with Parent that is Military Connected	N<10	N<10	N<10	N/A	N<10					N/A			cv	cv	cv	N/A	cv	cv
Gifted and Talented	N<10	N<10	N<10	N/A	N<10		N<10	N<10	N<10	N/A	N<10		cv	cv	cv	N/A	cv	cv
Female Students	81.6803	78.4461	80.0632	N/A	79.6449	79.9828	79.5169	79.2240	79.3705	N/A	N<10	79.8738	cv	cv	cv	N/A	cv	cv
Male Students	78.5685	85.0881	81.8283	N/A	82.6116	82.0500	77.6599	80.7200	79.1899	N/A	81.4283	79.7166	cv	cv	cv	N/A	cv	cv
Migrant	N<10	N<10	N<10	N/A	N<10	N<10	N<10	N<10	N<10	N/A	N<10	N<10	cv	cv	cv	N/A	cv	cv

CV is shown instead of a value because the ACT Aspire assessment was not given in school year 2019-2020 due to the COVID-19 outbreak.

*ELP is English Learner Progress toward English language proficiency from ELPA21. Content with ELP is the school growth score. ELP is proportionately weighted in school growth depending on the percentage of students with ELP growth. Schools without a tested grade get growth from their paired school.

															2019-2			
	English Language Arts (ELA)	Math	Average ELA + Math (Content)	Science	ELP*	Content** with ELP	English Language Arts (ELA)	Math	Average ELA + Math (Content)	Science	ELP*	Content** with ELP	English Language Arts (ELA)	Math	Average ELA + Math (Content)	Science	ELP*	Content** with ELP
Grade 4																		
All Students	81.7963	87.6342	84.7152	78.7721	72.3903	81.7204	82.3914	84.1830	83.2872	81.4195	80.4898	82.6625	cv	cv	cv	cv	cv	cv
African-American	N<10	N<10	N<10	N<10	N<10		N<10	N<10	N<10	N<10	N<10		cv	cv	cv	cv	cv	cv
Hispanic	82.7187	87.9263	85.3225	79.3192	72.5393	80.2092	82.9987	85.9613	84.4800	81.5623	79.8507	82.6104	cv	cv	cv	cv	cv	cv
Caucasian	80.7302	86.9934	83.8618	77.0646	N<10		83.3958	84.5089	83.9524	82.5864	N<10		cv	cv	cv	cv	cv	cv
Economically Disadvantaged	82.1685	87.6188	84.8936	78.6708	72.3903	81.6099	81.6478	82.5024	82.0751	79.9765	80.5259	81.6973	cv	cv	cv	cv	cv	cv
Non-Economically Disadvantaged	N<10	N<10	N<10	N<10	N<10		84.9525	89.9719	87.4622	86.1493	N<10	86.4318	cv	cv	cv	cv	cv	cv
Students with Disabilities	74.4195	85.6583	80.0389	N<10	N<10	78.2425	N<10	N<10	N<10	N<10	N<10	77.5307	cv	cv	cv	cv	cv	cv
Students without Disabilities	82.8353	87.9125	85.3739	78.7498	72.6511	82.1597	83.0797	85.3230	84.2014	81.7288	80.0290	83.2144	cv	cv	cv	cv	cv	cv
Current English Learners (EL)	85.1314	93.3186	89.2250	82.9315	72.3903	80.4709	82.1430	85.4081	83.7756	81.8718	80.4898	82.1327	cv	cv	cv	cv	cv	cv
Non-English Learners (includes Former EL Monitored 1-4 years)	80.3920	85.2408	82.8164	76.9895	N<10		82.4916	83.6887	83.0902	81.2386	N<10		cv	cv	cv	cv	cv	cv
Former English Learner (Monitored 1-4 years)							N<10	N<10	N<10	N<10	N<10		cv	cv	cv	cv	cv	cv
Homeless	N<10	N<10	N<10	N<10	N<10		N<10	N<10	N<10	N<10	N<10		cv	cv	cv	cv	cv	cv
Children in Foster Care	N<10	N<10	N<10	N<10	N<10								cv	cv	cv	cv	cv	cv
Children with Parent that is Military Connected							N<10	N<10	N<10	N<10	N<10		cv	cv	cv	cv	cv	cv
Gifted and Talented	N<10	N<10	N<10	N<10	N<10	N<10	N<10	N<10	N<10	N<10	N<10		cv	cv	cv	cv	cv	cv
Female Students	79.9591	87.1841	83.5716	77.7597	72.0657	81.2234	82.6428	83.6681	83.1554	81.3083	N<10	83.1732	cv	cv	cv	cv	cv	cv
Male Students	83.5022	88.0522	85.7772	79.6881	72.5932	82.1402	82.1751	84.6261	83.4006	81.5172	78.7179	82.2505	cv	cv	cv	cv	cv	cv
Migrant	N<10	N<10	N<10	N<10	N<10	N<10	N<10	N<10	N<10	N<10	N<10	N<10	cv	cv	cv	cv	cv	cv

CV is shown instead of a value because the ACT Aspire assessment was not given in school year 2019-2020 due to the COVID-19 outbreak.



*ELP is English Learner Progress toward English language proficiency from ELPA21. Content with ELP is the school growth score. ELP is proportionately weighted in school growth depending on the percentage of students with ELP growth. Schools without a tested grade get growth from their paired school.



Van Buren School District - 1705000

King Elementary School - 1705022

MODULE: Growth

															2019-2			
	English Language Arts (ELA)	Math	Average ELA + Math (Content)	Science	ELP*	Content** with ELP	English Language Arts (ELA)	Math	Average ELA + Math (Content)	Science	ELP*	Content** with ELP	English Language Arts (ELA)	Math	Average ELA + Math (Content)	Science	ELP*	Content** with ELP
Grade 5																		
All Students	84.5286	87.7967	86.4570	80.9878	80.8040	85.3486	81.9777	90.6747	86.3262	87.0977	86.8108	86.4179	cv	cv	cv	cv	cv	cv
African-American	N<10	N<10	N<10	N<10	N<10		N<10	N<10	N<10	N<10	N<10		cv	cv	cv	cv	cv	cv
Hispanic	85.6028	92.4439	89.7546	86.5859	81.2579	86.1671	82.7556	92.8541	87.8049	88.7573	87.6140	87.7390	cv	cv	cv	cv	cv	cv
Caucasian	84.9486	86.3428	85.7474	78.4447	N<10		82.4194	88.9690	85.6942	84.4322	N<10		cv	cv	cv	cv	cv	cv
Economically Disadvantaged	83.8081	87.0070	85.7553	81.6791	81.6106	84.9075	81.8702	89.8620	85.8661	85.8885	87.1904	86.1426	cv	cv	cv	cv	cv	cv
Non-Economically Disadvantaged	89.0482	92.3375	90.5507	77.0702	N<10	88.1213	82.4077	93.9256	88.1667	92.7403	N<10	87.6704	cv	cv	cv	cv	cv	cv
Students with Disabilities	80.4150	88.4661	84.4405	85.5153	N<10	83.6231	77.1268	83.7538	80.4403	87.5806	N<10	81.1878	cv	cv	cv	cv	cv	cv
Students without Disabilities	85.4012	87.6568	86.8722	80.1093	81.2579	85.6461	82.9479	92.0589	87.5034	87.0333	86.8125	87.3638	cv	cv	cv	cv	cv	cv
Current English Learners (EL)	86.1496	94.8843	91.3963	89.6341	80.8040	86.2293	81.3448	93.2552	87.3000	86.7059	86.8108	87.0611	cv	cv	cv	cv	cv	cv
Non-English Learners (includes Former EL Monitored 1-4 years)	84.0237	85.3160	84.7567	77.9103	N<10		82.1825	89.8398	86.0112	87.2262	N<10		cv	cv	cv	cv	cv	cv
Former English Learner (Monitored 1-4 years)							N<10	N<10	N<10	N<10	N<10		cv	cv	cv	cv	cv	cv
Homeless	N<10	N<10	N<10	N<10	N<10	N<10	N<10	N<10	N<10	N<10	N<10		cv	cv	cv	cv	cv	cv
Children in Foster Care													cv	cv	cv	cv	cv	cv
Children with Parent that is Military Connected													cv	cv	cv	cv	cv	cv
Gifted and Talented	N<10	N<10	N<10	N<10	N<10		N<10	N<10	N<10	N<10	N<10		cv	cv	cv	cv	cv	cv
Female Students	84.1118	86.9895	86.2421	80.5373	N<10	84.9742	83.6550	91.9243	87.7896	86.0891	N<10	87.9021	cv	cv	cv	cv	cv	cv
Male Students	84.8366	88.3806	86.6171	81.3382	81.4260	85.6326	80.5743	89.6291	85.1017	87.9942	85.9358	85.2871	cv	cv	cv	cv	cv	cv
Migrant	N<10	N<10	N<10	N<10	N<10	84.2411	N<10	N<10	N<10	N<10	N<10	N<10	cv	cv	cv	cv	cv	cv

CV is shown instead of a value because the ACT Aspire assessment was not given in school year 2019-2020 due to the COVID-19 outbreak.

*ELP is English Learner Progress toward English language proficiency from ELPA21. Content with ELP is the school growth score. ELP is proportionately weighted in school growth depending on the percentage of students with ELP growth. Schools without a tested grade get growth from their paired school.

															2019-2			
	English Language Arts (ELA)	Math	Average ELA + Math (Content)	Science	ELP*	Content** with ELP	English Language Arts (ELA)	Math	Average ELA + Math (Content)	Science	ELP*	Content** with ELP	English Language Arts (ELA)	Math	Average ELA + Math (Content)	Science	ELP*	Content** with ELP
All Grades																		
All Students	82.1741	85.6942	84.0475	79.8799	78.5428	82.2688	81.0269	85.1428	83.0849	84.3988	83.9888	83.3479	CV	cv	cv	cv	cv	cv
African-American	N<10	N<10	N<10	N<10	N<10		N<10	N<10	N<10	N<10	N<10		cv	cv	cv	cv	cv	cv
Hispanic	83.8937	88.0381	86.1911	82.3666	78.3684	82.0032	82.0098	87.0573	84.5336	85.5247	84.1228	84.3238	cv	cv	cv	cv	cv	cv
Caucasian	81.3812	84.2599	82.8691	77.8818	N<10	82.7966	81.0449	84.0154	82.5302	83.4566	N<10	82.5784	cv	cv	cv	cv	cv	cv
Economically Disadvantaged	82.4562	85.5746	84.1385	80.1320	78.3082	82.1643	80.9758	84.3471	82.6615	83.1846	83.9456	83.0606	cv	cv	cv	cv	cv	cv
Non-Economically Disadvantaged	80.3961	86.4256	83.4879	78.1155	N<10	83.0368	81.2488	88.5965	84.9227	89.1452	84.3506	84.8142	cv	cv	cv	cv	cv	cv
Students with Disabilities	76.7422	84.1555	80.4489	82.8286	N<10	78.9679	76.8719	78.7576	77.8147	83.7703	83.2499	79.0603	cv	cv	cv	cv	cv	cv
Students without Disabilities	83.0058	85.9286	84.5933	79.4099	78.9502	82.6827	81.7453	86.2468	83.9961	84.4725	84.0772	84.0204	cv	cv	cv	cv	cv	cv
Current English Learners (EL)	85.4862	90.7683	88.4085	86.0594	78.5428	82.1888	80.8428	86.2308	83.5368	84.2326	83.9888	83.8156	cv	cv	cv	cv	cv	cv
Non-English Learners (includes Former EL Monitored 1-4 years)	80.9250	83.7112	82.3529	77.4619	N<10		81.0899	84.7705	82.9302	84.4588	N<10		cv	cv	cv	cv	cv	cv
Former English Learner (Monitored 1-4 years)							81.2747	89.3903	85.3325	88.4847	N<10		cv	cv	cv	cv	cv	cv
Homeless	N<10	N<10	N<10	N<10	N<10	N<10	N<10	N<10	N<10	N<10	N<10		cv	cv	cv	cv	cv	cv
Children in Foster Care	N<10	N<10	N<10	N<10	N<10								cv	cv	cv	cv	cv	cv
Children with Parent that is Military Connected	N<10	N<10	N<10	N<10	N<10		N<10	N<10	N<10	N<10	N<10		cv	cv	cv	cv	cv	cv
Gifted and Talented	81.9217	88.9421	85.4319	76.5687	N<10	86.0135	82.6909	89.1254	85.9081	88.9198	N<10		CV	cv	cv	cv	cv	cv
Female Students	81.8155	83.9353	83.1071	79.0914	79.0194	81.9464	81.8946	84.9335	83.4140	83.8245	84.7982	83.7729	cv	cv	cv	cv	cv	cv
Male Students	82.5014	87.2868	84.9065	80.5416	78.2296	82.5340	80.2321	85.3346	82.7833	84.9063	83.4315	82.9893	cv	cv	cv	cv	cv	cv
Migrant	83.2374	88.3549	85.7962	N<10	76.9297	81.3629	N<10	N<10	N<10	N<10	85.4020	86.6517	cv	cv	cv	cv	cv	cv

CV is shown instead of a value because the ACT Aspire assessment was not given in school year 2019-2020 due to the COVID-19 outbreak.



*ELP is English Learner Progress toward English language proficiency from ELPA21. Content with ELP is the school growth score. ELP is proportionately weighted in school growth depending on the percentage of students with ELP growth. Schools without a tested grade get growth from their paired school.



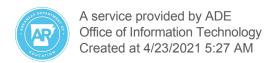
2019-2020 LEA# 1705022

Van Buren School District - 1705000

King Elementary School - 1705022

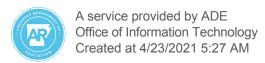
MODULE: English Language Proficiency of English Learners on English Language Proficiency Exam (ELPA21)

					2018-2019			2019-2020	
	Number ELs Tested	Number ELs Proficient	Percent ELs Proficient	Number ELs Tested	Number ELs Proficient	Percent ELs Proficient	Number ELs Tested	Number ELs Proficient	Percent ELs Proficient
Grade All	132	21	15.91 %	130	23	17.69 %	125	27	21.60 %
Grade K	14	1	7.14 %	RV	RV	<5%	RV	RV	<5%
Grade 01	RV	RV	<5%	16	3	18.75 %	23	4	17.39 %
Grade 02	18	1	5.56 %	29	6	20.69 %	15	5	33.33 %
Grade 03	25	4	16.00 %	19	4	21.05 %	22	5	22.73 %
Grade 04	26	6	23.08 %	24	5	20.83 %	16	4	25.00 %
Grade 05	22	8	36.36 %	22	5	22.73 %	24	9	37.50 %



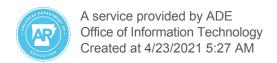


MODULE:	SQSS																							
							018-2019											20	019-2020					
	Student Engagement	Science Achievement	Reading At Grade Level	Science Growth	ACT Composite >=19	Final GPA >=2.8	Service	Computer Science Credits	On- Time Credits	ACT Readiness Benchmark	AP/IB/Concurrent Credit	Total	Student Engagement	Science Achievement	Reading At Grade Level	Science Growth	ACT Composite >=19	Final GPA >=2.8	Community Service Learning	Computer Science Credits	On- Time Credits	ACT Readiness Benchmark	AP/IB/Concurrent Credit	Tot
Kindergarten																								
All Students	64.71	N<10	N<10	N<10	N<10	N<10	N<10	N<10	N<10	N<10	N<10	64.71		N/A	N/A	N/A	N/A	N/A	N/A	N/A	N/A	N/A	N/A	cv
African- American	N<10	N<10	N<10	N<10	N<10	N<10	N<10	N<10	N<10	N<10	N<10	N<10	cv	N/A	N/A	N/A	N/A	N/A	N/A	N/A	N/A	N/A	N/A	cv
Hispanic	63.79	N<10	N<10	N<10	N<10	N<10	N<10	N<10	N<10	N<10	N<10	63.79		N/A	N/A	N/A	N/A	N/A	N/A	N/A	N/A	N/A	N/A	cv
Caucasian	71.25	N<10	N<10	N<10	N<10	N<10	N<10	N<10	N<10	N<10	N<10	71.25		N/A	N/A	N/A	N/A	N/A	N/A	N/A	N/A	N/A	N/A	cv
Economically Disadvantaged	61.11	N<10	N<10	N<10	N<10	N<10	N<10	N<10	N<10	N<10	N<10	61.11	cv	N/A	N/A	N/A	N/A	N/A	N/A	N/A	N/A	N/A	N/A	cv
Non- Economically Disadvantaged	75.00	N<10	N<10	N<10	N<10	N<10	N<10	N<10	N<10	N<10	N<10	75.00	cv	N/A	N/A	N/A	N/A	N/A	N/A	N/A	N/A	N/A	N/A	cv
Students with Disabilities	77.27	N<10	N<10	N<10	N<10	N<10	N<10	N<10	N<10	N<10	N<10	77.27	cv	N/A	N/A	N/A	N/A	N/A	N/A	N/A	N/A	N/A	N/A	cv
Students without Disabilities	62.84	N<10	N<10	N<10	N<10	N<10	N<10	N<10	N<10	N<10	N<10	62.84	cv	N/A	N/A	N/A	N/A	N/A	N/A	N/A	N/A	N/A	N/A	cv
Current English Learners (EL)	65.79	N<10	N<10	N<10	N<10	N<10	N<10	N<10	N<10	N<10	N<10	65.79	cv	N/A	N/A	N/A	N/A	N/A	N/A	N/A	N/A	N/A	N/A	cv
Non-English Learners (includes Former EL Monitored 1-4 years)	64.39	N<10	N<10	N<10	N<10	N<10	N<10	N<10	N<10	N<10	N<10	64.39	CV	N/A	N/A	N/A	N/A	N/A	N/A	N/A	N/A	N/A	N/A	cv
Former English Learner (Monitored 1-4 years)													cv	N/A	N/A	N/A	N/A	N/A	N/A	N/A	N/A	N/A	N/A	cv
Homeless													cv	N/A	N/A	N/A	N/A	N/A	N/A	N/A	N/A	N/A	N/A	cv
Children in Foster Care													cv	N/A	N/A	N/A	N/A	N/A	N/A	N/A	N/A	N/A	N/A	cv
Children with Parent that is Military Connected													cv	N/A	N/A	N/A	N/A	N/A	N/A	N/A	N/A	N/A	N/A	cv
Gifted and Talented													cv	N/A	N/A	N/A	N/A	N/A	N/A	N/A	N/A	N/A	N/A	cv
Female Students	63.04	N<10	N<10	N<10	N<10	N<10	N<10	N<10	N<10	N<10	N<10	63.04	cv	N/A	N/A	N/A	N/A	N/A	N/A	N/A	N/A	N/A	N/A	cv
Male Students	66.67	N<10	N<10	N<10	N<10	N<10	N<10	N<10	N<10	N<10	N<10	66.67	cv	N/A	N/A	N/A	N/A	N/A	N/A	N/A	N/A	N/A	N/A	cv
Migrant	N<10	N<10	N<10	N<10	N<10	N<10	N<10	N<10	N<10	N<10	N<10	N<10	cv	N/A	N/A	N/A	N/A	N/A	N/A	N/A	N/A	N/A	N/A	cv
						2	018-2019											20	019-2020					
	Student Engagement	Science Achievement	Reading At Grade Level	Science Growth	ACT Composite >=19	Final GPA >=2.8	Community Service Learning	Computer Science Credits	On- Time Credits	ACT Readiness Benchmark	AP/IB/Concurrent Credit	Total	Student Engagement	Science Achievement	Reading At Grade Level	Science Growth	ACT Composite >=19	Final GPA >=2.8	Community Service Learning	Computer Science Credits	On- Time Credits	ACT Readiness Benchmark	AP/IB/Concurrent Credit	Tot
Grade 1																								
All Students	68.00	N<10	N<10	N<10	N<10	N<10	N<10	N<10	N<10	N<10	N<10	68.00	cv	N/A	N/A	N/A	N/A	N/A	N/A	N/A	N/A	N/A	N/A	cv
African- American	N<10	N<10	N<10	N<10	N<10	N<10	N<10	N<10	N<10	N<10	N<10	N<10	cv	N/A	N/A	N/A	N/A	N/A	N/A	N/A	N/A	N/A	N/A	cv
Hispanic	66.00	N<10	N<10	N<10	N<10	N<10	N<10	N<10	N<10	N<10	N<10	66.00	cv	N/A	N/A	N/A	N/A	N/A	N/A	N/A	N/A	N/A	N/A	cv
Caucasian	71.79	N<10	N<10	N<10	N<10	N<10	N<10	N<10	N<10	N<10	N<10	71.79	cv	N/A	N/A	N/A	N/A	N/A	N/A	N/A	N/A	N/A	N/A	cv



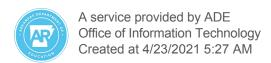


Economically Disadvantaged	66.96	N<10	66.96	cv	N/A	cv																		
Non- Economically Disadvantaged	71.05	N<10	71.05	CV	N/A	cv																		
Students with Disabilities	60.71	N<10	60.71	cv	N/A	cv																		
Students without Disabilities	69.67	N<10	69.67	cv	N/A	cv																		
Current English Learners (EL)	64.71	N<10	64.71	cv	N/A	cv																		
Non-English Learners (includes Former EL Monitored 1-4 years)	68.97	N<10	68.97	cv	N/A	cv																		
Former English Learner (Monitored 1-4 years)	N<10	N<10	N<10	N<10	N<10	N<10	N<10	N<10	N<10	N<10	N<10	N<10	cv	N/A	cv									
Homeless	N<10	N<10	N<10	N<10	N<10	N<10	N<10	N<10	N<10	N<10	N<10	N<10	cv	N/A	cv									
Children in Foster Care													cv	N/A	cv									
Children with Parent that is Military Connected	N<10	N<10	N<10	N<10	N<10	N<10	N<10	N<10	N<10	N<10	N<10	N<10	cv	N/A	cv									
Gifted and Talented													cv	N/A	cv									
Female Students	70.59	N<10	70.59	cv	N/A	cv																		
Male Students	65.85	N<10	65.85	cv	N/A	cv																		
Migrant	N<10	N<10	N<10	N<10	N<10	N<10	N<10	N<10	N<10	N<10	N<10	N<10	cv	N/A	cv									





MODULE.	JQJJ												,		<u> </u>									
						2	018-2019											20)19-2020					
	Student Engagement	Science Achievement	Reading At Grade Level	Science Growth	ACT Composite >=19	Final GPA >=2.8	Service	Computer Science Credits	On- Time Credits	ACT Readiness Benchmark	AP/IB/Concurrent Credit	Total	Student Engagement	Science Achievement	Reading At Grade Level	Science Growth	ACT Composite >=19	Final GPA >=2.8	Community Service Learning	Computer Science Credits	On- Time Credits	ACT Readiness Benchmark	AP/IB/Concurrent Credit	Tota
Grade 2																								
All Students	73.33	N<10	N<10	N<10	N<10	N<10	N<10	N<10	N<10	N<10	N<10	73.33	cv	N/A	N/A	N/A	N/A	N/A	N/A	N/A	N/A	N/A	N/A	cv
African- American	N<10	N<10	N<10	N<10	N<10	N<10	N<10	N<10	N<10	N<10	N<10	N<10	cv	N/A	N/A	N/A	N/A	N/A	N/A	N/A	N/A	N/A	N/A	cv
Hispanic	78.95	N<10	N<10	N<10	N<10	N<10		N<10	N<10	N<10	N<10	78.95		N/A	N/A	N/A	N/A	N/A	N/A	N/A	N/A	N/A	N/A	cv
Caucasian	66.25	N<10	N<10	N<10	N<10	N<10	N<10	N<10	N<10	N<10	N<10	66.25		N/A	N/A	N/A	N/A	N/A	N/A	N/A	N/A	N/A	N/A	cv
Economically Disadvantaged	73.57	N<10	N<10	N<10	N<10	N<10	N<10	N<10	N<10	N<10	N<10	73.57	cv	N/A	N/A	N/A	N/A	N/A	N/A	N/A	N/A	N/A	N/A	cv
Non- Economically Disadvantaged	72.50	N<10	N<10	N<10	N<10	N<10	N<10	N<10	N<10	N<10	N<10	72.50	cv	N/A	N/A	N/A	N/A	N/A	N/A	N/A	N/A	N/A	N/A	cv
Students with Disabilities	69.23	N<10	N<10	N<10	N<10	N<10	N<10	N<10	N<10	N<10	N<10	69.23	cv	N/A	N/A	N/A	N/A	N/A	N/A	N/A	N/A	N/A	N/A	cv
Students without Disabilities	74.03	N<10	N<10	N<10	N<10	N<10	N<10	N<10	N<10	N<10	N<10	74.03	cv	N/A	N/A	N/A	N/A	N/A	N/A	N/A	N/A	N/A	N/A	cv
Current English Learners (EL)	76.09	N<10	N<10	N<10	N<10	N<10	N<10	N<10	N<10	N<10	N<10	76.09	cv	N/A	N/A	N/A	N/A	N/A	N/A	N/A	N/A	N/A	N/A	cv
Non-English Learners (includes Former EL Monitored 1-4 years)	72.39	N<10	N<10	N<10	N<10	N<10	N<10	N<10	N<10	N<10	N<10	72.39	cv	N/A	N/A	N/A	N/A	N/A	N/A	N/A	N/A	N/A	N/A	cv
Former English Learner (Monitored 1-4 years)	N<10	N<10	N<10	N<10	N<10	N<10	N<10	N<10	N<10	N<10	N<10	N<10	cv	N/A	N/A	N/A	N/A	N/A	N/A	N/A	N/A	N/A	N/A	cv
Homeless	N<10	N<10	N<10	N<10	N<10	N<10	N<10	N<10	N<10	N<10	N<10	N<10	cv	N/A	N/A	N/A	N/A	N/A	N/A	N/A	N/A	N/A	N/A	cv
Children in Foster Care													cv	N/A	N/A	N/A	N/A	N/A	N/A	N/A	N/A	N/A	N/A	cv
Children with Parent that is Military Connected	N<10	N<10	N<10	N<10	N<10	N<10	N<10	N<10	N<10	N<10	N<10	N<10	cv	N/A	N/A	N/A	N/A	N/A	N/A	N/A	N/A	N/A	N/A	cv
Gifted and Talented													cv	N/A	N/A	N/A	N/A	N/A	N/A	N/A	N/A	N/A	N/A	cv
Female Students	70.83	N<10	N<10	N<10	N<10	N<10	N<10	N<10	N<10	N<10	N<10	70.83	cv	N/A	N/A	N/A	N/A	N/A	N/A	N/A	N/A	N/A	N/A	cv
Male Students	76.19	N<10	N<10	N<10	N<10	N<10	N<10	N<10	N<10	N<10	N<10	76.19	cv	N/A	N/A	N/A	N/A	N/A	N/A	N/A	N/A	N/A	N/A	cv
Migrant													cv	N/A	N/A	N/A	N/A	N/A	N/A	N/A	N/A	N/A	N/A	cv
						2	018-2019											20	019-2020					
	Student Engagement	Science Achievement	Reading At Grade Level	Science Growth	ACT Composite >=19	Final GPA >=2.8	Community Service Learning	Computer Science Credits	On- Time Credits	ACT Readiness Benchmark	AP/IB/Concurrent Credit	Total	Student Engagement	Science Achievement	Reading At Grade Level	Science Growth	ACT Composite >=19	Final GPA >=2.8	Community Service Learning	Computer Science Credits	On- Time Credits	ACT Readiness Benchmark	AP/IB/Concurrent Credit	Tota
Grade 3																								
All Students	70.74 N<10	29.41 N<10	30.95 N<10	N<10	N<10 N<10	N<10 N<10	N<10	N<10 N<10	N<10 N<10	N<10	N<10 N<10	44.68 N<10	cv	cv	cv	N/A N/A	N/A N/A	N/A N/A	N/A N/A	N/A N/A	N/A N/A	N/A N/A	N/A N/A	cv
African- American				N<10			N<10			N<10														
Hispanic	79.17	13.04	13.04	N<10	N<10	N<10	N<10	N<10	N<10	N<10	N<10	35.71		CV	cv	N/A	N/A	N/A	N/A	N/A	N/A	N/A	N/A	cv
Caucasian	66.67	32.65	33.33	N<10	N<10	N<10	N<10	N<10	N<10	N<10	N<10	45.45	cv	cv	cv	N/A	N/A	N/A	N/A	N/A	N/A	N/A	N/A	cv

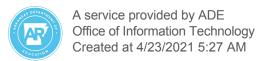




Economically Disadvantaged	67.28	26.03	27.78	N<10	41.37	cv	cv	cv	N/A	cv														
Non- Economically Disadvantaged	92.31	50.00	50.00	N<10	64.86	cv	cv	cv	N/A	cv														
Students with Disabilities	67.50	0.00	0.00	N<10	27.55	cv	cv	cv	N/A	cv														
Students without Disabilities	71.62	35.71	37.14	N<10	48.60	cv	cv	cv	N/A	cv														
Current English Learners (EL)	76.32	10.53	15.79	N<10	34.21	cv	cv	cv	N/A	cv														
Non-English Learners (includes Former EL Monitored 1-4 years)	69.33	34.85	35.38	N<10	47.57	cv	cv	cv	N/A	cv														
Former English Learner (Monitored 1-4 years)													cv	cv	cv	N/A	cv							
Homeless	N<10	N<10	N<10	N<10	N<10	N<10	N<10	N<10	N<10	N<10	N<10	N<10	cv	cv	cv	N/A	cv							
Children in Foster Care													CV	cv	cv	N/A	cv							
Children with Parent that is Military Connected													cv	cv	cv	N/A	cv							
Gifted and Talented	N<10	N<10	N<10	N<10	N<10	N<10	N<10	N<10	N<10	N<10	N<10	N<10	CV	cv	cv	N/A	cv							
Female Students	75.51	30.23	30.23	N<10	46.67	CV	cv	cv	N/A	cv														
Male Students	65.56	28.57	31.71	N<10	42.58	cv	cv	cv	N/A	cv														
Migrant	N<10	N<10	N<10	N<10	N<10	N<10	N<10	N<10	N<10	N<10	N<10	N<10	cv	cv	cv	N/A	cv							



MODULE:	SQSS																							
						2	018-2019											20	019-2020					
	Student Engagement	Science Achievement	Reading At Grade Level	Science Growth	ACT Composite >=19	Final GPA >=2.8	Service	Computer Science Credits	On- Time Credits	ACT Readiness Benchmark	AP/IB/Concurrent Credit	Total	Student Engagement	Science Achievement	Reading At Grade Level	Science Growth	ACT Composite >=19	Final GPA >=2.8	Community Service Learning	Computer Science Credits	On- Time Credits	ACT Readiness Benchmark	AP/IB/Concurrent Credit	Tota
Grade 4																								
All Students African-	79.78 N<10	33.78 N<10	34.25 N<10	55.63 N<10	N<10 N<10	N<10 N<10	N<10 N<10	N<10 N<10	N<10 N<10	N<10 N<10	N<10 N<10	52.28 N<10		cv	cv	cv	N/A N/A	N/A N/A	N/A N/A	N/A N/A	N/A N/A	N/A N/A	N/A N/A	cv
American																								
Hispanic Caucasian	87.88 76.14	32.26 40.63	30.00 46.88	56.67 57.81	N<10 N<10	N<10 N<10	N<10 N<10	N<10 N<10	N<10 N<10	N<10 N<10	N<10 N<10	52.42 57.14		cv	cv	cv	N/A N/A	N/A N/A	N/A N/A	N/A N/A	N/A N/A	N/A N/A	N/A	cv
Economically	77.86	32.14	30.91	52.83	N<10 N<10	N<10	N<10 N<10	N<10	N<10	N<10	N<10	50.21		CV	cv	cv	N/A	N/A	N/A N/A	N/A	N/A	N/A	N/A	cv
Disadvantaged	77.00	02.11	00.01	02.00								00.21	•	•		••								•
Non- Economically Disadvantaged	86.84	38.89	44.44	63.89	N<10	N<10	N<10	N<10	N<10	N<10	N<10	58.90	cv	cv	cv	cv	N/A	N/A	N/A	N/A	N/A	N/A	N/A	cv
Students with Disabilities	83.33	20.00	N<10	N<10	N<10	N<10	N<10	N<10	N<10	N<10	N<10	43.24	cv	cv	cv	cv	N/A	N/A	N/A	N/A	N/A	N/A	N/A	cv
Students without Disabilities	79.22	35.94	37.50	56.15	N<10	N<10	N<10	N<10	N<10	N<10	N<10	53.52	cv	cv	cv	cv	N/A	N/A	N/A	N/A	N/A	N/A	N/A	cv
Current English Learners (EL)	91.30	14.29	9.52	59.52	N<10	N<10	N<10	N<10	N<10	N<10	N<10	44.77	cv	cv	cv	cv	N/A	N/A	N/A	N/A	N/A	N/A	N/A	cv
Non-English Learners (includes Former EL Monitored 1-4 years)	75.76	41.51	44.23	54.00	N<10	N<10	N<10	N<10	N<10	N<10	N<10	55.20	cv	cv	cv	cv	N/A	N/A	N/A	N/A	N/A	N/A	N/A	cv
Former English Learner (Monitored 1-4 years)	N<10	N<10	N<10	N<10	N<10	N<10	N<10	N<10	N<10	N<10	N<10	N<10	cv	cv	cv	cv	N/A	N/A	N/A	N/A	N/A	N/A	N/A	cv
Homeless	N<10	N<10	N<10	N<10	N<10	N<10	N<10	N<10	N<10	N<10	N<10	N<10	cv	cv	cv	cv	N/A	N/A	N/A	N/A	N/A	N/A	N/A	cv
Children in Foster Care													cv	cv	cv	cv	N/A	N/A	N/A	N/A	N/A	N/A	N/A	cv
Children with Parent that is Military Connected	N<10	N<10	N<10	N<10	N<10	N<10	N<10	N<10	N<10	N<10	N<10	N<10	cv	cv	cv	cv	N/A	N/A	N/A	N/A	N/A	N/A	N/A	cv
Gifted and Talented	N<10	N<10	N<10	N<10	N<10	N<10	N<10	N<10	N<10	N<10	N<10	N<10	cv	cv	cv	cv	N/A	N/A	N/A	N/A	N/A	N/A	N/A	cv
Female Students	80.49	37.14	37.14	54.41	N<10	N<10	N<10	N<10	N<10	N<10	N<10	53.45	cv	cv	cv	cv	N/A	N/A	N/A	N/A	N/A	N/A	N/A	cv
Male Students	79.17	30.77	31.58	56.76	N<10	N<10	N<10	N<10	N<10	N<10	N<10	51.23	cv	cv	cv	cv	N/A	N/A	N/A	N/A	N/A	N/A	N/A	cv
Migrant	N<10	N<10	N<10	N<10	N<10	N<10	N<10	N<10	N<10	N<10	N<10	N<10	cv	cv	cv	cv	N/A	N/A	N/A	N/A	N/A	N/A	N/A	cv
						2	018-2019											20	019-2020					
	Student Engagement	Science Achievement	Reading At Grade Level	Science Growth	ACT Composite >=19	Final GPA >=2.8	Community Service Learning	Computer Science Credits	On- Time Credits	ACT Readiness Benchmark	AP/IB/Concurrent Credit	Total	Student Engagement	Science Achievement	Reading At Grade Level	Science Growth	ACT Composite >=19	Final GPA >=2.8	Community Service Learning	Computer Science Credits	On- Time Credits	ACT Readiness Benchmark	AP/IB/Concurrent Credit	Tot
Grade 5																								
All Students	78.19	37.65	35.29	66.25	N<10	N<10	N<10	N<10	N<10	N<10	N<10			cv	cv	cv	N/A	N/A	N/A	N/A	N/A	N/A	N/A	cv
African- American	N<10	N<10	N<10	N<10	N<10	N<10	N<10	N<10	N<10	N<10	N<10	N<10	cv	cv	cv	cv	N/A	N/A	N/A	N/A	N/A	N/A	N/A	cv
Hispanic	84.62	25.71	34.29	68.92	N<10	N<10	N<10	N<10	N<10	N<10	N<10	54.45		cv	cv	cv	N/A	N/A	N/A	N/A	N/A	N/A	N/A	cv
Caucasian	68.42	39.39	36.36	60.34	N<10	N<10	N<10	N<10	N<10	N<10	N<10	51.50	cv	cv	CV	CV	N/A	N/A	N/A	N/A	N/A	N/A	N/A	CV





Economically Disadvantaged	76.97	30.43	31.88	63.64	N<10	51.25	cv	cv	cv	cv	N/A	cv												
Non- Economically Disadvantaged	83.33	68.75	50.00	78.57	N<10	70.31	cv	cv	CV	CV	N/A	cv												
Students with Disabilities	56.25	6.25	0.00	70.00	N<10	29.31	cv	cv	cv	cv	N/A	cv												
Students without Disabilities	82.69	44.93	43.48	65.71	N<10	59.97	cv	cv	cv	cv	N/A	cv												
Current English Learners (EL)	82.61	15.00	30.00	66.67	N<10	50.00	cv	cv	cv	cv	N/A	cv												
Non-English Learners (includes Former EL Monitored 1-4 years)	76.76	44.62	36.92	66.10	N<10	56.35	cv	cv	cv	cv	N/A	cv												
Former English Learner (Monitored 1-4 years)	N<10	N<10	N<10	N<10	N<10	N<10	N<10	N<10	N<10	N<10	N<10	N<10	cv	cv	cv	cv	N/A	cv						
Homeless	N<10	N<10	N<10	N<10	N<10	N<10	N<10	N<10	N<10	N<10	N<10	N<10	cv	cv	cv	cv	N/A	cv						
Children in Foster Care													cv	cv	cv	cv	N/A	cv						
Children with Parent that is Military Connected													cv	cv	cv	cv	N/A	cv						
Gifted and Talented	N<10	N<10	N<10	N<10	N<10	N<10	N<10	N<10	N<10	N<10	N<10	N<10	cv	cv	cv	cv	N/A	cv						
Female Students	76.19	35.90	35.90	64.10	N<10	53.46	cv	cv	cv	cv	N/A	cv												
Male Students	79.81	39.13	34.78	68.29	N<10	55.95	cv	cv	cv	cv	N/A	cv												
Migrant	N<10	N<10	N<10	N<10	N<10	N<10	N<10	N<10	N<10	N<10	N<10	N<10	cv	cv	cv	cv	N/A	cv						



																			019-2020					
	Student Engagement	Science Achievement	Reading At Grade Level	Science Growth	ACT Composite >=19	Final GPA >=2.8	Service	Computer Science Credits	On- Time Credits	ACT Readiness Benchmark	AP/IB/Concurrent Credit	Total	Student Engagement	Science Achievement	Reading At Grade Level	Science Growth	ACT Composite >=19	Final GPA >=2.8	Community Service Learning	Computer Science Credits	On- Time Credits	ACT Readiness Benchmark	AP/IB/Concurrent Credit	Total
All Grades																								
All Students	72.68	33.61	33.47	61.26	N<10	N<10	N<10	N<10	N<10	N<10	N<10	54.85	cv	cv	cv	cv	N<10	N<10	N<10	N<10	N<10	N<10	N<10	cv
African- American	67.65	N<10	N<10	N<10	N<10	N<10	N<10	N<10	N<10	N<10	N<10	41.25	cv	cv	cv	cv	N<10	N<10	N<10	N<10	N<10	N<10	N<10	cv
Hispanic	77.66	24.72	27.27	63.43	N<10	N<10	N<10	N<10	N<10	N<10	N<10	54.28	CV	CV	cv	cv	N<10	N<10	N<10	N<10	N<10	N<10	N<10	cv
Caucasian	69.96	36.84	38.05	59.02	N<10	N<10	N<10	N<10	N<10	N<10	N<10	55.22	cv	cv	CV	cv	N<10	N<10	N<10	N<10	N<10	N<10	N<10	cv
Economically Disadvantaged	70.91	29.29	30.10	58.82	N<10	N<10	N<10	N<10	N<10	N<10	N<10	51.88	CV	cv	cv	cv	N<10	N<10	N<10	N<10	N<10	N<10	N<10	cv
Non- Economically Disadvantaged	79.28	52.17	47.83	70.31	N<10	N<10	N<10	N<10	N<10	N<10	N<10	66.60	cv	cv	cv	cv	N<10	N<10	N<10	N<10	N<10	N<10	N<10	cv
Students with Disabilities	68.02	7.32	2.56	62.50	N<10	N<10	N<10	N<10	N<10	N<10	N<10	39.84	cv	cv	cv	cv	N<10	N<10	N<10	N<10	N<10	N<10	N<10	cv
Students without Disabilities	73.58	38.92	39.41	61.11	N<10	N<10	N<10	N<10	N<10	N<10	N<10	57.64	cv	cv	cv	cv	N<10	N<10	N<10	N<10	N<10	N<10	N<10	cv
Current English Learners (EL)	77.02	13.33	18.33	63.10	N<10	N<10	N<10	N<10	N<10	N<10	N<10	49.30	cv	cv	cv	cv	N<10	N<10	N<10	N<10	N<10	N<10	N<10	cv
Non-English Learners (includes Former EL Monitored 1-4 years)	71.34	40.22	38.46	60.55	N<10	N<10	N<10	N<10	N<10	N<10	N<10	56.66	CV	CV	cv	cv	N<10	N<10	N<10	N<10	N<10	N<10	N<10	cv
Former English Learner (Monitored 1-4 years)	94.74	80.00	80.00	65.00	N<10	N<10	N<10	N<10	N<10	N<10	N<10	82.65	cv	cv	cv	cv	N<10	N<10	N<10	N<10	N<10	N<10	N<10	cv
Homeless	N<10	N<10	N<10	N<10	N<10	N<10	N<10	N<10	N<10	N<10	N<10	N<10	cv	cv	cv	cv	N<10	N<10	N<10	N<10	N<10	N<10	N<10	cv
Children in Foster Care													cv	cv	cv	cv	N<10	N<10	N<10	N<10	N<10	N<10	N<10	cv
Children with Parent that is Military Connected	N<10	N<10	N<10	N<10	N<10	N<10	N<10	N<10	N<10	N<10	N<10	N<10	cv	cv	cv	cv	N<10	N<10	N<10	N<10	N<10	N<10	N<10	cv
Gifted and Talented	80.56	100.00	88.89	68.18	N<10	N<10	N<10	N<10	N<10	N<10	N<10	86.15	CV	cv	cv	cv	N<10	N<10	N<10	N<10	N<10	N<10	N<10	cv
Female Students	72.69	34.19	34.19	59.59	N<10	N<10	N<10	N<10	N<10	N<10	N<10	55.11	CV	cv	cv	cv	N<10	N<10	N<10	N<10	N<10	N<10	N<10	cv
Male Students	72.66	33.07	32.80	62.82	N<10	N<10	N<10	N<10	N<10	N<10	N<10	54.61	cv	cv	cv	cv	N<10	N<10	N<10	N<10	N<10	N<10	N<10	cv
Migrant	71.05	N<10	N<10	N<10	N<10	N<10	N<10	N<10	N<10	N<10	N<10	45.45	CV	cv	cv	cv	N<10	N<10	N<10	N<10	N<10	N<10	N<10	cv

King Elementary School - 1705022



Van Buren School District - 1705000

MODULE: Graduation Rates

					2018-2019			2019-2020	
	School	District	State	School	District	State	School	District	State
Four-Year Graduation Rate									
Four-Year Graduation Rate All Students		87.3 %	89.2 %		89.1 %	87.6 %		90.2 %	88.8 %
Four-Year Graduation Rate African-American		>95%	85.6 %		91.7 %	83.4 %		90.0 %	84.5 %
Four-Year Graduation Rate Asian		>95%	94.7 %		>95%	93.9 %		>95%	93.6 %
Four-Year Graduation Rate Caucasian		86.4 %	91.2 %		87.3 %	89.6 %		88.6 %	90.9 %
Four-Year Graduation Rate Hawaiian/Pacific Islander		N<10	72.6 %		N<10	76.1 %		N<10	70.5 %
Four-Year Graduation Rate Hispanic		85.1 %	85.8 %		>95%	84.7 %		90.9 %	86.8 %
Four-Year Graduation Rate Native American		N<10	84.0 %		N<10	78.6 %		N<10	88.7 %
Four-Year Graduation Rate Two or More Races		>95%	89.9 %		88.5 %	87.1 %		>95%	85.8 %
Four-Year Graduation Rate Economically Disadvantaged		85.0 %	86.8 %		86.2 %	84.8 %		86.7 %	86.3 %
Four-Year Graduation Rate Non-Economically Disadvantaged	N/A	N/A	N/A	N/A	N/A	N/A	N/A	N/A	N/A
Four-Year Graduation Rate Students with Disabilities		80.4 %	84.6 %		85.4 %	82.6 %		70.9 %	84.1 %
Four-Year Graduation Rate Students without Disabilities	N/A	N/A	N/A	N/A	N/A	N/A	N/A	N/A	N/A
Four-Year Graduation Rate Current English Learners (EL)		84.6 %	82.7 %		94.3 %	82.8 %		>95%	84.5 %
Four-Year Graduation Rate Non-English Learners (includes Former EL Monitored 1-4 years)	N/A	N/A	N/A	N/A	N/A	N/A	N/A	N/A	N/A
Four-Year Graduation Rate Homeless		N<10	81.3 %		N<10	75.6 %		N<10	77.6 %
Four-Year Graduation Rate Children in Foster Care		N<10	73.5 %		N<10	68.0 %		N<10	64.6 %
Four-Year Graduation Rate Children with Parent that is Military Connected		N<10	94.3 %		N<10	95.3 %		N<10	94.9 %
Four-Year Graduation Rate Gifted and Talented		N<10	97.8 %		N<10	97.3 %		N<10	97.9 %
Four-Year Graduation Rate Female Students		89.8 %	92.0 %		91.0 %	90.0 %		91.1 %	91.3 %
Four-Year Graduation Rate Male Students		84.8 %	86.6 %		87.3 %	85.2 %		89.1 %	86.4 %
Four-Year Graduation Rate Migrant		85.7 %	82.8 %		>95%	82.6 %		90.0 %	81.1 %
		2017-2018			2018-2019			2019-2020	
	School	District	State	School	District	State	School	District	State
Five-Year Graduation Rate									
Five-Year Graduation Rate All Students		92.1 %	90.7 %		88.5 %	90.2 %		89.8 %	89.0 %
Five-Year Graduation Rate African-American		>95%	87.7 %		>95%	86.8 %		91.7 %	85.1 %
Five-Year Graduation Rate Asian		>95%	94.8 %		>95%	96.3 %		>95%	95.5 %
Five-Year Graduation Rate Caucasian		91.9 %	92.1 %		87.1 %	91.8 %		87.7 %	90.8 %

Five-Year Graduation Rate Hawaiian/Pacific Islander		N<10	76.4 %		N<10	77.1 %		N<10	79.2 %
Five-Year Graduation Rate Hispanic		91.2 %	89.2 %		89.2 %	87.5 %		>95%	86.8 %
Five-Year Graduation Rate Native American		N<10	91.6 %		N<10	85.7 %		N<10	82.7 %
Five-Year Graduation Rate Two or More Races		86.7 %	88.1 %		>95%	90.5 %		92.3 %	88.2 %
Five-Year Graduation Rate Economically Disadvantaged		89.0 %	88.0 %		87.4 %	87.9 %		87.2 %	86.4 %
Five-Year Graduation Rate Non-Economically Disadvantaged	N/A	N/A	N/A	N/A	N/A	N/A	N/A	N/A	N/A
Five-Year Graduation Rate Students with Disabilities		89.8 %	87.7 %		83.9 %	86.7 %		90.0 %	85.2 %
Five-Year Graduation Rate Students without Disabilities	N/A	N/A	N/A	N/A	N/A	N/A	N/A	N/A	N/A
Five-Year Graduation Rate Current English Learners (EL)		>95%	86.3 %		92.1 %	85.3 %		94.3 %	85.2 %
Five-Year Graduation Rate Non-English Learners (includes Former EL Monitored 1-4 years)	N/A	N/A	N/A	N/A	N/A	N/A	N/A	N/A	N/A
Five-Year Graduation Rate Homeless		N<10	88.5 %		N<10	82.7 %		N<10	77.9 %
Five-Year Graduation Rate Children in Foster Care		N<10	87.5 %		N<10	77.3 %		N<10	68.5 %
Five-Year Graduation Rate Children with Parent that is Military Connected		N<10	100.0 %		N<10	94.7 %		N<10	96.2 %
Five-Year Graduation Rate Gifted and Talented		N<10	100.0 %		N<10	97.8 %		N<10	97.6 %
Five-Year Graduation Rate Female Students		92.0 %	92.7 %		90.0 %	92.7 %		92.4 %	91.2 %
Five-Year Graduation Rate Male Students		92.3 %	88.8 %		86.9 %	87.8 %		87.4 %	86.9 %
Five-Year Graduation Rate Migrant		94.1 %	85.9 %		>95%	86.2 %		>95%	83.7 %



MODULE: College Readiness

SEARCH • COMPARE • INFORM	
	King Elementary School - 1705022

		2017-2018			2018-2019			2019-2020	
	School	District	State	School	District	State	School	District	State
American College Test (ACT)									
Participation in Grade 11 Statewide ACT Administration		416	31,425		424	31,568		359	28,617
District Provided Remediation for Students Taking ACT								Υ	237
Number of Students Taking ACT in Grades 9- 11		562	40,561		560	39,377		451	34,978
Number of Graduates that have taken ACT in High School		388	29,421		390	29,631		396	29,972
ACT Reading Average		20.54	20.32		20.26	20.18		20.52	20.01
ACT English Average		19.28	19.44		19.79	19.28		19.45	18.96
ACT Math Average		19.39	19.12		19.66	18.91		19.34	18.56
ACT Science Average		19.86	19.95		20.13	19.74		20.16	19.57
ACT Composite Average		19.94	19.86		20.11	19.68		20.02	19.42
The School Performance website at the following link h (https://dese.ade.arkansas.gov/Offices/public-school-arkansas.gov/				://dese.ade.arkans	sas.gov/Offices/pub	lic-school-accoun	tability/school-per	formance/report-car	⁻ d
SAT® by College Board									
Number of Students Taking SAT College Admission Test		2	1,388		8	1,351		4	916
SAT Critical Reading Mean		610	589		545	591		615	592
SAT Math Mean		530	569		555	569		608	573
SAT Writing Mean									
Advanced Placement Courses (AP)									
Number of Students Taking Advanced Placement (AP) Courses		361	29,031		375	28,163		378	28,690
Number of AP Exams Taken		538	45,874		593	46,500		503	37,118
Number of AP Exams Scored 3, 4, or 5		199	15,869		255	16,863		245	16,885
International Baccalaureate Courses									
Number of Students Taking International Baccalaureate Courses			460			367			404
College Going Rates									
All Students		48.9 %	49.1 %		45.3 %	48.8 %		45.5 %	44.3 %
African-American		35.7 %	45.0 %		45.5 %	43.8 %		22.2 %	38.9 %
Hispanic		46.9 %	38.9 %		46.1 %	39.8 %		58.6 %	35.7 %
Caucasian		50.2 %	52.4 %		44.0 %	52.3 %		42.2 %	48.0 %
Economically Disadvantaged		36.4 %	41.3 %		37.7 %	41.2 %		36.9 %	36.9 %
Students with Disabilities		0.0 %	15.1 %		9.1 %	18.3 %		13.3 %	20.2 %
Current English Learners (EL)		37.5 %	24.0 %		31.0 %	25.9 %		18.8 %	22.6 %
Homeless		40.0 %	33.7 %		25.0 %	32.7 %		0.0 %	26.5 %
Children in Foster Care		0.0 %	40.9 %		100.0 %	40.5 %		0.0 %	29.8 %
Children with Parent that is Military Connected		0.0 %	58.9 %		0.0 %	54.1 %		0.0 %	51.9 %
Gifted and Talented		86.1 %	69.8 %		62.9 %	71.8 %		91.7 %	67.1 %

College Credit Accumulation Rates						
All Students	 64.8 %	54.1 %	 59.4 %	56.1 %	 63.0 %	53.9 %
African-American	 40.0 %	37.9 %	 20.0 %	39.4 %	 60.0 %	37.8 %
Hispanic	 61.1 %	49.7 %	 54.8 %	47.5 %	 55.6 %	48.1 %
Caucasian	 63.6 %	58.9 %	 61.4 %	61.4 %	 67.2 %	58.7 %
Economically Disadvantaged	 50.0 %	42.9 %	 53.4 %	44.9 %	 49.3 %	43.8 %
Students with Disabilities	 0.0 %	30.2 %	 40.0 %	23.5 %	 0.0 %	31.9 %
Current English Learners (EL)	 55.6 %	32.5 %	 55.6 %	38.1 %	 14.3 %	33.3 %
Homeless	 23.1 %	35.0 %	 28.6 %	35.5 %	 22.2 %	33.7 %
Children in Foster Care	 0.0 %	51.6 %	 0.0 %	42.0 %	 100.0 %	41.4 %
Children with Parent that is Military Connected	 100.0 %	60.8 %	 0.0 %	60.8 %	 0.0 %	53.5 %
Gifted and Talented	 72.7 %	76.5 %	 86.1 %	71.2 %	 65.7 %	73.2 %

^{*} The College Credit Accumulation Rate definition from the U.S. Department of Education gives high school graduates two years at an institution of higher education to complete at least one year's worth of college credit that is applicable to a degree. Students graduating in the last school year listed have not yet had two years to complete a year of college credit. Only a basic level of suppression had been applied to CGR adatasets.



Van Buren School District - 1705000

MODULE: School Performance

					2018-2019			2019-2020	
	School	District	State	School	District	State	School	District	State
School Performance Rating	С	N/A	N/A	С	N/A	N/A	CV	N/A	N/A
Overall ESSA Index Score	68.94	N/A	N/A	70.62	N/A	N/A	CV	N/A	N/A
The following link h https://dese.ade.arl (https://dese.ade.ar card)	kansas.gov/Offi	ces/public-schoo	l-accountability/						
Count of Schools with Rating = A		3	152		3	169		cv	CV
Count of Schools with Rating = B		2	313		3	311		CV	CV
Count of Schools with Rating = C		6	380		5	358		cv	CV
Count of Schools with Rating = D		0	145		0	150		cv	CV
Count of Schools with Rating = F		0	44		0	38		cv	cv
CV is shown inst have a statewide 2019-2020 due t	summative a	ssessment in s							
District Provide	es Textbook	s or Digital Re	esources for	all Pupils					
District Provides Textbooks or Digital Resources for all Pupils		Y	100 %		Y	100 %		Y	100 %
Annual Accredi	itation Status	s							
Accredited	Υ	12	1,046	Υ	11	1,053	Y	11	1,045
Accredited Cited	N	0	5	N	0	0	N	0	1
Accredited Probationary	N	0	1	N	0	1	N	0	0
Attendance Ra	te								
Attendance Rate All Students	94.01 %	93.36 %	93.92 %	95.12 %	95.1 %	94.11 %	94.21 %	94.65 %	94.03 %
Attendance Rate African American	N<10	93.68 %	93.83 %	95.67 %	94.7 %	93.87 %	95.36 %	94.23 %	93.57 %

Attendance Rate Hispanic	94.55 %	94.48 %	93.95 %	95.53 %	95.92 %	94.25 %	94.87 %	95.25 %	94.33 %
Attendance Rate Caucasian	93.71 %	92.96 %	93.53 %	94.9 %	94.68 %	93.68 %	93.66 %	94.38 %	93.76 %
Attendance Rate Economically Disadvantaged	93.77 %	92.75 %	93.65 %	94.84 %	94.85 %	93.83 %	94.04 %	94.09 %	93.73 %
Attendance Rate Non- Economically Disadvantaged	95.02 %	93.49 %	93.63 %	96.24 %	95.68 %	93.67 %	94.83 %	95.66 %	93.72 %
Attendance Rate Students with Disabilities	94.15 %	94.14 %	93.8 %	95.14 %	94.96 %	93.91 %	94.37 %	94.46 %	93.8 %
Attendance Rate Students without Disabilities	93.98 %	93.29 %	93.93 %	95.12 %	95.17 %	94.16 %	94.18 %	94.73 %	94.06 %
Attendance Rate English Learners (EL)	95.33 %	94.69 %	94.79 %	95.82 %	96.12 %	94.72 %	95.08 %	95.5 %	94.42 %
Attendance Rate Non-EL (includes Former EL Monitored 1-4 years)	95.33 %	94.71 %	94.96 %	96.04 %	96.29 %	95.05 %	95.3 %	95.76 %	94.84 %
Attendance Rate Former EL (Monitored 1-4 years)		95.15 %	95.64 %	N<10	96.98 %	95.75 %	96.78 %	96.54 %	95.78 %
Attendance Rate Homeless	N<10	83.36 %	90.32 %	N<10	88.16 %	90.33 %	68.42 %	83.44 %	89.74 %
Attendance Rate Children in Foster Care	N<10	95.9 %	92.95 %		94.96 %	92.7 %	98.15 %	94.39 %	92.7 %
Attendance Rate Children with Parent on Active Military Duty	N<10	94.76 %	94.51 %	N<10	95.47 %	94.92 %	95.24 %	96.39 %	95.18 %
Attendance Rate Gifted and Talented	95.77 %	94.81 %	95.79 %	96.97 %	95.95 %	95.95 %	94.3 %	96.64 %	95.94 %
Attendance Rate Female Students	94.09 %	92.84 %	93.83 %	94.85 %	95.1 %	94.06 %	94.14 %	94.79 %	93.99 %
Attendance Rate Male Students	93.94 %	93.76 %	93.96 %	95.38 %	95.06 %	94.15 %	94.28 %	94.47 %	94.05 %
Attendance Rate Migrant	95.47 %	93.87 %	92.07 %	95.69 %	95.33 %	91.92 %	94.91 %	94.49 %	91.49 %



Dropout Rate		2.20 %	2.36 %		2.10 %	2.00 %		1.18 %	1.31 %
College Remed	iation Rate								
College Remediation Rate		64.4 %	62.8 %		57.7 %	64.9 %		59.1 %	67.1 %
Enrollment									
October 1 Enrollment	521	5,798	479,258	503	5,732	478,318	470	5,637	479,432



Van Buren School District - 1705000

MODULE: School Environment

MY SCHOOL INFO
SEARCH • COMPARE • INFORM

							,		
					2018-2019			2019-2020	
	School	District	State	School	District	State	School	District	State
Discipline Policies Distributed to Parents	Y	100 %	100 %	Y	100 %	100 %	Y	100 %	100 %
Discipline Training Provided to Staff	Y	100 %	100 %	Y	100 %	100 %	Y	100 %	100 %
Parental Involvement Plan Adopted	Y	100 %	100 %	Y	100 %	100 %	Y	100 %	100 %
District Alternative Learning Environment Compliance		Y	100 %		Y	100 %		Y	100 %
Expulsions		6	979		15	926		1	617
Weapons Incidents		13	840		20	787		7	660
Staff Assaults			852		2	744		1	687
Student Assaults		1	3,339		8	2,761		21	3,112
Referrals to Law Enforcement			66		0	95		0	55
School- related Arrests			10		0	30		0	9

Civil Rights Data Collection (CRDC) 2016-2017

	Chronic Absences	In-School Suspensions	Out-of- School Suspensions	Expulsions	Incidents of Violence	Referrals to Law Enforcement	School- Related Arrests
All Students	74	65	49	RV	27	RV	RV
African-American	RV	RV	RV	RV		RV	RV
Hispanic	28	26	11	RV		RV	RV
Caucasian	33	29	33	RV		RV	RV
Economically Disadvantaged							
Students with Disabilities	18	16	16	RV		RV	RV
English Learner	20	15	RV	RV		RV	RV
Male	35	51	43	RV		RV	RV
Female	39	14	RV	RV		RV	RV



Civil Rights Data Co	ollection (CRDC) 2	016-2017				
	Pre-K Enrollment	Percentage in Pre-K	AP Enrollment	IB Enrollment	Concurrent Enrollment	Percentage in AP/IB/Concurrent
All Students	RV	0.00 %	RV	RV	RV	0.00 %
African-American	RV	0.00 %	RV	RV	RV	0.00 %
Hispanic	RV	0.00 %	RV	RV	RV	0.00 %
Caucasian	RV	0.00 %	RV	RV	RV	0.00 %
Economically Disadvantaged						
Students with Disabilities	RV	0.00 %	RV	RV	RV	0.00 %
English Learner	RV	0.00 %	RV	RV	RV	0.00 %
Male	RV	0.00 %	RV	RV	RV	0.00 %
Female	RV	0.00 %	RV	RV	RV	0.00 %

Link for Civil Rights Data Collection: https://ocrdata.ed.gov/ (https://ocrdata.ed.gov/)

The CRDC is required by the Office for Civil Rights. CRDC collects data on key education and civil rights issues in the nation's public schools. It collects a variety of information on enrollment, programs, and services, most of which is disaggregated into the subgroups of race/ethnicity, sex, limited English proficiency, and disability. The latest CRDS data is from year 2016-2017.



MODULE: Retention

					2018-2019			2019-2020	
	School	District	State	School	District	State	School	District	State
Number of Students Retained at Grade 1	0	2	1,085	0	1	948	0	0	597
Percent of Students Retained at Grade 1	0.00 %	0.46 %	2.95 %	0.00 %	0.25 %	2.58 %	0.00 %	0.00 %	1.63 %
Number of Students Retained at Grade 2	0	1	369	0	0	338	0	0	239
Percent of Students Retained at Grade 2	0.00 %	0.21 %	1.00 %	0.00 %	0.00 %	0.94 %	0.00 %	0.00 %	0.66 %
Number of Students Retained at Grade 3	0	0	158	0	0	133	0	0	88
Percent of Students Retained at Grade 3	0.00 %	0.00 %	0.42 %	0.00 %	0.00 %	0.36 %	0.00 %	0.00 %	0.24 %
Number of Students Retained at Grade 4	0	0	86	0	0	59	0	0	35
Percent of Students Retained at Grade 4	0.00 %	0.00 %	0.22 %	0.00 %	0.00 %	0.16 %	0.00 %	0.00 %	0.10 %

King Elementary School - 1705022

Number of Students Retained at Grade 5	0	0	74	0	0	53	0	0	34
Percent of Students Retained at Grade 5	0.00 %	0.00 %	0.19 %	0.00 %	0.00 %	0.14 %	0.00 %	0.00 %	0.09 %
Number of Students Retained at Grade 6	0	1	139	0	1	129	0	0	59
Percent of Students Retained at Grade 6	0.00 %	0.23 %	0.38 %	0.00 %	0.22 %	0.33 %	0.00 %	0.00 %	0.15 %
Number of Students Retained at Grade	0	0	209	0	0	208	0	0	87
Percent of Students Retained at Grade	0.00 %	0.00 %	0.57 %	0.00 %	0.00 %	0.57 %	0.00 %	0.00 %	0.22 %
Number of Students Retained at Grade	0	0	222	0	0	169	0	0	110
Percent of Students Retained at Grade 3	0.00 %	0.00 %	0.61 %	0.00 %	0.00 %	0.46 %	0.00 %	0.00 %	0.30 %



MODULE: Teacher Quality

King Elementary School - 1705022

					2018-2019			2019-2020	
	School	District	State	School	District	State	School	District	State
Percentage of Teachers Certified (Licensed)	100.0 %	92.0 %	96.8 %	100.0 %	92.1 %	95.9 %	97.4 %	91.5 %	93.1 %
Percentage of Teachers having Bachelor's Degree as Highest Degree Awarded	78.0 %	74.0 %	53.0 %	72.0 %	74.0 %	52.0 %	72.0 %	73.0 %	51.0 %
Percentage of Teachers having Master's Degree as Highest Degree Awarded	22.0 %	25.0 %	42.0 %	28.0 %	25.0 %	43.0 %	28.0 %	26.0 %	44.0 %
Percentage of Teachers with Advanced Degree	0.0 %	1.0 %	1.0 %	0.0 %	1.0 %	1.0 %	0.0 %	1.0 %	1.0 %
	School	District	State	School	District	State	School	District	State
All Economic Levels (All Quartiles All School	s)								
lumber of Teachers (Certified Teachers)	32	511	41,834	35	488	42,200	38	400	43,029
Number of Teachers Required to Receive a Summative Evaluation this year under Teacher Excellence and Support System	2	134	8,035			6,952	12	134	5,362
Number of Teachers Effective or Above under Teacher Excellence and Support System	2	134	7,845			6,731	12	134	5,156
lumber Certified by National Board for Professional Teaching Standards	4	31	2,287	4	44	2,377	4	37	2,179
lumber of Teachers Teaching with Provisional icense							0	3	532
Percentage of Teachers Teaching with Provisional License							0.0 %	0.8 %	1.2 %
lumber of Teachers Teaching with Emergency eaching Permit							0	0	740
Percentage of Teachers Teaching with Emergency Teaching Permit							0.0 %	0.0 %	1.7 %
lumber of Teachers Teaching with Emergency or Provisional Credentials							0	3	1,272
Percentage of Teachers Teaching with Emergency or Provisional Credentials							0.0 %	0.8 %	1.7 %
lumber of Teachers Teaching with Licensure Exceptions (AWL, CWL or SOI) *							0	29	1,482
Percentage of Teachers Teaching with icensure Exceptions (AWL, CWL or SOI)							0.0 %	7.3 %	3.4 %
lumber of Teachers Teaching Out-of-field on Additional Licensure Plan (ALP)							0	21	2,063
Percentage of Teachers Teaching Out-of-field on Additional Licensure Plan (ALP)							0.0 %	5.3 %	4.8 %
lumber of Inexperienced Teachers	6	192	7,134	5	61	7,348	11	99	13,902
Percentage of Teachers who are nexperienced	18.8 %	37.6 %	17.1 %	14.3 %	12.5 %	17.4 %	28.9 %	24.8 %	32.3 %
lumber of Teachers, Principals, and Assistant Principals	34	534	43,663	37	510	1,862	40	423	45,45
lumber of Inexperienced Teachers, rincipals, and Assistant Principals		192					11	101	14,02



Percentage of Teachers, Principals, and Assistant Principals who are Inexperienced		36.0 %					27.5 %	23.9 %	30.9 %
*AWL - Act 1240 Waive Licensure, CWL - Charte	r School Waive	e Licensure, SOI	- Schools of Inn	ovation					
	School	District	State	School	District	State	School	District	State
High Poverty (Highest Quartile of Schools F	ree and Redu	uced Lunch Pe	rcentage)						
Number of Teachers (Certified Teachers)		21	9,078			6,990			9,862
Number of Teachers Required to Receive a Summative Evaluation this year under Teacher Excellence and Support System			1,324			875			879
Number of Teachers Effective or Above under Teacher Excellence and Support System			1,262			819			825
Number Certified by National Board for Professional Teaching Standards			339			251			373
Number of Teachers Teaching with Provisional License									181
Percentage of Teachers Teaching with Provisional License									1.8 %
Number of Teachers Teaching with Emergency Teaching Permit									259
Percentage of Teachers Teaching with Emergency Teaching Permit									2.6 %
Number of Teachers Teaching with Emergency or Provisional Credentials									440
Percentage of Teachers Teaching with Emergency or Provisional Credentials									4.5 %
Number of Teachers Teaching with Licensure Exceptions (AWL, CWL or SOI) *									675
Percentage of Teachers Teaching with Licensure Exceptions (AWL, CWL or SOI)									6.8 %
Number of Teachers Teaching Out-of-field on Additional Licensure Plan (ALP)									499
Percentage of Teachers Teaching Out-of-field on Additional Licensure Plan (ALP)									5.1 %
Number of Inexperienced Teachers		1	1,747			1,367			3,861
Percentage of Teachers who are nexperienced		4.8 %	19.2 %			19.6 %			39.2 %
Number of Teachers, Principals, and Assistant Principals		23	9,504			302			10,436
lumber of Inexperienced Teachers, Principals, and Assistant Principals									3,892
Percentage of Teachers, Principals, and Assistant Principals who are Inexperienced									37.3 %
AWL - Act 1240 Waive Licensure, CWL - Charte	r School Waive	Licensure, SOI	- Schools of Inn	ovation					
	School	District	State	School	District	State	School	District	State
ow Poverty (Lowest Quartile of Schools Fr	ee and Redu	ced Lunch Perd	centage)						
Number of Teachers (Certified Teachers)		64	12,453		73	14,212			12,546
Number of Teachers Required to Receive a Summative Evaluation this year under Teacher Excellence and Support System		7	2,507			2,466			1,583

Number of Teachers Effective or Above under Teacher Excellence and Support System	 7	2,464	 	2,407	 	1,514
Number Certified by National Board for Professional Teaching Standards	 10	877	 13	1,085	 	831
Number of Teachers Teaching with Provisional License	 		 		 	109
Percentage of Teachers Teaching with Provisional License	 		 		 	0.9 %
Number of Teachers Teaching with Emergency Teaching Permit	 		 		 	94
Percentage of Teachers Teaching with Emergency Teaching Permit	 		 		 	0.7 %
Number of Teachers Teaching with Emergency or Provisional Credentials	 		 		 	203
Percentage of Teachers Teaching with Emergency or Provisional Credentials	 		 		 	1.6 %
Number of Teachers Teaching with Licensure Exceptions (AWL, CWL or SOI) *	 		 		 	301
Percentage of Teachers Teaching with Licensure Exceptions (AWL, CWL or SOI)	 		 		 	2.4 %
Number of Teachers Teaching Out-of-field on Additional Licensure Plan (ALP)	 		 		 	493
Percentage of Teachers Teaching Out-of-field on Additional Licensure Plan (ALP)	 		 		 	3.9 %
Number of Inexperienced Teachers	 2	1,926	 11	2,422	 	3,570
Percentage of Teachers who are Inexperienced	 3.1 %	15.5 %	 15.1 %	17.0 %	 	28.5 %
Number of Teachers, Principals, and Assistant Principals	 67	12,978	 77	643	 	13,210
Number of Inexperienced Teachers, Principals, and Assistant Principals	 		 		 	3,597
Percentage of Teachers, Principals, and Assistant Principals who are Inexperienced	 		 		 	27.2 %

*AWL - Act 1240 Waive Licensure, CWL - Charter School Waive Licensure, SOI - Schools of Innovation

	2017-20		2018-20		2019-2020 District		
	Distri	ct	Distri	ct			
School Board Training							
	School Board Member	Hours of Training	School Board Member	Hours of Training	School Board Member	Hours of Training	
	Kevin Bell	11.00	Kevin Bell	10.50	Kevin Bell	21.00	
	Theresa Bell	20.75	Theresa Bell	17.75	Theresa Bell	28.75	
	Bob Freeman	0.00	Bob Freeman	34.50	Bob Freeman	45.00	
	Lance Lanier	10.00	Lance Lanier	33.75	Lance Lanier	43.75	
	Christy Mayo	22.00	Christy Mayo	23.25	Christy Mayo	34.25	
	Candice Settle-Beshears	8.00	Candice Settle-Beshears	16.50	Candice Settle-Beshears	33.00	
	Carman Young	21.25	Carman Young	23.25	Carman Young	34.25	



Van Buren School District - 1705000

MODULE: School Expenditures

MY SCHOOL INFO SEARCH • COMPARE • INFORM
SEARCH • COMPARE • INFORM

		2017-2018			2018-2019			2019-2020	
	School	District	State	School	District	State	School	District	State
State and Local Expend	litures								
State and Local Personnel Expenditures	\$2,771,202	\$35,743,511	\$2,960,908,776	\$2,890,280	\$35,428,484	\$3,000,419,199	\$2,967,416	\$36,345,034	\$3,057,685,304
State and Local Non- Personnel Expenditures	\$599,057	\$8,979,691	\$990,242,548	\$677,661	\$9,510,709	\$1,026,560,444	\$597,670	\$8,560,020	\$973,723,400
State and Local Grand Total Expenditures	\$3,370,259	\$44,723,203	\$3,951,151,324	\$3,567,940	\$44,939,193	\$4,026,979,643	\$3,565,087	\$44,905,054	\$4,031,408,703
State and Local Personnel Per-pupil Expenditures	\$5,339	\$6,202	\$6,231	\$5,687	\$6,201	\$6,316	\$6,236	\$6,456	\$6,419
State and Local Non- Personnel Per-pupil Expenditures	\$1,154	\$1,558	\$2,084	\$1,333	\$1,665	\$2,161	\$1,256	\$1,521	\$2,044
State and Local Perpupil Expenditures	\$6,493	\$7,760	\$8,315	\$7,021	\$7,866	\$8,477	\$7,492	\$7,977	\$8,463
	School	District	State	School	District	State	School	District	State
Federal Expenditures									
Federal Personnel Expenditures	\$629,222	\$5,051,767	\$608,514,045	\$656,244	\$5,240,337	\$622,312,827	\$718,202	\$5,470,751	\$630,872,733
Federal Non-Personnel Expenditures	\$208,785	\$1,960,500	\$151,320,564	\$199,920	\$1,880,982	\$157,024,285	\$200,271	\$2,068,816	\$152,961,414
Federal Grand Total Expenditures	\$838,007	\$7,012,267	\$759,834,609	\$856,164	\$7,121,319	\$779,337,112	\$918,474	\$7,539,567	\$783,834,148
Federal Personnel Perpupil Expenditures	\$1,212	\$877	\$1,281	\$1,291	\$917	\$1,310	\$1,509	\$972	\$1,324
Federal Non-Personnel Per-pupil Expenditures	\$402	\$340	\$318	\$393	\$329	\$331	\$421	\$368	\$321
Federal Per-pupil Expenditures	\$1,615	\$1,217	\$1,599	\$1,685	\$1,246	\$1,641	\$1,930	\$1,339	\$1,646
	School	District	State	School	District	State	School	District	State
Total Expenditures									
Total Personnel Expenditures	\$3,400,424	\$40,795,278	\$3,569,422,821	\$3,546,524	\$40,668,821	\$3,622,732,026	\$3,685,619	\$41,815,785	\$3,688,558,037
Total Non-Personnel Expenditures	\$807,843	\$10,940,192	\$1,141,563,112	\$877,581	\$11,391,691	\$1,183,584,728	\$797,942	\$10,628,836	\$1,126,684,814



Total Grand Total Expenditures	\$4,208,267	\$51,735,470	\$4,710,985,933	\$4,424,105	\$52,060,512	\$4,806,316,754	\$4,483,560	\$52,444,621	\$4,815,242,851
Total Personnel Perpupil Expenditures	\$6,551	\$7,078	\$7,511	\$6,979	\$7,118	\$7,626	\$7,745	\$7,428	\$7,744
Total Non-Personnel Per-pupil Expenditures	\$1,556	\$1,898	\$2,402	\$1,727	\$1,994	\$2,491	\$1,677	\$1,888	\$2,365
Total Per-pupil Expenditures	\$8,108	\$8,977	\$9,914	\$8,706	\$9,112	\$10,117	\$9,422	\$9,316	\$10,109

^{*} Personnel Expenditures Salaries and Employee Benefits (Object Series 100 and 200)

^{**} Non-Personnel Expenditures = Personnel Expenditures subtracted from Total Expenditures.

from Total Expend	illuies.								
		2017-20 ⁻	18		2018-201			2019-202	20
	School	District	State	School	District	State	School	District	State
Mills Voted		42.6	38.4		42.6	38.5		42.6	38.8
Average Teacher Salary		\$50,318	\$49,840		\$51,731	\$50,295		\$53,048	\$51,336
Extracurricular Expenditures		\$4,585,507	\$187,202,332		\$4,608,569	\$188,643,761		\$3,991,558	\$201,696,124
Capital Expenditures		\$4,191,955	\$573,071,733		\$11,580,875	\$728,022,446		\$8,533,115	\$728,645,955
Debt Service Expenditures		\$5,089,631	\$294,033,249		\$5,082,321	\$317,051,272		\$4,661,161	\$312,921,645
Free and Redu	ced Meal	s							
Percent of Students Eligible for Free and Reduced Meals	84.8 %	61.2 %	60.2 %	80.5 %	59.4 %	59.6 %	79.8 %	59.6 %	60.2 %
State Free and Reduced- Price Meal Rate††			60.6 %			59.7 %			61.0 %
National Free and Reduced- Price Meal Rate†			57.9 %			56.9 %			57.5 %

[†] Source: FNS National databank.

^{††} State Free and Reduced Meal Rate includes preschool and adult education students.



2019-2020 LEA# 1705022

King Elementary School - 1705022

Van Buren School District - 1705000

MODULE: Alternatively Tested

	2017-2018				2018-2019		2019-2020			
	ELA	Math	Science	ELA	Math	Science	ELA	Math	Science	
Grade 3	RV	RV	RV	RV	RV	RV	cv	CV	cv	
Grade 4	RV	RV	RV	RV	RV	RV	CV	CV	CV	
Grade 5	RV	RV	RV	RV	RV	RV	cv	CV	CV	

Dynamic Learning Maps assessments were not given in school year 2019-2020 due to the COVID-19 outbreak.



MODULE: Crosstab - ACT Aspire

% Tested % In Need % Close % Ready % Exceeds of Support Grade 3 English Language Arts (ELA) C۷ CV CV CV CV Students with Disabilities CV CV CV CV CV Students without Disabilities CV CV CV CV CV English Learner CV CV CV CV CV cv CV cv CV Non-English Learner CV CV CV CV CV CV English Learner Students with Disabilities English Learner Students without Disabilities C۷ CV C۷ C۷ CV C۷ CV Non-English Learner Students with Disabilities CV CV CV Non-English Learner Students without Disabilities C۷ CV CV C۷ CV cv cv CV Female CV CV Female Students with Disabilities CV CV CV CV CV Female Students without Disabilities CV Female English Learner Female Non-English Learner CV CV CV CV CV Female English Learner with Disabilities C۷ CV cv C۷ CV Female English Learner without Disabilities CV cv CV C۷ CV Female Non-English Learner with Disabilities C۷ CV CV C۷ CV CV Female Non-English Learner without Disabilities CV CV CV CV CV CV Male CV CV CV Male Students with Disabilities CV CV CV CV CV Male Students without Disabilities cv CV cv CV CV cv C۷ CV CV Male English Learner CV Male Non-English Learner C۷ CV cv C۷ CV C۷ CV Male English Learner with Disabilities CV CV CV Male English Learner without Disabilities CV CV cv CV CV CV Male Non-English Learner with Disabilities CV CV CV CV CV Male Non-English Learner without Disabilities CV CV CV CV African-American CV CV CV CV CV African-American Students with Disabilities C۷ CV CV cv CV African-American Students without Disabilities CV CV CV CV CV African-American Non-English Learner C۷ CV cv C۷ CV C۷ cv C۷ CV African-American Non-English Learner with Disabilities CV African-American Non-English Learner without Disabilities CV CV CV CV CV African-American Female CV CV CV CV CV CV African-American Female without Disabilities CV CV CV CV

King Elementary School - 1705022

CV

African-American Female Non-English Learner

Disabilities

African-American Female Non-English Learner without

African-American Male African-American Male with Disabilities CV				2019-20	20	
African-American Male with Disabilities	Δfrican-Δmerican Male	CV	CV			CV
African-American Male without Disabilities CV CV CV CV CV CV CV African-American Male Non-English Learner With Disabilities CV C						
African-American Male Non-English Learner with Disabilities CV CV CV CV CV CV African-American Male Non-English Learner without Disabilities CV C						
African-American Male Non-English Learner with Disabilities CV CV CV CV CV CV African-American Male Non-English Learner without Disabilities CV						
African-American Male Non-English Learner without Disabilities CV C	•					
Hispanic Students with Disabilities	·					
Hispanic Students with Disabilities CV CV CV CV CV CV CV Hispanic Students without Disabilities CV C	· · · · · · · · · · · · · · · · · · ·					
Hispanic Students without Disabilities CV CV CV CV CV CV CV CV Hispanic English Learner CV Hispanic Non-English Learner without Disabilities CV C	•					
Hispanic English Learner	•					
Hispanic Non-English Learner with Disabilities CV CV CV CV CV CV CV CV Hispanic English Learner with Disabilities CV Hispanic English Learner without Disabilities CV C	•					
Hispanic English Learner with Disabilities						
Hispanic English Learner with Disabilities CV CV CV CV CV CV CV CV CV C						
Hispanic Non-English Learner with Disabilities	· · ·					
Hispanic Non-English Learner without Disabilities	, ,					
Hispanic Female CV	•					
Hispanic Female with Disabilities CV CV CV CV CV CV CV Hispanic Female without Disabilities CV C						
Hispanic Female without Disabilities CV Hispanic Female English Learner CV C	•					
Hispanic Female English Learner	· ·					
Hispanic Female Non-English Learner CV CV CV CV CV CV Hispanic Female English Learner with Disabilities CV CV CV CV CV CV Hispanic Female English Learner without Disabilities CV CV CV CV CV CV Hispanic Female Non-English Learner without Disabilities CV CV CV CV CV CV Hispanic Female Non-English Learner without Disabilities CV CV CV CV CV CV Hispanic Male CV CV CV CV CV CV Hispanic Male with Disabilities CV CV CV CV CV CV Hispanic Male with Disabilities CV CV CV CV CV CV Hispanic Male without Disabilities CV CV CV CV CV CV Hispanic Male without Disabilities CV CV CV CV CV CV CV Hispanic Male English Learner CV CV CV CV CV CV CV Hispanic Male English Learner CV CV CV CV CV CV CV Hispanic Male English Learner CV CV CV CV CV CV CV Hispanic Male English Learner CV CV CV CV CV CV CV Hispanic Male English Learner with Disabilities CV CV CV CV CV CV CV Hispanic Male Non-English Learner with Disabilities CV CV CV CV CV CV CV Hispanic Male Non-English Learner with Disabilities CV CV CV CV CV CV CV CAucasian Male Non-English Learner without Disabilities CV C	•					
Hispanic Female English Learner with Disabilities CV CV CV CV CV CV CV CV CV C	· •					
Hispanic Female English Learner without Disabilities	•					
Hispanic Female Non-English Learner with Disabilities CV CV CV CV CV CV CV CV CV C	· •					
Hispanic Female Non-English Learner without Disabilities CV CV CV CV CV CV CV Hispanic Male CV CV CV CV CV CV CV Hispanic Male with Disabilities CV CV CV CV CV CV Hispanic Male without Disabilities CV CV CV CV CV CV CV Hispanic Male English Learner CV CV CV CV CV CV CV Hispanic Male English Learner CV CV CV CV CV CV CV Hispanic Male English Learner With Disabilities CV CV CV CV CV CV CV Hispanic Male English Learner with Disabilities CV CV CV CV CV CV CV Hispanic Male English Learner without Disabilities CV CV CV CV CV CV CV Hispanic Male Non-English Learner with Disabilities CV CV CV CV CV CV CV CV CV Caucasian CV Caucasian Students with Disabilities CV CV CV CV CV CV CV CV CV Caucasian Students with Disabilities CV CV CV CV CV CV CV CV CV Caucasian Students without Disabilities CV Caucasian English Learner CV CV CV CV CV CV CV CV CV Caucasian English Learner CV CV CV CV CV CV CV CV CV Caucasian Non-English Learner CV CV CV CV CV CV CV CV CV Caucasian English Learner without Disabilities CV CV CV CV CV CV CV CV CV Caucasian Non-English Learner without Disabilities CV CV CV CV CV CV CV CV CV Caucasian Non-English Learner with Disabilities CV CV CV CV CV CV CV CV CV Caucasian Non-English Learner with Disabilities CV	· · · · · · · · · · · · · · · · · · ·					
Hispanic Male CV CV CV CV CV CV Hispanic Male with Disabilities CV CV CV CV CV CV Hispanic Male without Disabilities CV CV CV CV CV CV Hispanic Male English Learner CV CV CV CV CV CV Hispanic Male English Learner CV CV CV CV CV CV Hispanic Male English Learner CV CV CV CV CV CV Hispanic Male English Learner with Disabilities CV CV CV CV CV CV Hispanic Male English Learner without Disabilities CV CV CV CV CV CV Hispanic Male Non-English Learner with Disabilities CV CV CV CV CV CV Hispanic Male Non-English Learner without Disabilities CV CV CV CV CV CV CV Caucasian CV CV CV CV CV CV Caucasian Students with Disabilities CV CV CV CV CV CV Caucasian Students without Disabilities CV CV CV CV CV CV CV Caucasian English Learner CV CV CV CV CV CV Caucasian English Learner CV CV CV CV CV CV Caucasian Non-English Learner CV CV CV CV CV CV Caucasian Non-English Learner CV CV CV CV CV CV Caucasian English Learner without Disabilities CV CV CV CV CV CV CV Caucasian Non-English Learner without Disabilities CV CV CV CV CV CV CV Caucasian Non-English Learner without Disabilities CV CV CV CV CV CV CV Caucasian Non-English Learner without Disabilities CV CV CV CV CV CV CV Caucasian Non-English Learner without Disabilities CV CV CV CV CV CV CV Caucasian Non-English Learner without Disabilities CV CV CV CV CV CV CV CV Caucasian Non-English Learner without Disabilities CV CV CV CV CV CV CV CV Caucasian Non-English Learner without Disabilities CV CV CV CV CV CV CV CV CV Caucasian Non-English Learner without Disabilities CV CV CV CV CV CV CV CV CV Caucasian Non-English Learner without Disabilities CV CV CV CV CV CV CV CV CV Cucacasian Non-English Learner without Disabilities CV Cucacasian Non-English Learner without Disabilities CV	•					
Hispanic Male with Disabilities CV CV CV CV CV CV Hispanic Male without Disabilities CV CV CV CV CV CV Hispanic Male English Learner CV CV CV CV CV CV Hispanic Male Non-English Learner CV CV CV CV CV CV Hispanic Male English Learner with Disabilities CV CV CV CV CV CV Hispanic Male English Learner without Disabilities CV CV CV CV CV CV Hispanic Male English Learner without Disabilities CV CV CV CV CV CV Hispanic Male Non-English Learner without Disabilities CV CV CV CV CV CV Hispanic Male Non-English Learner without Disabilities CV CV CV CV CV CV Cucucasian CV CV CV CV CV CV Cucucasian Students with Disabilities CV CV CV CV CV CV Caucasian Students without Disabilities CV CV CV CV CV CV CV Caucasian English Learner CV CV CV CV CV CV CV Caucasian Non-English Learner CV CV CV CV CV CV CV Caucasian English Learner without Disabilities CV CV CV CV CV CV CV Caucasian Non-English Learner with Disabilities CV CV CV CV CV CV CV Caucasian Non-English Learner with Disabilities CV CV CV CV CV CV CV Caucasian Non-English Learner with Disabilities CV CV CV CV CV CV CV Caucasian Non-English Learner with Disabilities CV CV CV CV CV CV CV Caucasian Non-English Learner with Disabilities CV CV CV CV CV CV CV Caucasian Female CV CV CV CV CV CV CV CV CV CV CV CV CV Cucucasian Female with Disabilities	•					
Hispanic Male without Disabilities CV CV CV CV CV CV Hispanic Male English Learner CV CV CV CV CV CV Hispanic Male Non-English Learner CV CV CV CV CV CV CV Hispanic Male English Learner with Disabilities CV CV CV CV CV CV CV Hispanic Male English Learner with Disabilities CV CV CV CV CV CV CV Hispanic Male English Learner without Disabilities CV CV CV CV CV CV CV Hispanic Male Non-English Learner without Disabilities CV CV CV CV CV CV CV Hispanic Male Non-English Learner without Disabilities CV CV CV CV CV CV CV Cucucasian CV CV CV CV CV CV CV Cucucasian Students with Disabilities CV CV CV CV CV CV CV CV Cucucasian Students without Disabilities CV CV CV CV CV CV CV CV Caucasian English Learner CV CV CV CV CV CV CV CV Caucasian Non-English Learner CV CV CV CV CV CV CV CV Caucasian Non-English Learner without Disabilities CV CV CV CV CV CV CV CV Caucasian Non-English Learner without Disabilities CV CV CV CV CV CV CV CV CV Caucasian Non-English Learner without Disabilities CV CV CV CV CV CV CV CV CV Caucasian Non-English Learner without Disabilities CV CV CV CV CV CV CV CV CV Caucasian Non-English Learner without Disabilities CV Caucasian Female CV Caucasian Female with Disabilities CV	· ·					
Hispanic Male English Learner CV CV CV CV CV CV Hispanic Male Non-English Learner CV CV CV CV CV CV Hispanic Male English Learner with Disabilities CV CV CV CV CV CV Hispanic Male English Learner without Disabilities CV CV CV CV CV CV Hispanic Male English Learner without Disabilities CV CV CV CV CV CV CV Hispanic Male Non-English Learner without Disabilities CV CV CV CV CV CV CV Hispanic Male Non-English Learner without Disabilities CV CV CV CV CV CV CV CV Cu Cu CV Cu CV CV CV CV CV CV Cu Cu CV Caucasian CV CV CV CV CV CV CV CV Cu Cu CV Caucasian Students with Disabilities CV CV CV CV CV CV CV CV Caucasian Students without Disabilities CV CV CV CV CV CV CV CV Caucasian English Learner CV CV CV CV CV CV CV Caucasian Non-English Learner CV CV CV CV CV CV CV Caucasian Non-English Learner without Disabilities CV CV CV CV CV CV CV Caucasian Non-English Learner without Disabilities CV CV CV CV CV CV CV CV Caucasian Non-English Learner without Disabilities CV CV CV CV CV CV CV CV Caucasian Non-English Learner without Disabilities CV CV CV CV CV CV CV CV Caucasian Non-English Learner without Disabilities CV CV CV CV CV CV CV CV CV Caucasian Female CV Cu CV CV CV CV CV Cu CV CV CV CV CV	•					
Hispanic Male Non-English Learner with Disabilities CV CV CV CV CV CV CV CV CV C	•					
Hispanic Male English Learner with Disabilities CV CV CV CV CV CV CV CV CV C	•					
Hispanic Male English Learner without Disabilities CV CV CV CV CV CV CV CV CV C	, ,					
Hispanic Male Non-English Learner with Disabilities CV CV CV CV CV CV CV CV CV C	•					
Hispanic Male Non-English Learner without Disabilities CV						
Caucasian CV	•					
Caucasian Students with Disabilities CV	Hispanic Male Non-English Learner without Disabilities					
Caucasian Students without Disabilities CV	Caucasian	CV	CV	CV	cv	cv
Caucasian English Learner CV	Caucasian Students with Disabilities	CV	CV	CV	CV	cv
Caucasian Non-English Learner CV	Caucasian Students without Disabilities	CV	CV	cv	cv	cv
Caucasian English Learner without Disabilities CV CV CV CV CV CV CV CV CV CU Caucasian Non-English Learner with Disabilities CV	Caucasian English Learner	cv	CV	cv	cv	cv
Caucasian Non-English Learner with Disabilities CV CV CV CV CV CV CV CV CV CU Caucasian Non-English Learner without Disabilities CV	Caucasian Non-English Learner	cv	CV	cv	cv	cv
Caucasian Non-English Learner without Disabilities CV CU Caucasian Female CV	Caucasian English Learner without Disabilities	CV	CV	cv	cv	cv
Caucasian Female CV CV CV CV Caucasian Female with Disabilities CV CV CV CV	Caucasian Non-English Learner with Disabilities	cv	CV	cv	CV	cv
Caucasian Female with Disabilities CV CV CV CV CV	Caucasian Non-English Learner without Disabilities	cv	CV	cv	cv	cv
	Caucasian Female	cv	CV	CV	cv	cv
Caucasian Female without Disabilities CV CV CV CV CV	Caucasian Female with Disabilities	CV	CV	CV	CV	cv
	Caucasian Female without Disabilities	CV	CV	cv	cv	cv



			2019-20	20	
Caucasian Female English Learner	CV	cv	cv	cv	cv
Caucasian Female Non-English Learner	cv	cv	CV	CV	CV
Caucasian Female English Learner without Disabilities	cv	cv	CV	CV	CV
Caucasian Female Non-English Learner with Disabilities	cv	cv	CV	CV	CV
Caucasian Female Non-English Learner without Disabilities	CV	CV	cv	cv	cv
Caucasian Male	cv	cv	CV	CV	CV
Caucasian Male with Disabilities	cv	cv	CV	CV	CV
Caucasian Male without Disabilities	cv	cv	CV	CV	CV
Caucasian Male English Learner	CV	CV	cv	cv	cv
Caucasian Male Non-English Learner	cv	cv	cv	CV	cv
Caucasian Male English Learner without Disabilities	CV	CV	cv	cv	CV
Caucasian Male Non-English Learner with Disabilities	CV	CV	cv	cv	CV
Caucasian Male Non-English Learner without Disabilities	CV	CV	cv	cv	cv



MODULE: Crosstab - ACT Aspire

			2019-2020		
	% Tested	% In Need of Support	% Close	% Ready	% Exceeds
Grade 3 Mathematics					
All	cv	cv	cv	cv	cv
Students with Disabilities	CV	CV	cv	CV	cv
Students without Disabilities	CV	cv	CV	cv	cv
English Learner	CV	CV	CV	CV	CV
Non-English Learner	CV	cv	CV	cv	cv
English Learner Students with Disabilities	CV	CV	CV	CV	CV
English Learner Students without Disabilities	CV	CV	CV	cv	CV
Non-English Learner Students with Disabilities	CV	CV	CV	CV	CV
Non-English Learner Students without Disabilities	CV	CV	CV	cv	CV
Female	CV	CV	CV	cv	CV
Female Students with Disabilities	CV	CV	CV	cv	CV
Female Students without Disabilities	CV	CV	CV	CV	CV
Female English Learner	CV	CV	CV	cv	CV
Female Non-English Learner	CV	CV	CV	cv	CV
Female English Learner with Disabilities	CV	CV	CV	cv	cv
Female English Learner without Disabilities	CV	CV	CV	cv	CV
Female Non-English Learner with Disabilities	CV	CV	CV	cv	cv
Female Non-English Learner without Disabilities	CV	CV	CV	CV	CV
Male	CV	CV	CV	cv	cv
Male Students with Disabilities	CV	CV	CV	cv	cv
Male Students without Disabilities	CV	CV	CV	cv	cv
Male English Learner	CV	CV	CV	CV	CV
Male Non-English Learner	CV	CV	CV	CV	CV
Male English Learner with Disabilities	CV	CV	CV	cv	cv
Male English Learner without Disabilities	CV	CV	CV	CV	CV
Male Non-English Learner with Disabilities	CV	CV	CV	CV	CV
Male Non-English Learner without Disabilities	CV	CV	CV	CV	CV
African-American	CV	CV	CV	CV	CV
African-American Students with Disabilities	CV	CV	CV	CV	CV
African-American Students without Disabilities	CV	CV	CV	CV	CV
African-American Non-English Learner	CV	CV	CV	CV	CV
African-American Non-English Learner with Disabilities	CV	CV	CV	CV	CV
African-American Non-English Learner without Disabilities	CV	cv	CV	CV	cv
African-American Female	CV	CV	CV	CV	cv
African-American Female without Disabilities	cv	CV	CV	CV	cv
African-American Female Non-English Learner	CV	CV	cv	cv	cv
African-American Female Non-English Learner without Disabilities	cv	cv	cv	cv	cv

	2019-2020				
African-American Male	cv	cv	cv	cv	cv
African-American Male with Disabilities	cv	cv	cv	cv	cv
African-American Male without Disabilities	cv	cv	cv	cv	cv
African-American Male Non-English Learner	CV	CV	cv	CV	cv
African-American Male Non-English Learner with Disabilities	CV	CV	cv	CV	cv
African-American Male Non-English Learner without Disabilities	CV	CV	cv	CV	cv
Hispanic	CV	CV	cv	CV	cv
Hispanic Students with Disabilities	CV	CV	CV	CV	cv
Hispanic Students without Disabilities	CV	CV	CV	CV	cv
Hispanic English Learner	CV	CV	cv	CV	cv
Hispanic Non-English Learner	CV	CV	cv	CV	cv
Hispanic English Learner with Disabilities	CV	CV	cv	CV	cv
Hispanic English Learner without Disabilities	CV	CV	cv	CV	cv
Hispanic Non-English Learner with Disabilities	CV	CV	CV	CV	cv
Hispanic Non-English Learner without Disabilities	CV	CV	CV	CV	cv
Hispanic Female	CV	CV	cv	CV	cv
Hispanic Female with Disabilities	CV	CV	cv	CV	cv
Hispanic Female without Disabilities	cv	cv	cv	cv	cv
Hispanic Female English Learner	CV	CV	cv	CV	cv
Hispanic Female Non-English Learner	CV	CV	cv	CV	cv
Hispanic Female English Learner with Disabilities	cv	cv	cv	cv	cv
Hispanic Female English Learner without Disabilities	cv	cv	cv	cv	cv
Hispanic Female Non-English Learner with Disabilities	CV	CV	cv	CV	cv
Hispanic Female Non-English Learner without Disabilities	CV	CV	cv	CV	cv
Hispanic Male	CV	CV	cv	CV	cv
Hispanic Male with Disabilities	CV	CV	cv	CV	cv
Hispanic Male without Disabilities	CV	CV	CV	CV	cv
Hispanic Male English Learner	CV	CV	CV	CV	cv
Hispanic Male Non-English Learner	CV	CV	cv	CV	cv
Hispanic Male English Learner with Disabilities	CV	CV	cv	CV	cv
Hispanic Male English Learner without Disabilities	CV	CV	cv	CV	cv
Hispanic Male Non-English Learner with Disabilities	CV	CV	CV	CV	cv
Hispanic Male Non-English Learner without Disabilities	CV	CV	cv	CV	cv
Caucasian	CV	CV	cv	CV	cv
Caucasian Students with Disabilities	cv	CV	CV	CV	cv
Caucasian Students without Disabilities	CV	CV	cv	CV	cv
Caucasian English Learner	CV	CV	CV	CV	cv
Caucasian Non-English Learner	cv	cv	cv	cv	cv
Caucasian English Learner without Disabilities	CV	CV	CV	CV	cv
Caucasian Non-English Learner with Disabilities	CV	CV	cv	CV	cv
Caucasian Non-English Learner without Disabilities	cv	cv	CV	cv	cv
Caucasian Female	cv	cv	CV	cv	cv
Caucasian Female with Disabilities	cv	cv	CV	cv	cv
Caucasian Female without Disabilities	cv	CV	cv	cv	cv



		2019-2020						
Caucasian Female English Learner	CV	CV	CV	CV	cv			
Caucasian Female Non-English Learner	CV	CV	cv	CV	cv			
Caucasian Female English Learner without Disabilities	CV	CV	cv	CV	cv			
Caucasian Female Non-English Learner with Disabilities	CV	CV	cv	CV	cv			
Caucasian Female Non-English Learner without Disabilities	CV	cv	CV	CV	cv			
Caucasian Male	CV	CV	cv	CV	cv			
Caucasian Male with Disabilities	CV	CV	cv	CV	cv			
Caucasian Male without Disabilities	CV	cv	CV	CV	cv			
Caucasian Male English Learner	CV	cv	CV	CV	cv			
Caucasian Male Non-English Learner	cv	cv	CV	CV	CV			
Caucasian Male English Learner without Disabilities	CV	CV	cv	CV	cv			
Caucasian Male Non-English Learner with Disabilities	CV	CV	cv	CV	cv			
Caucasian Male Non-English Learner without Disabilities	CV	CV	cv	CV	cv			



MODULE: Crosstab - ACT Aspire

			2019-2020		
	% Tested	% In Need of Support	% Close	% Ready	% Exceeds
Grade 3 Science					
All	cv	CV	cv	CV	CV
Students with Disabilities	cv	CV	cv	cv	CV
Students without Disabilities	cv	CV	cv	cv	CV
English Learner	CV	CV	cv	cv	CV
Non-English Learner	cv	CV	cv	cv	CV
English Learner Students with Disabilities	cv	CV	CV	CV	CV
English Learner Students without Disabilities	cv	CV	CV	CV	CV
Non-English Learner Students with Disabilities	cv	CV	cv	cv	CV
Non-English Learner Students without Disabilities	cv	CV	CV	CV	CV
Female	cv	CV	CV	CV	CV
Female Students with Disabilities	cv	CV	cv	CV	CV
Female Students without Disabilities	cv	CV	CV	CV	CV
Female English Learner	cv	CV	cv	cv	CV
Female Non-English Learner	cv	CV	CV	CV	CV
Female English Learner with Disabilities	cv	CV	cv	cv	CV
Female English Learner without Disabilities	cv	CV	cv	cv	CV
Female Non-English Learner with Disabilities	cv	CV	CV	CV	CV
Female Non-English Learner without Disabilities	cv	CV	CV	CV	CV
Male	cv	CV	CV	CV	CV
Male Students with Disabilities	cv	CV	cv	cv	CV
Male Students without Disabilities	cv	CV	CV	CV	CV
Male English Learner	cv	CV	CV	CV	CV
Male Non-English Learner	cv	CV	CV	CV	CV
Male English Learner with Disabilities	cv	CV	cv	cv	CV
Male English Learner without Disabilities	cv	CV	CV	CV	CV
Male Non-English Learner with Disabilities	cv	CV	cv	cv	CV
Male Non-English Learner without Disabilities	cv	CV	CV	CV	CV
African-American	cv	CV	cv	cv	CV
African-American Students with Disabilities	cv	CV	CV	CV	CV
African-American Students without Disabilities	cv	CV	cv	cv	CV
African-American Non-English Learner	cv	CV	cv	cv	CV
African-American Non-English Learner with Disabilities	CV	CV	cv	CV	CV
African-American Non-English Learner without Disabilities	cv	CV	CV	CV	CV
African-American Female	cv	CV	cv	CV	CV
African-American Female without Disabilities	cv	CV	CV	CV	CV
African-American Female Non-English Learner	cv	CV	CV	CV	CV
African-American Female Non-English Learner without Disabilities	cv	CV	CV	cv	CV

King Elementary School - 1705022

			2019-20)20	
frican-American Male	cv	cv	cv	cv	cv
frican-American Male with Disabilities	cv	CV	cv	CV	cv
frican-American Male without Disabilities	cv	CV	cv	cv	cv
frican-American Male Non-English Learner	CV	cv	cv	cv	cv
frican-American Male Non-English Learner with Disabilities	cv	CV	cv	cv	cv
frican-American Male Non-English Learner without Disabilities	CV	cv	cv	cv	cv
lispanic	CV	CV	cv	cv	cv
lispanic Students with Disabilities	CV	CV	cv	cv	cv
lispanic Students without Disabilities	CV	CV	cv	cv	cv
lispanic English Learner	CV	CV	cv	cv	cv
lispanic Non-English Learner	CV	cv	cv	cv	cv
lispanic English Learner with Disabilities	CV	CV	cv	cv	cv
lispanic English Learner without Disabilities	CV	CV	cv	cv	cv
lispanic Non-English Learner with Disabilities	CV	cv	CV	cv	cv
lispanic Non-English Learner without Disabilities	CV	cv	CV	cv	cv
lispanic Female	CV	cv	CV	cv	cv
lispanic Female with Disabilities	CV	cv	cv	cv	cv
lispanic Female without Disabilities	cv	CV	cv	cv	cv
lispanic Female English Learner	cv	CV	cv	cv	cv
lispanic Female Non-English Learner	cv	CV	cv	cv	cv
lispanic Female English Learner with Disabilities	cv	CV	cv	CV	cv
lispanic Female English Learner without Disabilities	cv	CV	cv	cv	cv
lispanic Female Non-English Learner with Disabilities	cv	CV	cv	cv	cv
lispanic Female Non-English Learner without Disabilities	cv	CV	cv	cv	cv
lispanic Male	cv	CV	cv	CV	cv
lispanic Male with Disabilities	cv	CV	cv	CV	cv
lispanic Male without Disabilities	cv	CV	cv	cv	cv
lispanic Male English Learner	cv	CV	cv	cv	cv
lispanic Male Non-English Learner	cv	CV	CV	CV	cv
lispanic Male English Learner with Disabilities	cv	CV	CV	CV	cv
lispanic Male English Learner without Disabilities	cv	CV	cv	CV	cv
lispanic Male Non-English Learner with Disabilities	cv	CV	cv	cv	cv
lispanic Male Non-English Learner without Disabilities	cv	CV	CV	CV	cv
Caucasian	cv	CV	CV	CV	cv
Caucasian Students with Disabilities	cv	CV	CV	CV	cv
Caucasian Students without Disabilities	cv	CV	cv	CV	cv
Caucasian English Learner	cv	CV	cv	CV	CV
Caucasian Non-English Learner	cv	CV	CV	cv	CV
Caucasian English Learner without Disabilities	cv	CV	CV	cv	CV
Caucasian Non-English Learner with Disabilities	cv	CV	CV	cv	CV
Caucasian Non-English Learner without Disabilities	cv	CV	cv	CV	CV
Caucasian Female	cv	CV	cv	CV	CV
Caucasian Female with Disabilities	cv	CV	CV	CV	CV
Caucasian Female without Disabilities	CV	CV	CV	CV	CV



	2019-2020					
Caucasian Female English Learner	cv	cv	cv	cv	cv	
Caucasian Female Non-English Learner	CV	cv	CV	cv	CV	
Caucasian Female English Learner without Disabilities	cv	CV	cv	CV	CV	
Caucasian Female Non-English Learner with Disabilities	CV	cv	CV	cv	CV	
Caucasian Female Non-English Learner without Disabilities	cv	CV	cv	CV	CV	
Caucasian Male	CV	cv	CV	cv	CV	
Caucasian Male with Disabilities	CV	cv	CV	cv	CV	
Caucasian Male without Disabilities	CV	cv	CV	cv	CV	
Caucasian Male English Learner	cv	CV	cv	CV	CV	
Caucasian Male Non-English Learner	CV	cv	cv	cv	cv	
Caucasian Male English Learner without Disabilities	CV	cv	cv	cv	cv	
Caucasian Male Non-English Learner with Disabilities	CV	cv	cv	cv	cv	
Caucasian Male Non-English Learner without Disabilities	CV	cv	cv	cv	cv	



Van Buren School District - 1705000

MODULE: Crosstab - ACT Aspire

MY SCHOOL INFO SEARCH • COMPARE • INFORM
SEARCH • COMPARE • INFORM

			2019-2020		
	% Tested	% In Need of Support	% Close	% Ready	% Exceeds
Grade 4 English Language Arts (ELA)					
All	CV	CV	cv	CV	cv
Students with Disabilities	CV	CV	cv	CV	cv
Students without Disabilities	CV	CV	cv	CV	cv
English Learner	cv	CV	cv	CV	cv
Non-English Learner	CV	CV	cv	CV	cv
English Learner Students with Disabilities	cv	CV	CV	CV	cv
English Learner Students without Disabilities	cv	CV	cv	CV	cv
Non-English Learner Students with Disabilities	cv	CV	CV	CV	cv
Non-English Learner Students without Disabilities	cv	CV	CV	CV	cv
Female	cv	CV	CV	CV	CV
Female Students with Disabilities	cv	CV	CV	CV	cv
Female Students without Disabilities	cv	CV	CV	CV	cv
Female English Learner	cv	CV	CV	CV	cv
Female Non-English Learner	cv	CV	CV	CV	cv
Female English Learner with Disabilities	cv	CV	CV	CV	cv
Female English Learner without Disabilities	cv	CV	cv	CV	cv
Female Non-English Learner with Disabilities	cv	CV	CV	CV	cv
Female Non-English Learner without Disabilities	cv	CV	CV	CV	cv
Male	cv	CV	CV	CV	cv
Male Students with Disabilities	cv	CV	cv	CV	cv
Male Students without Disabilities	cv	CV	CV	CV	cv
Male English Learner	cv	CV	CV	CV	cv
Male Non-English Learner	cv	CV	CV	CV	cv
Male English Learner with Disabilities	cv	CV	cv	CV	cv
Male English Learner without Disabilities	cv	CV	cv	CV	cv
Male Non-English Learner with Disabilities	cv	CV	cv	CV	cv
Male Non-English Learner without Disabilities	cv	CV	cv	CV	cv
African-American	CV	CV	CV	CV	cv
African-American Students with Disabilities	cv	CV	cv	CV	cv
African-American Students without Disabilities	cv	CV	cv	CV	cv
African-American Non-English Learner	cv	CV	cv	CV	cv
African-American Non-English Learner with Disabilities	CV	CV	CV	CV	cv
African-American Non-English Learner without Disabilities	cv	CV	CV	CV	cv
African-American Female	cv	CV	CV	CV	cv
African-American Female without Disabilities	cv	CV	CV	CV	cv
African-American Female Non-English Learner	cv	CV	CV	CV	CV
African-American Female Non-English Learner without Disabilities	cv	cv	cv	CV	CV

	2040-2000					
			2019-2020			
African-American Male	CV	CV	CV	CV	cv	
African-American Male with Disabilities	CV	CV	CV	CV	cv	
African-American Male without Disabilities	CV	CV	CV	CV	cv	
African-American Male Non-English Learner	CV	CV	CV	CV	cv	
African-American Male Non-English Learner with Disabilities	CV	CV	CV	CV	cv	
African-American Male Non-English Learner without Disabilities	CV	CV	CV	CV	cv	
Hispanic	cv	CV	CV	CV	cv	
Hispanic Students with Disabilities	CV	CV	CV	CV	cv	
Hispanic Students without Disabilities	CV	CV	CV	CV	cv	
Hispanic English Learner	CV	CV	CV	CV	cv	
Hispanic Non-English Learner	CV	CV	CV	CV	cv	
Hispanic English Learner with Disabilities	CV	CV	CV	CV	cv	
Hispanic English Learner without Disabilities	CV	CV	CV	CV	cv	
Hispanic Non-English Learner with Disabilities	CV	CV	CV	CV	CV	
Hispanic Non-English Learner without Disabilities	CV	CV	CV	CV	cv	
Hispanic Female	CV	CV	CV	CV	CV	
Hispanic Female with Disabilities	CV	CV	CV	CV	cv	
Hispanic Female without Disabilities	CV	CV	CV	CV	cv	
Hispanic Female English Learner	CV	CV	CV	CV	cv	
Hispanic Female Non-English Learner	CV	CV	CV	CV	cv	
Hispanic Female English Learner with Disabilities	CV	CV	CV	CV	cv	
Hispanic Female English Learner without Disabilities	CV	CV	CV	CV	CV	
Hispanic Female Non-English Learner with Disabilities	CV	CV	CV	CV	cv	
Hispanic Female Non-English Learner without Disabilities	CV	CV	CV	CV	cv	
Hispanic Male	CV	CV	CV	CV	cv	
Hispanic Male with Disabilities	CV	CV	CV	CV	cv	
Hispanic Male without Disabilities	CV	CV	CV	CV	cv	
Hispanic Male English Learner	CV	CV	CV	CV	cv	
Hispanic Male Non-English Learner	CV	CV	CV	CV	cv	
Hispanic Male English Learner with Disabilities	CV	CV	CV	CV	cv	
Hispanic Male English Learner without Disabilities	CV	CV	CV	CV	cv	
Hispanic Male Non-English Learner with Disabilities	CV	CV	CV	CV	cv	
Hispanic Male Non-English Learner without Disabilities	CV	CV	CV	CV	cv	
Caucasian	CV	CV	CV	CV	cv	
Caucasian Students with Disabilities	CV	CV	CV	CV	cv	
Caucasian Students without Disabilities	CV	CV	CV	CV	CV	
Caucasian English Learner	CV	CV	CV	CV	cv	
Caucasian Non-English Learner	CV	CV	CV	CV	CV	
Caucasian English Learner without Disabilities	CV	CV	CV	CV	CV	
Caucasian Non-English Learner with Disabilities	CV	CV	CV	CV	CV	
Caucasian Non-English Learner without Disabilities	CV	CV	CV	CV	CV	
Caucasian Female	CV	CV	CV	CV	CV	
Caucasian Female with Disabilities	CV	CV	CV	CV	CV	
Caucasian Female without Disabilities	CV	CV	CV	CV	CV	



	2019-2020					
Caucasian Female English Learner	CV	cv	cv	cv	cv	
Caucasian Female Non-English Learner	CV	cv	CV	CV	cv	
Caucasian Female English Learner without Disabilities	cv	CV	CV	cv	CV	
Caucasian Female Non-English Learner with Disabilities	cv	CV	CV	cv	CV	
Caucasian Female Non-English Learner without Disabilities	cv	cv	CV	CV	cv	
Caucasian Male	cv	CV	CV	cv	CV	
Caucasian Male with Disabilities	cv	CV	CV	cv	CV	
Caucasian Male without Disabilities	cv	cv	CV	CV	cv	
Caucasian Male English Learner	cv	cv	CV	CV	cv	
Caucasian Male Non-English Learner	CV	cv	CV	CV	cv	
Caucasian Male English Learner without Disabilities	cv	CV	CV	cv	cv	
Caucasian Male Non-English Learner with Disabilities	cv	CV	CV	cv	CV	
Caucasian Male Non-English Learner without Disabilities	cv	CV	CV	CV	cv	



MODULE: Crosstab - ACT Aspire

			2019-2020		
	% Tested	% In Need of Support	% Close	% Ready	% Exceeds
Grade 4 Mathematics					
All	cv	CV	cv	cv	cv
Students with Disabilities	cv	CV	cv	cv	cv
Students without Disabilities	cv	CV	cv	cv	cv
English Learner	cv	CV	cv	cv	cv
Non-English Learner	cv	CV	cv	cv	cv
English Learner Students with Disabilities	cv	CV	cv	cv	cv
English Learner Students without Disabilities	cv	CV	cv	cv	cv
Non-English Learner Students with Disabilities	cv	CV	cv	cv	cv
Non-English Learner Students without Disabilities	cv	CV	cv	cv	cv
Female	cv	CV	cv	cv	cv
Female Students with Disabilities	cv	CV	cv	cv	cv
Female Students without Disabilities	cv	CV	cv	cv	cv
Female English Learner	cv	CV	cv	cv	cv
Female Non-English Learner	cv	CV	cv	cv	cv
Female English Learner with Disabilities	cv	CV	cv	cv	cv
Female English Learner without Disabilities	cv	CV	cv	cv	cv
Female Non-English Learner with Disabilities	cv	CV	cv	cv	cv
Female Non-English Learner without Disabilities	cv	CV	cv	cv	cv
Male	cv	CV	cv	cv	cv
Male Students with Disabilities	cv	CV	cv	cv	cv
Male Students without Disabilities	cv	CV	cv	cv	cv
Male English Learner	cv	CV	cv	cv	cv
Male Non-English Learner	cv	CV	cv	cv	cv
Male English Learner with Disabilities	cv	CV	cv	cv	cv
Male English Learner without Disabilities	cv	CV	cv	cv	cv
Male Non-English Learner with Disabilities	cv	CV	cv	cv	cv
Male Non-English Learner without Disabilities	cv	CV	cv	cv	cv
African-American	cv	CV	cv	cv	cv
African-American Students with Disabilities	CV	CV	cv	cv	cv
African-American Students without Disabilities	CV	CV	cv	cv	cv
African-American Non-English Learner	CV	cv	cv	cv	cv
African-American Non-English Learner with Disabilities	cv	cv	cv	cv	cv
African-American Non-English Learner without Disabilities	cv	cv	cv	cv	cv
African-American Female	cv	cv	cv	cv	cv
African-American Female without Disabilities	CV	cv	cv	cv	cv
African-American Female Non-English Learner	cv	CV	cv	cv	cv

King Elementary School - 1705022

African-American Female Non-English Learner without

Disabilities

cv

CV

cv

cv

	2019-2020				
African-American Male	CV	cv	cv	cv	cv
African-American Male with Disabilities	CV	CV	CV	CV	CV
African-American Male without Disabilities	CV	CV	CV	CV	cv
African-American Male Non-English Learner	CV	CV	CV	CV	CV
African-American Male Non-English Learner with Disabilities	CV	CV	CV	CV	cv
African-American Male Non-English Learner without Disabilities	CV	CV	CV	CV	cv
Hispanic	CV	CV	CV	CV	cv
Hispanic Students with Disabilities	CV	CV	CV	cv	CV
Hispanic Students without Disabilities	cv	cv	cv	cv	CV
Hispanic English Learner	cv	cv	cv	cv	CV
Hispanic Non-English Learner	cv	cv	cv	cv	CV
Hispanic English Learner with Disabilities	CV	CV	CV	CV	CV
Hispanic English Learner without Disabilities	CV	CV	CV	CV	CV
Hispanic Non-English Learner with Disabilities	CV	CV	CV	CV	CV
Hispanic Non-English Learner without Disabilities	CV	CV	CV	CV	CV
Hispanic Female	CV	CV	CV	CV	CV
Hispanic Female with Disabilities	cv	cv	cv	cv	CV
Hispanic Female without Disabilities	cv	cv	cv	cv	CV
Hispanic Female English Learner	cv	cv	cv	cv	CV
Hispanic Female Non-English Learner	cv	cv	cv	cv	CV
Hispanic Female English Learner with Disabilities	CV	CV	CV	cv	CV
Hispanic Female English Learner without Disabilities	cv	cv	cv	cv	CV
Hispanic Female Non-English Learner with Disabilities	cv	cv	cv	cv	CV
Hispanic Female Non-English Learner without Disabilities	CV	CV	CV	CV	CV
Hispanic Male	cv	cv	cv	cv	CV
Hispanic Male with Disabilities	CV	CV	CV	CV	CV
Hispanic Male without Disabilities	CV	CV	CV	CV	CV
Hispanic Male English Learner	CV	CV	CV	CV	CV
Hispanic Male Non-English Learner	CV	CV	CV	CV	CV
Hispanic Male English Learner with Disabilities	CV	CV	CV	CV	CV
Hispanic Male English Learner without Disabilities	CV	CV	CV	CV	CV
Hispanic Male Non-English Learner with Disabilities	cv	cv	CV	cv	CV
Hispanic Male Non-English Learner without Disabilities	CV	CV	CV	CV	CV
Caucasian	CV	CV	CV	CV	cv
Caucasian Students with Disabilities	cv	cv	CV	cv	cv
Caucasian Students without Disabilities	cv	cv	CV	cv	cv
Caucasian English Learner	cv	cv	CV	cv	cv
Caucasian Non-English Learner	cv	cv	CV	cv	cv
Caucasian English Learner without Disabilities	cv	cv	CV	cv	cv
Caucasian Non-English Learner with Disabilities	cv	cv	cv	cv	CV
Caucasian Non-English Learner without Disabilities	cv	cv	CV	cv	cv
Caucasian Female	cv	cv	CV	cv	cv
Caucasian Female with Disabilities	cv	cv	CV	cv	cv
Caucasian Female without Disabilities	CV	CV	CV	CV	CV



	2019-2020					
Caucasian Female English Learner	cv	cv	cv	cv	cv	
Caucasian Female Non-English Learner	cv	CV	cv	CV	cv	
Caucasian Female English Learner without Disabilities	cv	CV	cv	CV	cv	
Caucasian Female Non-English Learner with Disabilities	cv	CV	cv	CV	cv	
Caucasian Female Non-English Learner without Disabilities	cv	cv	cv	CV	cv	
Caucasian Male	CV	cv	CV	CV	CV	
Caucasian Male with Disabilities	cv	CV	cv	CV	cv	
Caucasian Male without Disabilities	cv	cv	cv	CV	cv	
Caucasian Male English Learner	cv	cv	cv	CV	cv	
Caucasian Male Non-English Learner	CV	cv	cv	CV	cv	
Caucasian Male English Learner without Disabilities	CV	cv	cv	CV	cv	
Caucasian Male Non-English Learner with Disabilities	cv	CV	cv	cv	cv	
Caucasian Male Non-English Learner without Disabilities	CV	cv	CV	CV	CV	



MODULE: Crosstab - ACT Aspire

% Tested % In Need % Close % Ready % Exceeds of Support Grade 4 Science All C۷ CV CV CV CV Students with Disabilities CV CV CV CV CV Students without Disabilities CV CV CV C۷ CV English Learner CV CV CV CV CV cv CV cv CV Non-English Learner CV CV CV CV CV CV English Learner Students with Disabilities English Learner Students without Disabilities C۷ CV C۷ C۷ CV C۷ CV Non-English Learner Students with Disabilities CV CV CV Non-English Learner Students without Disabilities C۷ CV CV C۷ CV cv cv CV Female CV CV Female Students with Disabilities CV CV CV CV CV Female Students without Disabilities CV Female English Learner Female Non-English Learner CV CV CV CV CV Female English Learner with Disabilities C۷ CV cv C۷ CV Female English Learner without Disabilities CV cv CV C۷ CV Female Non-English Learner with Disabilities C۷ CV CV C۷ CV CV Female Non-English Learner without Disabilities CV CV CV CV CV CV Male CV CV CV Male Students with Disabilities CV CV CV CV CV Male Students without Disabilities cv CV cv CV CV cv C۷ CV CV Male English Learner CV Male Non-English Learner C۷ CV cv C۷ CV C۷ CV Male English Learner with Disabilities CV CV CV Male English Learner without Disabilities CV CV cv CV CV CV Male Non-English Learner with Disabilities CV CV CV CV CV Male Non-English Learner without Disabilities CV CV CV CV African-American CV CV CV CV CV African-American Students with Disabilities C۷ CV CV cv CV African-American Students without Disabilities CV CV CV CV CV

King Elementary School - 1705022

C۷

C۷

CV

C۷

C۷

CV

African-American Non-English Learner

African-American Female without Disabilities

African-American Female Non-English Learner

African-American Female

Disabilities

African-American Non-English Learner with Disabilities

African-American Female Non-English Learner without

African-American Non-English Learner without Disabilities

	2019-2020				
African-American Male	cv	cv	cv	CV	cv
African-American Male with Disabilities	CV	cv	CV	cv	CV
African-American Male without Disabilities	CV	cv	CV	cv	CV
African-American Male Non-English Learner	CV	CV	cv	cv	CV
African-American Male Non-English Learner with Disabilities	CV	CV	cv	cv	CV
African-American Male Non-English Learner without Disabilities	CV	CV	cv	cv	CV
Hispanic	cv	CV	CV	CV	CV
Hispanic Students with Disabilities	CV	cv	CV	cv	CV
Hispanic Students without Disabilities	CV	cv	CV	cv	CV
Hispanic English Learner	cv	CV	CV	CV	CV
Hispanic Non-English Learner	CV	cv	CV	cv	CV
Hispanic English Learner with Disabilities	CV	cv	CV	cv	CV
Hispanic English Learner without Disabilities	CV	cv	CV	cv	CV
Hispanic Non-English Learner with Disabilities	cv	CV	CV	CV	CV
Hispanic Non-English Learner without Disabilities	CV	cv	CV	cv	CV
Hispanic Female	CV	cv	CV	cv	CV
Hispanic Female with Disabilities	CV	cv	cv	cv	cv
Hispanic Female without Disabilities	cv	CV	cv	cv	cv
Hispanic Female English Learner	cv	CV	cv	cv	cv
Hispanic Female Non-English Learner	cv	CV	cv	cv	cv
Hispanic Female English Learner with Disabilities	CV	cv	cv	cv	cv
Hispanic Female English Learner without Disabilities	cv	CV	cv	cv	cv
Hispanic Female Non-English Learner with Disabilities	cv	CV	cv	cv	cv
Hispanic Female Non-English Learner without Disabilities	CV	cv	CV	cv	CV
Hispanic Male	cv	CV	cv	cv	cv
Hispanic Male with Disabilities	cv	CV	CV	CV	CV
Hispanic Male without Disabilities	CV	cv	CV	cv	CV
Hispanic Male English Learner	CV	cv	CV	cv	CV
Hispanic Male Non-English Learner	CV	cv	CV	cv	CV
Hispanic Male English Learner with Disabilities	CV	cv	CV	cv	CV
Hispanic Male English Learner without Disabilities	CV	cv	CV	cv	CV
Hispanic Male Non-English Learner with Disabilities	CV	CV	CV	cv	CV
Hispanic Male Non-English Learner without Disabilities	CV	cv	CV	cv	CV
Caucasian	CV	cv	CV	cv	CV
Caucasian Students with Disabilities	CV	cv	CV	cv	CV
Caucasian Students without Disabilities	CV	CV	CV	cv	CV
Caucasian English Learner	cv	cv	CV	cv	CV
Caucasian Non-English Learner	cv	cv	CV	cv	CV
Caucasian English Learner without Disabilities	cv	cv	CV	cv	CV
Caucasian Non-English Learner with Disabilities	cv	cv	CV	cv	CV
Caucasian Non-English Learner without Disabilities	CV	cv	CV	CV	CV
Caucasian Female	CV	cv	CV	CV	CV
Caucasian Female with Disabilities	cv	cv	CV	cv	CV
Caucasian Female without Disabilities	cv	cv	cv	cv	cv



2019-2020				
CV	CV	cv	CV	CV
CV	CV	CV	CV	CV
CV	CV	CV	CV	cv
CV	cv	CV	CV	CV
CV	CV	CV	CV	cv
CV	cv	CV	CV	CV
CV	cv	CV	CV	CV
CV	cv	CV	CV	CV
CV	CV	CV	CV	cv
CV	CV	CV	CV	cv
CV	CV	CV	CV	cv
CV	CV	CV	CV	cv
	cv cv cv cv cv cv cv cv	CV C	CV C	CV



MODULE: Crosstab - ACT Aspire

	2019-2020					
	% Tested	% In Need of Support	% Close	% Ready	% Exceeds	
Grade 5 English Language Arts (ELA)						
All	cv	CV	cv	cv	cv	
Students with Disabilities	cv	CV	cv	cv	cv	
Students without Disabilities	cv	CV	cv	cv	cv	
English Learner	cv	CV	cv	cv	cv	
Non-English Learner	cv	CV	cv	cv	cv	
English Learner Students with Disabilities	cv	CV	cv	cv	cv	
English Learner Students without Disabilities	cv	CV	CV	cv	cv	
Non-English Learner Students with Disabilities	cv	CV	cv	cv	cv	
Non-English Learner Students without Disabilities	cv	CV	cv	cv	cv	
Female	cv	CV	cv	cv	cv	
Female Students with Disabilities	cv	CV	CV	cv	cv	
Female Students without Disabilities	cv	CV	cv	cv	cv	
Female English Learner	cv	CV	cv	cv	cv	
Female Non-English Learner	cv	CV	cv	cv	cv	
Female English Learner with Disabilities	cv	CV	cv	cv	cv	
Female English Learner without Disabilities	cv	CV	cv	cv	cv	
Female Non-English Learner with Disabilities	cv	CV	cv	cv	cv	
Female Non-English Learner without Disabilities	cv	CV	CV	cv	cv	
Male	cv	CV	CV	cv	cv	
Male Students with Disabilities	cv	CV	cv	cv	cv	
Male Students without Disabilities	cv	CV	cv	cv	cv	
Male English Learner	cv	CV	CV	cv	cv	
Male Non-English Learner	cv	CV	CV	cv	cv	
Male English Learner with Disabilities	cv	CV	cv	cv	cv	
Male English Learner without Disabilities	cv	CV	cv	cv	cv	
Male Non-English Learner with Disabilities	cv	CV	CV	cv	cv	
Male Non-English Learner without Disabilities	cv	CV	cv	cv	cv	
African-American	cv	CV	cv	cv	cv	
African-American Students with Disabilities	CV	CV	cv	cv	cv	
African-American Students without Disabilities	cv	CV	cv	cv	cv	
African-American Non-English Learner	CV	CV	CV	cv	cv	
African-American Non-English Learner with Disabilities	cv	CV	cv	cv	cv	
African-American Non-English Learner without Disabilities	cv	CV	cv	cv	cv	
African-American Female	cv	CV	cv	cv	cv	
African-American Female without Disabilities	CV	CV	cv	cv	cv	
African-American Female Non-English Learner	cv	CV	cv	cv	cv	
African-American Female Non-English Learner without	CV	CV	CV	cv	cv	

King Elementary School - 1705022

Disabilities

	2019-2020				
African-American Male	CV	cv	CV	CV	cv
African-American Male with Disabilities	cv	CV	CV	cv	cv
African-American Male without Disabilities	CV	CV	CV	CV	cv
African-American Male Non-English Learner	CV	CV	CV	CV	CV
African-American Male Non-English Learner with Disabilities	CV	CV	CV	cv	cv
African-American Male Non-English Learner without Disabilities	CV	CV	CV	CV	cv
Hispanic	CV	CV	CV	CV	cv
Hispanic Students with Disabilities	CV	CV	CV	cv	cv
Hispanic Students with Disabilities	CV	CV	CV	CV	cv
Hispanic English Learner	CV	CV	CV	CV	cv
Hispanic Non-English Learner	CV	CV	CV	CV	cv
Hispanic English Learner with Disabilities	CV	CV	CV	cv	cv
Hispanic English Learner with Disabilities	CV	CV	CV	CV	cv
Hispanic Non-English Learner with Disabilities	cv	CV	CV	cv	CV
Hispanic Non-English Learner with Disabilities	CV	CV	CV	CV	CV
Hispanic Female	CV	CV	CV	cv	CV
Hispanic Female with Disabilities	CV	CV	CV	CV	cv
Hispanic Female without Disabilities	CV	CV	CV	cv	CV
Hispanic Female English Learner	CV	CV	CV	CV	cv
Hispanic Female Non-English Learner	CV	CV	CV	CV	cv
Hispanic Female English Learner with Disabilities	CV	CV	CV	CV	cv
Hispanic Female English Learner without Disabilities	CV	CV	CV	CV	cv
Hispanic Female Non-English Learner with Disabilities	cv	cv	cv	cv	cv
Hispanic Female Non-English Learner without Disabilities	cv	CV	CV	cv	CV
Hispanic Male	cv	CV	CV	cv	cv
Hispanic Male with Disabilities	CV	CV	CV	CV	CV
Hispanic Male without Disabilities	cv	cv	CV	cv	cv
Hispanic Male English Learner	cv	cv	cv	cv	cv
Hispanic Male Non-English Learner	cv	cv	cv	cv	cv
Hispanic Male English Learner with Disabilities	cv	CV	cv	cv	cv
Hispanic Male English Learner without Disabilities	cv	CV	cv	cv	cv
Hispanic Male Non-English Learner with Disabilities	CV	CV	CV	cv	cv
Hispanic Male Non-English Learner without Disabilities	CV	CV	CV	cv	cv
Caucasian	CV	CV	CV	cv	cv
Caucasian Students with Disabilities	cv	cv	cv	cv	cv
Caucasian Students without Disabilities	cv	CV	cv	cv	cv
Caucasian English Learner	CV	CV	cv	cv	cv
Caucasian Non-English Learner	CV	cv	CV	CV	cv
Caucasian English Learner without Disabilities	cv	cv	cv	cv	cv
Caucasian Non-English Learner with Disabilities	cv	cv	CV	cv	cv
Caucasian Non-English Learner without Disabilities	cv	cv	CV	cv	cv
Caucasian Female	cv	cv	CV	cv	cv
Caucasian Female with Disabilities	CV	CV	CV	CV	cv
Caucasian Female without Disabilities	cv	CV	CV	CV	cv



	2019-2020				
Caucasian Female English Learner	CV	CV	CV	CV	cv
Caucasian Female Non-English Learner	CV	CV	cv	CV	CV
Caucasian Female English Learner without Disabilities	CV	CV	cv	CV	CV
Caucasian Female Non-English Learner with Disabilities	CV	cv	CV	CV	CV
Caucasian Female Non-English Learner without Disabilities	CV	cv	CV	CV	CV
Caucasian Male	CV	CV	cv	CV	CV
Caucasian Male with Disabilities	CV	CV	cv	CV	CV
Caucasian Male without Disabilities	CV	cv	CV	CV	CV
Caucasian Male English Learner	CV	cv	CV	CV	CV
Caucasian Male Non-English Learner	cv	cv	cv	CV	CV
Caucasian Male English Learner without Disabilities	CV	CV	cv	CV	CV
Caucasian Male Non-English Learner with Disabilities	CV	CV	cv	CV	CV
Caucasian Male Non-English Learner without Disabilities	CV	CV	cv	CV	CV



Van Buren School District - 1705000

MODULE: Crosstab - ACT Aspire

	2019-2020						
	% Tested	% In Need of Support	% Close	% Ready	% Exceeds		
Grade 5 Mathematics							
All	cv	CV	CV	CV	CV		
Students with Disabilities	cv	CV	CV	CV	CV		
Students without Disabilities	cv	CV	CV	CV	cv		
English Learner	cv	CV	CV	CV	CV		
Non-English Learner	cv	CV	CV	CV	CV		
English Learner Students with Disabilities	cv	CV	CV	CV	CV		
English Learner Students without Disabilities	cv	CV	CV	CV	CV		
Non-English Learner Students with Disabilities	cv	CV	cv	CV	cv		
Non-English Learner Students without Disabilities	cv	CV	cv	CV	cv		
Female	cv	CV	cv	CV	cv		
Female Students with Disabilities	cv	CV	cv	CV	cv		
Female Students without Disabilities	cv	CV	cv	CV	cv		
Female English Learner	cv	CV	cv	CV	cv		
Female Non-English Learner	cv	CV	cv	CV	cv		
Female English Learner with Disabilities	cv	CV	cv	CV	cv		
Female English Learner without Disabilities	cv	CV	cv	CV	cv		
Female Non-English Learner with Disabilities	cv	CV	cv	CV	cv		
Female Non-English Learner without Disabilities	cv	CV	cv	CV	cv		
Male	cv	CV	cv	CV	cv		
Male Students with Disabilities	cv	CV	cv	CV	cv		
Male Students without Disabilities	cv	CV	cv	CV	cv		
Male English Learner	cv	CV	cv	CV	cv		
Male Non-English Learner	cv	CV	cv	CV	cv		
Male English Learner with Disabilities	cv	CV	cv	CV	cv		
Male English Learner without Disabilities	cv	CV	CV	CV	CV		
Male Non-English Learner with Disabilities	cv	CV	CV	CV	CV		
Male Non-English Learner without Disabilities	cv	CV	CV	CV	CV		
African-American	cv	CV	CV	CV	CV		
African-American Students with Disabilities	cv	CV	CV	CV	CV		
African-American Students without Disabilities	cv	CV	CV	CV	CV		
African-American Non-English Learner	CV	CV	CV	cv	cv		
African-American Non-English Learner with Disabilities	CV	CV	cv	CV	cv		
African-American Non-English Learner without Disabilities	CV	CV	cv	CV	cv		
African-American Female	CV	CV	cv	CV	cv		

King Elementary School - 1705022

CV

CV

cv

CV

CV

CV

CV

C۷

сν

African-American Female without Disabilities

Disabilities

African-American Female Non-English Learner

African-American Female Non-English Learner without

cv

CV

cv

CV

CV

cv

	2019-2020				
African-American Male	CV	CV	CV	CV	CV
African-American Male with Disabilities	cv	cv	cv	cv	CV
African-American Male without Disabilities	CV	CV	CV	CV	cv
African-American Male Non-English Learner	CV	CV	CV	CV	cv
African-American Male Non-English Learner with Disabilities	CV	CV	CV	CV	cv
African-American Male Non-English Learner without Disabilities	CV	CV	CV	CV	cv
Hispanic	CV	CV	CV	CV	CV
Hispanic Students with Disabilities	cv	cv	CV	cv	CV
Hispanic Students without Disabilities	cv	cv	cv	cv	CV
Hispanic English Learner	cv	cv	cv	cv	CV
Hispanic Non-English Learner	cv	cv	cv	cv	CV
Hispanic English Learner with Disabilities	cv	cv	cv	cv	cv
Hispanic English Learner without Disabilities	cv	cv	cv	cv	cv
Hispanic Non-English Learner with Disabilities	cv	cv	cv	cv	cv
Hispanic Non-English Learner without Disabilities	cv	cv	cv	cv	cv
Hispanic Female	CV	CV	CV	CV	cv
Hispanic Female with Disabilities	CV	CV	CV	CV	cv
Hispanic Female without Disabilities	cv	cv	cv	cv	cv
Hispanic Female English Learner	CV	CV	CV	CV	cv
Hispanic Female Non-English Learner	cv	CV	CV	cv	cv
Hispanic Female English Learner with Disabilities	cv	cv	CV	cv	cv
Hispanic Female English Learner without Disabilities	cv	CV	CV	cv	cv
Hispanic Female Non-English Learner with Disabilities	cv	cv	CV	cv	cv
Hispanic Female Non-English Learner without Disabilities	cv	cv	cv	cv	cv
Hispanic Male	cv	cv	cv	cv	cv
Hispanic Male with Disabilities	cv	cv	cv	cv	cv
Hispanic Male without Disabilities	cv	CV	cv	cv	cv
Hispanic Male English Learner	CV	CV	CV	CV	cv
Hispanic Male Non-English Learner	cv	cv	cv	cv	cv
Hispanic Male English Learner with Disabilities	CV	CV	CV	CV	cv
Hispanic Male English Learner without Disabilities	CV	CV	CV	CV	cv
Hispanic Male Non-English Learner with Disabilities	CV	CV	CV	CV	CV
Hispanic Male Non-English Learner without Disabilities	CV	CV	CV	CV	CV
Caucasian	CV	CV	CV	CV	CV
Caucasian Students with Disabilities	cv	cv	CV	cv	cv
Caucasian Students without Disabilities	cv	CV	CV	cv	cv
Caucasian English Learner	CV	CV	CV	CV	cv
Caucasian Non-English Learner	cv	cv	CV	cv	CV
Caucasian English Learner without Disabilities	CV	CV	CV	CV	CV
Caucasian Non-English Learner with Disabilities	CV	CV	CV	CV	CV
Caucasian Non-English Learner without Disabilities	cv	cv	CV	cv	CV
Caucasian Female	cv	cv	CV	cv	CV
Caucasian Female with Disabilities	CV	CV	CV	CV	CV
Caucasian Female without Disabilities	CV	CV	CV	CV	CV



		2019-20	020	
CV	CV	CV	CV	cv
CV	CV	CV	CV	cv
CV	CV	CV	CV	cv
cv	CV	CV	CV	cv
cv	cv	CV	CV	cv
cv	CV	CV	CV	cv
cv	cv	CV	CV	cv
cv	cv	CV	CV	cv
cv	cv	CV	CV	cv
CV	CV	CV	CV	cv
cv	CV	CV	CV	cv
cv	CV	CV	CV	cv
cv	CV	CV	CV	cv
	cv cv cv cv cv cv cv cv	CV C	CV	CV CV CV CV CV CV CV CV



Van Buren School District - 1705000

MODULE: Crosstab - ACT Aspire

			2019-2020		
	% Tested	% In Need of Support	% Close	% Ready	% Exceeds
Grade 5 Science					
All	CV	CV	cv	CV	cv
Students with Disabilities	CV	CV	CV	CV	cv
Students without Disabilities	CV	CV	CV	CV	CV
English Learner	CV	CV	CV	CV	CV
Non-English Learner	CV	CV	CV	CV	CV
English Learner Students with Disabilities	CV	CV	CV	CV	CV
English Learner Students without Disabilities	CV	CV	CV	CV	CV
Non-English Learner Students with Disabilities	CV	CV	cv	CV	cv
Non-English Learner Students without Disabilities	CV	CV	cv	CV	cv
Female	CV	CV	cv	CV	cv
Female Students with Disabilities	CV	CV	cv	CV	cv
Female Students without Disabilities	CV	CV	cv	cv	cv
Female English Learner	CV	CV	cv	cv	cv
Female Non-English Learner	CV	CV	cv	cv	cv
Female English Learner with Disabilities	CV	CV	cv	cv	cv
Female English Learner without Disabilities	CV	CV	cv	cv	cv
Female Non-English Learner with Disabilities	CV	CV	cv	cv	cv
Female Non-English Learner without Disabilities	CV	CV	cv	cv	cv
Male	CV	CV	cv	cv	cv
Male Students with Disabilities	CV	CV	cv	cv	cv
Male Students without Disabilities	CV	CV	cv	cv	cv
Male English Learner	CV	CV	cv	cv	cv
Male Non-English Learner	CV	CV	cv	cv	cv
Male English Learner with Disabilities	CV	CV	cv	cv	cv
Male English Learner without Disabilities	CV	CV	cv	cv	cv
Male Non-English Learner with Disabilities	CV	CV	cv	cv	cv
Male Non-English Learner without Disabilities	CV	CV	cv	cv	cv
African-American	CV	CV	cv	cv	cv
African-American Students with Disabilities	CV	CV	cv	cv	cv
African-American Students without Disabilities	CV	CV	cv	cv	cv
African-American Non-English Learner	cv	CV	CV	cv	cv
African-American Non-English Learner with Disabilities	CV	CV	CV	CV	CV
African-American Non-English Learner without Disabilities	CV	CV	CV	CV	CV
African-American Female	CV	CV	CV	CV	CV
African-American Female without Disabilities	CV	CV	CV	CV	CV
African-American Female Non-English Learner	CV	CV	CV	cv	CV
African-American Female Non-English Learner without Disabilities	cv	cv	cv	cv	cv

	2019-2020				
African-American Male	cv	cv	cv	cv	CV
African-American Male with Disabilities	CV	CV	CV	CV	CV
African-American Male Without Disabilities	cv	cv	CV	cv	CV
African-American Male Non-English Learner	CV	CV	CV	CV	CV
African-American Male Non-English Learner with Disabilities					
African-American Male Non-English Learner without Disabilities	cv	cv	CV	CV	cv
Hispanic	CV		CV	CV	CV
Hispanic Students with Disabilities	CV	cv	CV	CV	CV
Hispanic Students without Disabilities					
Hispanic English Learner	CV	CV	CV	CV	CV
Hispanic Non-English Learner	CV	CV	CV	CV	CV
Hispanic English Learner with Disabilities	CV	CV	CV	CV	CV
Hispanic English Learner without Disabilities	CV	CV	CV	CV	CV
Hispanic Non-English Learner with Disabilities	CV	CV	CV	CV	CV
Hispanic Non-English Learner without Disabilities	CV	CV	CV	CV	CV
Hispanic Female	CV	CV	CV	CV	CV
Hispanic Female with Disabilities	CV	CV	CV	CV	CV
Hispanic Female without Disabilities	CV	CV	CV	CV	cv
Hispanic Female English Learner	CV	CV	CV	CV	cv
Hispanic Female Non-English Learner	CV	CV	CV	CV	cv
Hispanic Female English Learner with Disabilities	CV	CV	CV	CV	cv
Hispanic Female English Learner without Disabilities	CV	CV	CV	CV	cv
Hispanic Female Non-English Learner with Disabilities	CV	CV	CV	CV	cv
Hispanic Female Non-English Learner without Disabilities	CV	CV	CV	CV	cv
Hispanic Male	CV	CV	CV	CV	CV
Hispanic Male with Disabilities	CV	CV	CV	CV	cv
Hispanic Male without Disabilities	CV	CV	CV	CV	cv
Hispanic Male English Learner	CV	CV	CV	CV	cv
Hispanic Male Non-English Learner	CV	CV	CV	CV	CV
Hispanic Male English Learner with Disabilities	CV	CV	CV	CV	CV
Hispanic Male English Learner without Disabilities	CV	CV	CV	CV	CV
Hispanic Male Non-English Learner with Disabilities	CV	CV	CV	CV	CV
Hispanic Male Non-English Learner without Disabilities	CV	CV	CV	CV	CV
Caucasian	CV	CV	CV	CV	CV
Caucasian Students with Disabilities	CV	CV	CV	CV	cv
Caucasian Students without Disabilities	cv	CV	CV	CV	cv
Caucasian English Learner	CV	CV	CV	CV	cv
Caucasian Non-English Learner	CV	CV	CV	CV	cv
Caucasian English Learner without Disabilities	CV	CV	CV	CV	cv
Caucasian Non-English Learner with Disabilities	CV	CV	CV	CV	cv
Caucasian Non-English Learner without Disabilities	CV	CV	CV	CV	cv
Caucasian Female	CV	CV	CV	CV	cv
Caucasian Female with Disabilities	CV	CV	CV	CV	cv
Caucasian Female without Disabilities	cv	CV	CV	CV	cv



			2019-20)20	
Caucasian Female English Learner	cv	cv	cv	cv	cv
Caucasian Female Non-English Learner	CV	cv	cv	CV	cv
Caucasian Female English Learner without Disabilities	CV	cv	cv	CV	cv
Caucasian Female Non-English Learner with Disabilities	CV	cv	CV	CV	cv
Caucasian Female Non-English Learner without Disabilities	CV	cv	CV	CV	cv
Caucasian Male	CV	cv	cv	CV	cv
Caucasian Male with Disabilities	CV	cv	cv	CV	cv
Caucasian Male without Disabilities	CV	cv	cv	CV	cv
Caucasian Male English Learner	CV	cv	CV	CV	cv
Caucasian Male Non-English Learner	cv	cv	cv	cv	cv
Caucasian Male English Learner without Disabilities	cv	cv	cv	cv	cv
Caucasian Male Non-English Learner with Disabilities	CV	CV	cv	CV	cv
Caucasian Male Non-English Learner without Disabilities	cv	cv	cv	cv	cv

King Elementary School - 1705022



Van Buren School District - 1705000

MODULE: Crosstab - ACT Aspire

	2019-2020					
	% Tested	% In Need of Support	% Close	% Ready	% Exceeds	
All Grades English Language Arts (ELA)						
All	cv	cv	cv	cv	CV	
Students with Disabilities	cv	CV	cv	CV	CV	
Students without Disabilities	cv	CV	CV	CV	CV	
English Learner	cv	CV	cv	CV	CV	
Non-English Learner	cv	CV	cv	CV	CV	
English Learner Students with Disabilities	cv	cv	cv	cv	CV	
English Learner Students without Disabilities	cv	cv	cv	cv	CV	
Non-English Learner Students with Disabilities	cv	cv	cv	cv	CV	
Non-English Learner Students without Disabilities	cv	CV	cv	CV	CV	
Female	cv	cv	CV	CV	CV	
Female Students with Disabilities	cv	CV	cv	CV	CV	
Female Students without Disabilities	cv	cv	CV	CV	CV	
Female English Learner	cv	cv	CV	CV	CV	
Female Non-English Learner	cv	cv	CV	CV	CV	
Female English Learner with Disabilities	cv	cv	CV	CV	CV	
Female English Learner without Disabilities	cv	CV	CV	CV	CV	
Female Non-English Learner with Disabilities	cv	CV	CV	CV	CV	
Female Non-English Learner without Disabilities	cv	CV	CV	CV	CV	
Male	cv	cv	CV	CV	CV	
Male Students with Disabilities	cv	CV	CV	CV	CV	
Male Students without Disabilities	cv	CV	CV	CV	CV	
Male English Learner	cv	CV	CV	CV	CV	
Male Non-English Learner	cv	cv	CV	CV	CV	
Male English Learner with Disabilities	cv	CV	CV	CV	CV	
Male English Learner without Disabilities	cv	CV	CV	CV	CV	
Male Non-English Learner with Disabilities	cv	CV	CV	CV	CV	
Male Non-English Learner without Disabilities	cv	cv	CV	CV	CV	
African-American	cv	CV	CV	CV	CV	
African-American Students with Disabilities	cv	CV	CV	CV	CV	
African-American Students without Disabilities	cv	CV	CV	CV	CV	
African-American Non-English Learner	cv	CV	CV	CV	CV	
African-American Non-English Learner with Disabilities	CV	CV	cv	CV	CV	
African-American Non-English Learner without Disabilities	CV	cv	CV	CV	cv	
African-American Female	CV	cv	CV	CV	cv	
African-American Female without Disabilities	CV	cv	CV	CV	cv	
African-American Female Non-English Learner	cv	cv	CV	cv	cv	
African-American Female Non-English Learner without Disabilities	cv	CV	CV	CV	CV	

	2019-2020				
African-American Male	cv	cv	cv	cv	cv
African-American Male with Disabilities	cv	cv	cv	CV	cv
African-American Male without Disabilities	cv	cv	cv	CV	cv
African-American Male Non-English Learner	cv	cv	cv	CV	cv
African-American Male Non-English Learner with Disabilities	cv	cv	cv	CV	cv
African-American Male Non-English Learner without Disabilities	cv	CV	cv	cv	cv
Hispanic	cv	CV	cv	cv	cv
Hispanic Students with Disabilities	cv	cv	cv	CV	cv
Hispanic Students without Disabilities	cv	CV	cv	cv	cv
Hispanic English Learner	cv	CV	cv	cv	cv
Hispanic Non-English Learner	cv	CV	cv	cv	cv
Hispanic English Learner with Disabilities	cv	CV	cv	cv	cv
Hispanic English Learner without Disabilities	cv	CV	cv	cv	cv
Hispanic Non-English Learner with Disabilities	cv	cv	CV	cv	cv
Hispanic Non-English Learner without Disabilities	cv	cv	CV	cv	cv
Hispanic Female	cv	cv	CV	cv	cv
Hispanic Female with Disabilities	cv	CV	cv	cv	cv
Hispanic Female without Disabilities	cv	cv	cv	CV	cv
Hispanic Female English Learner	cv	cv	cv	CV	cv
Hispanic Female Non-English Learner	cv	CV	cv	cv	cv
Hispanic Female English Learner with Disabilities	cv	cv	cv	CV	cv
Hispanic Female English Learner without Disabilities	cv	cv	cv	CV	cv
Hispanic Female Non-English Learner with Disabilities	cv	cv	cv	CV	cv
Hispanic Female Non-English Learner without Disabilities	cv	cv	cv	CV	cv
Hispanic Male	cv	cv	cv	CV	cv
Hispanic Male with Disabilities	cv	cv	cv	CV	cv
Hispanic Male without Disabilities	cv	cv	cv	CV	cv
Hispanic Male English Learner	cv	cv	cv	CV	cv
Hispanic Male Non-English Learner	CV	cv	CV	CV	cv
Hispanic Male English Learner with Disabilities	CV	cv	CV	CV	cv
Hispanic Male English Learner without Disabilities	cv	cv	cv	CV	cv
Hispanic Male Non-English Learner with Disabilities	cv	cv	cv	CV	cv
Hispanic Male Non-English Learner without Disabilities	CV	cv	CV	CV	cv
Caucasian	CV	cv	CV	CV	cv
Caucasian Students with Disabilities	cv	cv	cv	CV	cv
Caucasian Students without Disabilities	cv	cv	cv	CV	cv
Caucasian English Learner	cv	cv	CV	CV	cv
Caucasian Non-English Learner	cv	cv	CV	CV	cv
Caucasian English Learner without Disabilities	cv	cv	CV	cv	CV
Caucasian Non-English Learner with Disabilities	cv	cv	CV	CV	cv
Caucasian Non-English Learner without Disabilities	CV	cv	cv	CV	CV
Caucasian Female	CV	cv	cv	CV	CV
Caucasian Female with Disabilities	CV	CV	CV	CV	CV
		=	-	-	



	2019-2020					
Caucasian Female English Learner	cv	cv	cv	cv	cv	
Caucasian Female Non-English Learner	cv	CV	CV	CV	cv	
Caucasian Female English Learner without Disabilities	cv	CV	CV	CV	cv	
Caucasian Female Non-English Learner with Disabilities	cv	CV	CV	CV	cv	
Caucasian Female Non-English Learner without Disabilities	cv	cv	CV	CV	CV	
Caucasian Male	CV	cv	CV	CV	cv	
Caucasian Male with Disabilities	CV	cv	CV	CV	cv	
Caucasian Male without Disabilities	cv	CV	CV	CV	cv	
Caucasian Male English Learner	cv	cv	CV	CV	CV	
Caucasian Male Non-English Learner	CV	cv	CV	CV	cv	
Caucasian Male English Learner without Disabilities	CV	cv	CV	CV	cv	
Caucasian Male Non-English Learner with Disabilities	cv	CV	CV	CV	cv	
Caucasian Male Non-English Learner without Disabilities	CV	cv	CV	CV	cv	

King Elementary School - 1705022



Van Buren School District - 1705000

MODULE: Crosstab - ACT Aspire

		2019-2020				
	% Tested	% In Need of Support	% Close	% Ready	% Exceeds	
All Grades Mathematics						
All	cv	cv	cv	CV	cv	
Students with Disabilities	cv	cv	CV	CV	cv	
Students without Disabilities	cv	CV	cv	CV	cv	
English Learner	cv	cv	cv	CV	cv	
Non-English Learner	cv	CV	cv	CV	cv	
English Learner Students with Disabilities	cv	CV	cv	CV	cv	
English Learner Students without Disabilities	cv	CV	cv	CV	cv	
Non-English Learner Students with Disabilities	cv	cv	cv	CV	cv	
Non-English Learner Students without Disabilities	cv	cv	CV	CV	cv	
Female	cv	cv	cv	CV	cv	
Female Students with Disabilities	cv	cv	cv	CV	cv	
Female Students without Disabilities	cv	cv	CV	CV	cv	
Female English Learner	cv	cv	CV	CV	cv	
Female Non-English Learner	cv	cv	CV	CV	cv	
Female English Learner with Disabilities	cv	cv	CV	CV	cv	
Female English Learner without Disabilities	cv	cv	CV	CV	cv	
Female Non-English Learner with Disabilities	cv	cv	CV	CV	cv	
Female Non-English Learner without Disabilities	cv	cv	CV	CV	cv	
Male	cv	cv	CV	CV	cv	
Male Students with Disabilities	cv	cv	CV	CV	cv	
Male Students without Disabilities	cv	cv	CV	CV	cv	
Male English Learner	CV	cv	CV	CV	CV	
Male Non-English Learner	cv	cv	CV	CV	cv	
Male English Learner with Disabilities	cv	CV	CV	CV	cv	
Male English Learner without Disabilities	cv	CV	CV	CV	cv	
Male Non-English Learner with Disabilities	CV	cv	CV	CV	CV	
Male Non-English Learner without Disabilities	CV	cv	CV	CV	CV	
African-American	cv	CV	CV	CV	cv	
African-American Students with Disabilities	cv	CV	CV	CV	cv	
African-American Students without Disabilities	CV	cv	CV	CV	CV	
African-American Non-English Learner	CV	cv	CV	CV	CV	
African-American Non-English Learner with Disabilities	cv	cv	cv	CV	cv	
African-American Non-English Learner without Disabilities	CV	cv	CV	CV	CV	
African-American Female	cv	cv	CV	CV	cv	
African-American Female without Disabilities	CV	cv	CV	CV	CV	
African-American Female Non-English Learner	cv	cv	CV	CV	cv	
African-American Female Non-English Learner without Disabilities	cv	cv	cv	cv	cv	

	2019-2020				
African-American Male	cv	cv	CV	cv	cv
African-American Male with Disabilities	CV	cv	CV	CV	cv
African-American Male without Disabilities	CV	CV	CV	CV	cv
African-American Male Non-English Learner	CV	CV	CV	CV	cv
African-American Male Non-English Learner with Disabilities	CV	CV	CV	CV	cv
African-American Male Non-English Learner without Disabilities	CV	cv	CV	CV	cv
Hispanic	CV	cv	CV	CV	cv
Hispanic Students with Disabilities	CV	CV	CV	CV	cv
Hispanic Students without Disabilities	CV	CV	cv	CV	cv
Hispanic English Learner	CV	cv	CV	CV	cv
Hispanic Non-English Learner	CV	cv	CV	CV	cv
Hispanic English Learner with Disabilities	CV	CV	CV	CV	cv
Hispanic English Learner without Disabilities	CV	CV	CV	CV	cv
Hispanic Non-English Learner with Disabilities	cv	cv	CV	CV	cv
Hispanic Non-English Learner without Disabilities	CV	CV	CV	CV	cv
Hispanic Female	CV	CV	CV	CV	cv
Hispanic Female with Disabilities	cv	CV	CV	CV	cv
Hispanic Female without Disabilities	CV	CV	CV	CV	cv
Hispanic Female English Learner	CV	CV	CV	CV	cv
Hispanic Female Non-English Learner	CV	CV	cv	CV	cv
Hispanic Female English Learner with Disabilities	CV	CV	cv	CV	cv
Hispanic Female English Learner without Disabilities	CV	CV	cv	CV	cv
Hispanic Female Non-English Learner with Disabilities	CV	CV	CV	CV	cv
Hispanic Female Non-English Learner without Disabilities	CV	CV	CV	CV	cv
Hispanic Male	CV	CV	CV	CV	cv
Hispanic Male with Disabilities	CV	CV	CV	CV	cv
Hispanic Male without Disabilities	cv	CV	cv	CV	cv
Hispanic Male English Learner	cv	CV	cv	CV	cv
Hispanic Male Non-English Learner	CV	CV	CV	CV	cv
Hispanic Male English Learner with Disabilities	CV	CV	CV	CV	cv
Hispanic Male English Learner without Disabilities	cv	CV	cv	cv	cv
Hispanic Male Non-English Learner with Disabilities	cv	CV	cv	cv	cv
Hispanic Male Non-English Learner without Disabilities	cv	CV	cv	cv	cv
Caucasian	cv	CV	cv	cv	cv
Caucasian Students with Disabilities	cv	cv	CV	cv	cv
Caucasian Students without Disabilities	CV	CV	CV	CV	cv
Caucasian English Learner	cv	cv	CV	cv	cv
Caucasian Non-English Learner	cv	cv	CV	cv	cv
Caucasian English Learner without Disabilities	CV	CV	CV	CV	cv
Caucasian Non-English Learner with Disabilities	CV	CV	CV	CV	cv
Caucasian Non-English Learner without Disabilities	cv	cv	CV	cv	cv
Caucasian Female	CV	cv	cv	CV	cv
Caucasian Female with Disabilities	CV	CV	CV	CV	cv
Caucasian Female without Disabilities	cv	cv	CV	CV	cv



	2019-2020					
Caucasian Female English Learner	cv	cv	cv	cv	cv	
Caucasian Female Non-English Learner	CV	cv	CV	CV	cv	
Caucasian Female English Learner without Disabilities	cv	CV	cv	CV	cv	
Caucasian Female Non-English Learner with Disabilities	cv	CV	cv	CV	cv	
Caucasian Female Non-English Learner without Disabilities	CV	cv	cv	CV	cv	
Caucasian Male	CV	cv	CV	CV	cv	
Caucasian Male with Disabilities	cv	CV	cv	CV	cv	
Caucasian Male without Disabilities	CV	cv	CV	CV	cv	
Caucasian Male English Learner	CV	cv	cv	CV	cv	
Caucasian Male Non-English Learner	cv	cv	CV	CV	cv	
Caucasian Male English Learner without Disabilities	cv	CV	cv	cv	cv	
Caucasian Male Non-English Learner with Disabilities	cv	CV	cv	CV	cv	
Caucasian Male Non-English Learner without Disabilities	CV	cv	CV	CV	cv	



Van Buren School District - 1705000

MODULE: Crosstab - ACT Aspire

			2019-2020		
	% Tested	% In Need of Support	% Close	% Ready	% Exceeds
All Grades Science					
All	cv	CV	CV	CV	cv
Students with Disabilities	cv	CV	CV	CV	cv
Students without Disabilities	cv	CV	cv	CV	cv
English Learner	cv	CV	cv	cv	cv
Non-English Learner	cv	CV	cv	CV	cv
English Learner Students with Disabilities	cv	CV	cv	CV	cv
English Learner Students without Disabilities	cv	CV	cv	CV	cv
Non-English Learner Students with Disabilities	cv	CV	CV	CV	cv
Non-English Learner Students without Disabilities	cv	CV	cv	CV	cv
Female	cv	CV	CV	CV	cv
Female Students with Disabilities	cv	CV	cv	CV	cv
Female Students without Disabilities	cv	CV	CV	CV	cv
Female English Learner	cv	CV	CV	CV	cv
Female Non-English Learner	cv	CV	cv	CV	cv
Female English Learner with Disabilities	cv	CV	cv	CV	cv
Female English Learner without Disabilities	cv	CV	cv	CV	cv
Female Non-English Learner with Disabilities	cv	CV	cv	CV	cv
Female Non-English Learner without Disabilities	cv	CV	cv	CV	cv
Male	CV	CV	CV	CV	cv
Male Students with Disabilities	cv	CV	cv	CV	cv
Male Students without Disabilities	cv	CV	cv	CV	cv
Male English Learner	CV	CV	CV	CV	cv
Male Non-English Learner	cv	CV	CV	CV	cv
Male English Learner with Disabilities	CV	CV	CV	CV	cv
Male English Learner without Disabilities	cv	CV	cv	CV	cv
Male Non-English Learner with Disabilities	CV	CV	CV	CV	cv
Male Non-English Learner without Disabilities	CV	CV	CV	CV	cv
African-American	cv	CV	cv	CV	cv
African-American Students with Disabilities	cv	CV	CV	CV	cv
African-American Students without Disabilities	cv	CV	cv	CV	cv
African-American Non-English Learner	cv	CV	CV	CV	cv
African-American Non-English Learner with Disabilities	cv	CV	cv	CV	cv
African-American Non-English Learner without Disabilities	cv	CV	CV	CV	cv
African-American Female	cv	CV	cv	CV	cv
African-American Female without Disabilities	cv	CV	CV	CV	cv
African-American Female Non-English Learner	cv	CV	CV	CV	cv
African-American Female Non-English Learner without Disabilities	cv	CV	CV	CV	cv

King Elementary School - 1705022

			2019-20)20	
frican-American Male	cv	cv	cv	cv	cv
frican-American Male with Disabilities	cv	CV	cv	CV	cv
frican-American Male without Disabilities	cv	CV	cv	cv	cv
frican-American Male Non-English Learner	CV	cv	cv	cv	cv
frican-American Male Non-English Learner with Disabilities	cv	CV	cv	cv	cv
frican-American Male Non-English Learner without Disabilities	CV	cv	cv	cv	cv
lispanic	CV	CV	cv	cv	cv
lispanic Students with Disabilities	CV	CV	cv	cv	cv
lispanic Students without Disabilities	CV	CV	cv	cv	cv
lispanic English Learner	CV	CV	cv	cv	cv
lispanic Non-English Learner	CV	cv	cv	cv	cv
lispanic English Learner with Disabilities	CV	CV	cv	cv	cv
lispanic English Learner without Disabilities	CV	CV	cv	cv	cv
lispanic Non-English Learner with Disabilities	CV	cv	CV	cv	cv
lispanic Non-English Learner without Disabilities	CV	cv	CV	cv	cv
lispanic Female	CV	cv	CV	cv	cv
lispanic Female with Disabilities	CV	cv	cv	cv	cv
lispanic Female without Disabilities	cv	CV	cv	cv	cv
lispanic Female English Learner	cv	CV	cv	cv	cv
lispanic Female Non-English Learner	cv	CV	cv	cv	cv
lispanic Female English Learner with Disabilities	cv	CV	cv	CV	cv
lispanic Female English Learner without Disabilities	cv	CV	cv	cv	cv
lispanic Female Non-English Learner with Disabilities	cv	CV	cv	cv	cv
lispanic Female Non-English Learner without Disabilities	cv	CV	cv	cv	cv
lispanic Male	cv	CV	cv	CV	cv
lispanic Male with Disabilities	cv	CV	cv	CV	cv
lispanic Male without Disabilities	cv	CV	cv	cv	cv
lispanic Male English Learner	cv	CV	cv	cv	cv
lispanic Male Non-English Learner	cv	CV	CV	CV	cv
lispanic Male English Learner with Disabilities	cv	CV	CV	CV	cv
lispanic Male English Learner without Disabilities	cv	CV	cv	CV	cv
lispanic Male Non-English Learner with Disabilities	cv	CV	cv	cv	cv
lispanic Male Non-English Learner without Disabilities	cv	CV	CV	CV	cv
Caucasian	cv	CV	CV	CV	cv
Caucasian Students with Disabilities	cv	CV	CV	CV	cv
Caucasian Students without Disabilities	cv	CV	cv	CV	cv
Caucasian English Learner	cv	CV	cv	CV	CV
Caucasian Non-English Learner	cv	CV	CV	cv	CV
Caucasian English Learner without Disabilities	cv	CV	CV	cv	CV
Caucasian Non-English Learner with Disabilities	cv	CV	CV	cv	CV
Caucasian Non-English Learner without Disabilities	cv	CV	cv	CV	CV
Caucasian Female	cv	CV	cv	CV	CV
Caucasian Female with Disabilities	cv	CV	CV	CV	CV
Caucasian Female without Disabilities	CV	CV	CV	CV	CV



			2019-20	20	
Caucasian Female English Learner	cv	cv	cv	cv	cv
Caucasian Female Non-English Learner	cv	CV	cv	CV	cv
Caucasian Female English Learner without Disabilities	CV	cv	cv	CV	CV
Caucasian Female Non-English Learner with Disabilities	cv	CV	cv	CV	cv
Caucasian Female Non-English Learner without Disabilities	cv	CV	cv	cv	cv
Caucasian Male	CV	cv	CV	CV	CV
Caucasian Male with Disabilities	CV	cv	CV	CV	CV
Caucasian Male without Disabilities	CV	cv	CV	CV	CV
Caucasian Male English Learner	cv	CV	cv	cv	cv
Caucasian Male Non-English Learner	CV	cv	CV	CV	CV
Caucasian Male English Learner without Disabilities	cv	cv	cv	CV	cv
Caucasian Male Non-English Learner with Disabilities	cv	CV	cv	CV	cv
Caucasian Male Non-English Learner without Disabilities	CV	cv	CV	CV	CV



2019-2020 LEA# 1705022

King Elementary School - 1705022

Van Buren School District - 1705000

MODULE: Crosstab - Graduation Rates

	2019-2020
Four Year Graduation Rates	
Four Year Graduation Rates are not available.	



2019-2020 LEA# 1705022

King Elementary School - 1705022

Van Buren School District - 1705000

MODULE: Crosstab - Graduation Rates

	2019-2020
Five Year Graduation Rates	
Five Year Graduation Rates are not available.	

Page 89

King Elementary School - 1705022



Van Buren School District - 1705000

MODULE: Crosstab - Growth

			201	9-2020		
	Mean Math VAS	Mean ELA VAS	Mean Content VAS	Mean Science VAS	Mean ELP VAS	Mean Content w/ELP VAS
Grade 1						
All	CV	CV	CV	CV	CV	CV
Students with Disabilities	CV	CV	CV	CV	CV	CV
Students without Disabilities	CV	CV	CV	CV	CV	CV
English Learner	CV	CV	CV	CV	CV	CV
Non-English Learner	CV	CV	CV	CV	CV	CV
English Learner Students with Disabilities	CV	CV	CV	CV	CV	CV
English Learner Students without Disabilities	CV	CV	CV	CV	CV	CV
Non-English Learner Students with Disabilities	CV	CV	CV	CV	CV	CV
Non-English Learner Students without Disabilities	CV	CV	CV	CV	CV	CV
Female	CV	CV	cv	CV	CV	CV
Female Students with Disabilities	CV	CV	CV	CV	CV	CV
Female Students without Disabilities	CV	CV	CV	CV	CV	CV
Female English Learner	CV	CV	cv	CV	CV	CV
Female Non-English Learner	CV	CV	cv	cv	CV	CV
Female English Learner with Disabilities	cv	CV	cv	cv	CV	CV
Female English Learner without Disabilities	cv	CV	cv	cv	CV	CV
Female Non-English Learner with Disabilities	CV	CV	CV	CV	cv	CV
Female Non-English Learner without Disabilities	CV	CV	CV	CV	cv	CV
Male	CV	CV	CV	CV	cv	CV
Male Students with Disabilities	CV	CV	CV	CV	cv	CV
Male Students without Disabilities	CV	CV	cv	CV	cv	CV
Male English Learner	CV	CV	cv	CV	cv	CV
Male Non-English Learner	CV	CV	cv	CV	cv	CV
Male English Learner with Disabilities	CV	CV	CV	CV	cv	CV
Male English Learner without Disabilities	CV	CV	cv	CV	cv	CV
Male Non-English Learner with Disabilities	CV	CV	cv	CV	cv	CV
Male Non-English Learner without Disabilities	CV	CV	cv	CV	cv	CV
African-American	CV	CV	cv	CV	cv	CV
African-American Students with Disabilities	CV	CV	cv	CV	CV	CV
African-American Students without Disabilities	CV	CV	cv	CV	cv	CV
African-American Non-English Learner	CV	cv	cv	CV	cv	CV
African-American Non-English Learner with Disabilities	CV	cv	CV	CV	cv	CV
African-American Non-English Learner without Disabilities	CV	cv	cv	cv	cv	cv
African-American Female	CV	CV	cv	CV	CV	cv
African-American Female without Disabilities	CV	CV	cv	CV	CV	CV
African-American Female Non-English Learner	CV	CV	cv	CV	CV	CV
African-American Female Non-English Learner without Disabilities	cv	cv	cv	cv	cv	cv

				2019-2020		
African-American Male	cv	cv	cv	cv	cv	cv
African-American Male with Disabilities	cv	cv	cv	cv	cv	cv
African-American Male without Disabilities	cv	cv	cv	cv	cv	cv
African-American Male Non-English Learner	CV	cv	cv	CV	CV	cv
African-American Male Non-English Learner with Disabilities	CV	cv	cv	CV	CV	cv
African-American Male Non-English Learner without Disabilities	cv	cv	cv	cv	cv	cv
Hispanic	cv	cv	cv	cv	cv	CV
Hispanic Students with Disabilities	cv	cv	cv	cv	cv	cv
Hispanic Students without Disabilities	CV	cv	cv	CV	CV	cv
Hispanic English Learner	cv	cv	cv	cv	cv	cv
Hispanic Non-English Learner	cv	cv	cv	cv	cv	cv
Hispanic English Learner with Disabilities	cv	cv	cv	cv	cv	cv
Hispanic English Learner without Disabilities	cv	cv	cv	cv	cv	cv
Hispanic Non-English Learner with Disabilities	cv	cv	cv	cv	cv	cv
Hispanic Non-English Learner without Disabilities	cv	cv	cv	cv	cv	cv
Hispanic Female	cv	cv	cv	cv	cv	cv
Hispanic Female with Disabilities	cv	cv	cv	cv	cv	cv
Hispanic Female without Disabilities	cv	cv	cv	cv	cv	cv
Hispanic Female English Learner	cv	cv	cv	cv	cv	cv
Hispanic Female Non-English Learner	cv	cv	cv	cv	cv	cv
Hispanic Female English Learner with Disabilities	cv	cv	cv	cv	cv	cv
Hispanic Female English Learner without Disabilities	cv	cv	cv	cv	cv	cv
Hispanic Female Non-English Learner with Disabilities	cv	cv	cv	cv	cv	cv
Hispanic Female Non-English Learner without Disabilities	cv	cv	cv	cv	cv	cv
Hispanic Male	cv	cv	cv	cv	cv	cv
Hispanic Male with Disabilities	cv	cv	cv	cv	cv	cv
Hispanic Male without Disabilities	cv	cv	cv	cv	cv	cv
Hispanic Male English Learner	cv	cv	cv	cv	cv	cv
Hispanic Male Non-English Learner	cv	cv	cv	cv	cv	cv
Hispanic Male English Learner with Disabilities	cv	cv	cv	cv	cv	cv
Hispanic Male English Learner without Disabilities	cv	cv	cv	cv	cv	cv
Hispanic Male Non-English Learner with Disabilities	cv	cv	cv	cv	cv	cv
Hispanic Male Non-English Learner without Disabilities	cv	cv	cv	cv	cv	cv
Caucasian	cv	cv	cv	cv	cv	cv
Caucasian Students with Disabilities	cv	cv	cv	cv	cv	cv
Caucasian Students without Disabilities	cv	cv	cv	cv	cv	cv
Caucasian English Learner	cv	cv	cv	cv	cv	cv
Caucasian Non-English Learner	cv	cv	cv	cv	cv	cv
Caucasian English Learner without Disabilities	cv	cv	cv	cv	cv	cv
Caucasian Non-English Learner with Disabilities	cv	cv	cv	cv	cv	cv
Caucasian Non-English Learner without Disabilities	cv	cv	cv	cv	cv	cv
Caucasian Female	cv	CV	cv	CV	cv	cv
Caucasian Female with Disabilities	cv	cv	cv	cv	cv	cv
Caucasian Female without Disabilities	cv	cv	cv	cv	cv	cv

			201	9-2020		
Caucasian Female English Learner	cv	cv	cv	cv	cv	cv
Caucasian Female Non-English Learner	cv	CV	cv	cv	CV	CV
Caucasian Female English Learner without Disabilities	CV	CV	cv	CV	CV	CV
Caucasian Female Non-English Learner with Disabilities	CV	CV	cv	CV	CV	CV
Caucasian Female Non-English Learner without Disabilities	CV	CV	cv	CV	CV	CV
Caucasian Male	cv	cv	cv	cv	CV	CV
Caucasian Male with Disabilities	CV	CV	cv	CV	CV	CV
Caucasian Male without Disabilities	CV	cv	cv	CV	cv	CV
Caucasian Male English Learner	CV	cv	cv	CV	cv	CV
Caucasian Male Non-English Learner	cv	cv	cv	cv	CV	CV
Caucasian Male English Learner without Disabilities	cv	cv	cv	cv	CV	CV
Caucasian Male Non-English Learner with Disabilities	CV	CV	cv	CV	CV	CV
Caucasian Male Non-English Learner without Disabilities	CV	cv	cv	CV	cv	CV
	Mean M: VAS	ath Mean EL VAS	A Mean Content VAS	Mean Science VAS	Mean ELP VAS	Mean Content w/ELP VAS
Grade 2						
All	cv	cv	cv	CV	cv	CV
Students with Disabilities	CV	cv	cv	CV	CV	CV
Students without Disabilities	CV	cv	cv	CV	CV	CV
English Learner	CV	cv	cv	CV	CV	CV
Non-English Learner	cv	cv	cv	CV	CV	CV
English Learner Students with Disabilities	cv	cv	cv	CV	CV	CV
English Learner Students without Disabilities	cv	cv	cv	CV	CV	CV
Non-English Learner Students with Disabilities	CV	cv	cv	CV	CV	CV
Non-English Learner Students without Disabilities	CV	cv	cv	CV	CV	CV
Female	CV	cv	cv	CV	CV	CV
Female Students with Disabilities	CV	cv	cv	CV	CV	CV
Female Students without Disabilities	CV	cv	cv	CV	CV	CV
Female English Learner	cv	CV	cv	CV	CV	cv
Female Non-English Learner	CV	cv	cv	CV	CV	CV
Female English Learner with Disabilities	cv	cv	cv	CV	CV	CV
Female English Learner without Disabilities	CV	cv	cv	CV	CV	CV
Female Non-English Learner with Disabilities	CV	cv	cv	CV	CV	CV
Female Non-English Learner without Disabilities	CV	cv	cv	CV	CV	CV
Male	cv	CV	CV	CV	CV	cv
Male Students with Disabilities	cv	cv	cv	CV	cv	cv
Male Students without Disabilities	cv	cv	cv	CV	cv	cv
Male English Learner	cv	cv	cv	CV	cv	cv
Male Non-English Learner	cv	cv	cv	CV	cv	cv
Male English Learner with Disabilities	CV	cv	CV	CV	cv	CV
Male English Learner without Disabilities	cv	cv	cv	CV	cv	cv
Male Non-English Learner with Disabilities	cv	cv	cv	CV	cv	cv
Male Non-English Learner without Disabilities	cv	CV	cv	cv	cv	CV

				2019-2020		
African-American	cv	cv	cv	cv	cv	cv
African-American Students with Disabilities	cv	CV	cv	cv	cv	cv
African-American Students without Disabilities	cv	CV	cv	cv	cv	cv
African-American Non-English Learner	cv	CV	cv	cv	cv	cv
African-American Non-English Learner with Disabilities	cv	cv	CV	cv	cv	cv
African-American Non-English Learner without Disabilities	cv	CV	cv	cv	cv	cv
African-American Female	cv	CV	CV	cv	cv	cv
African-American Female without Disabilities	cv	CV	CV	cv	cv	cv
African-American Female Non-English Learner	cv	CV	CV	cv	cv	cv
African-American Female Non-English Learner without Disabilities	cv	CV	cv	cv	cv	cv
African-American Male	cv	CV	cv	cv	cv	cv
African-American Male with Disabilities	cv	CV	cv	cv	cv	cv
African-American Male without Disabilities	cv	CV	cv	cv	cv	cv
African-American Male Non-English Learner	cv	cv	cv	cv	CV	cv
African-American Male Non-English Learner with Disabilities	cv	cv	cv	CV	CV	cv
African-American Male Non-English Learner without Disabilities	cv	cv	cv	CV	CV	cv
Hispanic	cv	cv	cv	cv	cv	cv
Hispanic Students with Disabilities	cv	cv	cv	cv	cv	cv
Hispanic Students without Disabilities	cv	cv	cv	cv	cv	cv
Hispanic English Learner	cv	cv	cv	cv	cv	cv
Hispanic Non-English Learner	cv	CV	CV	cv	cv	cv
Hispanic English Learner with Disabilities	cv	cv	cv	cv	cv	cv
Hispanic English Learner without Disabilities	cv	cv	cv	CV	CV	cv
Hispanic Non-English Learner with Disabilities	cv	cv	cv	CV	CV	cv
Hispanic Non-English Learner without Disabilities	cv	cv	cv	cv	cv	cv
Hispanic Female	cv	cv	cv	CV	CV	cv
Hispanic Female with Disabilities	cv	CV	cv	cv	cv	cv
Hispanic Female without Disabilities	cv	CV	cv	cv	cv	cv
Hispanic Female English Learner	cv	cv	cv	CV	CV	cv
Hispanic Female Non-English Learner	cv	CV	cv	cv	cv	cv
Hispanic Female English Learner with Disabilities	cv	CV	cv	cv	cv	cv
Hispanic Female English Learner without Disabilities	cv	CV	cv	cv	cv	cv
Hispanic Female Non-English Learner with Disabilities	cv	cv	cv	CV	CV	cv
Hispanic Female Non-English Learner without Disabilities	cv	CV	cv	cv	cv	cv
Hispanic Male	cv	CV	cv	cv	cv	cv
Hispanic Male with Disabilities	cv	CV	cv	cv	cv	cv
Hispanic Male without Disabilities	cv	CV	cv	cv	cv	cv
Hispanic Male English Learner	cv	CV	cv	cv	cv	cv
Hispanic Male Non-English Learner	cv	CV	cv	cv	cv	cv
Hispanic Male English Learner with Disabilities	cv	CV	cv	cv	cv	cv
Hispanic Male English Learner without Disabilities	cv	cv	cv	cv	CV	cv
Hispanic Male Non-English Learner with Disabilities	cv	cv	cv	cv	CV	cv
Hispanic Male Non-English Learner without Disabilities	cv	cv	cv	cv	CV	cv
Caucasian	cv	cv	cv	cv	CV	cv

		_				
			2019	9-2020		
Caucasian Students with Disabilities	cv	cv	cv	cv	cv	cv
Caucasian Students without Disabilities	CV	cv	cv	cv	CV	CV
Caucasian English Learner	cv	CV	CV	cv	CV	cv
Caucasian Non-English Learner	cv	CV	CV	cv	CV	cv
Caucasian English Learner without Disabilities	cv	CV	CV	cv	CV	cv
Caucasian Non-English Learner with Disabilities	cv	CV	CV	cv	CV	CV
Caucasian Non-English Learner without Disabilities	cv	CV	cv	cv	CV	cv
Caucasian Female	CV	cv	cv	CV	CV	CV
Caucasian Female with Disabilities	CV	cv	cv	CV	CV	CV
Caucasian Female without Disabilities	cv	CV	cv	cv	CV	CV
Caucasian Female English Learner	cv	CV	cv	cv	CV	CV
Caucasian Female Non-English Learner	cv	CV	cv	cv	CV	CV
Caucasian Female English Learner without Disabilities	CV	cv	cv	CV	CV	CV
Caucasian Female Non-English Learner with Disabilities	cv	CV	cv	cv	cv	CV
Caucasian Female Non-English Learner without Disabilities	cv	CV	cv	cv	CV	cv
Caucasian Male	cv	CV	cv	cv	CV	cv
Caucasian Male with Disabilities	cv	CV	cv	cv	CV	CV
Caucasian Male without Disabilities	cv	CV	CV	cv	CV	CV
Caucasian Male English Learner	cv	CV	cv	cv	CV	CV
Caucasian Male Non-English Learner	cv	CV	cv	cv	CV	CV
Caucasian Male English Learner without Disabilities	cv	CV	cv	cv	CV	CV
Caucasian Male Non-English Learner with Disabilities	cv	CV	cv	cv	CV	CV
Caucasian Male Non-English Learner with Disabilities Caucasian Male Non-English Learner without Disabilities	CV CV	cv cv	cv cv	cv	cv	cv
	CV Mean Math	CV Mean ELA	CV Mean Content	CV Mean Science	CV Mean ELP	CV Mean Content
Caucasian Male Non-English Learner without Disabilities	CV Mean Math	CV Mean ELA	CV Mean Content	CV Mean Science	CV Mean ELP	CV Mean Content
Caucasian Male Non-English Learner without Disabilities Grade 3	CV Mean Math VAS	CV Mean ELA VAS	Mean Content VAS	Mean Science VAS	CV Mean ELP VAS	Mean Content w/ELP VAS
Caucasian Male Non-English Learner without Disabilities Grade 3 All	CV Mean Math VAS CV	CV Mean ELA VAS CV	Mean Content VAS	Mean Science VAS	CV Mean ELP VAS CV	Mean Content w/ELP VAS
Caucasian Male Non-English Learner without Disabilities Grade 3 All Students with Disabilities	CV Mean Math VAS CV CV	CV Mean ELA VAS CV CV	Mean Content VAS	Mean Science VAS	CV Mean ELP VAS CV CV	Mean Content w/ELP VAS
Caucasian Male Non-English Learner without Disabilities Grade 3 All Students with Disabilities Students without Disabilities	CV Mean Math VAS CV CV CV	CV Mean ELA VAS CV CV CV	Mean Content VAS CV CV CV	CV Mean Science VAS CV CV	Mean ELP VAS CV CV	Mean Content w/ELP VAS CV CV
Caucasian Male Non-English Learner without Disabilities Grade 3 All Students with Disabilities Students without Disabilities English Learner	CV Mean Math VAS CV CV CV CV	CV Mean ELA VAS CV CV CV CV	Mean Content VAS CV CV CV	Mean Science VAS CV CV CV	CV Mean ELP VAS CV CV CV CV	Mean Content w/ELP VAS CV CV CV CV
Caucasian Male Non-English Learner without Disabilities Grade 3 All Students with Disabilities Students without Disabilities English Learner Non-English Learner	CV Mean Math VAS CV CV CV CV CV CV	CV Mean ELA VAS CV CV CV CV CV	CV Mean Content VAS CV CV CV CV CV	CV Mean Science VAS CV CV CV CV	CV Mean ELP VAS CV CV CV CV CV	Mean Content w/ELP VAS CV CV CV CV CV
Caucasian Male Non-English Learner without Disabilities Grade 3 All Students with Disabilities Students without Disabilities English Learner Non-English Learner English Learner Students with Disabilities	CV Mean Math VAS CV CV CV CV CV CV CV	CV Mean ELA VAS CV CV CV CV CV CV	CV Mean Content VAS CV CV CV CV CV CV	CV Mean Science VAS CV CV CV CV CV CV	CV Mean ELP VAS CV CV CV CV CV CV CV	Mean Content w/ELP VAS CV CV CV CV CV CV
Caucasian Male Non-English Learner without Disabilities Grade 3 All Students with Disabilities Students without Disabilities English Learner Non-English Learner English Learner Students with Disabilities English Learner Students with Disabilities English Learner Students without Disabilities	CV Mean Math VAS CV CV CV CV CV CV CV CV	CV Mean ELA VAS CV CV CV CV CV CV CV	CV Mean Content VAS CV CV CV CV CV CV CV CV	CV Mean Science VAS CV CV CV CV CV CV CV	CV Mean ELP VAS CV CV CV CV CV CV CV CV	CV Mean Content w/ELP VAS CV CV CV CV CV CV CV CV
Caucasian Male Non-English Learner without Disabilities Grade 3 All Students with Disabilities Students without Disabilities English Learner Non-English Learner English Learner Students with Disabilities English Learner Students without Disabilities Non-English Learner Students without Disabilities Non-English Learner Students with Disabilities	CV Mean Math VAS CV CV CV CV CV CV CV CV CV	CV Mean ELA VAS CV CV CV CV CV CV CV CV	CV Mean Content VAS CV CV CV CV CV CV CV CV	CV Mean Science VAS CV CV CV CV CV CV CV CV	CV Mean ELP VAS CV CV CV CV CV CV CV CV CV	CV Mean Content w/ELP VAS CV CV CV CV CV CV CV CV CV
Caucasian Male Non-English Learner without Disabilities Grade 3 All Students with Disabilities Students without Disabilities English Learner Non-English Learner English Learner Students with Disabilities English Learner Students with Disabilities Non-English Learner Students without Disabilities Non-English Learner Students with Disabilities Non-English Learner Students with Disabilities Non-English Learner Students without Disabilities	CV Mean Math vAS CV	CV Mean ELA VAS CV CV CV CV CV CV CV CV CV	CV Mean Content VAS CV	CV Mean Science VAS CV	CV Mean ELP VAS CV	CV Mean Content w/ELP VAS CV
Caucasian Male Non-English Learner without Disabilities Grade 3 All Students with Disabilities Students without Disabilities English Learner Non-English Learner English Learner Students with Disabilities English Learner Students with Disabilities English Learner Students without Disabilities Non-English Learner Students with Disabilities Non-English Learner Students without Disabilities Non-English Learner Students without Disabilities Female	CV Mean Math vAs CV	CV Mean ELA VAS CV	CV Mean Content VAS CV	CV Mean Science VAS CV	CV Mean ELP VAS CV	CV Mean Content w/ELP VAS CV
Caucasian Male Non-English Learner without Disabilities Grade 3 All Students with Disabilities Students without Disabilities English Learner Non-English Learner English Learner Students with Disabilities English Learner Students with Disabilities English Learner Students without Disabilities Non-English Learner Students with Disabilities Non-English Learner Students with Disabilities Female Female Female	CV Mean Math vAs CV	CV Mean ELA VAS CV	CV Mean Content VAS CV	CV Mean Science VAS CV	CV Mean ELP VAS CV	CV Mean Content w/ELP VAS CV
Caucasian Male Non-English Learner without Disabilities Grade 3 All Students with Disabilities Students without Disabilities English Learner Non-English Learner English Learner Students with Disabilities English Learner Students with Disabilities English Learner Students without Disabilities Non-English Learner Students with Disabilities Non-English Learner Students without Disabilities Female Students with Disabilities Female Students with Disabilities	CV Mean Math vAs CV	CV Mean ELA VAS CV	CV Mean Content VAS CV	CV Mean Science VAS CV	CV Mean ELP VAS CV	CV Mean Content w/ELP VAS CV
Caucasian Male Non-English Learner without Disabilities Grade 3 All Students with Disabilities Students without Disabilities English Learner Non-English Learner English Learner Students with Disabilities English Learner Students with Disabilities English Learner Students without Disabilities Non-English Learner Students with Disabilities Non-English Learner Students without Disabilities Female Students with Disabilities Female Students with Disabilities Female Students without Disabilities Female English Learner	CV Mean Math vAs CV	CV Mean ELA VAS CV	CV Mean Content VAS CV	CV Mean Science VAS CV	CV Mean ELP VAS CV	CV Mean Content w/ELP VAS CV
Caucasian Male Non-English Learner without Disabilities Grade 3 All Students with Disabilities Students without Disabilities English Learner Non-English Learner English Learner Students with Disabilities English Learner Students with Disabilities English Learner Students without Disabilities Non-English Learner Students with Disabilities Non-English Learner Students without Disabilities Female Students with Disabilities Female Students with Disabilities Female Students without Disabilities Female English Learner Female Non-English Learner	CV Mean Math vAs CV	CV Mean ELA VAS CV	CV Mean Content VAS CV	CV Mean Science VAS CV	CV Mean ELP VAS CV	CV Mean Content w/ELP VAS CV

			20	19-2020		
Female Non-English Learner without Disabilities	cv	cv	cv	cv	cv	cv
Male	cv	CV	cv	cv	cv	cv
Male Students with Disabilities	CV	CV	cv	cv	cv	cv
Male Students without Disabilities	cv	CV	cv	cv	cv	cv
Male English Learner	cv	CV	cv	cv	cv	cv
Male Non-English Learner	CV	CV	cv	cv	cv	cv
Male English Learner with Disabilities	cv	CV	cv	cv	cv	cv
Male English Learner without Disabilities	cv	CV	cv	cv	cv	cv
Male Non-English Learner with Disabilities	CV	CV	CV	CV	CV	CV
Male Non-English Learner without Disabilities	cv	CV	cv	cv	cv	cv
African-American	cv	CV	cv	cv	cv	cv
African-American Students with Disabilities	cv	CV	cv	cv	cv	cv
African-American Students without Disabilities	cv	CV	cv	cv	cv	cv
African-American Non-English Learner	CV	CV	cv	cv	cv	cv
African-American Non-English Learner with Disabilities	CV	CV	cv	cv	cv	cv
African-American Non-English Learner without Disabilities	cv	CV	cv	cv	cv	cv
African-American Female	cv	CV	cv	cv	cv	cv
African-American Female without Disabilities	CV	CV	cv	cv	cv	cv
African-American Female Non-English Learner	cv	CV	cv	cv	cv	cv
African-American Female Non-English Learner without Disabilities	cv	CV	cv	cv	cv	cv
African-American Male	CV	CV	cv	cv	cv	cv
African-American Male with Disabilities	cv	CV	cv	cv	cv	cv
African-American Male without Disabilities	cv	cv	CV	CV	cv	cv
African-American Male Non-English Learner	cv	cv	CV	CV	cv	cv
African-American Male Non-English Learner with Disabilities	cv	CV	cv	cv	cv	cv
African-American Male Non-English Learner without Disabilities	cv	CV	cv	cv	cv	cv
Hispanic	cv	cv	CV	CV	cv	cv
Hispanic Students with Disabilities	cv	cv	CV	CV	cv	cv
Hispanic Students without Disabilities	cv	cv	CV	CV	cv	cv
Hispanic English Learner	CV	CV	CV	CV	CV	cv
Hispanic Non-English Learner	CV	CV	CV	CV	CV	cv
Hispanic English Learner with Disabilities	CV	CV	cv	cv	cv	cv
Hispanic English Learner without Disabilities	CV	CV	CV	CV	CV	cv
Hispanic Non-English Learner with Disabilities	CV	CV	cv	cv	cv	cv
Hispanic Non-English Learner without Disabilities	CV	CV	cv	CV	cv	CV
Hispanic Female	cv	cv	CV	CV	cv	cv
Hispanic Female with Disabilities	cv	CV	CV	CV	cv	cv
Hispanic Female without Disabilities	cv	cv	CV	CV	cv	cv
Hispanic Female English Learner	cv	cv	CV	CV	cv	cv
Hispanic Female Non-English Learner	cv	cv	CV	CV	cv	cv
Hispanic Female English Learner with Disabilities	cv	cv	CV	CV	cv	cv
Hispanic Female English Learner without Disabilities	cv	cv	CV	CV	cv	cv
Hispanic Female Non-English Learner with Disabilities	CV	CV	cv	CV	CV	CV

			2019	9-2020		
Historia Mala	CV	CV			6)/	CV
Hispanic Male	CV	CV	CV	CV	CV	CV
Hispanic Male with Disabilities	CV	CV	CV	CV	CV	CV
Hispanic Male without Disabilities	CV	CV	CV	CV	CV	CV
Hispanic Male English Learner	CV	CV	CV	CV	CV	CV
Hispanic Male Non-English Learner	CV	CV	CV	CV	CV	CV
Hispanic Male English Learner with Disabilities	CV	CV	CV	CV	CV	CV
Hispanic Male English Learner without Disabilities	CV	CV	CV	CV	CV	CV
Hispanic Male Non-English Learner with Disabilities	CV	CV	CV	CV	CV	CV
Hispanic Male Non-English Learner without Disabilities	CV	CV	CV	CV	CV	CV
Caucasian	CV	CV	CV	CV	CV	CV
Caucasian Students with Disabilities	CV	CV	CV	CV	CV	CV
Caucasian Students without Disabilities	CV	CV	CV	CV	CV	CV
Caucasian English Learner	CV	CV	CV	CV	CV	CV
Caucasian Non-English Learner	CV	CV	CV	CV	CV	CV
Caucasian English Learner without Disabilities	CV	CV	CV	CV	CV	CV
Caucasian Non-English Learner with Disabilities	CV	CV	CV	CV	CV	CV
Caucasian Non-English Learner without Disabilities	CV	CV	CV	CV	CV	CV
Caucasian Female	CV	CV	CV	CV	CV	CV
Caucasian Female with Disabilities	CV	CV	CV	CV	CV	CV
Caucasian Female without Disabilities	cv	CV	CV	CV	CV	CV
Caucasian Female English Learner	CV	CV	CV	CV	CV	CV
Caucasian Female Non-English Learner	CV	CV	CV	CV	CV	CV
Caucasian Female English Learner without Disabilities	cv	CV	CV	CV	CV	CV
Caucasian Female Non-English Learner with Disabilities	cv	CV	CV	CV	CV	CV
Caucasian Female Non-English Learner without Disabilities	cv	CV	cv	cv	CV	CV
Caucasian Male	cv	CV	CV	cv	CV	CV
Caucasian Male with Disabilities	cv	CV	cv	CV	CV	CV
Caucasian Male without Disabilities	CV					
		CV	CV	cv	cv	CV
Caucasian Male English Learner	cv	cv	cv	cv	cv	cv
Caucasian Male Non-English Learner	cv	cv cv	cv cv	cv	cv cv	cv cv
Caucasian Male Non-English Learner Caucasian Male English Learner without Disabilities	cv cv	cv cv	cv cv	cv cv	cv cv	cv cv
Caucasian Male Non-English Learner Caucasian Male English Learner without Disabilities Caucasian Male Non-English Learner with Disabilities	cv cv	cv cv cv	cv cv cv	CV CV CV	cv cv cv	cv cv cv
Caucasian Male Non-English Learner Caucasian Male English Learner without Disabilities	cv cv	cv cv	cv cv	cv cv	cv cv	cv cv
Caucasian Male Non-English Learner Caucasian Male English Learner without Disabilities Caucasian Male Non-English Learner with Disabilities	cv cv	cv cv cv	cv cv cv	CV CV CV	cv cv cv	cv cv cv
Caucasian Male Non-English Learner Caucasian Male English Learner without Disabilities Caucasian Male Non-English Learner with Disabilities	CV CV CV CV Mean Math	CV CV CV CV Mean ELA	CV CV CV CV Mean Content	CV CV CV CV Mean Science	CV CV CV CV Mean ELP	CV CV CV CV CV Mean Content
Caucasian Male Non-English Learner Caucasian Male English Learner without Disabilities Caucasian Male Non-English Learner with Disabilities Caucasian Male Non-English Learner without Disabilities	CV CV CV CV Mean Math	CV CV CV CV Mean ELA	CV CV CV CV Mean Content	CV CV CV CV Mean Science	CV CV CV CV Mean ELP	CV CV CV CV CV Mean Content
Caucasian Male Non-English Learner Caucasian Male English Learner without Disabilities Caucasian Male Non-English Learner with Disabilities Caucasian Male Non-English Learner without Disabilities	CV CV CV CV Mean Math VAS	CV CV CV CV CV Mean ELA VAS	CV CV CV CV Mean Content VAS	CV CV CV CV Mean Science VAS	CV CV CV CV CV Wean ELP	CV CV CV CV Mean Content w/ELP VAS
Caucasian Male Non-English Learner Caucasian Male English Learner without Disabilities Caucasian Male Non-English Learner with Disabilities Caucasian Male Non-English Learner without Disabilities Grade 4 All	CV CV CV Mean Math VAS	CV CV CV CV Mean ELA VAS	CV CV CV CV Mean Content VAS	CV CV CV CV Mean Science VAS	CV CV CV CV Mean ELP VAS	CV CV CV CV Mean Content w/ELP VAS
Caucasian Male Non-English Learner Caucasian Male English Learner without Disabilities Caucasian Male Non-English Learner with Disabilities Caucasian Male Non-English Learner without Disabilities Grade 4 All Students with Disabilities	CV CV CV Mean Math VAS CV CV	CV CV CV CV Mean ELA VAS CV CV	CV CV CV CV Mean Content VAS CV	CV CV CV CV Mean Science VAS CV	CV CV CV CV Mean ELP VAS CV	CV CV CV CV Mean Content w/ELP VAS CV
Caucasian Male Non-English Learner Caucasian Male English Learner without Disabilities Caucasian Male Non-English Learner with Disabilities Caucasian Male Non-English Learner without Disabilities Grade 4 All Students with Disabilities Students without Disabilities	CV CV CV Mean Math VAS CV CV	CV CV CV CV Mean ELA VAS CV CV	CV CV CV CV Mean Content VAS CV CV	CV CV CV CV Mean Science VAS CV CV	CV CV CV Mean ELP VAS CV CV	CV CV CV CV Mean Content w/ELP VAS CV CV
Caucasian Male Non-English Learner Caucasian Male English Learner without Disabilities Caucasian Male Non-English Learner with Disabilities Caucasian Male Non-English Learner without Disabilities Grade 4 All Students with Disabilities Students without Disabilities English Learner	CV CV CV Mean Math VAS CV CV CV	CV CV CV Mean ELA VAS CV CV CV	CV CV CV CV Mean Content VAS CV CV CV	CV CV CV CV Mean Science VAS CV CV	CV CV CV Mean ELP VAS CV CV	CV CV CV Mean Content w/ELP VAS CV CV

				019-2020			
Non-English Learner Students with Disabilities	cv	cv	cv	cv	cv	cv	
Non-English Learner Students without Disabilities	cv	cv	cv	cv	cv	cv	
Female	cv	cv	cv	cv	cv	cv	
Female Students with Disabilities	cv	cv	cv	cv	cv	cv	
Female Students without Disabilities	cv	cv	cv	cv	cv	cv	
Female English Learner	cv	cv	cv	cv	cv	cv	
Female Non-English Learner	cv	cv	cv	cv	cv	cv	
Female English Learner with Disabilities	CV	cv	cv	CV	cv	cv	
Female English Learner without Disabilities	CV	CV	cv	CV	cv	cv	
Female Non-English Learner with Disabilities	CV	cv	cv	CV	cv	cv	
Female Non-English Learner without Disabilities	CV	CV	cv	CV	cv	cv	
Male	cv	cv	cv	cv	cv	cv	
Male Students with Disabilities	cv	cv	cv	cv	cv	cv	
Male Students without Disabilities	CV	CV	cv	CV	cv	cv	
Male English Learner	CV	CV	cv	CV	cv	cv	
Male Non-English Learner	CV	CV	cv	CV	cv	cv	
Male English Learner with Disabilities	cv	cv	cv	CV	cv	cv	
Male English Learner without Disabilities	CV	cv	cv	CV	cv	cv	
Male Non-English Learner with Disabilities	CV	CV	cv	CV	cv	cv	
Male Non-English Learner without Disabilities	CV	cv	cv	CV	CV	cv	
African-American	cv	CV	cv	cv	CV	cv	
African-American Students with Disabilities	cv	cv	cv	cv	cv	cv	
African-American Students without Disabilities	CV	cv	cv	cv	CV	cv	
African-American Non-English Learner	CV	cv	cv	cv	CV	cv	
African-American Non-English Learner with Disabilities	CV	cv	cv	CV	CV	cv	
African-American Non-English Learner without Disabilities	CV	cv	cv	cv	CV	cv	
African-American Female	CV	cv	cv	cv	CV	cv	
African-American Female without Disabilities	cv	cv	cv	cv	CV	cv	
African-American Female Non-English Learner	CV	cv	cv	CV	CV	cv	
African-American Female Non-English Learner without Disabilities	CV	cv	cv	CV	CV	cv	
African-American Male	cv	cv	cv	CV	cv	cv	
African-American Male with Disabilities	CV	CV	cv	cv	CV	cv	
African-American Male without Disabilities	CV	cv	cv	cv	CV	cv	
African-American Male Non-English Learner	CV	cv	cv	cv	CV	cv	
African-American Male Non-English Learner with Disabilities	cv	CV	cv	CV	CV	cv	
African-American Male Non-English Learner without Disabilities	cv	CV	cv	CV	CV	cv	
Hispanic	cv	cv	cv	CV	cv	cv	
Hispanic Students with Disabilities	cv	CV	cv	CV	CV	cv	
Hispanic Students without Disabilities	cv	CV	cv	CV	CV	cv	
Hispanic English Learner	cv	CV	cv	CV	CV	cv	
Hispanic Non-English Learner	cv	cv	cv	CV	cv	cv	
Hispanic English Learner with Disabilities	cv	cv	cv	CV	cv	cv	
Hispanic English Learner without Disabilities	cv	cv	cv	CV	cv	cv	
Hispanic Non-English Learner with Disabilities	CV	cv	cv	cv	CV	cv	

				2019-2020		
					_	
Hispanic Non-English Learner without Disabilities	CV	CV	CV	cv	CV	CV
Hispanic Female	CV	CV	CV	CV	CV	CV
Hispanic Female with Disabilities	CV	CV	CV	CV	CV	cv
Hispanic Female without Disabilities	CV	CV	CV	CV	CV	cv
Hispanic Female English Learner	CV	CV	CV	CV	CV	cv
Hispanic Female Non-English Learner	CV	CV	CV	CV	CV	cv
Hispanic Female English Learner with Disabilities	CV	CV	CV	CV	CV	cv
Hispanic Female English Learner without Disabilities	CV	CV	CV	CV	CV	cv
Hispanic Female Non-English Learner with Disabilities	CV	CV	CV	CV	CV	cv
Hispanic Female Non-English Learner without Disabilities	CV	CV	CV	cv	cv	cv
Hispanic Male	CV	CV	CV	cv	cv	cv
Hispanic Male with Disabilities	CV	CV	CV	CV	CV	cv
Hispanic Male without Disabilities	CV	CV	CV	CV	CV	cv
Hispanic Male English Learner	cv	cv	cv	cv	cv	cv
Hispanic Male Non-English Learner	cv	cv	cv	cv	cv	cv
Hispanic Male English Learner with Disabilities	CV	CV	CV	cv	cv	cv
Hispanic Male English Learner without Disabilities	CV	cv	CV	cv	cv	cv
Hispanic Male Non-English Learner with Disabilities	cv	cv	cv	cv	cv	cv
Hispanic Male Non-English Learner without Disabilities	cv	cv	cv	cv	cv	cv
Caucasian	CV	cv	CV	cv	cv	cv
Caucasian Students with Disabilities	cv	cv	cv	cv	cv	cv
Caucasian Students without Disabilities	cv	cv	cv	cv	cv	cv
Caucasian English Learner	cv	cv	cv	cv	cv	cv
Caucasian Non-English Learner	cv	cv	cv	cv	cv	cv
Caucasian English Learner without Disabilities	cv	cv	cv	cv	cv	cv
Caucasian Non-English Learner with Disabilities	cv	cv	cv	cv	cv	cv
Caucasian Non-English Learner without Disabilities	cv	cv	cv	cv	cv	cv
Caucasian Female	cv	cv	cv	cv	cv	cv
Caucasian Female with Disabilities	CV	CV	CV	cv	cv	cv
Caucasian Female without Disabilities	CV	CV	CV	cv	cv	cv
Caucasian Female English Learner	CV	CV	CV	cv	cv	cv
Caucasian Female Non-English Learner	CV	CV	CV	cv	cv	cv
Caucasian Female English Learner without Disabilities	CV	cv	CV	CV	CV	CV
Caucasian Female Non-English Learner with Disabilities	CV	CV	cv	CV	CV	CV
Caucasian Female Non-English Learner without Disabilities	CV	CV	CV	CV	CV	CV
Caucasian Male	CV	CV	cv	CV	CV	CV
Caucasian Male with Disabilities	CV	CV	CV	cv	cv	CV
Caucasian Male with Disabilities Caucasian Male without Disabilities	cv	cv	cv	cv	cv	CV
Caucasian Male English Learner	cv	cv	cv	cv	cv	CV
Caucasian Male Non-English Learner	cv	CV	CV	cv	cv	CV
Caucasian Male English Learner without Disabilities	cv	CV	cv	cv	cv	CV
Caucasian Male Non-English Learner with Disabilities	CV	CV	CV	CV	CV	CV
-	CV	CV	CV	CV	CV	CV
Caucasian Male Non-English Learner without Disabilities	CV	CV	CV	CV	CV	CV

		2019-2020					
	Mean Math VAS	Mean ELA VAS	Mean Content VAS	Mean Science VAS	Mean ELP VAS	Mean Content w/ELP VAS	
Grade 5							
All	cv	CV	cv	cv	CV	cv	
Students with Disabilities	cv	CV	cv	CV	CV	CV	
Students without Disabilities	cv	cv	CV	cv	cv	CV	
English Learner	cv	cv	CV	cv	cv	CV	
Non-English Learner	cv	CV	CV	cv	CV	CV	
English Learner Students with Disabilities	cv	CV	CV	CV	CV	CV	
English Learner Students without Disabilities	cv	cv	CV	cv	cv	CV	
Non-English Learner Students with Disabilities	cv	CV	CV	CV	CV	CV	
Non-English Learner Students without Disabilities	cv	cv	CV	cv	cv	CV	
Female	cv	CV	cv	CV	CV	CV	
Female Students with Disabilities	cv	CV	cv	CV	CV	CV	
Female Students without Disabilities	cv	CV	CV	CV	CV	CV	
Female English Learner	cv	CV	cv	CV	CV	CV	
Female Non-English Learner	cv	cv	CV	cv	cv	cv	
Female English Learner with Disabilities	cv	cv	CV	cv	cv	CV	
Female English Learner without Disabilities	cv	cv	CV	cv	cv	CV	
Female Non-English Learner with Disabilities	cv	cv	CV	cv	cv	CV	
Female Non-English Learner without Disabilities	cv	cv	CV	cv	cv	CV	
Male	cv	cv	CV	cv	cv	cv	
Male Students with Disabilities	cv	CV	cv	CV	CV	CV	
Male Students without Disabilities	cv	CV	cv	CV	CV	CV	
Male English Learner	cv	CV	cv	CV	CV	CV	
Male Non-English Learner	cv	CV	cv	CV	CV	CV	
Male English Learner with Disabilities	cv	CV	cv	CV	CV	CV	
Male English Learner without Disabilities	cv	CV	CV	CV	CV	CV	
Male Non-English Learner with Disabilities	cv	CV	cv	CV	CV	CV	
Male Non-English Learner without Disabilities	cv	CV	cv	CV	CV	CV	
African-American	cv	CV	CV	CV	CV	CV	
African-American Students with Disabilities	cv	CV	CV	CV	CV	CV	
African-American Students without Disabilities	cv	cv	CV	CV	cv	cv	
African-American Non-English Learner	cv	CV	cv	CV	CV	cv	
African-American Non-English Learner with Disabilities	cv	cv	CV	CV	cv	cv	
African-American Non-English Learner without Disabilities	cv	cv	cv	CV	cv	cv	
African-American Female	cv	cv	cv	cv	cv	cv	
African-American Female without Disabilities	cv	CV	cv	CV	CV	cv	
African-American Female Non-English Learner	cv	CV	cv	CV	CV	cv	
African-American Female Non-English Learner without Disabilities	cv	cv	cv	cv	cv	cv	
African-American Male	cv	cv	cv	cv	cv	cv	
African-American Male with Disabilities	cv	cv	cv	cv	cv	cv	
African-American Male without Disabilities	cv	cv	CV	cv	cv	cv	

				2019-2020		
African-American Male Non-English Learner	cv	cv	cv	cv	cv	CV
African-American Male Non-English Learner with Disabilities	CV	CV	CV	CV	CV	cv
African-American Male Non-English Learner without Disabilities	CV	CV	CV	CV	cv	cv
Hispanic	CV	cv	cv	cv	cv	cv
Hispanic Students with Disabilities	CV	CV	cv	CV	cv	cv
Hispanic Students without Disabilities	CV	CV	CV	CV	CV	cv
Hispanic English Learner	CV	CV	CV	CV	cv	cv
Hispanic Non-English Learner	CV	CV	cv	CV	cv	cv
Hispanic English Learner with Disabilities	CV	cv	cv	CV	cv	cv
Hispanic English Learner without Disabilities	CV	CV	cv	CV	cv	cv
Hispanic Non-English Learner with Disabilities	CV	cv	cv	CV	cv	cv
Hispanic Non-English Learner without Disabilities	CV	cv	cv	CV	cv	cv
Hispanic Female	CV	CV	cv	CV	cv	cv
Hispanic Female with Disabilities	CV	CV	cv	CV	cv	cv
Hispanic Female without Disabilities	CV	CV	cv	CV	cv	cv
Hispanic Female English Learner	CV	CV	cv	CV	cv	cv
Hispanic Female Non-English Learner	CV	CV	cv	cv	cv	cv
Hispanic Female English Learner with Disabilities	CV	CV	CV	CV	CV	CV
Hispanic Female English Learner without Disabilities	CV	CV	CV	CV	CV	CV
Hispanic Female Non-English Learner with Disabilities	CV	CV	CV	CV	CV	CV
Hispanic Female Non-English Learner without Disabilities	CV	cv	cv	CV	cv	cv
Hispanic Male	CV	CV	CV	CV	CV	CV
Hispanic Male with Disabilities	CV	CV	cv	CV	cv	cv
Hispanic Male without Disabilities	CV	CV	cv	CV	cv	cv
Hispanic Male English Learner	CV	cv	cv	CV	cv	cv
Hispanic Male Non-English Learner	CV	CV	cv	CV	cv	cv
Hispanic Male English Learner with Disabilities	CV	CV	cv	CV	cv	cv
Hispanic Male English Learner without Disabilities	CV	CV	cv	CV	cv	cv
Hispanic Male Non-English Learner with Disabilities	CV	CV	CV	CV	cv	cv
Hispanic Male Non-English Learner without Disabilities	CV	cv	cv	CV	cv	cv
Caucasian	CV	cv	cv	CV	cv	cv
Caucasian Students with Disabilities	cv	cv	cv	CV	CV	cv
Caucasian Students without Disabilities	cv	cv	cv	cv	cv	cv
Caucasian English Learner	cv	cv	cv	cv	cv	CV
Caucasian Non-English Learner	cv	cv	cv	cv	cv	CV
Caucasian English Learner without Disabilities	cv	cv	cv	cv	cv	CV
Caucasian Non-English Learner with Disabilities	CV	cv	cv	CV	cv	cv
Caucasian Non-English Learner without Disabilities	cv	CV	CV	CV	CV	CV
Caucasian Female	cv	CV	CV	CV	CV	CV
Caucasian Female with Disabilities	CV	cv	cv	cv	cv	cv
Caucasian Female without Disabilities	CV	CV	cv	CV	cv	cv
Caucasian Female English Learner	cv	cv	cv	cv	cv	cv
Caucasian Female Non-English Learner	cv	CV	CV	CV	CV	CV
Caucasian Female English Learner without Disabilities	cv	cv	CV	CV	CV	CV

			201	9-2020		
Caucasian Female Non-English Learner with Disabilities	cv	cv	cv	cv	cv	cv
Caucasian Female Non-English Learner without Disabilities	CV	cv	cv	CV	CV	cv
Caucasian Male	CV	cv	cv	CV	CV	cv
Caucasian Male with Disabilities	CV	cv	cv	CV	CV	cv
Caucasian Male without Disabilities	CV	cv	cv	CV	CV	cv
Caucasian Male English Learner	CV	cv	cv	CV	CV	cv
Caucasian Male Non-English Learner	CV	cv	cv	CV	CV	cv
Caucasian Male English Learner without Disabilities	CV	cv	cv	CV	CV	cv
Caucasian Male Non-English Learner with Disabilities	CV	cv	CV	CV	cv	cv
Caucasian Male Non-English Learner without Disabilities	CV	cv	cv	CV	CV	cv
	Mean Math VAS	Mean ELA VAS	Mean Content VAS	Mean Science VAS	Mean ELP VAS	Mean Content w/ELP VAS
All Grades						
All	CV	CV	CV	cv	cv	CV
Students with Disabilities	CV	CV	CV	CV	CV	CV
Students without Disabilities	CV	CV	CV	CV	CV	CV
English Learner	CV	CV	CV	CV	CV	CV
Non-English Learner	CV	CV	CV	CV	CV	CV
English Learner Students with Disabilities	CV	CV	CV	CV	CV	CV
English Learner Students without Disabilities	CV	CV	CV	CV	CV	CV
Non-English Learner Students with Disabilities	CV	CV	CV	CV	CV	CV
Non-English Learner Students without Disabilities	CV	CV	CV	CV	CV	CV
Female	CV	CV	CV	CV	CV	CV
Female Students with Disabilities	CV	cv	cv	CV	CV	cv
Female Students without Disabilities	CV	CV	CV	CV	CV	CV
Female English Learner	CV	CV	CV	CV	CV	CV
Female Non-English Learner	CV	CV	CV	CV	CV	cv
Female English Learner with Disabilities	CV	cv	cv	CV	CV	cv
Female English Learner without Disabilities	CV	CV	CV	CV	CV	CV
Female Non-English Learner with Disabilities	CV	CV	CV	CV	CV	cv
Female Non-English Learner without Disabilities	CV	CV	CV	CV	CV	cv
Male	CV	cv	cv	CV	CV	cv
Male Students with Disabilities	CV	CV	CV	CV	CV	CV
Male Students without Disabilities	CV	CV	CV	CV	CV	cv
Male English Learner	CV	CV	CV	CV	CV	CV
Male Non-English Learner	CV	cv	cv	CV	CV	CV
Male English Learner with Disabilities	CV	cv	CV	cv	CV	cv
Male English Learner without Disabilities	CV	cv	CV	cv	CV	cv
Male Non-English Learner with Disabilities	CV	CV	CV	CV	CV	CV
Male Non-English Learner without Disabilities	CV	cv	CV	cv	CV	cv
African-American	CV	cv	CV	cv	CV	cv
African-American Students with Disabilities	CV	cv	cv	CV	CV	CV
African-American Students without Disabilities	CV	CV	CV	CV	CV	CV

				2019-2020		
African-American Non-English Learner	cv	cv	cv	cv	cv	cv
African-American Non-English Learner with Disabilities	cv	cv	cv	cv	cv	cv
African-American Non-English Learner without Disabilities	cv	cv	cv	cv	cv	cv
African-American Female	cv	cv	cv	cv	cv	cv
African-American Female without Disabilities	cv	cv	cv	cv	cv	cv
African-American Female Non-English Learner	cv	cv	cv	cv	cv	cv
African-American Female Non-English Learner without Disabilities	cv	cv	cv	cv	cv	cv
African-American Male	cv	cv	cv	cv	cv	cv
African-American Male with Disabilities	cv	cv	cv	cv	cv	cv
African-American Male without Disabilities	cv	cv	cv	cv	cv	cv
African-American Male Non-English Learner	cv	cv	cv	cv	cv	cv
African-American Male Non-English Learner with Disabilities	cv	CV	CV	CV	CV	cv
African-American Male Non-English Learner without Disabilities	cv	CV	CV	CV	CV	cv
Hispanic	cv	cv	cv	cv	cv	cv
Hispanic Students with Disabilities	cv	cv	cv	cv	cv	cv
Hispanic Students without Disabilities	cv	cv	cv	cv	cv	cv
Hispanic English Learner	cv	cv	cv	cv	cv	cv
Hispanic Non-English Learner	cv	cv	cv	cv	cv	cv
Hispanic English Learner with Disabilities	cv	cv	cv	cv	cv	cv
Hispanic English Learner without Disabilities	cv	cv	cv	cv	cv	cv
Hispanic Non-English Learner with Disabilities	cv	cv	cv	cv	cv	cv
Hispanic Non-English Learner without Disabilities	cv	cv	cv	cv	cv	cv
Hispanic Female	cv	cv	cv	cv	cv	cv
Hispanic Female with Disabilities	cv	cv	cv	cv	cv	cv
Hispanic Female without Disabilities	cv	cv	cv	cv	cv	cv
Hispanic Female English Learner	cv	CV	CV	CV	CV	cv
Hispanic Female Non-English Learner	cv	CV	CV	CV	CV	cv
Hispanic Female English Learner with Disabilities	cv	cv	cv	cv	cv	cv
Hispanic Female English Learner without Disabilities	cv	CV	CV	CV	CV	cv
Hispanic Female Non-English Learner with Disabilities	cv	cv	cv	cv	cv	cv
Hispanic Female Non-English Learner without Disabilities	cv	cv	cv	cv	cv	CV
Hispanic Male	cv	cv	cv	cv	cv	CV
Hispanic Male with Disabilities	cv	cv	cv	cv	cv	cv
Hispanic Male without Disabilities	cv	cv	cv	cv	cv	CV
Hispanic Male English Learner	cv	cv	cv	cv	cv	CV
Hispanic Male Non-English Learner	cv	cv	cv	cv	cv	cv
Hispanic Male English Learner with Disabilities	cv	cv	cv	cv	cv	cv
Hispanic Male English Learner without Disabilities	cv	cv	cv	cv	cv	cv
Hispanic Male Non-English Learner with Disabilities	cv	cv	cv	cv	cv	cv
Hispanic Male Non-English Learner without Disabilities	cv	cv	cv	cv	cv	cv
Caucasian	cv	cv	cv	cv	cv	cv
Caucasian Students with Disabilities	cv	cv	cv	cv	cv	cv
Caucasian Students without Disabilities	cv	cv	cv	cv	cv	cv
Caucasian English Learner	cv	cv	cv	cv	cv	cv



				2019-2020		
Caucasian Non-English Learner	cv	CV	cv	cv	cv	cv
Caucasian English Learner without Disabilities	CV	cv	cv	cv	cv	cv
Caucasian Non-English Learner with Disabilities	CV	CV	cv	CV	cv	cv
Caucasian Non-English Learner without Disabilities	CV	CV	CV	CV	CV	CV
Caucasian Female	CV	CV	cv	CV	CV	CV
Caucasian Female with Disabilities	CV	cv	cv	cv	cv	cv
Caucasian Female without Disabilities	CV	cv	cv	cv	cv	cv
Caucasian Female English Learner	CV	CV	cv	CV	cv	cv
Caucasian Female Non-English Learner	CV	CV	cv	CV	CV	CV
Caucasian Female English Learner without Disabilities	CV	cv	cv	cv	cv	cv
Caucasian Female Non-English Learner with Disabilities	CV	cv	cv	cv	cv	cv
Caucasian Female Non-English Learner without Disabilities	CV	CV	CV	CV	CV	CV
Caucasian Male	CV	CV	cv	CV	cv	cv
Caucasian Male with Disabilities	CV	cv	cv	cv	cv	cv
Caucasian Male without Disabilities	CV	cv	cv	cv	cv	cv
Caucasian Male English Learner	CV	CV	cv	CV	cv	cv
Caucasian Male Non-English Learner	cv	CV	cv	cv	cv	cv
Caucasian Male English Learner without Disabilities	cv	CV	cv	cv	cv	cv
Caucasian Male Non-English Learner with Disabilities	cv	CV	cv	cv	CV	cv
Caucasian Male Non-English Learner without Disabilities	cv	CV	cv	cv	cv	cv

