
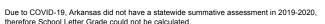




### **Northridge Middle School**

School Report Card 2019-2020 120 Northridge Dr | Van Buren, AR 72956 479-471-6000









# The Purpose of the Report Card

The Report Card is a comprehensive report of state and federal accountability and additional reporting requirements. The Report Card is comprised of the School Report Card (state and federal reporting), ESSA School Index (federal accountability), Discipline Act 1015 of 2017 (state reporting), and Waivers. All stakeholders have access to aggregate data, data disaggregated by subgroups and grade levels (where applicable), and comparisons of schools, district, and state. The ESSA law in Section 1111(h)(1)(C)(i) requires states to report, "A clear and concise description of the State's accountability system. The State Accountability System empowers the State and public school districts to assess the effectiveness of student-focused education using multiple factors, measures, and indicators of student achievement and school quality, rather than relying solely on an annual statewide assessment. Stakeholders are encouraged to examine the Report Card and engage in communication with local schools and district.

### Overview of the State's accountability system under Title I

Arkansas' ESSA plan was approved January 18, 2018. In this plan, Arkansas utilizes a summative (one final score) accountability system based on the following indicators: weighted achievement, value-added growth and English learner progress toward English language proficiency, cohort graduation rates, and school quality and student success. Arkansas's system is known as the ESSA School Index. As per stakeholder request, the indicators are weighted as noted in https://dese.ade.arkansas.gov/Files/20201126143234\_What\_is\_the\_ESSA\_School\_Index.pdf (https://dese.ade.arkansas.gov/Files/20201126143234\_What is the ESSA School Index.pdf) The full ESSA School Index report for each school is located in Report Card - ESSA School Index.

#### Reporting the N-Size and Subgroup Membership

The ESSA law in Section 1111(h)(1)(C)(i)(l); seeks to determine how many students must be in a group for the data to be used for accountability. Arkansas uses an n size of 15 students to identify student subgroups. This means a school must have a minimum of 15 students in a subgroup to be held accountable for that subgroup. Arkansas reports on six subgroups of students including Black/African American, Hispanic/Latino, White, English Learners, Low-Income, and Special Education as required under federal requirements of Every Student Succeeds Act (ESSA). Arkansas will also report on additional subgroups of students including Gifted and Talented, Military Dependents, Foster, Homeless, and former English Learners in the School Report Card. The ESSA School Index identifies scores for each of the six subgroups of students are available under the School Rating tab (Accountability at-a-Glance Report) and on the ESSA School Index Report under the Reports tab.

Arkansas is committed to student privacy therefore n size of 10 is used for reporting. "N<10" is shown instead of a value if there are fewer than ten students in a subgroup. "RV" is Restricted Value. "RV" is used instead of a value so that information identifiable for individual students will not

# How does the state differentiate to support public schools?

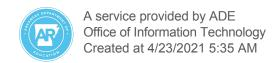
Arkansas is committed to supporting local education agencies to ensure all students are college, career and community ready. Arkansas's approved ESSA plan explains that in addition to supporting all districts and schools, the state will also differentiate support to schools in need of comprehensive support and improvement and schools in need of targeted support and improvement.

# Arkansas offers support to schools that are in need of support for consistently underperforming subgroups.

The ESSA law in Section 1111 (h)(1)(C)(i)(IV)(cc) requires states to define consistently underperforming subgroup, as any subgroup, pursuant to ESEA Section 1111(C)(3), in any school that scores at or below the bottom one percent in each of the three prior years. Effective 2018-2019 and annually thereafter, Arkansas will identify schools with one or more subgroups that meet the above definition of consistently underperforming for Targeted Support and Improvement. In addition, ADE provides a statistical report annually that is posted on the Informational Documents webpage under the column Business Rules and Statistics on the ADE website at https://dese.ade.arkansas.gov/Offices/public-school-accountability/every-student-succeeds-act-essa/-informational-documents (https://dese.ade.arkansas.gov/Offices/public-school-accountability/every-student-succeeds-act-essa/-informational-documents).

### Arkansas Identifies schools in need of comprehensive support and improvement (CSI).

The ESSA law in Section 1111 (h)(1)(C)(i)(IV)(dd) requires states to identify schools for comprehensive support and Improvement (CSI). (1) All schools will be assigned to one of three grade spans based on each school's grade configuration. (2) Schools receiving Title I, Part A funds will be ranked by ESSA School Index score within their respective grade span will be identified as in need of comprehensive support and improvement. (4) Arkansas will identify schools in need of comprehensive support and improvement in 2018-2019 and every three years thereafter.





# Arkansas Identified schools can exit from comprehensive support and improvement.

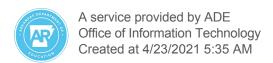
Section 1111 (h)(1)(C)(i)(VI) of the ESSA Law examines how identified schools can exit from comprehensive support and improvement to demonstrate continued progress by exhibiting an upward trend on the ESSA School Index for two or more years and meet or exceed the ESSA School Index score that initially led to identification (the 5% cut score). High schools will be exited from comprehensive support and improvement services after three years if the schools' four-year Adjusted Cohort Graduation Rate is greater than 66.667 percent.

# Arkansas schools that have been identified as additional targeted support schools can exit.

Beginning in 2018-2019 (and every three years thereafter), schools will be identified in need of additional targeted support. Arkansas's exit criteria requires the school to demonstrate continued progress by exhibiting an upward trend on the ESSA School Index for two or more years for each identified subgroup of students and meet or exceed the ESSA School Index score that initially led to identification (the 5% cut score).



MODULE: Ac	nievement																			
				2017-201						2018-201							2019-202			
	% Tested 2019-2020	In Need of Support	Close	Ready	Exceeding	Ready or Exceeding	In Need of Support	Close	Ready	Exceeding	Ready or Exceeding	District Avg Ready or Exceeding	State Avg Ready or Exceeding	In Need of Support	Close	Ready	Exceeding	Ready or Exceeding	District Avg Ready or Exceeding	State Avg Ready or Exceeding
All Grades All	l Students	Reading																		
All Students Percentage of Students	cv						23.89	24.55	29.16	22.41	51.57		41.27	cv	CV	CV	cv	cv		cv
6th Grade Eng	glish Lang	uage Arts (I	ELA)																	
All Students Percentage of Students	cv	20.42	26.18	27.23	26.18	53.40	29.95	17.97	25.35	26.73	52.07	43.26	46.13	cv	cv	cv	cv	cv		cv
All Students Nur Students	mber of	39	50	52	50	102	65	39	55	58	113			cv	cv	CV	CV	cv		
African American	cv	N<10	N<10	N<10	N<10	N<10	N<10	N<10	N<10	N<10	N<10	16.67	24.73	cv	cv	CV	CV	CV		cv
Hispanic	cv	RV	RV	22.73	18.18	40.91	RV	RV	37.04	14.81	51.85	40.00	39.28	cv	cv	CV	CV	CV		cv
Caucasian	cv	19.58	25.87	26.57	27.97	54.55	28.65	18.13	24.56	28.65	53.22	45.57	54.69	CV	CV	CV	CV	CV		cv
Economically Disadvantaged	cv	24.07	30.56	25.93	19.44	45.37	39.25	14.95	23.36	22.43	45.79	36.93	36.16	cv	cv	CV	CV	CV		cv
Non- Economically Disadvantaged	CV	15.66	20.48	28.92	34.94	63.86	20.91	20.91	27.27	30.91	58.18	53.76	65.70	cv	cv	CV	cv	cv		cv
Students with Disabilities	cv	59.26	RV	RV	18.52	25.93	RV	RV	18.75	<5%	21.88	11.69	11.37	cv	CV	CV	CV	CV		cv
Students without Disabilities	cv	14.02	28.05	30.49	27.44	57.93	22.70	20.00	26.49	30.81	57.30	49.61	51.59	cv	cv	cv	cv	cv		CV
Students with the assessment: Nu	-	-	e disabilities	who take ar	n alternate	RV (RV %)							RV (RV %)							CV (CV %)
Current English Learners (EL)	cv	N<10	N<10	N<10	N<10	N<10	RV	RV	36.36	9.09	45.45	27.54	33.99	cv	cv	cv	cv	cv		cv
Non-English Learners (includes Former EL Monitored 1-4 years)	cv	19.13	26.78	26.78	27.32	54.10	29.74	17.44	24.10	28.72	52.82	46.04	47.68	cv	cv	CV	cv	CV		cv
Former English Learner (Monitored 1-4 years)	cv						N<10	N<10	N<10	N<10	N<10	80.00	64.19	cv	cv	cv	CV	CV		cv
Recently Arrived Indicators: Number	-		Excluded fr	om Accounta	ability	RV (RV %)							RV (RV %)							( %)
Homeless	cv						N<10	N<10	N<10	N<10	N<10	22.22	30.30	cv	cv	CV	cv	CV		cv
Children in Foster Care	cv	N<10	N<10	N<10	N<10	N<10	N<10	N<10	N<10	N<10	N<10	0.00	22.99	cv	CV	cv	cv	cv		cv





				2017-201	18					2018-201	9						2019-202	)		
	% Tested 2019-2020	In Need of Support	Close	Ready	Exceeding	Ready or Exceeding	In Need of Support	Close	Ready	Exceeding	Ready or Exceeding	District Avg Ready or Exceeding	State Avg Ready or Exceeding	In Need of Support	Close	Ready	Exceeding	Ready or Exceeding	District Avg Ready or Exceeding	State Avg Ready or Exceeding
Children with Parent that is Military Connected	cv	N<10	N<10	N<10	N<10	N<10						0.00		cv	cv	cv	cv	cv		cv
Gifted and Talented	cv	RV	RV	25.00	70.83	>95%	RV	RV	<5%	86.36	90.91	95.35	91.31	cv	cv	cv	cv	cv		cv
Female Students	cv	16.49	27.84	23.71	31.96	55.67	19.57	20.65	22.83	36.96	59.78	51.74	52.40	cv	cv	CV	CV	CV		CV
Male Students	CV	24.47	24.47	30.85	20.21	51.06	37.60	16.00	27.20	19.20	46.40	36.68	40.14	cv	cv	CV	CV	CV		cv
Migrant	CV	N<10	N<10	N<10	N<10	N<10	N<10	N<10	N<10	N<10	N<10	0.00	23.05	cv	cv	CV	CV	CV		cv



MODULE: Ac	hievement							<u> </u>												
										2018-201							2019-202	0		
	% Tested 2019-2020	In Need of Support	Close	Ready	Exceeding	Ready or Exceeding	In Need of Support	Close	Ready	Exceeding	Ready or Exceeding	District Avg Ready or Exceeding	State Avg Ready or Exceeding	In Need of Support	Close	Ready	Exceeding	Ready or Exceeding	District Avg Ready or Exceeding	State Avg Ready or Exceeding
6th Grade Ma																				
All Students Percentage of Students	CV	5.24	32.46	37.17	25.13	62.30	11.06	27.65	38.71	22.58	61.29	57.17	53.22	cv	cv	CV	cv	cv		CV
All Students Nur Students	mber of	10	62	71	48	119	24	60	84	49	133			cv	cv	CV	CV	cv		
African American	cv	N<10	N<10	N<10	N<10	N<10	N<10	N<10	N<10	N<10	N<10	41.67	27.74	cv	cv	cv	cv	cv		CV
Hispanic	CV	RV	RV	31.82	27.27	59.09	RV	RV	48.15	22.22	70.37	55.56	49.31	CV	CV	CV	CV	CV		CV
Caucasian	cv	RV	31.47	41.26	RV	62.24	11.70	29.24	36.84	22.22	59.06	56.88	62.23	CV	CV	CV	CV	CV		CV
Economically Disadvantaged	cv	RV	37.96	32.41	RV	54.63	14.02	28.04	42.06	15.89	57.94	52.61	43.79	CV	cv	CV	CV	CV		CV
Non- Economically Disadvantaged	CV	RV	RV	43.37	28.92	72.29	RV	RV	35.45	29.09	64.55	64.74	71.73	CV	cv	CV	cv	CV		CV
Students with Disabilities	cv	RV	48.15	RV	18.52	29.63	43.75	43.75	RV	RV	12.50	14.29	15.01	cv	cv	CV	cv	cv		cv
Students without Disabilities	CV	RV	29.88	41.46	RV	67.68	5.41	24.86	44.32	25.41	69.73	65.80	59.24	cv	cv	cv	cv	cv		CV
Students with th assessment: Nu	•	•	e disabilities	who take ar	n alternate	RV (RV %)							RV (RV %)							CV (CV %)
Current English Learners (EL)	cv	N<10	N<10	N<10	N<10	N<10	RV	RV	40.91	31.82	72.73	50.72	46.69	CV	cv	CV	cv	cv		cv
Non-English Learners (includes Former EL Monitored 1-4 years)	cv	5.46	31.69	37.70	25.14	62.84	11.79	28.21	38.46	21.54	60.00	58.31	54.05	cv	cv	CV	CV	cv		cv
Former English Learner (Monitored 1-4 years)	cv						N<10	N<10	N<10	N<10	N<10	80.00	72.24	cv	CV	cv	CV	cv		cv
Recently Arrived Indicators: Numl	-		Excluded fr	om Account	ability	RV (RV %)							RV (RV %)							( %)
Homeless	cv						N<10	N<10	N<10	N<10	N<10	22.22	36.86	cv	cv	cv	cv	cv		cv
Children in Foster Care	cv	N<10	N<10	N<10	N<10	N<10	N<10	N<10	N<10	N<10	N<10	50.00	32.57	cv	cv	CV	CV	cv		CV
Children with Parent that is Military Connected	cv	N<10	N<10	N<10	N<10	N<10						100.00		cv	cv	cv	cv	cv		cv



				2017-201	18					2018-201	9						2019-202	0		
	% Tested 2019-2020	In Need of Support	Close	Ready	Exceeding	Ready or Exceeding	In Need of Support	Close	Ready	Exceeding	Ready or Exceeding	District Avg Ready or Exceeding	State Avg Ready or Exceeding	In Need of Support	Close	Ready	Exceeding	Ready or Exceeding	District Avg Ready or Exceeding	State Avg Ready or Exceeding
Gifted and Talented	cv	RV	RV	25.00	70.83	>95%	RV	RV	13.64	81.82	>95%	97.67	91.43	cv	cv	cv	cv	cv		cv
Female Students	cv	RV	32.99	45.36	RV	64.95	RV	29.35	40.22	RV	60.87	58.21	55.38	cv	cv	cv	cv	cv		CV
Male Students	cv	RV	31.91	RV	30.85	59.57	12.00	26.40	37.60	24.00	61.60	56.37	51.16	cv	CV	cv	cv	cv		cv
Migrant	CV	N<10	N<10	N<10	N<10	N<10	N<10	N<10	N<10	N<10	N<10	30.00	38.76	CV	cv	CV	CV	CV		CV



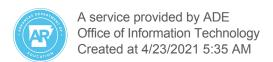
MODULE: Ac	hievement																			
				2017-201						2018-201							2019-202			
	% Tested 2019-2020	In Need of Support	Close	Ready	Exceeding	Ready or Exceeding	In Need of Support	Close	Ready	Exceeding	Ready or Exceeding	District Avg Ready or Exceeding	State Avg Ready or Exceeding	In Need of Support	Close	Ready	Exceeding	Ready or Exceeding	District Avg Ready or Exceeding	State Avg Ready or Exceeding
6th Grade Sci																				
All Students Percentage of Students	cv	27.47	19.78	38.46	14.29	52.75	29.49	24.88	23.04	22.58	45.62	42.83	45.57	cv	cv	cv	cv	cv		cv
All Students Nur Students	mber of	50	36	70	26	96	64	54	50	49	99			cv	cv	cv	CV	cv		
African American	cv	N<10	N<10	N<10	N<10	N<10	N<10	N<10	N<10	N<10	N<10	16.67	20.95	cv	cv	cv	CV	cv		CV
Hispanic	cv	RV	RV	40.00	10.00	50.00	RV	37.04	RV	7.41	33.33	32.22	37.21	cv	cv	CV	cv	cv		cv
Caucasian	cv	30.66	16.06	37.96	15.33	53.28	28.65	25.15	22.81	23.39	46.20	44.95	55.55	cv	CV	CV	CV	cv		cv
Economically Disadvantaged	CV	31.68	22.77	32.67	12.87	45.54	37.38	21.50	18.69	22.43	41.12	37.63	35.56	cv	cv	CV	CV	cv		CV
Non- Economically Disadvantaged	CV	22.22	16.05	45.68	16.05	61.73	21.82	28.18	27.27	22.73	50.00	51.45	65.20	cv	cv	cv	CV	cv		CV
Students with Disabilities	cv	RV	RV	<5%	<5%	<5%	RV	RV	<5%	6.25	9.38	9.09	12.85	cv	cv	cv	cv	cv		cv
Students without Disabilities	cv	20.73	20.73	42.68	15.85	58.54	21.62	26.49	26.49	25.41	51.89	49.61	50.71	cv	cv	cv	cv	cv		cv
Students with th assessment: Nu			e disabilities	who take ar	alternate	RV (RV %)							RV (RV %)							CV (CV %)
Current English Learners (EL)	cv	N<10	N<10	N<10	N<10	N<10	RV	RV	22.73	9.09	31.82	24.64	32.48	cv	cv	cv	cv	cv		cv
Non-English Learners (includes Former EL Monitored 1-4 years)	cv	27.01	19.54	38.51	14.94	53.45	29.23	23.59	23.08	24.10	47.18	46.04	47.23	cv	cv	CV	cv	cv		cv
Former English Learner (Monitored 1-4 years)	cv						N<10	N<10	N<10	N<10	N<10	80.00	58.14	cv	cv	CV	CV	CV		cv
Recently Arrived Indicators: Numl	Ü	,	Excluded fr	om Accounta	ability	RV (RV %)							RV (RV %)							( %)
Homeless	cv						N<10	N<10	N<10	N<10	N<10	0.00	28.38	cv	cv	cv	cv	cv		cv
Children in Foster Care	cv	N<10	N<10	N<10	N<10	N<10	N<10	N<10	N<10	N<10	N<10	50.00	26.29	cv	cv	CV	CV	cv		CV
Children with Parent that is Military Connected	cv	N<10	N<10	N<10	N<10	N<10						0.00		cv	cv	cv	CV	cv		cv



				2017-201	8					2018-201	9						2019-2020	0		
	% Tested 2019-2020	In Need of Support	Close	Ready	Exceeding	Ready or Exceeding	In Need of Support	Close	Ready	Exceeding	Ready or Exceeding	District Avg Ready or Exceeding	State Avg Ready or Exceeding	In Need of Support	Close	Ready	Exceeding	Ready or Exceeding	District Avg Ready or Exceeding	State Avg Ready or Exceeding
Gifted and Talented	cv	RV	RV	50.00	50.00	>95%	RV	RV	13.64	77.27	90.91	93.02	89.55	cv	cv	cv	CV	CV		cv
Female Students	cv	23.96	19.79	44.79	11.46	56.25	30.43	27.17	22.83	19.57	42.39	43.78	46.39	cv	cv	cv	CV	cv		CV
Male Students	cv	31.40	19.77	31.40	17.44	48.84	28.80	23.20	23.20	24.80	48.00	42.08	44.78	cv	CV	cv	cv	CV		cv
Migrant	CV	N<10	N<10	N<10	N<10	N<10	N<10	N<10	N<10	N<10	N<10	10.00	23.35	cv	cv	CV	CV	CV		CV



MODULE: Ac	hievement																			
				2017-201						2018-201							2019-202			
	% Tested 2019-2020	In Need of Support	Close	Ready	Exceeding	Ready or Exceeding	In Need of Support	Close	Ready	Exceeding	Ready or Exceeding	District Avg Ready or Exceeding	State Avg Ready or Exceeding	In Need of Support	Close	Ready	Exceeding	Ready or Exceeding	District Avg Ready or Exceeding	State Avg Ready or Exceeding
7th Grade En			ELA)																	
All Students Percentage of Students	CV	21.57	23.04	25.98	29.41	55.39	19.90	20.40	21.89	37.81	59.70	52.86	46.14	CV	cv	cv	cv	cv		cv
All Students Nur Students	mber of	44	47	53	60	113	40	41	44	76	120			cv	cv	cv	CV	cv		
African American	cv	N<10	N<10	N<10	N<10	N<10	N<10	N<10	N<10	N<10	N<10	35.71	24.05	CV	cv	CV	CV	cv		cv
Hispanic	cv	RV	RV	23.81	19.05	42.86	RV	RV	19.05	28.57	47.62	45.45	40.14	cv	CV	CV	CV	cv		cv
Caucasian	CV	21.09	24.49	23.81	30.61	54.42	20.13	19.48	20.78	39.61	60.39	54.61	54.10	cv	CV	CV	CV	CV		CV
Economically Disadvantaged	CV	28.04	21.50	26.17	24.30	50.47	25.93	25.93	21.30	26.85	48.15	41.95	36.26	cv	cv	cv	cv	cv		CV
Non- Economically Disadvantaged	CV	14.43	24.74	25.77	35.05	60.82	12.90	13.98	22.58	50.54	73.12	70.00	63.87	CV	CV	CV	CV	CV		CV
Students with Disabilities	cv	RV	RV	7.41	<5%	11.11	RV	RV	12.12	<5%	12.12	5.56	9.86	cv	cv	CV	CV	CV		cv
Students without Disabilities	cv	14.12	23.73	28.81	33.33	62.15	8.33	22.62	23.81	45.24	69.05	62.19	51.78	cv	cv	cv	cv	cv		cv
Students with th assessment: Nu			e disabilities	who take ar	alternate	RV (RV %)							RV (RV %)							CV (CV %)
Current English Learners (EL)	cv	RV	RV	28.57	14.29	42.86	RV	RV	23.08	7.69	30.77	35.85	34.23	CV	cv	CV	cv	CV		CV
Non-English Learners (includes Former EL Monitored 1-4 years)	cv	21.05	22.63	25.79	30.53	56.32	19.15	19.15	21.81	39.89	61.70	55.21	47.58	cv	cv	CV	CV	CV		cv
Former English Learner (Monitored 1-4 years)	cv	N<10	N<10	N<10	N<10	N<10	N<10	N<10	N<10	N<10	N<10	47.83	64.38	cv	cv	cv	cv	cv		cv
Recently Arrived Indicators: Numl	•	,	Excluded fr	om Accounta	ability	RV (RV %)							RV (RV %)							( %)
Homeless	cv	N<10	N<10	N<10	N<10	N<10	N<10	N<10	N<10	N<10	N<10	60.00	29.35	cv	CV	CV	cv	cv		cv
Children in Foster Care	cv						N<10	N<10	N<10	N<10	N<10	0.00	28.95	CV	cv	CV	cv	cv		cv
Children with Parent that is Military Connected	cv						N<10	N<10	N<10	N<10	N<10	100.00	60.59	cv	cv	cv	cv	CV		cv

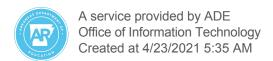




				2017-201	8					2018-201	9						2019-202	0		
	% Tested 2019-2020	In Need of Support	Close	Ready	Exceeding	Ready or Exceeding	In Need of Support	Close	Ready	Exceeding	Ready or Exceeding	District Avg Ready or Exceeding	State Avg Ready or Exceeding	In Need of Support	Close	Ready	Exceeding	Ready or Exceeding	District Avg Ready or Exceeding	State Avg Ready or Exceeding
Gifted and Talented	cv	RV	RV	15.38	84.62	>95%	RV	RV	8.33	88.89	>95%	98.33	90.09	cv	cv	cv	cv	cv		cv
Female Students	cv	17.48	20.39	28.16	33.98	62.14	11.76	18.63	20.59	49.02	69.61	61.50	54.93	cv	cv	cv	cv	cv		CV
Male Students	cv	25.74	25.74	23.76	24.75	48.51	28.28	22.22	23.23	26.26	49.49	43.60	37.79	cv	CV	cv	cv	cv		cv
Migrant	CV	N<10	N<10	N<10	N<10	N<10	N<10	N<10	N<10	N<10	N<10	0.00	21.37	cv	cv	cv	CV	CV		cv



MODULE: Ac	hievement																			
				2017-201						2018-201							2019-202	0		
	% Tested 2019-2020	In Need of Support	Close	Ready	Exceeding	Ready or Exceeding	In Need of Support	Close	Ready	Exceeding	Ready or Exceeding	District Avg Ready or Exceeding	State Avg Ready or Exceeding	In Need of Support	Close	Ready	Exceeding	Ready or Exceeding	District Avg Ready or Exceeding	State Avg Ready or Exceeding
7th Grade Ma	thematics																			
All Students Percentage of Students	CV	16.18	30.88	29.41	23.53	52.94	15.42	29.35	25.37	29.85	55.22	47.60	47.38	cv	cv	cv	cv	cv		cv
All Students Nur Students	nber of	33	63	60	48	108	31	59	51	60	111			cv	cv	CV	cv	CV		
African American	CV	N<10	N<10	N<10	N<10	N<10	N<10	N<10	N<10	N<10	N<10	35.71	22.68	cv	cv	cv	CV	CV		cv
Hispanic	cv	RV	RV	33.33	<5%	38.10	RV	RV	9.52	33.33	42.86	36.36	41.28	cv	cv	cv	CV	cv		cv
Caucasian	CV	14.97	31.97	31.97	21.09	53.06	14.29	30.52	25.97	29.22	55.19	49.83	56.12	cv	CV	CV	cv	CV		CV
Economically Disadvantaged	CV	21.50	33.64	25.23	19.63	44.86	22.22	33.33	25.93	18.52	44.44	37.83	36.66	cv	cv	CV	cv	CV		CV
Non- Economically Disadvantaged	cv	10.31	27.84	34.02	27.84	61.86	RV	RV	24.73	43.01	67.74	62.94	66.63	cv	cv	cv	cv	cv		cv
Students with Disabilities	CV	48.15	37.04	RV	RV	14.81	RV	RV	<5%	<5%	<5%	2.78	8.90	cv	cv	CV	cv	CV		cv
Students without Disabilities	cv	11.30	29.94	32.20	26.55	58.76	RV	30.95	RV	35.71	65.48	56.44	53.37	cv	cv	cv	cv	cv		cv
Students with th assessment: Nu	-	-	e disabilities	who take ar	alternate	RV (RV %)							RV (RV %)							CV (CV %)
Current English Learners (EL)	cv	RV	RV	7.14	21.43	28.57	RV	RV	15.38	15.38	30.77	28.30	35.90	cv	cv	cv	cv	CV		CV
Non-English Learners (includes Former EL Monitored 1-4 years)	cv	15.26	30.00	31.05	23.68	54.74	14.89	28.19	26.06	30.85	56.91	50.26	48.78	cv	cv	CV	cv	cv		cv
Former English Learner (Monitored 1-4 years)	cv	N<10	N<10	N<10	N<10	N<10	N<10	N<10	N<10	N<10	N<10	52.17	66.60	cv	cv	CV	cv	cv		cv
Recently Arrived Indicators: Numl	ū	,	Excluded fr	om Accounta	ability	RV (RV %)							RV (RV %)							( %)
Homeless	CV	N<10	N<10	N<10	N<10	N<10	N<10	N<10	N<10	N<10	N<10	80.00	28.79	CV	CV	CV	cv	CV		CV
Children in Foster Care	CV						N<10	N<10	N<10	N<10	N<10	0.00	26.97	cv	cv	CV	cv	CV		CV
Children with Parent that is Military Connected	cv						N<10	N<10	N<10	N<10	N<10	100.00	67.83	cv	cv	cv	cv	cv		cv





				2017-201	8					2018-201	9						2019-2020	0		
	% Tested 2019-2020	In Need of Support	Close	Ready	Exceeding	Ready or Exceeding	In Need of Support	Close	Ready	Exceeding	Ready or Exceeding	District Avg Ready or Exceeding	State Avg Ready or Exceeding	In Need of Support	Close	Ready	Exceeding	Ready or Exceeding	District Avg Ready or Exceeding	State Avg Ready or Exceeding
Gifted and Talented	cv	RV	RV	30.77	69.23	>95%	RV	RV	16.67	83.33	>95%	100.00	88.46	cv	cv	cv	CV	CV		cv
Female Students	cv	13.59	33.98	29.13	23.30	52.43	RV	31.37	RV	31.37	61.76	53.54	50.68	cv	cv	cv	CV	cv		CV
Male Students	cv	18.81	27.72	29.70	23.76	53.47	24.24	27.27	20.20	28.28	48.48	41.23	44.24	cv	CV	cv	cv	CV		cv
Migrant	CV	N<10	N<10	N<10	N<10	N<10	N<10	N<10	N<10	N<10	N<10	0.00	20.24	cv	cv	CV	CV	CV		CV



MODULE: AU	nievement																			
				2017-201	18					2018-201	9						2019-202	0		
	% Tested 2019-2020	In Need of Support	Close	Ready	Exceeding	Ready or Exceeding	In Need of Support	Close	Ready	Exceeding	Ready or Exceeding	District Avg Ready or Exceeding	State Avg Ready or Exceeding	In Need of Support	Close	Ready	Exceeding	Ready or Exceeding	District Avg Ready or Exceeding	State Avg Ready or Exceeding
7th Grade Sci																				
All Students Percentage of Students	CV	32.35	18.14	25.98	23.53	49.51	27.36	17.91	29.35	25.37	54.73	46.22	42.83	cv	cv	CV	cv	cv		cv
All Students Nun Students	mber of	66	37	53	48	101	55	36	59	51	110			cv	cv	cv	CV	cv		
African American	cv	N<10	N<10	N<10	N<10	N<10	N<10	N<10	N<10	N<10	N<10	35.71	19.43	cv	cv	cv	CV	cv		cv
Hispanic	CV	RV	RV	23.81	9.52	33.33	RV	RV	23.81	23.81	47.62	36.36	35.39	cv	CV	CV	CV	CV		CV
Caucasian	cv	32.65	17.69	27.89	21.77	49.66	27.27	17.53	29.87	25.32	55.19	48.81	51.58	cv	cv	CV	cv	CV		cv
Economically Disadvantaged	CV	38.32	19.63	21.50	20.56	42.06	36.11	24.07	23.15	16.67	39.81	34.08	32.51	CV	cv	CV	CV	CV		CV
Non- Economically Disadvantaged	CV	25.77	16.49	30.93	26.80	57.73	17.20	10.75	36.56	35.48	72.04	65.29	61.34	cv	cv	cv	cv	cv		cv
Students with Disabilities	CV	RV	RV	<5%	<5%	<5%	RV	RV	12.12	<5%	12.12	5.56	10.51	cv	cv	CV	CV	CV		CV
Students without Disabilities	CV	24.86	18.64	29.38	27.12	56.50	17.86	19.05	32.74	30.36	63.10	54.25	47.86	cv	cv	CV	cv	cv		cv
Students with the assessment: Nur	-	-	e disabilities	who take ar	n alternate	RV (RV %)							RV (RV %)							CV (CV %)
Current English Learners (EL)	CV	RV	RV	21.43	21.43	42.86	RV	RV	30.77	7.69	38.46	30.19	30.43	cv	cv	CV	cv	CV		CV
Non-English Learners (includes Former EL Monitored 1-4 years)	cv	31.58	18.42	26.32	23.68	50.00	26.60	17.55	29.26	26.60	55.85	48.44	44.33	cv	cv	cv	cv	cv		cv
Former English Learner (Monitored 1-4 years)	cv	N<10	N<10	N<10	N<10	N<10	N<10	N<10	N<10	N<10	N<10	43.48	57.72	cv	CV	cv	cv	cv		cv
Recently Arrived Indicators: Numb			Excluded fr	om Accounta	ability	RV (RV %)							RV (RV %)							( %)
Homeless	cv	N<10	N<10	N<10	N<10	N<10	N<10	N<10	N<10	N<10	N<10	80.00	27.15	cv	cv	cv	cv	cv		cv
Children in Foster Care	cv						N<10	N<10	N<10	N<10	N<10	0.00	28.29	cv	cv	cv	cv	cv		CV
Children with Parent that is Military Connected	cv						N<10	N<10	N<10	N<10	N<10	100.00	56.15	cv	cv	cv	cv	cv		cv



				2017-201	8					2018-201	9						2019-202	0		
	% Tested 2019-2020	In Need of Support	Close	Ready	Exceeding	Ready or Exceeding	In Need of Support	Close	Ready	Exceeding	Ready or Exceeding	District Avg Ready or Exceeding	State Avg Ready or Exceeding	In Need of Support	Close	Ready	Exceeding	Ready or Exceeding	District Avg Ready or Exceeding	State Avg Ready or Exceeding
Gifted and Talented	cv	RV	RV	30.77	69.23	>95%	RV	RV	27.78	72.22	>95%	100.00	86.76	cv	cv	cv	cv	cv		cv
Female Students	cv	31.07	18.45	28.16	22.33	50.49	18.63	23.53	33.33	24.51	57.84	50.88	44.65	cv	cv	cv	cv	cv		cv
Male Students	cv	33.66	17.82	23.76	24.75	48.51	36.36	12.12	25.25	26.26	51.52	41.23	41.10	cv	CV	cv	cv	cv		cv
Migrant	cv	N<10	N<10	N<10	N<10	N<10	N<10	N<10	N<10	N<10	N<10	0.00	19.35	cv	cv	CV	CV	CV		CV



WODULE: ACI	movement																			
				2017-201	18					2018-201							2019-202	0		
	% Tested 2019-2020	In Need of Support	Close	Ready	Exceeding	Ready or Exceeding	In Need of Support	Close	Ready	Exceeding	Ready or Exceeding	District Avg Ready or Exceeding	State Avg Ready or Exceeding	In Need of Support	Close	Ready	Exceeding	Ready or Exceeding	District Avg Ready or Exceeding	State Avg Ready or Exceeding
8th Grade Eng																				
All Students Percentage of Students	cv	26.24	17.19	23.98	32.58	56.56	23.12	18.59	20.60	37.69	58.29	50.68	49.49	cv	cv	CV	cv	cv		cv
All Students Nun Students	mber of	58	38	53	72	125	46	37	41	75	116			cv	cv	CV	CV	cv		
African American	CV	N<10	N<10	N<10	N<10	N<10	N<10	N<10	N<10	N<10	N<10	42.86	26.45	cv	cv	CV	CV	cv		CV
Hispanic	CV	RV	RV	40.91	27.27	68.18	52.38	RV	RV	14.29	38.10	37.66	42.54	CV	CV	CV	CV	CV		CV
Caucasian	cv	28.66	18.47	20.38	32.48	52.87	18.44	21.99	20.57	39.01	59.57	51.97	57.70	CV	CV	CV	CV	CV		CV
Economically Disadvantaged	CV	31.53	18.02	25.23	25.23	50.45	29.79	14.89	24.47	30.85	55.32	42.46	38.78	cv	cv	CV	CV	CV		CV
Non- Economically Disadvantaged	CV	20.91	16.36	22.73	40.00	62.73	17.14	21.90	17.14	43.81	60.95	61.70	67.56	cv	cv	CV	CV	cv		CV
Students with Disabilities	cv	56.52	RV	RV	<5%	26.09	RV	RV	12.50	<5%	16.67	6.78	8.65	cv	cv	CV	CV	CV		CV
Students without Disabilities	CV	22.73	17.17	24.24	35.86	60.10	17.14	18.86	21.71	42.29	64.00	57.48	55.38	cv	cv	CV	cv	cv		cv
Students with the assessment: Nur	-	-	e disabilities	who take ar	alternate	RV (RV %)							RV (RV %)							CV (CV %)
Current English Learners (EL)	cv	RV	RV	23.08	30.77	53.85	RV	RV	15.79	31.58	47.37	41.27	35.85	cv	cv	CV	cv	cv		cv
Non-English Learners (includes Former EL Monitored 1-4 years)	CV	25.96	17.31	24.04	32.69	56.73	20.56	20.00	21.11	38.33	59.44	52.25	51.04	CV	cv	cv	cv	CV		CV
Former English Learner (Monitored 1-4 years)	cv	N<10	N<10	N<10	N<10	N<10	N<10	N<10	N<10	N<10	N<10	80.00	73.22	cv	cv	cv	cv	cv		cv
Recently Arrived Indicators: Numb	-		Excluded fr	om Accounta	ability	RV (RV %)							RV (RV %)							( %)
Homeless	cv						N<10	N<10	N<10	N<10	N<10	37.50	31.69	cv	CV	cv	CV	CV		CV
Children in Foster Care	cv	N<10	N<10	N<10	N<10	N<10						66.67		cv	cv	cv	cv	cv		cv
Children with Parent that is Military Connected	cv											0.00		cv	cv	cv	cv	cv		cv



				2017-201	18					2018-201	9						2019-202	0		
	% Tested 2019-2020	In Need of Support	Close	Ready	Exceeding	Ready or Exceeding	In Need of Support	Close	Ready	Exceeding	Ready or Exceeding	District Avg Ready or Exceeding	State Avg Ready or Exceeding	In Need of Support	Close	Ready	Exceeding	Ready or Exceeding	District Avg Ready or Exceeding	State Avg Ready or Exceeding
Gifted and Talented	cv	RV	RV	5.56	88.89	94.44	RV	RV	9.68	90.32	>95%	100.00	91.03	cv	cv	cv	cv	cv		cv
Female Students	cv	18.10	13.79	25.86	42.24	68.10	19.23	19.23	19.23	42.31	61.54	57.42	58.77	cv	cv	cv	cv	cv		cv
Male Students	cv	35.24	20.95	21.90	21.90	43.81	27.37	17.89	22.11	32.63	54.74	44.59	40.70	cv	CV	cv	cv	cv		cv
Migrant	cv	N<10	N<10	N<10	N<10	N<10	N<10	N<10	N<10	N<10	N<10	38.46	28.05	cv	cv	CV	CV	CV		cv



WODULE: ACI	movement																			
				2017-201	18					2018-201							2019-202	0		
	% Tested 2019-2020	In Need of Support	Close	Ready	Exceeding	Ready or Exceeding	In Need of Support	Close	Ready	Exceeding	Ready or Exceeding	District Avg Ready or Exceeding	State Avg Ready or Exceeding	In Need of Support	Close	Ready	Exceeding	Ready or Exceeding	District Avg Ready or Exceeding	State Avg Ready or Exceeding
8th Grade Mat																				
All Students Percentage of Students	cv	22.17	29.86	19.46	28.51	47.96	20.71	24.24	28.28	26.77	55.05	47.38	47.49	CV	cv	CV	cv	cv		cv
All Students Nun Students	mber of	49	66	43	63	106	41	48	56	53	109			CV	cv	CV	CV	cv		
African American	CV	N<10	N<10	N<10	N<10	N<10	N<10	N<10	N<10	N<10	N<10	15.38	21.43	CV	cv	CV	CV	cv		CV
Hispanic	CV	RV	RV	45.45	13.64	59.09	47.62	RV	RV	<5%	19.05	24.68	40.48	cv	CV	CV	CV	CV		CV
Caucasian	cv	23.57	33.12	14.65	28.66	43.31	16.31	24.11	31.21	28.37	59.57	52.30	56.69	cv	CV	CV	CV	CV		CV
Economically Disadvantaged	CV	23.42	33.33	24.32	18.92	43.24	25.81	30.11	23.66	20.43	44.09	37.85	36.14	cv	cv	CV	CV	CV		CV
Non- Economically Disadvantaged	CV	20.91	26.36	14.55	38.18	52.73	16.19	19.05	32.38	32.38	64.76	60.11	66.65	cv	cv	CV	CV	cv		CV
Students with Disabilities	CV	RV	RV	8.70	8.70	17.39	RV	RV	<5%	<5%	<5%	0.00	7.63	CV	cv	CV	CV	cv		CV
Students without Disabilities	cv	17.68	30.81	20.71	30.81	51.52	12.64	24.71	32.18	30.46	62.64	54.74	53.24	cv	cv	cv	CV	cv		cv
Students with the assessment: Nu	-	-	e disabilities	who take ar	alternate	RV (RV %)							RV (RV %)							CV (CV %)
Current English Learners (EL)	cv	RV	RV	46.15	7.69	53.85	RV	RV	15.79	21.05	36.84	28.57	34.54	CV	cv	CV	cv	cv		CV
Non-English Learners (includes Former EL Monitored 1-4 years)	CV	22.12	30.29	17.79	29.81	47.60	17.32	25.70	29.61	27.37	56.98	50.53	48.96	cv	cv	cv	cv	CV		cv
Former English Learner (Monitored 1-4 years)	cv	N<10	N<10	N<10	N<10	N<10	N<10	N<10	N<10	N<10	N<10	73.33	67.36	cv	cv	cv	cv	cv		cv
Recently Arrived Indicators: Numb	-		Excluded fr	om Accounta	ability	RV (RV %)							RV (RV %)							( %)
Homeless	cv						N<10	N<10	N<10	N<10	N<10	37.50	27.34	cv	cv	cv	cv	cv		cv
Children in Foster Care	cv	N<10	N<10	N<10	N<10	N<10						33.33		cv	cv	cv	cv	cv		cv
Children with Parent that is Military Connected	cv											100.00		cv	cv	cv	CV	cv		cv



				2017-201	8					2018-201	9						2019-202	0		
	% Tested 2019-2020	In Need of Support	Close	Ready	Exceeding	Ready or Exceeding	In Need of Support	Close	Ready	Exceeding	Ready or Exceeding	District Avg Ready or Exceeding	State Avg Ready or Exceeding	In Need of Support	Close	Ready	Exceeding	Ready or Exceeding	District Avg Ready or Exceeding	State Avg Ready or Exceeding
Gifted and Talented	cv	RV	RV	8.33	88.89	>95%	RV	RV	9.68	87.10	>95%	96.15	88.31	cv	cv	cv	cv	cv		cv
Female Students	cv	17.24	32.76	19.83	30.17	50.00	23.08	26.92	28.85	21.15	50.00	46.89	49.70	cv	cv	cv	cv	cv		cv
Male Students	cv	27.62	26.67	19.05	26.67	45.71	18.09	21.28	27.66	32.98	60.64	47.83	45.40	cv	CV	cv	cv	cv		cv
Migrant	cv	N<10	N<10	N<10	N<10	N<10	N<10	N<10	N<10	N<10	N<10	15.38	22.76	cv	cv	CV	CV	CV		CV



MODULE: Ac	nievement																			
										2018-201							2019-202	0		
	% Tested 2019-2020	In Need of Support	Close	Ready	Exceeding	Ready or Exceeding	In Need of Support	Close	Ready	Exceeding	Ready or Exceeding	District Avg Ready or Exceeding	State Avg Ready or Exceeding	In Need of Support	Close	Ready	Exceeding	Ready or Exceeding	District Avg Ready or Exceeding	State Avg Ready or Exceeding
8th Grade Sci																				
All Students Percentage of Students	CV	33.64	19.16	21.96	25.23	47.20	33.33	20.71	23.74	22.22	45.96	41.00	42.43	cv	cv	cv	cv	cv		CV
All Students Nur Students	mber of	72	41	47	54	101	66	41	47	44	91			cv	cv	cv	cv	cv		
African American	CV	N<10	N<10	N<10	N<10	N<10	N<10	N<10	N<10	N<10	N<10	15.38	18.10	cv	cv	cv	cv	cv		CV
Hispanic	CV	RV	RV	13.64	22.73	36.36	RV	RV	14.29	9.52	23.81	24.68	34.82	CV	CV	CV	cv	CV		CV
Caucasian	cv	35.10	17.22	21.19	26.49	47.68	29.08	20.57	29.08	21.28	50.35	45.39	51.28	cv	CV	CV	CV	cv		cv
Economically Disadvantaged	cv	38.68	19.81	22.64	18.87	41.51	36.56	22.58	22.58	18.28	40.86	34.26	31.81	cv	cv	CV	cv	cv		cv
Non- Economically Disadvantaged	CV	28.70	18.52	21.30	31.48	52.78	30.48	19.05	24.76	25.71	50.48	50.00	60.35	cv	cv	cv	CV	cv		CV
Students with Disabilities	CV	RV	RV	12.50	<5%	12.50	RV	RV	<5%	<5%	<5%	1.69	8.35	CV	cv	CV	CV	CV		CV
Students without Disabilities	cv	29.29	20.71	22.73	27.27	50.00	27.01	21.26	26.44	25.29	51.72	47.11	47.34	cv	cv	cv	CV	cv		cv
Students with th assessment: Nu	•	•	e disabilities	who take ar	n alternate	RV (RV %)							RV (RV %)							CV (CV %)
Current English Learners (EL)	CV	RV	RV	30.77	15.38	46.15	RV	RV	15.79	21.05	36.84	28.57	28.63	cv	cv	CV	cv	cv		cv
Non-English Learners (includes Former EL Monitored 1-4 years)	CV	33.33	19.40	21.39	25.87	47.26	31.28	21.79	24.58	22.35	46.93	43.09	43.99	CV	cv	CV	cv	cv		cv
Former English Learner (Monitored 1-4 years)	cv	N<10	N<10	N<10	N<10	N<10	N<10	N<10	N<10	N<10	N<10	66.67	59.05	CV	cv	cv	cv	CV		cv
Recently Arrived Indicators: Numl	-		Excluded fr	rom Accounta	ability	RV (RV %)							RV (RV %)							( %)
Homeless	cv						N<10	N<10	N<10	N<10	N<10	37.50	24.49	cv	cv	cv	cv	cv		CV
Children in Foster Care	cv	N<10	N<10	N<10	N<10	N<10						33.33		cv	cv	cv	cv	CV		CV
Children with Parent that is Military Connected	cv											0.00		cv	cv	cv	cv	cv		cv



				2017-201	8					2018-201	9						2019-202	0		
	% Tested 2019-2020	In Need of Support	Close	Ready	Exceeding	Ready or Exceeding	In Need of Support	Close	Ready	Exceeding	Ready or Exceeding	District Avg Ready or Exceeding	State Avg Ready or Exceeding	In Need of Support	Close	Ready	Exceeding	Ready or Exceeding	District Avg Ready or Exceeding	State Avg Ready or Exceeding
Gifted and Talented	cv	RV	RV	19.44	72.22	91.67	RV	RV	25.81	67.74	93.55	92.31	86.12	cv	cv	cv	cv	cv		cv
Female Students	cv	25.89	23.21	24.11	26.79	50.89	35.58	20.19	23.08	21.15	44.23	41.15	44.79	cv	cv	cv	cv	cv		cv
Male Students	cv	42.16	14.71	19.61	23.53	43.14	30.85	21.28	24.47	23.40	47.87	40.87	40.19	cv	CV	cv	cv	cv		cv
Migrant	cv	N<10	N<10	N<10	N<10	N<10	N<10	N<10	N<10	N<10	N<10	15.38	20.73	cv	cv	CV	CV	CV		CV



Van Buren School District - 1705000

Northridge Middle School - 1705033

### **MODULE:** Growth

															2019-2			
	English Language Arts (ELA)	Math	Average ELA + Math (Content)	Science	ELP*	Content** with ELP	English Language Arts (ELA)	Math	Average ELA + Math (Content)	Science	ELP*	Content** with ELP	English Language Arts (ELA)	Math	Average ELA + Math (Content)	Science	ELP*	Content** with ELP
Grade 6																		
All Students	80.1903	83.6918	81.9410	79.4635	N<10	82.1846	82.9631	85.3623	84.1627	80.8686	87.9902	84.4468	cv	cv	cv	cv	cv	cv
African-American	N<10	N<10	N<10	N<10	N<10		N<10	N<10	N<10	N<10	N<10		cv	cv	cv	cv	cv	cv
Hispanic	78.3718	84.8669	81.6194	83.4563	N<10	83.0369	82.3463	90.0758	86.2110	77.5408	86.4110	86.2810	cv	cv	cv	cv	cv	cv
Caucasian	80.1516	82.3851	81.2683	78.5730	N<10		83.1309	84.3078	83.7193	80.7617	N<10		cv	cv	cv	cv	cv	cv
Economically Disadvantaged	79.3506	81.7373	80.5439	79.9957	N<10	81.1063	82.0270	83.2185	82.6228	79.5230	88.3350	83.1552	cv	cv	cv	cv	cv	cv
Non-Economically Disadvantaged	81.1768	85.9883	83.5826	78.8304	N<10	83.5291	83.9170	87.5470	85.7320	82.2269	N<10	85.8199	cv	cv	cv	cv	cv	cv
Students with Disabilities	71.9058	75.9647	73.9353	68.6509	N<10	74.7788	80.8556	78.2663	79.5610	78.9792	N<10	80.0743	cv	cv	cv	cv	cv	cv
Students without Disabilities	81.1462	84.5834	82.8648	80.6418	N<10	83.0478	83.3240	86.5777	84.9509	81.1817	87.4904	85.1571	cv	cv	cv	cv	cv	cv
Current English Learners (EL)	N<10	N<10	N<10	N<10	N<10	84.0250	82.3087	92.6060	87.4574	80.7872	87.9902	87.7090	cv	cv	cv	cv	cv	cv
Non-English Learners (includes Former EL Monitored 1-4 years)	80.4425	83.5474	81.9950	79.2059	N<10		83.0275	84.6492	83.8384	80.8766	N<10		cv	cv	cv	cv	cv	cv
Former English Learner (Monitored 1-4 years)							N<10	N<10	N<10	N<10	N<10		cv	cv	cv	cv	cv	cv
Homeless							N<10	N<10	N<10	N<10	N<10		cv	cv	cv	cv	cv	cv
Children in Foster Care	N<10	N<10	N<10	N<10	N<10		N<10	N<10	N<10	N<10	N<10		cv	cv	cv	cv	cv	cv
Children with Parent that is Military Connected	N<10	N<10	N<10	N<10	N<10								cv	cv	cv	cv	cv	cv
Gifted and Talented	81.2664	91.2367	86.2516	83.9582	N<10	86.5247	86.3566	91.9178	89.1372	83.2122	N<10		cv	cv	cv	cv	cv	cv
Female Students	80.6409	84.4274	82.5341	81.1730	N<10	82.7598	84.3434	84.7856	84.5645	80.6092	N<10	84.7752	cv	cv	cv	cv	cv	cv
Male Students	79.6962	82.8853	81.2908	77.5665	N<10	81.5282	81.9448	85.7878	83.8663	81.0614	88.0199	84.2098	cv	cv	cv	cv	cv	cv
Migrant	N<10	N<10	N<10	N<10	N<10	N<10	N<10	N<10	N<10	N<10	N<10	N<10	cv	cv	cv	cv	cv	cv

CV is shown instead of a value because the ACT Aspire assessment was not given in school year 2019-2020 due to the COVID-19 outbreak.

\*ELP is English Learner Progress toward English language proficiency from ELPA21. Content with ELP is the school growth score. ELP is proportionately weighted in school growth depending on the percentage of students with ELP growth. Schools without a tested grade get growth from their paired school.

															2019-2			
	English Language Arts (ELA)	Math	Average ELA + Math (Content)	Science	ELP*	Content** with ELP	English Language Arts (ELA)	Math	Average ELA + Math (Content)	Science	ELP*	Content** with ELP	English Language Arts (ELA)	Math	Average ELA + Math (Content)	Science	ELP*	Content** with ELP
Grade 7																		
All Students	85.1006	82.2780	83.6893	82.1208	83.8407	83.6977	86.1882	84.9085	85.5483	82.5735	86.4916	85.5957	cv	cv	cv	cv	cv	cv
African-American	N<10	N<10	N<10	N<10	N<10		N<10	N<10	N<10	N<10	N<10		cv	cv	cv	cv	cv	cv
Hispanic	84.7186	81.8625	83.2905	78.4254	N<10	84.3044	87.1954	84.0574	85.6264	84.6688	N<10	85.9065	cv	cv	cv	cv	cv	cv
Caucasian	85.3305	81.1903	83.2604	81.7078	N<10		85.7715	84.4902	85.1309	82.1295	N<10		cv	cv	cv	cv	cv	cv
Economically Disadvantaged	84.3012	82.3745	83.3379	80.0899	N<10	83.6016	83.7828	82.3026	83.0427	80.3312	N<10	83.2658	cv	cv	cv	cv	cv	cv
Non-Economically Disadvantaged	85.9622	82.1740	84.0681	84.3097	N<10	83.8084	89.0690	88.0295	88.5492	85.2331	N<10	88.5952	cv	cv	cv	cv	cv	cv
Students with Disabilities	82.8036	77.9668	80.3852	78.3774	N<10	80.4378	84.1141	79.1962	81.6552	79.2559	N<10	81.9025	cv	cv	cv	cv	cv	cv
Students without Disabilities	85.3912	82.8234	84.1073	82.5944	N<10	84.1262	86.5190	85.8196	86.1693	83.1060	N<10	86.2257	cv	cv	cv	cv	cv	cv
Current English Learners (EL)	84.2887	78.4533	81.3710	79.6806	83.8407	82.6059	85.9858	81.0422	83.5140	83.6753	86.4916	84.8675	cv	cv	cv	cv	cv	cv
Non-English Learners (includes Former EL Monitored 1-4 years)	85.1513	82.5170	83.8342	82.2734	N<10		86.2019	85.1706	85.6862	82.4984	N<10		cv	cv	cv	cv	cv	cv
Former English Learner (Monitored 1-4 years)	N<10	N<10	N<10	N<10	N<10		N<10	N<10	N<10	N<10	N<10		cv	cv	cv	cv	cv	cv
Homeless							N<10	N<10	N<10	N<10	N<10		cv	cv	cv	cv	cv	cv
Children in Foster Care							N<10	N<10	N<10	N<10	N<10		cv	cv	cv	cv	cv	cv
Children with Parent that is Military Connected							N<10	N<10	N<10	N<10	N<10		cv	cv	cv	cv	cv	cv
Gifted and Talented	86.1199	82.6814	84.4007	83.6502	N<10		87.4067	91.3987	89.4027	83.9081	N<10	89.3074	cv	cv	cv	cv	cv	cv
Female Students	85.7252	83.1532	84.4392	82.5682	N<10	84.5653	87.2253	86.3369	86.7811	83.5445	N<10	86.8865	cv	cv	cv	cv	cv	cv
Male Students	84.4417	81.3547	82.8982	81.6490	N<10	82.7944	85.0473	83.3372	84.1923	81.5163	N<10	84.1539	cv	cv	cv	cv	cv	cv
Migrant	N<10	N<10	N<10	N<10	N<10	N<10	N<10	N<10	N<10	N<10	N<10	N<10	cv	cv	cv	cv	cv	cv

CV is shown instead of a value because the ACT Aspire assessment was not given in school year 2019-2020 due to the COVID-19 outbreak.



\*ELP is English Learner Progress toward English language proficiency from ELPA21. Content with ELP is the school growth score. ELP is proportionately weighted in school growth depending on the percentage of students with ELP growth. Schools without a tested grade get growth from their paired school.



Van Buren School District - 1705000

Northridge Middle School - 1705033

### **MODULE:** Growth

															2019-2			
	English Language Arts (ELA)	Math	Average ELA + Math (Content)	Science	ELP*	Content** with ELP	English Language Arts (ELA)	Math	Average ELA + Math (Content)	Science	ELP*	Content** with ELP	English Language Arts (ELA)	Math	Average ELA + Math (Content)	Science	ELP*	Content** with ELP
Grade 8																		
All Students	82.7260	81.2751	82.0006	80.4286	93.2714	82.5826	82.6839	82.3061	82.4950	80.7160	93.1511	83.1218	cv	cv	cv	cv	cv	cv
African-American	N<10	N<10	N<10	N<10	N<10		N<10	N<10	N<10	N<10	N<10		cv	cv	cv	cv	cv	cv
Hispanic	83.5028	82.2607	82.8817	80.8661	N<10	84.3624	78.4505	79.4117	78.9311	79.3149	90.2007	82.8172	cv	cv	cv	cv	cv	cv
Caucasian	82.0666	81.1589	81.6128	79.8488	N<10		83.2399	82.9053	83.0726	81.1485	N<10		cv	cv	cv	cv	cv	cv
Economically Disadvantaged	83.4465	81.0921	82.2693	80.6301	93.2714	83.3796	82.3451	81.6741	82.0096	80.0154	90.2007	82.8370	cv	cv	cv	cv	cv	cv
Non-Economically Disadvantaged	82.0471	81.4476	81.7474	80.2389	N<10		82.9766	82.8522	82.9144	81.3214	N<10	83.3904	cv	cv	cv	cv	cv	cv
Students with Disabilities	83.0802	80.7335	81.9068	80.3202	N<10	82.0473	85.6926	78.6129	82.1527	77.4714	N<10	83.7175	cv	cv	cv	cv	cv	cv
Students without Disabilities	82.6976	81.3186	82.0081	80.4368	94.1830	82.6261	82.3341	82.7355	82.5348	81.0933	N<10	83.0461	cv	cv	cv	cv	cv	cv
Current English Learners (EL)	88.1465	83.8267	85.9866	85.1616	93.2714	89.6290	81.9852	81.5755	81.7804	83.1242	93.1511	87.0284	cv	cv	cv	cv	cv	cv
Non-English Learners (includes Former EL Monitored 1-4 years)	82.4138	81.1282	81.7710	80.1531	N<10		82.7389	82.3636	82.5512	80.5266	N<10		cv	cv	cv	cv	cv	cv
Former English Learner (Monitored 1-4 years)	N<10	N<10	N<10	N<10	N<10		N<10	N<10	N<10	N<10	N<10		cv	cv	cv	cv	cv	cv
Homeless							N<10	N<10	N<10	N<10	N<10		cv	cv	cv	cv	cv	cv
Children in Foster Care	N<10	N<10	N<10	N<10	N<10								cv	cv	cv	cv	cv	cv
Children with Parent that is Military Connected													cv	cv	cv	cv	cv	cv
Gifted and Talented	83.3429	85.7781	84.5605	84.0461	N<10		82.6519	82.7966	82.7243	83.1406	N<10		cv	cv	cv	cv	cv	cv
Female Students	82.5809	80.6240	81.6024	80.8181	N<10	82.1336	83.7266	80.6894	82.2080	80.1193	N<10	82.5377	cv	cv	cv	cv	cv	cv
Male Students	82.8895	82.0085	82.4490	79.9804	N<10	83.0900	81.5506	84.0634	82.8070	81.3647	N<10	83.7414	cv	cv	cv	cv	cv	cv
Migrant	N<10	N<10	N<10	N<10	N<10	N<10	N<10	N<10	N<10	N<10	N<10	N<10	cv	cv	cv	cv	cv	cv

CV is shown instead of a value because the ACT Aspire assessment was not given in school year 2019-2020 due to the COVID-19 outbreak.

\*ELP is English Learner Progress toward English language proficiency from ELPA21. Content with ELP is the school growth score. ELP is proportionately weighted in school growth depending on the percentage of students with ELP growth. Schools without a tested grade get growth from their paired school.

															2019-2			
	English Language Arts (ELA)	Math	Average ELA + Math (Content)	Science	ELP*	Content** with ELP	English Language Arts (ELA)	Math	Average ELA + Math (Content)	Science	ELP*	Content** with ELP	English Language Arts (ELA)	Math	Average ELA + Math (Content)	Science	ELP*	Content** with ELP
All Grades																		
All Students	82.7310	82.3551	82.5431	80.6956	88.2696	82.8328	83.9006	84.2281	84.0644	81.3614	89.1939	84.3809	cv	cv	cv	cv	cv	cv
African-American	80.0886	85.0291	82.5589	79.1142	N<10		81.3438	82.2713	81.8075	78.9361	N<10		cv	cv	cv	cv	cv	cv
Hispanic	82.3087	82.9391	82.6239	80.8704	87.5086	83.9224	82.7677	85.0909	83.9293	80.3195	87.6000	85.1529	cv	cv	cv	cv	cv	cv
Caucasian	82.5340	81.5650	82.0495	80.0600	N<10		84.0071	83.9371	83.9721	81.3160	N<10		cv	cv	cv	cv	cv	cv
Economically Disadvantaged	82.4011	81.7324	82.0668	80.2411	89.7996	82.7275	82.7265	82.4433	82.5849	79.9481	88.2020	83.0971	cv	cv	cv	cv	cv	cv
Non-Economically Disadvantaged	83.0790	83.0119	83.0455	81.1768	N<10	82.9529	85.0946	86.0434	85.5690	82.7890	N<10	85.7749	cv	cv	cv	cv	cv	cv
Students with Disabilities	79.2478	78.0680	78.6579	75.7206	N<10	79.0280	83.2123	78.6703	80.9413	78.6771	N<10	81.7030	cv	cv	cv	cv	cv	cv
Students without Disabilities	83.1006	82.8099	82.9553	81.2048	88.9227	83.2453	84.0033	85.0575	84.5304	81.7575	88.9997	84.7914	cv	cv	cv	cv	cv	cv
Current English Learners (EL)	83.1251	82.6493	82.8872	82.9252	88.2696	85.5343	83.1887	86.0906	84.6396	82.2844	89.1939	86.7541	cv	cv	cv	cv	cv	cv
Non-English Learners (includes Former EL Monitored 1-4 years)	82.7081	82.3380	82.5230	80.5649	N<10		83.9590	84.0752	84.0171	81.2853	N<10		cv	cv	cv	cv	cv	cv
Former English Learner (Monitored 1-4 years)	N<10	N<10	N<10	N<10	N<10		N<10	N<10	N<10	N<10	N<10		cv	cv	cv	cv	cv	cv
Homeless							N<10	N<10	N<10	N<10	N<10		cv	cv	cv	cv	cv	cv
Children in Foster Care	N<10	N<10	N<10	N<10	N<10		N<10	N<10	N<10	N<10	N<10		cv	cv	cv	cv	cv	cv
Children with Parent that is Military Connected	N<10	N<10	N<10	N<10	N<10		N<10	N<10	N<10	N<10	N<10		cv	cv	cv	cv	cv	cv
Gifted and Talented	83.6030	86.3652	84.9841	83.9019	N<10	85.0772	85.4910	88.5308	87.0109	83.4688	N<10	86.9983	cv	cv	cv	cv	cv	cv
Female Students	83.0071	82.6271	82.8171	81.4994	88.3330	83.1186	85.1172	83.8996	84.5084	81.4379	88.5308	84.7319	cv	cv	cv	cv	cv	cv
Male Students	82.4293	82.0579	82.2436	79.8071	88.1867	82.5176	82.7440	84.5404	83.6422	81.2886	89.7063	84.0515	cv	cv	cv	cv	cv	cv
Migrant	N<10	N<10	N<10	N<10	N<10	83.4742	N<10	N<10	N<10	N<10	N<10	N<10	cv	cv	cv	cv	cv	cv

CV is shown instead of a value because the ACT Aspire assessment was not given in school year 2019-2020 due to the COVID-19 outbreak.



\*ELP is English Learner Progress toward English language proficiency from ELPA21. Content with ELP is the school growth score. ELP is proportionately weighted in school growth depending on the percentage of students with ELP growth. Schools without a tested grade get growth from their paired school.



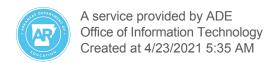
2019-2020 LEA# 1705033

Van Buren School District - 1705000

Northridge Middle School - 1705033

MODULE: English Language Proficiency of English Learners on English Language Proficiency Exam (ELPA21)

					2018-2019			2019-2020	
	Number ELs Tested	Number ELs Proficient	Percent ELs Proficient	Number ELs Tested	Number ELs Proficient	Percent ELs Proficient	Number ELs Tested	Number ELs Proficient	Percent ELs Proficient
Grade All	30	9	30.00 %	49	11	22.45 %	40	6	15.00 %
Grade 06	N<10	N<10	N<10	20	6	30.00 %	11	3	27.27 %
Grade 07	11	1	9.09 %	RV	RV	<5%	RV	RV	<5%
Grade 08	11	6	54.55 %	16	5	31.25 %	13	3	23.08 %
Grade 09	N<10	N<10	N<10	N<10	N<10	N<10	N<10	N<10	N<10





Van Buren School District - 1705000

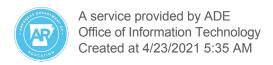
Northridge Middle School - 1705033

### MODULE: SQSS

												_												
						2	018-2019											2	019-2020					
	Student Engagement	Science Achievement	Reading At Grade Level	Science Growth		Final GPA >=2.8	Community Service Learning	Computer Science Credits	On- Time Credits	ACT Readiness Benchmark	AP/IB/Concurrent Credit	Total	Student Engagement	Science Achievement	Reading At Grade Level	Science Growth	ACT Composite >=19	Final GPA >=2.8	Community Service Learning	Computer Science Credits	On- Time Credits	ACT Readiness Benchmark	AP/IB/Concurrent Credit	Total
Grade 6																								
All Students	76.96	47.52	48.02	53.00	N<10	N<10	N<10	N<10	N<10	N<10	N<10		cv	cv	cv	cv	N/A	N/A	N/A	N/A	N/A	N/A	N/A	cv
African- American	N<10	N<10	N<10	N<10	N<10	N<10	N<10	N<10	N<10	N<10	N<10	N<10	cv	cv	cv	cv	N/A	N/A	N/A	N/A	N/A	N/A	N/A	cv
Hispanic	82.76	36.00	48.00	44.00	N<10	N<10	N<10	N<10	N<10	N<10	N<10	53.85		cv	cv	cv	N/A	N/A	N/A	N/A	N/A	N/A	N/A	cv
Caucasian	76.24	47.80	49.06	53.16	N<10	N<10	N<10	N<10	N<10	N<10	N<10	57.23		cv	cv	cv	N/A	N/A	N/A	N/A	N/A	N/A	N/A	cv
Economically Disadvantaged	75.23	42.57	43.56	51.00	N<10	N<10	N<10	N<10	N<10	N<10	N<10	53.63	cv	cv	cv	cv	N/A	N/A	N/A	N/A	N/A	N/A	N/A	cv
Non- Economically Disadvantaged	78.57	52.48	52.48	55.00	N<10	N<10	N<10	N<10	N<10	N<10	N<10	60.45	cv	cv	cv	CV	N/A	N/A	N/A	N/A	N/A	N/A	N/A	cv
Students with Disabilities	75.81	10.71	17.86	51.92	N<10	N<10	N<10	N<10	N<10	N<10	N<10	39.82	cv	cv	cv	cv	N/A	N/A	N/A	N/A	N/A	N/A	N/A	cv
Students without Disabilities	77.14	53.45	52.87	53.16	N<10	N<10	N<10	N<10	N<10	N<10	N<10	59.78	cv	cv	cv	cv	N/A	N/A	N/A	N/A	N/A	N/A	N/A	cv
Current English Learners (EL)	82.50	27.78	38.89	50.00	N<10	N<10	N<10	N<10	N<10	N<10	N<10	50.68	cv	cv	cv	cv	N/A	N/A	N/A	N/A	N/A	N/A	N/A	cv
Non-English Learners (includes Former EL Monitored 1-4 years)	76.43	49.46	48.91	53.30	N<10	N<10	N<10	N<10	N<10	N<10	N<10	57.70	cv	cv	cv	cv	N/A	N/A	N/A	N/A	N/A	N/A	N/A	cv
Former English Learner (Monitored 1-4 years)	N<10	N<10	N<10	N<10	N<10	N<10	N<10	N<10	N<10	N<10	N<10	N<10	cv	CV	cv	cv	N/A	N/A	N/A	N/A	N/A	N/A	N/A	cv
Homeless	N<10	N<10	N<10	N<10	N<10	N<10	N<10	N<10	N<10	N<10	N<10	N<10	cv	cv	cv	cv	N/A	N/A	N/A	N/A	N/A	N/A	N/A	cv
Children in Foster Care	N<10	N<10	N<10	N<10	N<10	N<10	N<10	N<10	N<10	N<10	N<10	N<10	cv	cv	cv	cv	N/A	N/A	N/A	N/A	N/A	N/A	N/A	cv
Children with Parent that is Military Connected													cv	cv	cv	cv	N/A	N/A	N/A	N/A	N/A	N/A	N/A	cv
Gifted and Talented	84.78	95.24	95.24	64.29	N<10	N<10	N<10	N<10	N<10	N<10	N<10	84.88	cv	cv	cv	cv	N/A	N/A	N/A	N/A	N/A	N/A	N/A	cv
Female Students	77.55	42.53	49.43	52.30	N<10	N<10	N<10	N<10	N<10	N<10	N<10	56.13	cv	cv	cv	cv	N/A	N/A	N/A	N/A	N/A	N/A	N/A	cv
Male Students	76.52	51.30	46.96	53.54	N<10	N<10	N<10	N<10	N<10	N<10	N<10	57.79	CV	cv	cv	cv	N/A	N/A	N/A	N/A	N/A	N/A	N/A	cv
Migrant	N<10	N<10	N<10	N<10	N<10	N<10	N<10	N<10	N<10	N<10	N<10	N<10	cv	cv	cv	cv	N/A	N/A	N/A	N/A	N/A	N/A	N/A	cv
						2	018-2019											2	019-2020					
	Student Engagement	Science Achievement	Reading At Grade Level	Science Growth		Final GPA >=2.8	Community Service Learning	Computer Science Credits	On- Time Credits	ACT Readiness Benchmark	AP/IB/Concurrent Credit	Total	Student Engagement	Science Achievement	Reading At Grade Level	Science Growth	ACT Composite >=19	Final GPA >=2.8	Community Service Learning	Computer Science Credits	On- Time Credits	ACT Readiness Benchmark	AP/IB/Concurrent Credit	Total
Grade 7																								
All Students African-	82.78 N<10	55.50 N=10	50.80 N=10	54.72 N=10	N<10	N<10	N<10	N<10	N<10	N<10	N<10	61.60 N=10		CV	cv	cv	N/A	N/A	N/A N/A	N/A	N/A N/A	N/A N/A	N/A	cv
American		N<10	N<10	N<10	N<10	N<10	N<10	N<10	N<10	N<10	N<10	N<10		cv			N/A	N/A	NA	N/A			N/A	
Hispanic	95.45	47.62	38.10	59.52	N<10	N<10		N<10	N<10	N<10	N<10	60.59		cv	CV	cv	N/A	N/A	N/A	N/A	N/A	N/A	N/A	cv
Caucasian	81.13	55.86	51.77	54.07	N<10	N<10	N<10	N<10	N<10	N<10	N<10	61.38	CV	CV	CV	CV	N/A	N/A	N/A	N/A	N/A	N/A	N/A	cv



Economically Disadvantaged	77.23	39.80	37.50	47.34	N<10	51.50	cv	cv	cv	cv	N/A	cv												
Non- Economically Disadvantaged	89.18	72.04	64.84	62.79	N<10	72.62	cv	cv	CV	cv	N/A	cv												
Students with Disabilities	80.30	13.33	3.85	45.83	N<10	37.61	cv	cv	cv	cv	N/A	cv												
Students without Disabilities	83.24	63.35	58.39	56.09	N<10	65.75	cv	cv	cv	cv	N/A	cv												
Current English Learners (EL)	84.62	33.33	16.67	58.33	N<10	48.98	cv	cv	CV	cv	N/A	cv												
Non-English Learners (includes Former EL Monitored 1-4 years)	82.65	56.98	53.14	54.46	N<10	62.47	cv	CV	cv	cv	N/A	cv												
Former English Learner (Monitored 1-4 years)	N<10	N<10	N<10	N<10	N<10	N<10	N<10	N<10	N<10	N<10	N<10	N<10	cv	cv	cv	cv	N/A	cv						
Homeless	N<10	N<10	N<10	N<10	N<10	N<10	N<10	N<10	N<10	N<10	N<10	N<10	CV	cv	cv	cv	N/A	cv						
Children in Foster Care	N<10	N<10	N<10	N<10	N<10	N<10	N<10	N<10	N<10	N<10	N<10	N<10	CV	cv	cv	cv	N/A	cv						
Children with Parent that is Military Connected	N<10	N<10	N<10	N<10	N<10	N<10	N<10	N<10	N<10	N<10	N<10	N<10	cv	CV	CV	CV	N/A	cv						
Gifted and Talented	91.67	100.00	97.22	59.72	N<10	87.15	cv	cv	cv	cv	N/A	cv												
Female Students	84.58	58.16	55.10	57.37	N<10	64.32	cv	cv	cv	cv	N/A	cv												
Male Students	80.88	52.69	46.07	51.76	N<10	58.67	cv	cv	cv	cv	N/A	cv												
Migrant	N<10	N<10	N<10	N<10	N<10	N<10	N<10	N<10	N<10	N<10	N<10	N<10	cv	cv	cv	cv	N/A	cv						



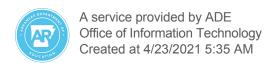


MODULE: SQSS

MODULE:	SQSS																							
																			019-2020					
	Student Engagement	Science Achievement	Reading At Grade Level	Science Growth	ACT Composite >=19	Final GPA >=2.8	Community Service Learning	Computer Science Credits	On- Time Credits	ACT Readiness Benchmark	AP/IB/Concurrent Credit	Total	Student Engagement	Science Achievement	Reading At Grade Level	Science Growth	ACT Composite >=19	Final GPA >=2.8	Community Service Learning	Computer Science Credits	On- Time Credits	ACT Readiness Benchmark	AP/IB/Concurrent Credit	Tota
Grade 8															cv	cv							N/A	cv
All Students African- American	75.97 N<10	47.78 N<10	60.80 N<10	53.41 N<10	N<10 N<10	N<10 N<10	N<10 N<10	N<10 N<10	N<10 N<10	N<10 N<10	N<10 N<10	60.09 N<10		cv	cv	cv	N/A N/A	N/A N/A	N/A N/A	N/A N/A	N/A N/A	N/A N/A	N/A	cv
Hispanic	64.29	21.05	27.78	47.22	N<10	N<10	N<10	N<10	N<10	N<10	N<10	40.79	cv	cv	cv	cv	N/A	N/A	N/A	N/A	N/A	N/A	N/A	cv
Caucasian	78.04	51.54	62.99	55.91	N<10	N<10	N<10	N<10	N<10	N<10	N<10	62.69	cv	cv	cv	cv	N/A	N/A	N/A	N/A	N/A	N/A	N/A	cv
Economically Disadvantaged	73.40	42.17	56.96	52.53	N<10	N<10	N<10	N<10	N<10	N<10	N<10	56.87	cv	cv	cv	cv	N/A	N/A	N/A	N/A	N/A	N/A	N/A	cv
Non- Economically Disadvantaged	78.13	52.58	63.92	54.12	N<10	N<10	N<10	N<10	N<10	N<10	N<10	62.78	cv	cv	cv	CV	N/A	N/A	N/A	N/A	N/A	N/A	N/A	cv
Students with Disabilities	72.00	4.35	21.05	39.47	N<10	N<10	N<10	N<10	N<10	N<10	N<10	35.47	cv	cv	cv	cv	N/A	N/A	N/A	N/A	N/A	N/A	N/A	cv
Students without Disabilities	76.52	54.14	65.61	55.10	N<10	N<10	N<10	N<10	N<10	N<10	N<10	63.34	cv	cv	cv	CV	N/A	N/A	N/A	N/A	N/A	N/A	N/A	cv
Current English Learners (EL)	59.38	33.33	35.71	53.57	N<10	N<10	N<10	N<10	N<10	N<10	N<10	45.76	cv	cv	cv	cv	N/A	N/A	N/A	N/A	N/A	N/A	N/A	cv
Non-English Learners (includes Former EL Monitored 1-4 years)	77.37	49.09	62.96	53.40	N<10	N<10	N<10	N<10	N<10	N<10	N<10	61.34	cv	cv	cv	cv	N/A	N/A	N/A	N/A	N/A	N/A	N/A	cv
Former English Learner (Monitored 1-4 years)	N<10	N<10	N<10	N<10	N<10	N<10	N<10	N<10	N<10	N<10	N<10	N<10	cv	cv	cv	cv	N/A	N/A	N/A	N/A	N/A	N/A	N/A	cv
Homeless	N<10	N<10	N<10	N<10	N<10	N<10	N<10	N<10	N<10	N<10	N<10		cv	cv	cv	cv	N/A	N/A	N/A	N/A	N/A	N/A	N/A	cv
Children in Foster Care	N<10	N<10	N<10	N<10	N<10		N<10	N<10	N<10	N<10	N<10		cv	cv	cv	cv	N/A	N/A	N/A	N/A	N/A	N/A	N/A	cv
Children with Parent that is Military Connected					***								cv	cv	cv	cv	N/A	N/A	N/A	N/A	N/A	N/A	N/A	cv
Gifted and Talented	88.71	93.33	100.00	58.33	N<10	N<10	N<10	N<10	N<10	N<10	N<10	85.12	cv	cv	cv	cv	N/A	N/A	N/A	N/A	N/A	N/A	N/A	cv
Female Students	75.00	45.74	65.22	52.17	N<10	N<10	N<10	N<10	N<10	N<10	N<10	60.10	cv	cv	cv	cv	N/A	N/A	N/A	N/A	N/A	N/A	N/A	cv
Male Students	77.04	50.00	55.95	54.76	N<10	N<10	N<10	N<10	N<10	N<10	N<10		cv	cv	cv	cv	N/A	N/A	N/A	N/A	N/A	N/A	N/A	cv
Migrant	N<10	N<10	N<10	N<10	N<10	N<10	N<10	N<10	N<10	N<10	N<10	N<10	cv	CV	cv	cv	N/A	N/A	N/A	N/A	N/A	N/A	N/A	cv
						20	018-2019											20	)19-2020					
	Student Engagement	Science Achievement	Reading At Grade Level	Science Growth	ACT Composite >=19	Final GPA >=2.8	Community Service Learning	Computer Science Credits	On- Time Credits	ACT Readiness Benchmark	AP/IB/Concurrent Credit	Total	Student Engagement	Science Achievement	Reading At Grade Level	Science Growth	ACT Composite >=19	Final GPA >=2.8	Community Service Learning	Computer Science Credits	On- Time Credits	ACT Readiness Benchmark	AP/IB/Concurrent Credit	Total
Grade 10													01/	01/	01/	01/						N/A		01/
All Objects of													CV	CV	CV	CV	N/A	N/A	N/A	N/A			N/A	CV
All Students African-													cv	cv	cv	cv	N/A	N/A	N/A	N/A		N/A	N/A	cv
																								cv



Economically Disadvantaged	 	 	 	 	 	 	cv	cv	cv	cv	N/A	N/A	N/A	N/A	 N/A	N/A	cv
Non- Economically Disadvantaged	 	 	 	 	 	 	cv	cv	cv	cv	N/A	N/A	N/A	N/A	 N/A	N/A	cv
Students with Disabilities	 	 	 	 	 	 	cv	cv	cv	cv	N/A	N/A	N/A	N/A	 N/A	N/A	cv
Students without Disabilities	 	 	 	 	 	 	cv	cv	cv	cv	N/A	N/A	N/A	N/A	 N/A	N/A	cv
Current English Learners (EL)	 	 	 	 	 	 	cv	cv	cv	cv	N/A	N/A	N/A	N/A	 N/A	N/A	cv
Non-English Learners (includes Former EL Monitored 1-4 years)	 	 	 	 	 	 	cv	cv	cv	cv	N/A	N/A	N/A	N/A	 N/A	N/A	cv
Former English Learner (Monitored 1-4 years)	 	 	 	 	 	 	cv	cv	cv	cv	N/A	N/A	N/A	N/A	 N/A	N/A	cv
Homeless	 	 	 	 	 	 	cv	cv	cv	cv	N/A	N/A	N/A	N/A	 N/A	N/A	cv
Children in Foster Care	 	 	 	 	 	 	CV	cv	cv	cv	N/A	N/A	N/A	N/A	 N/A	N/A	cv
Children with Parent that is Military Connected	 	 	 	 	 	 	cv	cv	cv	cv	N/A	N/A	N/A	N/A	 N/A	N/A	cv
Gifted and Talented	 	 	 	 	 	 	CV	cv	cv	cv	N/A	N/A	N/A	N/A	 N/A	N/A	cv
Female Students	 	 	 	 	 	 	CV	cv	cv	cv	N/A	N/A	N/A	N/A	 N/A	N/A	cv
Male Students	 	 	 	 	 	 	cv	cv	cv	cv	N/A	N/A	N/A	N/A	 N/A	N/A	cv
Migrant	 	 	 	 	 	 	cv	cv	cv	cv	N/A	N/A	N/A	N/A	 N/A	N/A	cv



Van Buren School District - 1705000

Northridge Middle School - 1705033

2019-2020

LEA# 1705033

### MODULE: SQSS

Registration   Regi		N<10 N<10 N<10 N<10 N<10 N<10 N<10 N<10	N<10 N<10 N<10 N<10 N<10 N<10 N<10 N<10	Science   Credits     N<10   N<10	N<10	GPA >=2.8 N<10 N<10 N<10 N<10 N<10 N<10	N<10 N<10 N<10 N<10 N<10 N<10 N<10 N<10	CV CV CV CV	At Grade Level  CV  CV  CV  CV	CV CV CV CV	CV CV CV CV CV	59.51 47.86 52.26 60.23	N<10 N<10 N<10 N<10	N<10 N<10 N<10	Time Credits N<10 N<10	Science Credits N<10 N<10	Service Learning N<10 N<10	GPA >=2.8	Composite >=19 N<10	<b>Growth</b> 53.69	At Grade Level	Achievement	Engagement 78.53	All Students
Alt Sudering   Alt	N<10 CV	N<10 N<10 N<10 N<10 N<10 N<10 N<10 N<10	N<10 N<10 N<10 N<10 N<10 N<10	N<10 N<10 N<10 N<10 N<10 N<10	N<10 N<10 N<10 N<10 N<10	N<10 N<10 N<10 N<10 N<10	N<10 N<10 N<10 N<10	cv cv cv	cv cv cv	cv cv cv	cv cv cv	47.86 52.26 60.23	N<10 N<10 N<10	N<10 N<10	N<10	N<10	N<10							All Students
African- Refusion Ref	N<10 CV	N<10 N<10 N<10 N<10 N<10 N<10 N<10 N<10	N<10 N<10 N<10 N<10 N<10 N<10	N<10 N<10 N<10 N<10 N<10 N<10	N<10 N<10 N<10 N<10 N<10	N<10 N<10 N<10 N<10 N<10	N<10 N<10 N<10 N<10	cv cv cv	cv cv cv	cv cv cv	cv cv cv	47.86 52.26 60.23	N<10 N<10 N<10	N<10 N<10	N<10	N<10	N<10							
American Network Netwo	N<10 CV N<10 CV N<10 CV N<10 CV N<10 CV N<10 CV	N<10 N<10 N<10 N<10 N<10	N<10 N<10 N<10 N<10 N<10	N<10 N<10 N<10 N<10 N<10	N<10 N<10 N<10 N<10	N<10 N<10 N<10 N<10	N<10 N<10 N<10	cv cv	cv cv	cv cv	cv cv	52.26 60.23	N<10 N<10	N<10				N<10	N<10	46.67	35.29	35.29	69.05	African-
Caucasian   78.3   78.5   78	N<10 CV N<10 CV N<10 CV N<10 CV N<10 CV	N<10 N<10 N<10 N<10 N<10	N<10 N<10 N<10 N<10	N<10 N<10 N<10 N<10	N<10 N<10 N<10	N<10 N<10 N<10	N<10 N<10	cv	cv	cv	cv cv	60.23	N<10		N<10	N-10								
Fundamental Property September 1988   1.49	N<10 CV N<10 CV N<10 CV N<10 CV	N<10 N<10 N<10 N<10	N<10 N<10 N<10	N<10 N<10 N<10	N<10 N<10	N<10 N<10	N<10	cv	cv	cv	cv			N<10		14510	N<10	N<10	N<10	50.00	39.06	35.38	81.25	Hispanic
Non-	N<10 C\ N<10 C\ N<10 C\	N<10 N<10 N<10	N<10 N<10	N<10 N<10	N<10	N<10						53.83	N<10		N<10	N<10	N<10	N<10	N<10	54.29	54.10	51.61	78.38	Caucasian
Economically Disadvantage   Economical Disadvantage   Ec	N<10 CV	N<10 N<10	N<10	N<10			N<10	cv	cv	cv	cv			N<10	N<10	N<10	N<10	N<10	N<10	50.18	45.29	41.49	75.39	
Disabilifies   Disa	N<10 CV	N<10			N<10	N<10						64.99	N<10	N<10	N<10	N<10	N<10	N<10	N<10	57.07	60.21	58.76	81.55	Economically
Without Disabilities         Vision Disabilities			N<10	N<10			N<10	cv	cv	cv	cv	37.82	N<10	N<10	N<10	N<10	N<10	N<10	N<10	46.38	13.70	9.88	76.40	
English Learners (EL)  Vent-English   78.78   78.78   78.78   78.78   78.79	N<10 CV	N<10			N<10	N<10	N<10	cv	cv	cv	cv	62.85	N<10	N<10	N<10	N<10	N<10	N<10	N<10	54.72	58.74	56.91	78.87	without
Learners (includes Controller)   Controller)			N<10	N<10	N<10	N<10	N<10	CV	cv	cv	cv	48.63	N<10	N<10	N<10	N<10	N<10	N<10	N<10	53.41	31.82	31.11	75.51	English
	N<10 C\	N<10	N<10	N<10	N<10	N<10	N<10	cv	cv	cv	cv	60.43	N<10	N<10	N<10	N<10	N<10	N<10	N<10	53.71	54.70	51.89	78.78	Learners (includes Former EL Monitored 1-4
Learner (Monitored 1-4 years)	N<10 CV	N<10	N<10	N<10	N<10	N<10	N<10	cv	cv	cv	cv	N<10	N<10	N<10	N<10	N<10	N<10	N<10	N<10	N<10	N<10	N<10	N<10	Learner (Monitored 1-4
Homeless N<10 N<10 N<10 N<10 N<10 N<10 N<10 N<10	N<10 CV	N<10	N<10	N<10	N<10	N<10	N<10	cv	cv	cv	cv	N<10	N<10	N<10	N<10	N<10	N<10	N<10	N<10	N<10	N<10	N<10	N<10	Homeless
Children in N<10 N<10 N<10 N<10 N<10 N<10 N<10 N<10	N<10 CV	N<10	N<10	N<10	N<10	N<10	N<10	cv	cv	cv	cv	N<10	N<10	N<10	N<10	N<10	N<10	N<10	N<10	N<10	N<10	N<10	N<10	
Children with N<10 N<10 N<10 N<10 N<10 N<10 N<10 N<10	N<10 CV	N<10	N<10	N<10	N<10	N<10	N<10	CV	cv	cv	cv	N<10	N<10	N<10	N<10	N<10	N<10	N<10	N<10	N<10	N<10	N<10	N<10	Parent that is Military
Gifted and 88.89 96.55 97.70 60.34 N<10 N<10 N<10 N<10 N<10 N<10 N<10 N<10	N<10 CV	N<10	N<10	N<10	N<10	N<10	N<10	cv	cv	cv	CV	85.90	N<10	N<10	N<10	N<10	N<10	N<10	N<10	60.34	97.70	96.55	88.89	
Female 79.07 49.10 56.68 54.01 N<10 N<10 N<10 N<10 N<10 N<10 N<10 N<	N<10 CV	N<10	N<10	N<10	N<10	N<10	N<10	cv	cv	cv	CV	60.32	N<10	N<10	N<10	N<10	N<10	N<10	N<10	54.01	56.68	49.10	79.07	
Male Students 78.01 51.36 49.31 53.37 N<10 N<10 N<10 N<10 N<10 N<10 N<10 V<0 CV CV N<10 N<10 N<10 N<10 N<10 N<10 N<10 N<10			N-10	N<10	N<10	N<10	N<10	cv	cv	cv	cv	58.74	N<10	N<10	N<10	N<10	N<10	N<10	N<10	53.37	49.31	51.36	78.01	Male Students
Migrant N=10 N=10 N=10 N=10 N=10 N=10 N=10 N=10	N<10 CV	N<10	14-10									N -40												



Van Buren School District - 1705000

**MODULE: Graduation Rates** 

Northridge Middle School - 1705033

		2017-2018			2018-2019			2019-2020	
	School	District	State	School	District	State	School	District	State
Four-Year Graduation Rate									
Four-Year Graduation Rate All Students		87.3 %	89.2 %		89.1 %	87.6 %		90.2 %	88.8 %
Four-Year Graduation Rate African-American		>95%	85.6 %		91.7 %	83.4 %		90.0 %	84.5 %
Four-Year Graduation Rate Asian		>95%	94.7 %		>95%	93.9 %		>95%	93.6 %
Four-Year Graduation Rate Caucasian		86.4 %	91.2 %		87.3 %	89.6 %		88.6 %	90.9 %
Four-Year Graduation Rate Hawaiian/Pacific Islander		N<10	72.6 %		N<10	76.1 %		N<10	70.5 %
Four-Year Graduation Rate Hispanic		85.1 %	85.8 %		>95%	84.7 %		90.9 %	86.8 %
Four-Year Graduation Rate Native American		N<10	84.0 %		N<10	78.6 %		N<10	88.7 %
Four-Year Graduation Rate Two or More Races		>95%	89.9 %		88.5 %	87.1 %		>95%	85.8 %
Four-Year Graduation Rate Economically Disadvantaged		85.0 %	86.8 %		86.2 %	84.8 %		86.7 %	86.3 %
Four-Year Graduation Rate Non-Economically Disadvantaged	N/A	N/A	N/A	N/A	N/A	N/A	N/A	N/A	N/A
Four-Year Graduation Rate Students with Disabilities		80.4 %	84.6 %		85.4 %	82.6 %		70.9 %	84.1 %
Four-Year Graduation Rate Students without Disabilities	N/A	N/A	N/A	N/A	N/A	N/A	N/A	N/A	N/A
Four-Year Graduation Rate Current English Learners (EL)		84.6 %	82.7 %		94.3 %	82.8 %		>95%	84.5 %
Four-Year Graduation Rate Non-English Learners (includes Former EL Monitored 1-4 years)	N/A	N/A	N/A	N/A	N/A	N/A	N/A	N/A	N/A
Four-Year Graduation Rate Homeless		N<10	81.3 %		N<10	75.6 %		N<10	77.6 %
Four-Year Graduation Rate Children in Foster Care		N<10	73.5 %		N<10	68.0 %		N<10	64.6 %
Four-Year Graduation Rate Children with Parent that is Military Connected		N<10	94.3 %		N<10	95.3 %		N<10	94.9 %
Four-Year Graduation Rate Gifted and Talented		N<10	97.8 %		N<10	97.3 %		N<10	97.9 %
Four-Year Graduation Rate Female Students		89.8 %	92.0 %		91.0 %	90.0 %		91.1 %	91.3 %
Four-Year Graduation Rate Male Students		84.8 %	86.6 %		87.3 %	85.2 %		89.1 %	86.4 %
Four-Year Graduation Rate Migrant		85.7 %	82.8 %		>95%	82.6 %		90.0 %	81.1 %
		2017-2018			2018-2019			2019-2020	
	School	District	State	School	District	State	School	District	State
Five-Year Graduation Rate									
Five-Year Graduation Rate All Students		92.1 %	90.7 %		88.5 %	90.2 %		89.8 %	89.0 %
Five-Year Graduation Rate African-American		>95%	87.7 %		>95%	86.8 %		91.7 %	85.1 %
Five-Year Graduation Rate Asian		>95%	94.8 %		>95%	96.3 %		>95%	95.5 %
Five-Year Graduation Rate Caucasian		91.9 %	92.1 %		87.1 %	91.8 %		87.7 %	90.8 %



Five-Year Graduation Rate Hawaiian/Pacific Islander		N<10	76.4 %		N<10	77.1 %		N<10	79.2 %
Five-Year Graduation Rate Hispanic		91.2 %	89.2 %		89.2 %	87.5 %		>95%	86.8 %
Five-Year Graduation Rate Native American		N<10	91.6 %		N<10	85.7 %		N<10	82.7 %
Five-Year Graduation Rate Two or More Races		86.7 %	88.1 %		>95%	90.5 %		92.3 %	88.2 %
Five-Year Graduation Rate Economically Disadvantaged		89.0 %	88.0 %		87.4 %	87.9 %		87.2 %	86.4 %
Five-Year Graduation Rate Non-Economically Disadvantaged	N/A	N/A	N/A	N/A	N/A	N/A	N/A	N/A	N/A
Five-Year Graduation Rate Students with Disabilities		89.8 %	87.7 %		83.9 %	86.7 %		90.0 %	85.2 %
Five-Year Graduation Rate Students without Disabilities	N/A	N/A	N/A	N/A	N/A	N/A	N/A	N/A	N/A
Five-Year Graduation Rate Current English Learners (EL)		>95%	86.3 %		92.1 %	85.3 %		94.3 %	85.2 %
Five-Year Graduation Rate Non-English Learners (includes Former EL Monitored 1-4 years)	N/A	N/A	N/A	N/A	N/A	N/A	N/A	N/A	N/A
Five-Year Graduation Rate Homeless		N<10	88.5 %		N<10	82.7 %		N<10	77.9 %
Five-Year Graduation Rate Children in Foster Care		N<10	87.5 %		N<10	77.3 %		N<10	68.5 %
Five-Year Graduation Rate Children with Parent that is Military Connected		N<10	100.0 %		N<10	94.7 %		N<10	96.2 %
Five-Year Graduation Rate Gifted and Talented		N<10	100.0 %		N<10	97.8 %		N<10	97.6 %
		N<10 92.0 %	100.0 % 92.7 %		N<10 90.0 %	97.8 % 92.7 %		N<10 92.4 %	97.6 % 91.2 %
Talented									

Northridge Middle School - 1705033



Van Buren School District - 1705000

MODULE: College Readiness

MY SCHOOL INFO
SEARCH • COMPARE • INFORM

		2017-2018			2018-2019			2019-2020	
	School	District	State	School	District	State	School	District	State
American College Test (ACT)									
Participation in Grade 11 Statewide ACT Administration		416	31,425		424	31,568		359	28,617
District Provided Remediation for Students Taking ACT								Υ	237
Number of Students Taking ACT in Grades 9- 11		562	40,561		560	39,377		451	34,978
Number of Graduates that have taken ACT in High School		388	29,421		390	29,631		396	29,972
ACT Reading Average		20.54	20.32		20.26	20.18		20.52	20.01
ACT English Average		19.28	19.44		19.79	19.28		19.45	18.96
ACT Math Average		19.39	19.12		19.66	18.91		19.34	18.56
ACT Science Average		19.86	19.95		20.13	19.74		20.16	19.57
ACT Composite Average		19.94	19.86		20.11	19.68		20.02	19.42
The School Performance website at the following link has (https://dese.ade.arkansas.gov/Offices/public-school-ad				://dese.ade.arkans	as.gov/Offices/pub	lic-school-account	ability/school-perf	ormance/report-ca	rd
SAT® by College Board									
Number of Students Taking SAT College Admission Test		2	1,388		8	1,351		4	916
SAT Critical Reading Mean		610	589		545	591		615	592
SAT Math Mean		530	569		555	569		608	573
SAT Writing Mean									
Advanced Placement Courses (AP)									
Number of Students Taking Advanced Placement (AP) Courses		361	29,031		375	28,163		378	28,690
Number of AP Exams Taken		538	45,874		593	46,500		503	37,118
Number of AP Exams Scored 3, 4, or 5		199	15,869		255	16,863		245	16,885
International Baccalaureate Courses									
Number of Students Taking International Baccalaureate Courses			460			367			404
College Going Rates									
All Students		48.9 %	49.1 %		45.3 %	48.8 %		45.5 %	44.3 %
African-American		35.7 %	45.0 %		45.5 %	43.8 %		22.2 %	38.9 %
Hispanic		46.9 %	38.9 %		46.1 %	39.8 %		58.6 %	35.7 %
Caucasian		50.2 %	52.4 %		44.0 %	52.3 %		42.2 %	48.0 %
Economically Disadvantaged		36.4 %	41.3 %		37.7 %	41.2 %		36.9 %	36.9 %
Students with Disabilities		0.0 %	15.1 %		9.1 %	18.3 %		13.3 %	20.2 %
Current English Learners (EL)		37.5 %	24.0 %		31.0 %	25.9 %		18.8 %	22.6 %
Homeless		40.0 %	33.7 %		25.0 %	32.7 %		0.0 %	26.5 %
Children in Foster Care		0.0 %	40.9 %		100.0 %	40.5 %		0.0 %	29.8 %
Children with Parent that is Military Connected		0.0 %	58.9 %		0.0 %	54.1 %		0.0 %	51.9 %
Gifted and Talented		86.1 %	69.8 %		62.9 %	71.8 %		91.7 %	67.1 %

College Credit Accumulation Rates						
All Students	 64.8 %	54.1 %	 59.4 %	56.1 %	 63.0 %	53.9 %
African-American	 40.0 %	37.9 %	 20.0 %	39.4 %	 60.0 %	37.8 %
Hispanic	 61.1 %	49.7 %	 54.8 %	47.5 %	 55.6 %	48.1 %
Caucasian	 63.6 %	58.9 %	 61.4 %	61.4 %	 67.2 %	58.7 %
Economically Disadvantaged	 50.0 %	42.9 %	 53.4 %	44.9 %	 49.3 %	43.8 %
Students with Disabilities	 0.0 %	30.2 %	 40.0 %	23.5 %	 0.0 %	31.9 %
Current English Learners (EL)	 55.6 %	32.5 %	 55.6 %	38.1 %	 14.3 %	33.3 %
Homeless	 23.1 %	35.0 %	 28.6 %	35.5 %	 22.2 %	33.7 %
Children in Foster Care	 0.0 %	51.6 %	 0.0 %	42.0 %	 100.0 %	41.4 %
Children with Parent that is Military Connected	 100.0 %	60.8 %	 0.0 %	60.8 %	 0.0 %	53.5 %
Gifted and Talented	 72.7 %	76.5 %	 86.1 %	71.2 %	 65.7 %	73.2 %

<sup>\*</sup> The College Credit Accumulation Rate definition from the U.S. Department of Education gives high school graduates two years at an institution of higher education to complete at least one year's worth of college credit that is applicable to a degree. Students graduating in the last school year listed have not yet had two years to complete a year of college credit. Only a basic level of suppression had been applied to CGR adatasets.

Northridge Middle School - 1705033



Van Buren School District - 1705000

**MODULE: School Performance** 

		2047 2040			2040 2040			2040 2080	
		2017-2018			2018-2019			2019-2020	
	School	District	State	School	District	State	School	District	State
School Performance Rating	В	N/A	N/A	Α	N/A	N/A	CV	N/A	N/A
Overall ESSA ndex Score	75.15	N/A	N/A	76.68	N/A	N/A	CV	N/A	N/A
The following link hattps://dese.ade.ark https://dese.ade.ark https://dese.ade.ard)	kansas.gov/Offi	ces/public-school	l-accountability/						
Count of Schools with Rating = A		3	152		3	169		cv	CV
Count of Schools with Rating = B		2	313		3	311		cv	CV
Count of Schools with Rating = C		6	380		5	358		CV	CV
Count of Schools with Rating = D		0	145		0	150		cv	CV
Count of Schools with Rating = F		0	44		0	38		cv	CV
CV is shown inst nave a statewide 2019-2020 due t	summative a	ssessment in s							
District Provide	s Textbook	s or Digital Re	sources for	all Pupils					
District Provides Fextbooks or Digital Resources for all Pupils		Y	100 %		Y	100 %		Y	100 %
Annual Accredi	tation Status	S							
Accredited	Y	12	1,046	Y	11	1,053	Y	11	1,045
Accredited Cited	N	0	5	N	0	0	N	0	1
Accredited Probationary	N	0	1	N	0	1	N	0	0
Attendance Ra	te								
Attendance Rate All Students	95.17 %	93.36 %	93.92 %	95.79 %	95.1 %	94.11 %	95.43 %	94.65 %	94.03
Attendance Rate African	94.9 %	93.68 %	93.83 %	95.62 %	94.7 %	93.87 %	94.52 %	94.23 %	93.57

American

Attendance Rate Hispanic	96.51 %	94.48 %	93.95 %	96.09 %	95.92 %	94.25 %	96.82 %	95.25 %	94.33 %
Attendance Rate Caucasian	94.32 %	92.96 %	93.53 %	95.38 %	94.68 %	93.68 %	95.22 %	94.38 %	93.76 %
Attendance Rate Economically Disadvantaged	95.3 %	92.75 %	93.65 %	95.61 %	94.85 %	93.83 %	95.06 %	94.09 %	93.73 %
Attendance Rate Non- Economically Disadvantaged	94.98 %	93.49 %	93.63 %	96.03 %	95.68 %	93.67 %	96.01 %	95.66 %	93.72 %
Attendance Rate Students with Disabilities	95.15 %	94.14 %	93.8 %	95.88 %	94.96 %	93.91 %	94.54 %	94.46 %	93.8 %
Attendance Rate Students without Disabilities	95.18 %	93.29 %	93.93 %	95.76 %	95.17 %	94.16 %	95.64 %	94.73 %	94.06 %
Attendance Rate English Learners (EL)	96.17 %	94.69 %	94.79 %	95.55 %	96.12 %	94.72 %	96.71 %	95.5 %	94.42 %
Attendance Rate Non-EL (includes Former EL Monitored 1-4 years)	96.23 %	94.71 %	94.96 %	95.52 %	96.29 %	95.05 %	96.94 %	95.76 %	94.84 %
Attendance Rate Former EL (Monitored 1-4 years)	N<10	95.15 %	95.64 %	95.36 %	96.98 %	95.75 %	97.34 %	96.54 %	95.78 %
Attendance Rate Homeless		83.36 %	90.32 %	N<10	88.16 %	90.33 %	%	83.44 %	89.74 %
Attendance Rate Children in Foster Care	N<10	95.9 %	92.95 %		94.96 %	92.7 %	88 %	94.39 %	92.7 %
Attendance Rate Children with Parent on Active Military Duty	N<10	94.76 %	94.51 %	N<10	95.47 %	94.92 %	96.67 %	96.39 %	95.18 %
Attendance Rate Gifted and Talented	96.56 %	94.81 %	95.79 %	96.92 %	95.95 %	95.95 %	97.24 %	96.64 %	95.94 %
Attendance Rate Female Students	95.15 %	92.84 %	93.83 %	95.65 %	95.1 %	94.06 %	95.22 %	94.79 %	93.99 %
Attendance Rate Male Students	95.19 %	93.76 %	93.96 %	95.92 %	95.06 %	94.15 %	95.62 %	94.47 %	94.05 %
Attendance Rate Migrant	N<10	93.87 %	92.07 %	N<10	95.33 %	91.92 %	94.87 %	94.49 %	91.49 %



Dropout Rate		2.20 %	2.36 %		2.10 %	2.00 %		1.18 %	1.31 %
College Remed	iation Rate								
College Remediation Rate		64.4 %	62.8 %		57.7 %	64.9 %		59.1 %	67.1 %
Enrollment									
October 1 Enrollment	616	5,798	479,258	618	5,732	478,318	650	5,637	479,432



Van Buren School District - 1705000

**MODULE: School Environment** 

MY SCHOOL INFO
SEARCH • COMPARE • INFORM

					2018-2019			2019-2020	
	School	District	State	School	District	State	School	District	State
Discipline Policies Distributed to Parents	Y	100 %	100 %	Y	100 %	100 %	Υ	100 %	100 %
Discipline Training Provided to Staff	Y	100 %	100 %	Y	100 %	100 %	Y	100 %	100 %
Parental Involvement Plan Adopted	Y	100 %	100 %	Y	100 %	100 %	Y	100 %	100 %
District Alternative Learning Environment Compliance		Y	100 %		Y	100 %		Y	100 %
Expulsions	1	6	979		15	926		1	617
Weapons Incidents	4	13	840	3	20	787		7	660
Staff Assaults			852		2	744		1	687
Student Assaults		1	3,339		8	2,761		21	3,112
Referrals to Law Enforcement			66		0	95		0	55

## Civil Rights Data Collection (CRDC) 2016-2017

10

School-

related Arrests

	Chronic Absences	In-School Suspensions	Out-of- School Suspensions	Expulsions	Incidents of Violence	Referrals to Law Enforcement	School- Related Arrests
All Students	110	86	46	RV	RV	RV	RV
African-American	RV	RV	RV	RV		RV	RV
Hispanic	RV	RV	RV	RV		RV	RV
Caucasian	89	71	31	RV		RV	RV
Economically Disadvantaged							
Students with Disabilities	18	14	RV	RV		RV	RV
English Learner	RV	RV	RV	RV		RV	RV
Male	64	65	34	RV		RV	RV
Female	46	21	12	RV		RV	RV

0

30

0

9



Civil Rights Data Collection (CRDC) 2016-2017										
	Pre-K Enrollment	Percentage in Pre-K	AP Enrollment	IB Enrollment	Concurrent Enrollment	Percentage in AP/IB/Concurrent				
All Students	RV	0.00 %	RV	RV	RV	0.00 %				
African-American	RV	0.00 %	RV	RV	RV	0.00 %				
Hispanic	RV	0.00 %	RV	RV	RV	0.00 %				
Caucasian	RV	0.00 %	RV	RV	RV	0.00 %				
Economically Disadvantaged										
Students with Disabilities	RV	0.00 %	RV	RV	RV	0.00 %				
English Learner	RV	0.00 %	RV	RV	RV	0.00 %				
Male	RV	0.00 %	RV	RV	RV	0.00 %				
Female	RV	0.00 %	RV	RV	RV	0.00 %				

Link for Civil Rights Data Collection: https://ocrdata.ed.gov/ (https://ocrdata.ed.gov/)

The CRDC is required by the Office for Civil Rights. CRDC collects data on key education and civil rights issues in the nation's public schools. It collects a variety of information on enrollment, programs, and services, most of which is disaggregated into the subgroups of race/ethnicity, sex, limited English proficiency, and disability. The latest CRDS data is from year 2016-2017.



MODULE: Retention

		2017-2018			2018-2019			2019-2020	
	School	District	State	School	District	State	School	District	State
Number of Students Retained at Grade 1	0	2	1,085	0	1	948	0	0	597
Percent of Students Retained at Grade 1	0.00 %	0.46 %	2.95 %	0.00 %	0.25 %	2.58 %	0.00 %	0.00 %	1.63 %
Number of Students Retained at Grade 2	0	1	369	0	0	338	0	0	239
Percent of Students Retained at Grade 2	0.00 %	0.21 %	1.00 %	0.00 %	0.00 %	0.94 %	0.00 %	0.00 %	0.66 %
Number of Students Retained at Grade 3	0	0	158	0	0	133	0	0	88
Percent of Students Retained at Grade 3	0.00 %	0.00 %	0.42 %	0.00 %	0.00 %	0.36 %	0.00 %	0.00 %	0.24 %
Number of Students Retained at Grade 4	0	0	86	0	0	59	0	0	35
Percent of Students Retained at Grade	0.00 %	0.00 %	0.22 %	0.00 %	0.00 %	0.16 %	0.00 %	0.00 %	0.10 %

Number of Students Retained at Grade 5	0	0	74	0	0	53	0	0	34
Percent of Students Retained at Grade 5	0.00 %	0.00 %	0.19 %	0.00 %	0.00 %	0.14 %	0.00 %	0.00 %	0.09 %
Number of Students Retained at Grade 6	0	1	139	0	1	129	0	0	59
Percent of Students Retained at Grade 6	0.00 %	0.23 %	0.38 %	0.00 %	0.22 %	0.33 %	0.00 %	0.00 %	0.15 %
Number of Students Retained at Grade	0	0	209	0	0	208	0	0	87
Percent of Students Retained at Grade	0.00 %	0.00 %	0.57 %	0.00 %	0.00 %	0.57 %	0.00 %	0.00 %	0.22 %
Number of Students Retained at Grade 3	0	0	222	0	0	169	0	0	110
Percent of Students Retained at Grade	0.00 %	0.00 %	0.61 %	0.00 %	0.00 %	0.46 %	0.00 %	0.00 %	0.30 %



**MODULE: Teacher Quality** 

Northridge Middle School - 1705033

					2018-2019			2019-2020	
	School	District	State	School	District	State	School	District	State
Percentage of Teachers Certified (Licensed)	100.0 %	92.0 %	96.8 %	100.0 %	92.1 %	95.9 %	100.0 %	91.5 %	93.1 %
Percentage of Teachers having Bachelor's Degree as Highest Degree Awarded	66.0 %	74.0 %	53.0 %	63.0 %	74.0 %	52.0 %	59.0 %	73.0 %	51.0 %
Percentage of Teachers having Master's Degree as Highest Degree Awarded	34.0 %	25.0 %	42.0 %	37.0 %	25.0 %	43.0 %	41.0 %	26.0 %	44.0 %
Percentage of Teachers with Advanced Degree	0.0 %	1.0 %	1.0 %	0.0 %	1.0 %	1.0 %	0.0 %	1.0 %	1.0 %
	School	District	State	School	District	State	School	District	State
All Economic Levels (All Quartiles All Schoo	ols)								
Number of Teachers (Certified Teachers)	47	511	41,834	47	488	42,200	51	400	43,029
Number of Teachers Required to Receive a Summative Evaluation this year under Teacher Excellence and Support System	16	134	8,035			6,952	14	134	5,362
Number of Teachers Effective or Above under Teacher Excellence and Support System	16	134	7,845			6,731	14	134	5,156
Number Certified by National Board for Professional Teaching Standards	1	31	2,287	2	44	2,377	4	37	2,179
Number of Teachers Teaching with Provisional License							0	3	532
Percentage of Teachers Teaching with Provisional License							0.0 %	0.8 %	1.2 %
Number of Teachers Teaching with Emergency Teaching Permit							0	0	740
Percentage of Teachers Teaching with Emergency Teaching Permit							0.0 %	0.0 %	1.7 %
Number of Teachers Teaching with Emergency or Provisional Credentials							0	3	1,272
Percentage of Teachers Teaching with Emergency or Provisional Credentials							0.0 %	0.8 %	1.7 %
Number of Teachers Teaching with Licensure Exceptions (AWL, CWL or SOI) *							0	29	1,482
Percentage of Teachers Teaching with Licensure Exceptions (AWL, CWL or SOI)							0.0 %	7.3 %	3.4 %
Number of Teachers Teaching Out-of-field on Additional Licensure Plan (ALP)							2	21	2,063
Percentage of Teachers Teaching Out-of-field on Additional Licensure Plan (ALP)							3.9 %	5.3 %	4.8 %
Number of Inexperienced Teachers	8	192	7,134	8	61	7,348	7	99	13,902
Percentage of Teachers who are Inexperienced	17.0 %	37.6 %	17.1 %	17.0 %	12.5 %	17.4 %	13.7 %	24.8 %	32.3 %
Number of Teachers, Principals, and Assistant Principals	49	534	43,663	49	510	1,862	53	423	45,458
Number of Inexperienced Teachers, Principals, and Assistant Principals		192					7	101	14,024

Percentage of Teachers, Principals, and Assistant Principals who are Inexperienced		36.0 %					13.2 %	23.9 %	30.9 %
*AWL - Act 1240 Waive Licensure, CWL - Charte	r School Waive	e Licensure, SOI	- Schools of Inn	ovation					
	School	District	State	School	District	State	School	District	State
High Poverty (Highest Quartile of Schools F	ree and Red	uced Lunch Per	rcentage)						
Number of Teachers (Certified Teachers)		21	9,078			6,990			9,862
Number of Teachers Required to Receive a Summative Evaluation this year under Teacher Excellence and Support System			1,324			875			879
Number of Teachers Effective or Above under Teacher Excellence and Support System			1,262			819			825
Number Certified by National Board for Professional Teaching Standards			339			251			373
Number of Teachers Teaching with Provisional License									181
Percentage of Teachers Teaching with Provisional License									1.8 %
Number of Teachers Teaching with Emergency Feaching Permit									259
Percentage of Teachers Teaching with Emergency Teaching Permit									2.6 %
Number of Teachers Teaching with Emergency or Provisional Credentials									440
Percentage of Teachers Teaching with Emergency or Provisional Credentials									4.5 %
Number of Teachers Teaching with Licensure Exceptions (AWL, CWL or SOI) *									675
Percentage of Teachers Teaching with Licensure Exceptions (AWL, CWL or SOI)									6.8 %
Number of Teachers Teaching Out-of-field on Additional Licensure Plan (ALP)									499
Percentage of Teachers Teaching Out-of-field on Additional Licensure Plan (ALP)									5.1 %
Number of Inexperienced Teachers		1	1,747			1,367			3,86
ercentage of Teachers who are nexperienced		4.8 %	19.2 %			19.6 %			39.2
Number of Teachers, Principals, and Assistant Principals		23	9,504			302			10,43
lumber of Inexperienced Teachers, Principals, and Assistant Principals									3,89
Percentage of Teachers, Principals, and Assistant Principals who are Inexperienced									37.3
AWL - Act 1240 Waive Licensure, CWL - Charte	r School Waive	e Licensure, SOI	- Schools of Inn	ovation					
	School	District	State	School	District	State	School	District	Stat
ow Poverty (Lowest Quartile of Schools Fr	ee and Redu	ced Lunch Perd	entage)						
Number of Teachers (Certified Teachers)		64	12,453	47	73	14,212			12,54
Number of Teachers Required to Receive a Summative Evaluation this year under Feacher Excellence and Support System		7	2,507			2,466			1,58

Number of Teachers Effective or Above under Teacher Excellence and Support System	 7	2,464			2,407	 	1,514
Number Certified by National Board for Professional Teaching Standards	 10	877	2	13	1,085	 	831
Number of Teachers Teaching with Provisional License	 					 	109
Percentage of Teachers Teaching with Provisional License	 					 	0.9 %
Number of Teachers Teaching with Emergency Teaching Permit	 					 	94
Percentage of Teachers Teaching with Emergency Teaching Permit	 					 	0.7 %
Number of Teachers Teaching with Emergency or Provisional Credentials	 					 	203
Percentage of Teachers Teaching with Emergency or Provisional Credentials	 					 	1.6 %
Number of Teachers Teaching with Licensure Exceptions (AWL, CWL or SOI) *	 					 	301
Percentage of Teachers Teaching with Licensure Exceptions (AWL, CWL or SOI)	 					 	2.4 %
Number of Teachers Teaching Out-of-field on Additional Licensure Plan (ALP)	 					 	493
Percentage of Teachers Teaching Out-of-field on Additional Licensure Plan (ALP)	 					 	3.9 %
Number of Inexperienced Teachers	 2	1,926	8	11	2,422	 	3,570
Percentage of Teachers who are Inexperienced	 3.1 %	15.5 %	17.0 %	15.1 %	17.0 %	 	28.5 %
Number of Teachers, Principals, and Assistant Principals	 67	12,978	49	77	643	 	13,210
Number of Inexperienced Teachers, Principals, and Assistant Principals	 					 	3,597
Percentage of Teachers, Principals, and Assistant Principals who are Inexperienced	 					 	27.2 %

\*AWL - Act 1240 Waive Licensure, CWL - Charter School Waive Licensure, SOI - Schools of Innovation

	2017-20		2018-20		2019-2020 District		
	Distri	ct	Distri	ct			
School Board Training							
	School Board Member	Hours of Training	School Board Member	Hours of Training	School Board Member	Hours of Training	
	Kevin Bell	Kevin Bell 11.00		10.50	Kevin Bell	21.00	
	Theresa Bell	20.75	Theresa Bell	17.75	Theresa Bell	28.75	
	Bob Freeman	0.00	Bob Freeman	34.50	Bob Freeman	45.00	
	Lance Lanier	10.00	Lance Lanier	33.75	Lance Lanier	43.75	
	Christy Mayo			23.25	Christy Mayo	34.25	
	Candice Settle-Beshears			16.50	Candice Settle-Beshears	33.00	
	Carman Young	21.25	Carman Young	23.25	Carman Young	34.25	



Van Buren School District - 1705000

**MODULE: School Expenditures** 

		2047 2049					2010 2000			
		2017-2018			2018-2019			2019-2020		
	School	District	State	School	District	State	School	District	State	
State and Local Expend	litures									
State and Local Personnel Expenditures	\$3,842,457	\$35,743,511	\$2,960,908,776	\$3,898,270	\$35,428,484	\$3,000,419,199	\$4,101,507	\$36,345,034	\$3,057,685,304	
State and Local Non- Personnel Expenditures	\$734,078	\$8,979,691	\$990,242,548	\$855,720	\$9,510,709	\$1,026,560,444	\$716,209	\$8,560,020	\$973,723,400	
State and Local Grand Total Expenditures	\$4,576,535	\$44,723,203	\$3,951,151,324	\$4,753,990	\$44,939,193	\$4,026,979,643	\$4,817,716	\$44,905,054	\$4,031,408,703	
State and Local Personnel Per-pupil Expenditures	\$6,282	\$6,202	\$6,231	\$6,284	\$6,201	\$6,316	\$6,256	\$6,456	\$6,419	
State and Local Non- Personnel Per-pupil Expenditures	\$1,200	\$1,558	\$2,084	\$1,379	\$1,665	\$2,161	\$1,092	\$1,521	\$2,044	
State and Local Perpupil Expenditures	\$7,482	\$7,760	\$8,315	\$7,663	\$7,866	\$8,477	\$7,348	\$7,977	\$8,463	
	School	District	State	School	District	State	School	District	State	
Federal Expenditures										
Federal Personnel Expenditures	\$500,497	\$5,051,767	\$608,514,045	\$580,366	\$5,240,337	\$622,312,827	\$575,064	\$5,470,751	\$630,872,733	
Federal Non-Personnel Expenditures	\$175,007	\$1,960,500	\$151,320,564	\$168,425	\$1,880,982	\$157,024,285	\$204,984	\$2,068,816	\$152,961,414	
Federal Grand Total Expenditures	\$675,504	\$7,012,267	\$759,834,609	\$748,791	\$7,121,319	\$779,337,112	\$780,047	\$7,539,567	\$783,834,148	
Federal Personnel Per- pupil Expenditures	\$818	\$877	\$1,281	\$936	\$917	\$1,310	\$877	\$972	\$1,324	
Federal Non-Personnel Per-pupil Expenditures	\$286	\$340	\$318	\$272	\$329	\$331	\$313	\$368	\$321	
Federal Per-pupil Expenditures	\$1,104	\$1,217	\$1,599	\$1,207	\$1,246	\$1,641	\$1,190	\$1,339	\$1,646	
	School	District	State	School	District	State	School	District	State	
Total Expenditures										
Total Personnel Expenditures	\$4,342,954	\$40,795,278	\$3,569,422,821	\$4,478,636	\$40,668,821	\$3,622,732,026	\$4,676,571	\$41,815,785	\$3,688,558,037	
Total Non-Personnel Expenditures	\$909,086	\$10,940,192	\$1,141,563,112	\$1,024,146	\$11,391,691	\$1,183,584,728	\$921,192	\$10,628,836	\$1,126,684,814	



Total Grand Total Expenditures	\$5,252,040	\$51,735,470	\$4,710,985,933	\$5,502,781	\$52,060,512	\$4,806,316,754	\$5,597,764	\$52,444,621	\$4,815,242,851
Total Personnel Perpupil Expenditures	\$7,100	\$7,078	\$7,511	\$7,220	\$7,118	\$7,626	\$7,133	\$7,428	\$7,744
Total Non-Personnel Per-pupil Expenditures	\$1,486	\$1,898	\$2,402	\$1,651	\$1,994	\$2,491	\$1,405	\$1,888	\$2,365
Total Per-pupil Expenditures	\$8,587	\$8,977	\$9,914	\$8,871	\$9,112	\$10,117	\$8,538	\$9,316	\$10,109

<sup>\*</sup> Personnel Expenditures Salaries and Employee Benefits (Object Series 100 and 200)

<sup>\*\*</sup> Non-Personnel Expenditures = Personnel Expenditures subtracted from Total Expenditures.

		2017-201	18		2018-201			2019-202	20
	School	District	State	School	District	State	School	District	State
Mills Voted		42.6	38.4		42.6	38.5		42.6	38.8
Average Teacher Salary		\$50,318	\$49,840		\$51,731	\$50,295		\$53,048	\$51,336
Extracurricular Expenditures		\$4,585,507	\$187,202,332		\$4,608,569	\$188,643,761		\$3,991,558	\$201,696,124
Capital Expenditures		\$4,191,955	\$573,071,733		\$11,580,875	\$728,022,446		\$8,533,115	\$728,645,955
Debt Service Expenditures		\$5,089,631	\$294,033,249		\$5,082,321	\$317,051,272		\$4,661,161	\$312,921,645
Free and Redu	ced Meal	S							
Percent of Students Eligible for Free and Reduced Meals	52.3 %	61.2 %	60.2 %	48.5 %	59.4 %	59.6 %	51.7 %	59.6 %	60.2 %
State Free and Reduced- Price Meal Rate††			60.6 %			59.7 %			61.0 %
National Free and Reduced- Price Meal Rate†			57.9 %			56.9 %			57.5 %

<sup>†</sup> Source: FNS National databank.

<sup>††</sup> State Free and Reduced Meal Rate includes preschool and adult education students.



2019-2020 LEA# 1705033

Northridge Middle School - 1705033

Van Buren School District - 1705000

**MODULE: Alternatively Tested** 

				2018-2019			2019-2020			
	ELA	Math	Science	ELA	Math	Science	ELA	Math	Science	
Grade 6	RV	RV	RV	RV	RV	RV	cv	cv	cv	
Grade 7	RV	RV	RV	RV	RV	RV	cv	CV	cv	
Grade 8	RV	RV	RV	RV	RV	RV	cv	CV	cv	
Grade 10			RV				cv	cv	cv	

Dynamic Learning Maps assessments were not given in school year 2019-2020 due to the COVID-19 outbreak.



Van Buren School District - 1705000

MODULE: Crosstab - ACT Aspire

2019-2020

% Tested % In Need % Close % Ready % Exceeds of Support

			2019-2020		
	% Tested	% In Need of Support	% Close	% Ready	% Exceeds
Grade 6 English Language Arts (ELA)					
All	cv	cv	CV	cv	CV
Students with Disabilities	cv	cv	CV	cv	CV
Students without Disabilities	cv	cv	CV	cv	CV
English Learner	cv	cv	CV	cv	CV
Non-English Learner	cv	cv	CV	cv	CV
English Learner Students with Disabilities	cv	cv	CV	cv	CV
English Learner Students without Disabilities	cv	cv	CV	cv	CV
Non-English Learner Students with Disabilities	cv	cv	CV	cv	CV
Non-English Learner Students without Disabilities	cv	cv	CV	cv	CV
Female	cv	cv	CV	cv	CV
Female Students with Disabilities	cv	cv	CV	cv	CV
Female Students without Disabilities	cv	cv	CV	cv	CV
Female English Learner	cv	cv	CV	cv	CV
Female Non-English Learner	cv	cv	cv	cv	cv
Female English Learner with Disabilities	cv	cv	CV	cv	CV
Female English Learner without Disabilities	cv	cv	CV	cv	CV
Female Non-English Learner with Disabilities	cv	cv	CV	cv	CV
Female Non-English Learner without Disabilities	cv	cv	cv	cv	cv
Male	CV	CV	CV	CV	CV
Male Students with Disabilities	cv	cv	CV	cv	CV
Male Students without Disabilities	CV	cv	cv	cv	cv
Male English Learner	CV	cv	cv	cv	cv
Male Non-English Learner	CV	CV	CV	CV	CV
Male English Learner with Disabilities	cv	cv	cv	cv	cv
Male English Learner without Disabilities	cv	cv	cv	cv	cv
Male Non-English Learner with Disabilities	CV	cv	cv	cv	cv
Male Non-English Learner without Disabilities	CV	CV	CV	CV	CV
African-American	CV	cv	cv	cv	cv
African-American Students with Disabilities	CV	cv	cv	cv	cv
African-American Students without Disabilities	CV	cv	cv	cv	cv
African-American Non-English Learner	CV	cv	cv	CV	CV
African-American Non-English Learner with Disabilities	cv	cv	cv	cv	cv
African-American Non-English Learner without Disabilities	CV	cv	cv	CV	cv
African-American Female	CV	cv	CV	cv	cv
African-American Female with Disabilities	CV	cv	CV	cv	cv
African-American Female without Disabilities	CV	cv	cv	cv	cv
African-American Female Non-English Learner	CV	cv	CV	cv	cv
African-American Female Non-English Learner with Disabilities	cv	cv	cv	cv	cv

	2019-2020					
African-American Female Non-English Learner without Disabilities	cv	cv	cv	cv	cv	
African-American Male	cv	cv	cv	cv	cv	
African-American Male with Disabilities	cv	cv	CV	CV	cv	
African-American Male without Disabilities	cv	cv	cv	cv	CV	
African-American Male Non-English Learner	cv	CV	cv	cv	cv	
African-American Male Non-English Learner with Disabilities	cv	CV	CV	CV	CV	
African-American Male Non-English Learner without Disabilities	cv	CV	cv	cv	cv	
Hispanic	cv	CV	CV	CV	CV	
Hispanic Students with Disabilities	cv	CV	CV	CV	CV	
Hispanic Students without Disabilities	cv	CV	CV	CV	CV	
Hispanic English Learner	cv	CV	cv	cv	cv	
Hispanic Non-English Learner	cv	CV	cv	cv	cv	
Hispanic English Learner with Disabilities	cv	CV	cv	cv	cv	
Hispanic English Learner without Disabilities	cv	CV	cv	cv	cv	
Hispanic Non-English Learner with Disabilities	cv	cv	cv	CV	cv	
Hispanic Non-English Learner without Disabilities	cv	cv	cv	CV	cv	
Hispanic Female	cv	cv	cv	CV	cv	
Hispanic Female with Disabilities	cv	cv	cv	CV	cv	
Hispanic Female without Disabilities	CV	CV	CV	CV	cv	
Hispanic Female English Learner	CV	CV	CV	CV	cv	
Hispanic Female Non-English Learner	CV	CV	CV	CV	cv	
Hispanic Female English Learner with Disabilities	CV	CV	CV	CV	cv	
Hispanic Female English Learner without Disabilities	CV	CV	CV	CV	cv	
Hispanic Female Non-English Learner with Disabilities	CV	CV	CV	CV	cv	
Hispanic Female Non-English Learner without Disabilities	cv	cv	cv	CV	cv	
Hispanic Male	cv	cv	cv	CV	cv	
Hispanic Male with Disabilities	CV	CV	CV	CV	cv	
Hispanic Male without Disabilities	CV	CV	CV	CV	cv	
Hispanic Male English Learner	CV	CV	CV	CV	cv	
Hispanic Male Non-English Learner	CV	CV	CV	CV	cv	
Hispanic Male English Learner with Disabilities	cv	CV	CV	CV	CV	
Hispanic Male English Learner without Disabilities	CV	CV	CV	CV	cv	
Hispanic Male Non-English Learner with Disabilities	CV	CV	CV	CV	cv	
Hispanic Male Non-English Learner without Disabilities	CV	CV	CV	CV	cv	
Caucasian	cv	CV	CV	CV	CV	
Caucasian Students with Disabilities	CV	CV	CV	CV	cv	
Caucasian Students without Disabilities	CV	CV	CV	CV	cv	
Caucasian English Learner	cv	CV	CV	CV	CV	
Caucasian Non-English Learner	CV	CV	CV	CV	cv	
Caucasian English Learner without Disabilities	CV	CV	CV	CV	cv	
Caucasian Non-English Learner with Disabilities	CV	CV	CV	CV	cv	
Caucasian Non-English Learner without Disabilities	CV	CV	cv	CV	CV	
Caucasian Female	cv	cv	cv	cv	cv	



			2019-20	)20	
Caucasian Female with Disabilities	cv	cv	CV	cv	cv
Caucasian Female without Disabilities	cv	cv	CV	CV	CV
Caucasian Female English Learner	cv	cv	CV	CV	CV
Caucasian Female Non-English Learner	CV	CV	cv	CV	CV
Caucasian Female English Learner without Disabilities	CV	CV	cv	CV	cv
Caucasian Female Non-English Learner with Disabilities	cv	cv	CV	CV	CV
Caucasian Female Non-English Learner without Disabilities	CV	CV	cv	CV	CV
Caucasian Male	CV	cv	CV	CV	CV
Caucasian Male with Disabilities	CV	cv	CV	CV	cv
Caucasian Male without Disabilities	cv	cv	CV	CV	CV
Caucasian Male Non-English Learner	CV	CV	cv	CV	CV
Caucasian Male Non-English Learner with Disabilities	CV	CV	cv	CV	CV
Caucasian Male Non-English Learner without Disabilities	CV	CV	cv	CV	cv



**MODULE: Crosstab - ACT Aspire** 

% Tested % In Need % Close % Ready % Exceeds of Support **Grade 6 Mathematics** All C۷ CV CV CV CV Students with Disabilities CV CV CV CV CV Students without Disabilities CV CV CV CV CV English Learner CV CV CV CV CV cv CV cv CV Non-English Learner CV CV CV CV CV CV English Learner Students with Disabilities English Learner Students without Disabilities C۷ CV C۷ C۷ CV C۷ CV Non-English Learner Students with Disabilities CV CV CV Non-English Learner Students without Disabilities C۷ CV CV C۷ CV cv CV Female CV CV CV Female Students with Disabilities CV CV CV CV CV Female Students without Disabilities CV CV CV CV CV cv CV cv CV Female English Learner CV CV Female Non-English Learner CV CV CV CV Female English Learner with Disabilities C۷ CV cv C۷ CV Female English Learner without Disabilities CV cv CV C۷ CV Female Non-English Learner with Disabilities C۷ CV CV C۷ CV CV Female Non-English Learner without Disabilities CV CV CV CV CV CV Male CV CV CV Male Students with Disabilities CV CV CV CV CV Male Students without Disabilities cv CV cv CV CV C۷ CV CV CV Male English Learner CV Male Non-English Learner C۷ CV C۷ C۷ CV CV Male English Learner with Disabilities CV CV CV cv Male English Learner without Disabilities CV CV cv CV CV CV Male Non-English Learner with Disabilities CV CV CV CV Male Non-English Learner without Disabilities CV CV CV CV CV CV CV CV African-American CV CV African-American Students with Disabilities C۷ CV CV cv CV African-American Students without Disabilities CV CV CV CV CV African-American Non-English Learner C۷ CV CV C۷ CV C۷ cv C۷ CV African-American Non-English Learner with Disabilities CV African-American Non-English Learner without Disabilities CV CV CV CV CV African-American Female CV CV CV CV CV CV African-American Female with Disabilities CV CV CV CV African-American Female without Disabilities CV CV CV CV CV

cv

CV

cv

CV

CV

CV

CV

CV

cv

CV

African-American Female Non-English Learner

	2019-2020					
African-American Female Non-English Learner without Disabilities	cv	cv	cv	cv	cv	
African-American Male	CV	cv	CV	CV	cv	
African-American Male with Disabilities	CV	cv	CV	CV	cv	
African-American Male without Disabilities	cv	cv	cv	cv	CV	
African-American Male Non-English Learner	cv	cv	cv	cv	CV	
African-American Male Non-English Learner with Disabilities	cv	CV	CV	CV	CV	
African-American Male Non-English Learner without Disabilities	cv	CV	cv	CV	cv	
Hispanic	cv	CV	CV	CV	CV	
Hispanic Students with Disabilities	cv	CV	CV	CV	CV	
Hispanic Students without Disabilities	cv	CV	CV	CV	CV	
Hispanic English Learner	cv	CV	cv	CV	cv	
Hispanic Non-English Learner	cv	CV	cv	CV	cv	
Hispanic English Learner with Disabilities	cv	CV	cv	CV	cv	
Hispanic English Learner without Disabilities	cv	CV	cv	CV	cv	
Hispanic Non-English Learner with Disabilities	CV	cv	cv	cv	cv	
Hispanic Non-English Learner without Disabilities	CV	cv	cv	cv	cv	
Hispanic Female	CV	cv	cv	cv	cv	
Hispanic Female with Disabilities	CV	cv	cv	cv	cv	
Hispanic Female without Disabilities	CV	CV	CV	CV	cv	
Hispanic Female English Learner	CV	CV	CV	CV	cv	
Hispanic Female Non-English Learner	CV	CV	CV	CV	cv	
Hispanic Female English Learner with Disabilities	CV	CV	CV	CV	cv	
Hispanic Female English Learner without Disabilities	CV	CV	CV	CV	cv	
Hispanic Female Non-English Learner with Disabilities	CV	CV	CV	CV	cv	
Hispanic Female Non-English Learner without Disabilities	CV	cv	cv	cv	cv	
Hispanic Male	cv	cv	cv	cv	CV	
Hispanic Male with Disabilities	CV	cv	CV	CV	cv	
Hispanic Male without Disabilities	CV	cv	cv	cv	cv	
Hispanic Male English Learner	CV	cv	cv	cv	cv	
Hispanic Male Non-English Learner	cv	cv	cv	cv	CV	
Hispanic Male English Learner with Disabilities	CV	cv	cv	cv	cv	
Hispanic Male English Learner without Disabilities	CV	cv	cv	cv	cv	
Hispanic Male Non-English Learner with Disabilities	CV	cv	cv	cv	cv	
Hispanic Male Non-English Learner without Disabilities	cv	cv	CV	cv	cv	
Caucasian	cv	cv	CV	cv	cv	
Caucasian Students with Disabilities	cv	cv	CV	cv	cv	
Caucasian Students without Disabilities	cv	cv	CV	cv	cv	
Caucasian English Learner	cv	cv	CV	cv	cv	
Caucasian Non-English Learner	cv	cv	CV	cv	cv	
Caucasian English Learner without Disabilities	CV	cv	cv	cv	CV	
Caucasian Non-English Learner with Disabilities	cv	cv	CV	cv	cv	
Caucasian Non-English Learner without Disabilities	cv	cv	CV	CV	cv	
Caucasian Female	CV	CV	cv	CV	cv	



			2019-20	20	
Caucasian Female with Disabilities	cv	cv	cv	cv	cv
Caucasian Female without Disabilities	CV	CV	cv	cv	cv
Caucasian Female English Learner	CV	cv	CV	CV	CV
Caucasian Female Non-English Learner	CV	cv	CV	CV	CV
Caucasian Female English Learner without Disabilities	CV	CV	cv	CV	cv
Caucasian Female Non-English Learner with Disabilities	CV	CV	cv	cv	cv
Caucasian Female Non-English Learner without Disabilities	CV	cv	CV	CV	CV
Caucasian Male	CV	cv	CV	CV	CV
Caucasian Male with Disabilities	CV	cv	cv	CV	CV
Caucasian Male without Disabilities	CV	CV	cv	cv	cv
Caucasian Male Non-English Learner	CV	CV	cv	cv	cv
Caucasian Male Non-English Learner with Disabilities	CV	CV	cv	cv	cv
Caucasian Male Non-English Learner without Disabilities	CV	CV	cv	cv	cv



Van Buren School District - 1705000

			2019-2020		
	% Tested	% In Need of Support	% Close	% Ready	% Exceeds
Grade 6 Science					
All	CV	cv	cv	CV	CV
Students with Disabilities	cv	CV	CV	CV	cv
Students without Disabilities	CV	CV	CV	CV	CV
English Learner	cv	CV	cv	CV	cv
Non-English Learner	CV	CV	cv	CV	cv
English Learner Students with Disabilities	CV	CV	cv	CV	CV
English Learner Students without Disabilities	CV	CV	cv	CV	CV
Non-English Learner Students with Disabilities	CV	cv	cv	CV	CV
Non-English Learner Students without Disabilities	CV	CV	cv	CV	CV
Female	cv	cv	CV	CV	CV
Female Students with Disabilities	cv	cv	CV	CV	CV
Female Students without Disabilities	CV	cv	CV	CV	CV
Female English Learner	CV	cv	CV	CV	CV
Female Non-English Learner	CV	cv	CV	CV	CV
Female English Learner with Disabilities	CV	cv	CV	CV	CV
Female English Learner without Disabilities	CV	CV	CV	CV	CV
Female Non-English Learner with Disabilities	CV	cv	CV	CV	CV
Female Non-English Learner without Disabilities	CV	cv	CV	CV	CV
Male	CV	CV	cv	CV	CV
Male Students with Disabilities	CV	cv	CV	CV	CV
Male Students without Disabilities	CV	cv	CV	CV	CV
Male English Learner	CV	cv	cv	CV	CV
Male Non-English Learner	CV	cv	CV	CV	CV
Male English Learner with Disabilities	CV	cv	CV	CV	CV
Male English Learner without Disabilities	CV	cv	CV	CV	CV
Male Non-English Learner with Disabilities	CV	cv	CV	CV	CV
Male Non-English Learner without Disabilities	CV	cv	CV	CV	CV
African-American	CV	CV	CV	CV	CV
African-American Students with Disabilities	CV	CV	CV	CV	CV
African-American Students without Disabilities	CV	CV	CV	CV	CV
African-American Non-English Learner	CV	cv	CV	CV	CV
African-American Non-English Learner with Disabilities	CV	cv	CV	CV	CV
African-American Non-English Learner without Disabilities	CV	cv	CV	CV	cv
African-American Female	CV	cv	CV	CV	CV
African-American Female with Disabilities	CV	cv	CV	CV	CV
African-American Female without Disabilities	CV	cv	CV	CV	cv
African-American Female Non-English Learner	CV	cv	CV	CV	cv
African-American Female Non-English Learner with Disabilities	cv	cv	cv	cv	cv

African-American Female Non-English Learner without Disabilities  African-American Male  African-American Male with Disabilities  African-American Male without Disabilities  African-American Male Non-English Learner  African-American Male Non-English Learner with Disabilities  African-American Male Non-English Learner without Disabilities  Hispanic  Hispanic Students with Disabilities  Hispanic Students without Disabilities  Hispanic English Learner  Hispanic Non-English Learner  Hispanic English Learner with Disabilities	2019-2020					
African-American Male with Disabilities  African-American Male without Disabilities  African-American Male Non-English Learner  African-American Male Non-English Learner with Disabilities  African-American Male Non-English Learner without Disabilities  Hispanic  Hispanic Students with Disabilities  Hispanic Students without Disabilities  Hispanic English Learner  Hispanic Non-English Learner  Hispanic English Learner with Disabilities	cv	cv	cv	cv	cv	
African-American Male without Disabilities  African-American Male Non-English Learner  African-American Male Non-English Learner with Disabilities  African-American Male Non-English Learner without Disabilities  Hispanic  Hispanic Students with Disabilities  Hispanic Students without Disabilities  Hispanic English Learner  Hispanic Non-English Learner  Hispanic English Learner with Disabilities	cv	CV	CV	CV	cv	
African-American Male Non-English Learner African-American Male Non-English Learner with Disabilities African-American Male Non-English Learner without Disabilities Hispanic Hispanic Students with Disabilities Hispanic Students without Disabilities Hispanic English Learner Hispanic Non-English Learner Hispanic English Learner with Disabilities	cv	CV	CV	CV	CV	
African-American Male Non-English Learner with Disabilities African-American Male Non-English Learner without Disabilities Hispanic Hispanic Students with Disabilities Hispanic Students without Disabilities Hispanic English Learner Hispanic Non-English Learner Hispanic English Learner with Disabilities	cv	CV	CV	CV	cv	
African-American Male Non-English Learner without Disabilities Hispanic Hispanic Students with Disabilities Hispanic Students without Disabilities Hispanic English Learner Hispanic Non-English Learner Hispanic English Learner with Disabilities	cv	CV	CV	CV	cv	
Hispanic Hispanic Students with Disabilities Hispanic Students without Disabilities Hispanic English Learner Hispanic Non-English Learner Hispanic English Learner with Disabilities	cv	CV	CV	CV	cv	
Hispanic Students with Disabilities Hispanic Students without Disabilities Hispanic English Learner Hispanic Non-English Learner Hispanic English Learner with Disabilities	cv	CV	CV	CV	cv	
Hispanic Students without Disabilities Hispanic English Learner Hispanic Non-English Learner Hispanic English Learner with Disabilities	cv	CV	CV	CV	cv	
Hispanic English Learner Hispanic Non-English Learner Hispanic English Learner with Disabilities	cv	CV	CV	CV	cv	
Hispanic Non-English Learner Hispanic English Learner with Disabilities	cv	CV	CV	CV	cv	
Hispanic English Learner with Disabilities	cv	CV	CV	CV	cv	
· · · · · · · · · · · · · · · · · · ·	cv	CV	CV	CV	cv	
	cv	CV	CV	CV	cv	
Hispanic English Learner without Disabilities	cv	CV	CV	CV	cv	
Hispanic Non-English Learner with Disabilities	CV	CV	CV	CV	CV	
Hispanic Non-English Learner without Disabilities	CV	CV	CV	cv	CV	
Hispanic Female	CV	CV	CV	cv	CV	
Hispanic Female with Disabilities	CV	CV	CV	cv	CV	
Hispanic Female without Disabilities	CV	CV	CV	CV	CV	
Hispanic Female English Learner	CV	CV	CV	CV	CV	
Hispanic Female Non-English Learner	CV	CV	CV	CV	CV	
Hispanic Female English Learner with Disabilities	CV	CV	CV	CV	CV	
Hispanic Female English Learner without Disabilities	CV	CV	CV	CV	CV	
Hispanic Female Non-English Learner with Disabilities	cv	CV	cv	cv	cv	
Hispanic Female Non-English Learner without Disabilities	CV	CV	CV	CV	CV	
Hispanic Male	CV	CV	CV	CV	CV	
Hispanic Male with Disabilities	CV	CV	CV	CV	CV	
Hispanic Male without Disabilities	cv	CV	cv	cv	cv	
Hispanic Male English Learner	CV	CV	CV	CV	CV	
Hispanic Male Non-English Learner	CV	CV	CV	CV	CV	
Hispanic Male English Learner with Disabilities	CV	CV	CV	CV	CV	
Hispanic Male English Learner without Disabilities	CV	CV	CV	CV	CV	
Hispanic Male Non-English Learner with Disabilities	cv	cv	cv	cv	cv	
Hispanic Male Non-English Learner without Disabilities	cv	CV	CV	CV	CV	
Caucasian	CV	CV	CV	CV	CV	
Caucasian Students with Disabilities	cv	CV	CV	CV	CV	
Caucasian Students with Disabilities	cv	CV	CV	CV	CV	
Caucasian English Learner	cv	cv	cv	cv	cv	
Caucasian Non-English Learner	cv	CV	CV	CV	CV	
Caucasian English Learner without Disabilities	cv	cv	CV	CV	CV	
Caucasian Non-English Learner with Disabilities	cv	CV	CV	CV	CV	
Caucasian Non-English Learner without Disabilities	cv					
Caucasian Female		CV	CV	CV	CV	



			2019-20	)20	
Caucasian Female with Disabilities	cv	cv	CV	cv	cv
Caucasian Female without Disabilities	CV	cv	CV	cv	CV
Caucasian Female English Learner	CV	CV	cv	CV	cv
Caucasian Female Non-English Learner	CV	CV	cv	CV	cv
Caucasian Female English Learner without Disabilities	CV	cv	CV	CV	CV
Caucasian Female Non-English Learner with Disabilities	CV	cv	CV	cv	CV
Caucasian Female Non-English Learner without Disabilities	CV	cv	CV	cv	CV
Caucasian Male	CV	cv	CV	CV	CV
Caucasian Male with Disabilities	CV	cv	CV	CV	CV
Caucasian Male without Disabilities	CV	cv	CV	cv	CV
Caucasian Male Non-English Learner	CV	CV	cv	CV	cv
Caucasian Male Non-English Learner with Disabilities	CV	CV	cv	CV	cv
Caucasian Male Non-English Learner without Disabilities	CV	CV	cv	cv	CV



MODULE: Crosstab - ACT Aspire

			2019-2020		
	% Tested	% In Need of Support	% Close	% Ready	% Exceeds
Grade 7 English Language Arts (ELA)					
All	CV	CV	CV	CV	CV
Students with Disabilities	CV	CV	CV	CV	cv
Students without Disabilities	CV	CV	CV	CV	CV
English Learner	CV	CV	CV	cv	CV
Non-English Learner	CV	CV	CV	cv	cv
English Learner Students with Disabilities	CV	CV	CV	cv	cv
English Learner Students without Disabilities	CV	CV	CV	cv	cv
Non-English Learner Students with Disabilities	CV	CV	cv	cv	CV
Non-English Learner Students without Disabilities	cv	CV	cv	cv	cv
Female	CV	CV	cv	cv	CV
Female Students with Disabilities	CV	CV	cv	cv	CV
Female Students without Disabilities	CV	CV	CV	cv	CV
Female English Learner	CV	CV	CV	cv	CV
Female Non-English Learner	CV	CV	CV	cv	CV
Female English Learner with Disabilities	CV	CV	CV	cv	CV
Female English Learner without Disabilities	CV	CV	CV	cv	CV
Female Non-English Learner with Disabilities	CV	CV	CV	cv	CV
Female Non-English Learner without Disabilities	CV	CV	CV	cv	CV
Male	CV	CV	cv	cv	CV
Male Students with Disabilities	cv	CV	cv	cv	CV
Male Students without Disabilities	cv	CV	cv	cv	CV
Male English Learner	CV	CV	cv	cv	CV
Male Non-English Learner	CV	CV	cv	cv	CV
Male English Learner with Disabilities	CV	CV	CV	cv	CV
Male English Learner without Disabilities	CV	CV	CV	cv	CV
Male Non-English Learner with Disabilities	CV	CV	CV	cv	CV
Male Non-English Learner without Disabilities	CV	CV	cv	cv	CV
African-American	CV	CV	CV	cv	CV
African-American Students with Disabilities	CV	CV	CV	cv	CV
African-American Students without Disabilities	CV	CV	CV	cv	CV
African-American Non-English Learner	cv	CV	cv	cv	cv
African-American Non-English Learner with Disabilities	cv	CV	CV	CV	CV
African-American Non-English Learner without Disabilities	cv	CV	CV	CV	CV
African-American Female	CV	CV	CV	CV	CV
African-American Female with Disabilities	cv	CV	CV	CV	CV
African-American Female without Disabilities	cv	CV	CV	CV	CV
African-American Female Non-English Learner	cv	CV	CV	CV	CV
African American Formula Non Fortich Learner with Dischilling	C) /	C) /	OV.	01/	CV/

CV

CV

CV

			2019-20	20	
African-American Female Non-English Learner without Disabilities	cv	cv	cv	cv	cv
African-American Male	cv	CV	CV	cv	cv
African-American Male with Disabilities	CV	cv	CV	CV	cv
African-American Male without Disabilities	CV	cv	CV	cv	cv
African-American Male Non-English Learner	CV	cv	cv	cv	cv
African-American Male Non-English Learner with Disabilities	CV	cv	cv	cv	cv
African-American Male Non-English Learner without Disabilities	CV	cv	CV	cv	cv
Hispanic	CV	cv	cv	cv	cv
Hispanic Students with Disabilities	CV	cv	cv	cv	cv
Hispanic Students without Disabilities	CV	cv	cv	cv	cv
Hispanic English Learner	CV	cv	cv	cv	cv
Hispanic Non-English Learner	CV	cv	CV	cv	cv
Hispanic English Learner with Disabilities	CV	cv	cv	cv	cv
Hispanic English Learner without Disabilities	CV	cv	cv	cv	cv
Hispanic Non-English Learner with Disabilities	CV	cv	CV	cv	cv
Hispanic Non-English Learner without Disabilities	CV	cv	CV	cv	cv
Hispanic Female	CV	cv	CV	CV	cv
Hispanic Female with Disabilities	CV	cv	CV	CV	cv
Hispanic Female without Disabilities	CV	CV	CV	CV	cv
Hispanic Female English Learner	CV	CV	CV	CV	cv
Hispanic Female Non-English Learner	CV	CV	CV	CV	cv
Hispanic Female English Learner with Disabilities	CV	CV	CV	CV	CV
Hispanic Female English Learner without Disabilities	CV	CV	CV	CV	cv
Hispanic Female Non-English Learner with Disabilities	CV	CV	CV	CV	cv
Hispanic Female Non-English Learner without Disabilities	CV	CV	CV	CV	cv
Hispanic Male	CV	cv	CV	cv	cv
Hispanic Male with Disabilities	CV	cv	CV	CV	cv
Hispanic Male without Disabilities	CV	CV	CV	CV	cv
Hispanic Male English Learner	CV	cv	CV	CV	cv
Hispanic Male Non-English Learner	CV	cv	CV	cv	cv
Hispanic Male English Learner with Disabilities	CV	cv	CV	CV	cv
Hispanic Male English Learner without Disabilities	CV	CV	CV	CV	cv
Hispanic Male Non-English Learner with Disabilities	CV	cv	CV	CV	cv
Hispanic Male Non-English Learner without Disabilities	CV	CV	CV	CV	cv
Caucasian	cv	CV	cv	CV	cv
Caucasian Students with Disabilities	cv	cv	cv	cv	cv
Caucasian Students without Disabilities	CV	CV	CV	CV	cv
Caucasian English Learner	CV	CV	cv	CV	cv
Caucasian Non-English Learner	cv	CV	cv	cv	cv
Caucasian English Learner without Disabilities	cv	cv	cv	cv	cv
Caucasian Non-English Learner with Disabilities	cv	CV	cv	cv	cv
Caucasian Non-English Learner without Disabilities	cv	cv	cv	CV	cv



			2019-20	)20	
Caucasian Female with Disabilities	cv	cv	CV	cv	cv
Caucasian Female without Disabilities	CV	cv	CV	cv	CV
Caucasian Female English Learner	CV	CV	cv	CV	cv
Caucasian Female Non-English Learner	CV	CV	cv	CV	cv
Caucasian Female English Learner without Disabilities	CV	cv	CV	CV	CV
Caucasian Female Non-English Learner with Disabilities	CV	cv	CV	cv	CV
Caucasian Female Non-English Learner without Disabilities	CV	cv	CV	cv	CV
Caucasian Male	CV	cv	CV	CV	CV
Caucasian Male with Disabilities	CV	cv	CV	CV	CV
Caucasian Male without Disabilities	CV	cv	CV	cv	CV
Caucasian Male Non-English Learner	CV	CV	cv	CV	cv
Caucasian Male Non-English Learner with Disabilities	CV	CV	cv	CV	cv
Caucasian Male Non-English Learner without Disabilities	CV	CV	cv	cv	CV



Van Buren School District - 1705000

MY SCHOOL INFO SEARCH • COMPARE • INFORM
SEARCH • COMPARE • INFORM

			2019-2020		
	% Tested	% In Need of Support	% Close	% Ready	% Exceeds
Grade 7 Mathematics					
All	CV	CV	cv	cv	CV
Students with Disabilities	CV	CV	CV	CV	CV
Students without Disabilities	CV	CV	CV	CV	CV
English Learner	CV	CV	cv	cv	CV
Non-English Learner	CV	CV	cv	cv	cv
English Learner Students with Disabilities	CV	CV	cv	cv	CV
English Learner Students without Disabilities	CV	CV	cv	cv	CV
Non-English Learner Students with Disabilities	CV	CV	cv	cv	cv
Non-English Learner Students without Disabilities	CV	CV	cv	cv	cv
Female	CV	CV	cv	cv	cv
Female Students with Disabilities	CV	CV	cv	cv	cv
Female Students without Disabilities	CV	CV	CV	cv	cv
Female English Learner	CV	CV	CV	cv	cv
Female Non-English Learner	cv	CV	cv	cv	cv
Female English Learner with Disabilities	CV	CV	cv	cv	cv
Female English Learner without Disabilities	CV	CV	CV	cv	cv
Female Non-English Learner with Disabilities	cv	CV	cv	cv	cv
Female Non-English Learner without Disabilities	CV	CV	cv	cv	cv
Male	CV	CV	cv	cv	cv
Male Students with Disabilities	CV	CV	cv	cv	cv
Male Students without Disabilities	cv	CV	cv	cv	cv
Male English Learner	CV	CV	cv	cv	cv
Male Non-English Learner	cv	CV	cv	cv	cv
Male English Learner with Disabilities	CV	CV	CV	cv	cv
Male English Learner without Disabilities	CV	CV	CV	cv	cv
Male Non-English Learner with Disabilities	CV	CV	CV	cv	cv
Male Non-English Learner without Disabilities	CV	CV	cv	cv	cv
African-American	CV	CV	CV	cv	cv
African-American Students with Disabilities	cv	CV	cv	cv	cv
African-American Students without Disabilities	CV	CV	CV	cv	cv
African-American Non-English Learner	cv	CV	cv	cv	cv
African-American Non-English Learner with Disabilities	CV	CV	CV	cv	cv
African-American Non-English Learner without Disabilities	CV	CV	CV	cv	cv
African-American Female	cv	CV	CV	cv	cv
African-American Female with Disabilities	cv	CV	CV	cv	cv
African-American Female without Disabilities	cv	CV	CV	CV	CV
African-American Female Non-English Learner	cv	CV	CV	cv	cv
African-American Female Non-English Learner with Disabilities	cv	cv	cv	cv	cv

African-American Female Non-English Learner without Disabilities African-American Male African-American Male with Disabilities African-American Male without Disabilities African-American Male Non-English Learner African-American Male Non-English Learner with Disabilities African-American Male Non-English Learner without Disabilities Hispanic	cv cv cv	cv	cv	cv	cv
African-American Male with Disabilities African-American Male without Disabilities African-American Male Non-English Learner African-American Male Non-English Learner with Disabilities African-American Male Non-English Learner without Disabilities Hispanic	CV	CV			
African-American Male without Disabilities African-American Male Non-English Learner African-American Male Non-English Learner with Disabilities African-American Male Non-English Learner without Disabilities Hispanic		0.0	cv	cv	cv
African-American Male Non-English Learner African-American Male Non-English Learner with Disabilities African-American Male Non-English Learner without Disabilities Hispanic		cv	cv	CV	cv
African-American Male Non-English Learner with Disabilities African-American Male Non-English Learner without Disabilities Hispanic	CV	cv	CV	CV	cv
African-American Male Non-English Learner without Disabilities Hispanic	cv	cv	CV	CV	cv
Hispanic	cv	cv	cv	cv	cv
•	cv	cv	cv	cv	CV
	cv	cv	cv	cv	cv
Hispanic Students with Disabilities	cv	cv	cv	cv	cv
Hispanic Students without Disabilities	cv	cv	cv	cv	cv
Hispanic English Learner	cv	cv	CV	CV	cv
Hispanic Non-English Learner	cv	cv	CV	CV	cv
Hispanic English Learner with Disabilities	cv	cv	CV	CV	cv
Hispanic English Learner without Disabilities	cv	cv	cv	CV	cv
Hispanic Non-English Learner with Disabilities	cv	CV	CV	CV	cv
Hispanic Non-English Learner without Disabilities	CV	CV	CV	CV	cv
Hispanic Female	CV	CV	CV	CV	cv
Hispanic Female with Disabilities	CV	CV	CV	CV	cv
Hispanic Female without Disabilities	CV	CV	CV	CV	cv
Hispanic Female English Learner	CV	CV	CV	CV	CV
Hispanic Female Non-English Learner	CV	CV	CV	CV	CV
Hispanic Female English Learner with Disabilities	CV	CV	CV	CV	cv
Hispanic Female English Learner without Disabilities	CV	CV	CV	CV	cv
Hispanic Female Non-English Learner with Disabilities	cv	cv	cv	cv	CV
Hispanic Female Non-English Learner without Disabilities	CV	CV	CV	CV	CV
Hispanic Male	CV	CV	CV	CV	CV
Hispanic Male with Disabilities	CV	CV	CV	CV	cv
Hispanic Male without Disabilities	cv	cv	cv	cv	CV
Hispanic Male English Learner	CV	CV	CV	CV	cv
Hispanic Male Non-English Learner	CV	CV	CV	CV	CV
Hispanic Male English Learner with Disabilities	CV	CV	CV	CV	CV
Hispanic Male English Learner without Disabilities	cv	CV	CV	CV	CV
Hispanic Male Non-English Learner with Disabilities	cv	CV	CV	cv	cv
Hispanic Male Non-English Learner without Disabilities	CV	CV	CV	CV	CV
Caucasian	CV	CV	CV	CV	CV
Caucasian Students with Disabilities	cv	cv	CV	CV	cv
Caucasian Students with Disabilities  Caucasian Students without Disabilities	cv	cv	CV	CV	cv
Caucasian English Learner	cv	cv	cv	cv	cv
Caucasian Non-English Learner	cv	cv	CV	CV	cv
Caucasian English Learner without Disabilities	cv	cv	CV	CV	cv
Caucasian Non-English Learner with Disabilities	cv	cv	CV	CV	cv
Caucasian Non-English Learner without Disabilities	cv	cv	cv	CV	CV
Caucasian Female	CV	CV	CV	CV	CV



			2019-20	)20	
Caucasian Female with Disabilities	cv	cv	cv	cv	cv
Caucasian Female without Disabilities	CV	cv	CV	CV	CV
Caucasian Female English Learner	CV	CV	cv	CV	cv
Caucasian Female Non-English Learner	CV	CV	cv	CV	cv
Caucasian Female English Learner without Disabilities	CV	cv	cv	CV	CV
Caucasian Female Non-English Learner with Disabilities	CV	cv	CV	CV	CV
Caucasian Female Non-English Learner without Disabilities	CV	cv	CV	CV	CV
Caucasian Male	CV	cv	CV	CV	CV
Caucasian Male with Disabilities	CV	cv	cv	CV	CV
Caucasian Male without Disabilities	CV	cv	CV	CV	CV
Caucasian Male Non-English Learner	CV	CV	cv	CV	cv
Caucasian Male Non-English Learner with Disabilities	CV	CV	cv	CV	cv
Caucasian Male Non-English Learner without Disabilities	CV	CV	cv	CV	cv



Van Buren School District - 1705000

			-0.00 -0.00			
	% Tested	% In Need of Support	% Close	% Ready	% Exceeds	
Grade 7 Science						
All	cv	cv	CV	cv	CV	
Students with Disabilities	CV	cv	CV	cv	cv	
Students without Disabilities	CV	cv	CV	cv	cv	
English Learner	cv	cv	CV	cv	CV	
Non-English Learner	CV	cv	CV	cv	cv	
English Learner Students with Disabilities	CV	cv	cv	cv	cv	
English Learner Students without Disabilities	CV	CV	CV	CV	CV	
Non-English Learner Students with Disabilities	CV	cv	cv	cv	cv	
Non-English Learner Students without Disabilities	CV	cv	cv	cv	cv	
Female	CV	cv	cv	cv	cv	
Female Students with Disabilities	CV	cv	cv	cv	cv	
Female Students without Disabilities	cv	cv	CV	CV	CV	
Female English Learner	cv	cv	CV	cv	CV	
Female Non-English Learner	CV	cv	CV	cv	cv	
Female English Learner with Disabilities	CV	cv	CV	cv	cv	
Female English Learner without Disabilities	cv	cv	CV	cv	CV	
Female Non-English Learner with Disabilities	CV	cv	cv	cv	cv	
Female Non-English Learner without Disabilities	CV	cv	cv	cv	cv	
Male	CV	cv	CV	cv	cv	
Male Students with Disabilities	CV	cv	CV	cv	cv	
Male Students without Disabilities	CV	cv	cv	cv	cv	
Male English Learner	CV	cv	cv	cv	cv	
Male Non-English Learner	CV	cv	CV	cv	cv	
Male English Learner with Disabilities	cv	cv	CV	CV	CV	
Male English Learner without Disabilities	cv	cv	CV	CV	CV	
Male Non-English Learner with Disabilities	cv	cv	CV	CV	CV	
Male Non-English Learner without Disabilities	CV	cv	CV	cv	cv	
African-American	cv	cv	CV	CV	CV	
African-American Students with Disabilities	cv	cv	CV	CV	CV	
African-American Students without Disabilities	cv	cv	CV	CV	CV	
African-American Non-English Learner	cv	cv	CV	CV	CV	
African-American Non-English Learner with Disabilities	cv	cv	CV	cv	CV	
African-American Non-English Learner without Disabilities	cv	cv	CV	cv	CV	
African-American Female	cv	cv	cv	cv	cv	
African-American Female with Disabilities	cv	cv	cv	cv	cv	
African-American Female without Disabilities	cv	cv	CV	cv	CV	
African-American Female Non-English Learner	cv	cv	cv	cv	CV	
African-American Female Non-English Learner with Disabilities	cv	cv	cv	cv	cv	

			2019-20	)20	
African-American Female Non-English Learner without Disabilities	CV	cv	cv	cv	cv
African-American Male	cv	cv	CV	cv	cv
African-American Male with Disabilities	cv	cv	CV	CV	CV
African-American Male without Disabilities	cv	cv	CV	CV	CV
African-American Male Non-English Learner	cv	CV	cv	cv	cv
African-American Male Non-English Learner with Disabilities	CV	CV	CV	cv	cv
African-American Male Non-English Learner without Disabilities	CV	CV	cv	cv	cv
Hispanic	CV	CV	cv	cv	cv
Hispanic Students with Disabilities	CV	CV	cv	cv	cv
Hispanic Students without Disabilities	cv	cv	cv	CV	cv
Hispanic English Learner	cv	cv	CV	CV	cv
Hispanic Non-English Learner	CV	CV	CV	CV	CV
Hispanic English Learner with Disabilities	cv	cv	CV	CV	cv
Hispanic English Learner without Disabilities	CV	CV	CV	CV	CV
Hispanic Non-English Learner with Disabilities	CV	CV	CV	CV	cv
Hispanic Non-English Learner without Disabilities	CV	CV	CV	CV	cv
Hispanic Female	CV	CV	CV	CV	cv
Hispanic Female with Disabilities	CV	CV	CV	CV	cv
Hispanic Female without Disabilities	CV	CV	CV	CV	cv
Hispanic Female English Learner	CV	CV	CV	CV	CV
Hispanic Female Non-English Learner	CV	CV	CV	CV	CV
Hispanic Female English Learner with Disabilities	CV	CV	CV	CV	cv
Hispanic Female English Learner without Disabilities	CV	CV	CV	CV	cv
Hispanic Female Non-English Learner with Disabilities	cv	cv	cv	cv	CV
Hispanic Female Non-English Learner without Disabilities	CV	CV	CV	CV	CV
Hispanic Male	CV	CV	CV	CV	CV
Hispanic Male with Disabilities	CV	CV	CV	CV	cv
Hispanic Male without Disabilities	cv	cv	cv	cv	CV
Hispanic Male English Learner	CV	CV	CV	CV	cv
Hispanic Male Non-English Learner	CV	CV	CV	CV	CV
Hispanic Male English Learner with Disabilities	CV	CV	CV	CV	CV
Hispanic Male English Learner without Disabilities	CV	CV	CV	cv	CV
Hispanic Male Non-English Learner with Disabilities	cv	cv	cv	cv	cv
Hispanic Male Non-English Learner without Disabilities	cv	cv	cv	cv	cv
Caucasian	CV	CV	CV	cv	cv
Caucasian Students with Disabilities	CV	CV	CV	cv	CV
Caucasian Students with Disabilities  Caucasian Students without Disabilities	CV	CV	CV	cv	CV
Caucasian Students without Disabilities  Caucasian English Learner	CV	CV	CV	cv	CV
Caucasian Non-English Learner	CV	CV	CV	CV	CV
Caucasian Non-English Learner without Disabilities	CV	CV	CV	CV	CV
Caucasian Non-English Learner with Disabilities	CV	CV	CV	CV	CV
Caucasian Non-English Learner with Disabilities  Caucasian Non-English Learner without Disabilities	CV	cv	CV	cv	CV
•					
Caucasian Female	CV	CV	CV	CV	CV



			2019-20	)20	
Caucasian Female with Disabilities	cv	cv	cv	cv	cv
Caucasian Female without Disabilities	CV	cv	CV	cv	CV
Caucasian Female English Learner	CV	CV	cv	CV	cv
Caucasian Female Non-English Learner	CV	CV	cv	CV	cv
Caucasian Female English Learner without Disabilities	CV	cv	cv	CV	CV
Caucasian Female Non-English Learner with Disabilities	CV	cv	CV	cv	CV
Caucasian Female Non-English Learner without Disabilities	CV	cv	CV	cv	CV
Caucasian Male	CV	cv	CV	CV	CV
Caucasian Male with Disabilities	CV	cv	cv	CV	CV
Caucasian Male without Disabilities	CV	cv	CV	cv	CV
Caucasian Male Non-English Learner	CV	CV	cv	CV	cv
Caucasian Male Non-English Learner with Disabilities	CV	CV	cv	CV	cv
Caucasian Male Non-English Learner without Disabilities	CV	CV	cv	cv	CV



**MODULE: Crosstab - ACT Aspire** 

% Tested % In Need % Close % Ready % Exceeds of Support Grade 8 English Language Arts (ELA) C۷ CV CV CV CV Students with Disabilities CV CV CV CV CV Students without Disabilities CV CV CV CV CV English Learner CV CV CV CV CV cv CV cv CV Non-English Learner CV CV CV CV CV CV English Learner Students with Disabilities English Learner Students without Disabilities C۷ CV C۷ C۷ CV C۷ CV Non-English Learner Students with Disabilities CV CV CV Non-English Learner Students without Disabilities C۷ CV CV C۷ CV cv CV Female CV CV CV Female Students with Disabilities CV CV CV CV CV Female Students without Disabilities CV CV CV CV CV cv CV cv CV Female English Learner CV CV Female Non-English Learner CV CV CV CV Female English Learner with Disabilities C۷ CV cv C۷ CV Female English Learner without Disabilities CV cv CV C۷ CV Female Non-English Learner with Disabilities C۷ CV CV C۷ CV CV Female Non-English Learner without Disabilities CV CV CV CV CV CV Male CV CV CV Male Students with Disabilities CV CV CV CV CV Male Students without Disabilities cv CV cv CV CV C۷ CV CV CV Male English Learner CV Male Non-English Learner C۷ CV C۷ C۷ CV CV Male English Learner with Disabilities CV CV CV cv Male English Learner without Disabilities CV CV cv CV CV CV Male Non-English Learner with Disabilities CV CV CV CV Male Non-English Learner without Disabilities CV CV CV CV CV CV CV CV African-American CV CV African-American Students with Disabilities C۷ CV CV cv CV African-American Students without Disabilities CV CV CV CV CV African-American Non-English Learner C۷ CV CV C۷ CV C۷ cv C۷ CV African-American Non-English Learner with Disabilities CV African-American Non-English Learner without Disabilities CV CV CV CV CV African-American Female CV CV CV CV CV CV African-American Female with Disabilities CV CV CV CV

Northridge Middle School - 1705033

CV

African-American Female without Disabilities

African-American Female Non-English Learner

			2019-20	20	
African-American Female Non-English Learner without Disabilities	cv	cv	cv	cv	cv
African-American Male	cv	cv	cv	cv	cv
African-American Male with Disabilities	CV	CV	CV	CV	cv
African-American Male without Disabilities	cv	cv	CV	CV	cv
African-American Male Non-English Learner	cv	cv	cv	cv	cv
African-American Male Non-English Learner with Disabilities	cv	cv	cv	cv	cv
African-American Male Non-English Learner without Disabilities	cv	cv	CV	CV	cv
Hispanic	cv	cv	cv	cv	cv
Hispanic Students with Disabilities	cv	cv	cv	cv	cv
Hispanic Students without Disabilities	cv	cv	cv	cv	cv
Hispanic English Learner	cv	cv	cv	cv	cv
Hispanic Non-English Learner	cv	cv	CV	CV	cv
Hispanic English Learner with Disabilities	cv	cv	cv	cv	cv
Hispanic English Learner without Disabilities	cv	cv	cv	cv	cv
Hispanic Non-English Learner with Disabilities	cv	cv	CV	CV	cv
Hispanic Non-English Learner without Disabilities	cv	cv	CV	CV	cv
Hispanic Female	CV	CV	CV	CV	cv
Hispanic Female with Disabilities	CV	CV	CV	CV	cv
Hispanic Female without Disabilities	CV	CV	CV	CV	cv
Hispanic Female English Learner	CV	CV	CV	CV	cv
Hispanic Female Non-English Learner	CV	CV	CV	CV	cv
Hispanic Female English Learner with Disabilities	CV	CV	CV	CV	CV
Hispanic Female English Learner without Disabilities	CV	CV	CV	CV	cv
Hispanic Female Non-English Learner with Disabilities	CV	CV	CV	CV	cv
Hispanic Female Non-English Learner without Disabilities	CV	CV	CV	CV	cv
Hispanic Male	cv	cv	CV	CV	cv
Hispanic Male with Disabilities	CV	CV	CV	CV	cv
Hispanic Male without Disabilities	CV	CV	CV	CV	cv
Hispanic Male English Learner	CV	CV	CV	CV	cv
Hispanic Male Non-English Learner	cv	cv	CV	CV	cv
Hispanic Male English Learner with Disabilities	CV	CV	CV	CV	cv
Hispanic Male English Learner without Disabilities	CV	CV	CV	CV	cv
Hispanic Male Non-English Learner with Disabilities	CV	CV	CV	CV	cv
Hispanic Male Non-English Learner without Disabilities	cv	CV	CV	CV	cv
Caucasian	CV	cv	CV	CV	CV
Caucasian Students with Disabilities	cv	cv	cv	CV	cv
Caucasian Students without Disabilities	cv	cv	cv	CV	cv
Caucasian English Learner	CV	CV	CV	CV	cv
Caucasian Non-English Learner	cv	cv	cv	CV	cv
Caucasian English Learner without Disabilities	cv	CV	CV	CV	cv
Caucasian Non-English Learner with Disabilities	CV	CV	CV	CV	CV
Caucasian Non-English Learner without Disabilities	CV	CV	CV	CV	cv
	cv	cv	cv	cv	



			2019-20	20	
Caucasian Female with Disabilities	cv	CV	cv	cv	cv
Caucasian Female without Disabilities	CV	CV	cv	CV	cv
Caucasian Female English Learner	CV	CV	cv	CV	cv
Caucasian Female Non-English Learner	CV	CV	cv	CV	cv
Caucasian Female English Learner without Disabilities	CV	CV	cv	CV	cv
Caucasian Female Non-English Learner with Disabilities	CV	CV	CV	CV	cv
Caucasian Female Non-English Learner without Disabilities	CV	CV	cv	CV	cv
Caucasian Male	CV	CV	cv	CV	cv
Caucasian Male with Disabilities	CV	CV	cv	CV	cv
Caucasian Male without Disabilities	CV	CV	CV	CV	cv
Caucasian Male Non-English Learner	CV	CV	cv	CV	cv
Caucasian Male Non-English Learner with Disabilities	CV	CV	cv	CV	cv
Caucasian Male Non-English Learner without Disabilities	CV	CV	CV	CV	cv



Van Buren School District - 1705000

	2019-2020						
	% Tested	% In Need of Support	% Close	% Ready	% Exceeds		
Grade 8 Mathematics							
All	cv	CV	cv	CV	CV		
Students with Disabilities	CV	CV	cv	CV	cv		
Students without Disabilities	CV	CV	cv	CV	cv		
English Learner	cv	CV	cv	CV	CV		
Non-English Learner	CV	CV	cv	CV	CV		
English Learner Students with Disabilities	CV	CV	cv	CV	CV		
English Learner Students without Disabilities	cv	CV	cv	CV	CV		
Non-English Learner Students with Disabilities	CV	CV	cv	CV	CV		
Non-English Learner Students without Disabilities	cv	CV	CV	CV	CV		
Female	cv	CV	CV	CV	CV		
Female Students with Disabilities	cv	CV	CV	CV	CV		
Female Students without Disabilities	CV	CV	CV	CV	CV		
Female English Learner	CV	CV	CV	CV	CV		
Female Non-English Learner	CV	CV	cv	CV	CV		
Female English Learner with Disabilities	CV	CV	cv	CV	CV		
Female English Learner without Disabilities	CV	CV	CV	CV	CV		
Female Non-English Learner with Disabilities	CV	CV	CV	CV	CV		
Female Non-English Learner without Disabilities	CV	CV	cv	CV	CV		
Male	CV	CV	cv	CV	CV		
Male Students with Disabilities	CV	CV	CV	CV	CV		
Male Students without Disabilities	CV	CV	CV	CV	CV		
Male English Learner	CV	CV	cv	CV	CV		
Male Non-English Learner	CV	CV	CV	CV	CV		
Male English Learner with Disabilities	CV	CV	CV	CV	CV		
Male English Learner without Disabilities	CV	CV	CV	CV	CV		
Male Non-English Learner with Disabilities	CV	CV	CV	CV	CV		
Male Non-English Learner without Disabilities	CV	CV	CV	CV	CV		
African-American	CV	CV	CV	CV	CV		
African-American Students with Disabilities	CV	CV	CV	CV	CV		
African-American Students without Disabilities	cv	CV	cv	CV	CV		
African-American Non-English Learner	cv	CV	CV	CV	CV		
African-American Non-English Learner with Disabilities	CV	CV	CV	CV	CV		
African-American Non-English Learner without Disabilities	CV	CV	CV	CV	CV		
African-American Female	CV	CV	CV	CV	CV		
African-American Female with Disabilities	CV	CV	CV	CV	CV		
African-American Female without Disabilities	CV	CV	CV	CV	CV		
African-American Female Non-English Learner	CV	CV	CV	CV	CV		
African-American Female Non-English Learner with Disabilities	cv	cv	cv	cv	cv		

		2019-2020					
African-American Female Non-English Learner without Disabilities	cv	cv	cv	cv	cv		
African-American Male	cv	cv	CV	CV	cv		
African-American Male with Disabilities	cv	cv	CV	CV	cv		
African-American Male without Disabilities	cv	cv	cv	cv	CV		
African-American Male Non-English Learner	cv	CV	cv	cv	cv		
African-American Male Non-English Learner with Disabilities	cv	CV	CV	CV	CV		
African-American Male Non-English Learner without Disabilities	cv	CV	cv	cv	cv		
Hispanic	cv	CV	CV	CV	CV		
Hispanic Students with Disabilities	cv	CV	CV	CV	CV		
Hispanic Students without Disabilities	cv	CV	CV	CV	CV		
Hispanic English Learner	cv	CV	cv	cv	cv		
Hispanic Non-English Learner	cv	CV	cv	cv	cv		
Hispanic English Learner with Disabilities	cv	CV	cv	cv	cv		
Hispanic English Learner without Disabilities	cv	CV	cv	cv	cv		
Hispanic Non-English Learner with Disabilities	cv	cv	CV	CV	cv		
Hispanic Non-English Learner without Disabilities	cv	cv	CV	CV	cv		
Hispanic Female	cv	cv	CV	CV	cv		
Hispanic Female with Disabilities	cv	cv	CV	CV	cv		
Hispanic Female without Disabilities	cv	CV	CV	CV	cv		
Hispanic Female English Learner	cv	CV	CV	CV	cv		
Hispanic Female Non-English Learner	cv	CV	CV	CV	cv		
Hispanic Female English Learner with Disabilities	cv	CV	CV	CV	cv		
Hispanic Female English Learner without Disabilities	cv	CV	CV	CV	cv		
Hispanic Female Non-English Learner with Disabilities	cv	CV	CV	CV	cv		
Hispanic Female Non-English Learner without Disabilities	cv	cv	CV	CV	cv		
Hispanic Male	cv	cv	CV	CV	cv		
Hispanic Male with Disabilities	cv	CV	CV	CV	cv		
Hispanic Male without Disabilities	cv	CV	CV	CV	cv		
Hispanic Male English Learner	cv	CV	CV	CV	cv		
Hispanic Male Non-English Learner	cv	CV	CV	CV	cv		
Hispanic Male English Learner with Disabilities	cv	CV	CV	CV	cv		
Hispanic Male English Learner without Disabilities	cv	CV	CV	CV	cv		
Hispanic Male Non-English Learner with Disabilities	cv	CV	CV	CV	cv		
Hispanic Male Non-English Learner without Disabilities	cv	CV	CV	CV	CV		
Caucasian	cv	CV	CV	CV	CV		
Caucasian Students with Disabilities	cv	CV	CV	CV	cv		
Caucasian Students without Disabilities	cv	CV	CV	CV	cv		
Caucasian English Learner	cv	CV	CV	CV	CV		
Caucasian Non-English Learner	cv	CV	CV	CV	cv		
Caucasian English Learner without Disabilities	cv	CV	CV	CV	cv		
Caucasian Non-English Learner with Disabilities	cv	CV	CV	CV	cv		
Caucasian Non-English Learner without Disabilities	CV	CV	CV	CV	cv		
Caucasian Female	cv	cv	cv	cv	cv		



	2019-2020					
Caucasian Female with Disabilities	cv	CV	cv	cv	CV	
Caucasian Female without Disabilities	CV	cv	cv	CV	cv	
Caucasian Female English Learner	CV	cv	CV	CV	CV	
Caucasian Female Non-English Learner	cv	CV	cv	cv	CV	
Caucasian Female English Learner without Disabilities	cv	CV	cv	cv	cv	
Caucasian Female Non-English Learner with Disabilities	CV	cv	CV	CV	CV	
Caucasian Female Non-English Learner without Disabilities	CV	cv	CV	CV	CV	
Caucasian Male	cv	CV	cv	cv	CV	
Caucasian Male with Disabilities	cv	CV	cv	cv	cv	
Caucasian Male without Disabilities	CV	cv	CV	CV	CV	
Caucasian Male Non-English Learner	CV	cv	cv	CV	cv	
Caucasian Male Non-English Learner with Disabilities	cv	CV	cv	cv	CV	
Caucasian Male Non-English Learner without Disabilities	CV	CV	CV	CV	CV	



**MODULE: Crosstab - ACT Aspire** 

% Tested % In Need % Close % Ready % Exceeds of Support **Grade 8 Science** All C۷ CV CV CV CV Students with Disabilities CV CV CV CV CV Students without Disabilities CV CV CV CV CV English Learner CV CV CV CV CV cv CV cv CV Non-English Learner CV CV CV CV CV CV English Learner Students with Disabilities English Learner Students without Disabilities C۷ CV C۷ C۷ CV C۷ CV Non-English Learner Students with Disabilities CV CV CV Non-English Learner Students without Disabilities C۷ CV CV C۷ CV cv CV Female CV CV CV Female Students with Disabilities CV CV CV CV CV Female Students without Disabilities CV CV CV CV CV cv CV cv CV Female English Learner CV CV Female Non-English Learner CV CV CV CV Female English Learner with Disabilities C۷ CV cv C۷ CV Female English Learner without Disabilities CV cv CV C۷ CV Female Non-English Learner with Disabilities C۷ CV CV C۷ CV CV Female Non-English Learner without Disabilities CV CV CV CV CV CV Male CV CV CV Male Students with Disabilities CV CV CV CV CV Male Students without Disabilities cv CV cv CV CV C۷ CV CV CV Male English Learner CV Male Non-English Learner C۷ CV C۷ C۷ CV CV Male English Learner with Disabilities CV CV CV cv Male English Learner without Disabilities CV CV cv CV CV CV Male Non-English Learner with Disabilities CV CV CV CV Male Non-English Learner without Disabilities CV CV CV CV CV CV CV CV African-American CV CV African-American Students with Disabilities C۷ CV CV cv CV African-American Students without Disabilities CV CV CV CV CV African-American Non-English Learner C۷ CV CV C۷ CV C۷ cv C۷ CV African-American Non-English Learner with Disabilities CV African-American Non-English Learner without Disabilities CV CV CV CV CV

Northridge Middle School - 1705033

CV

African-American Female

African-American Female with Disabilities

African-American Female without Disabilities

African-American Female Non-English Learner

	2019-2020					
African-American Female Non-English Learner without Disabilities	cv	cv	cv	cv	cv	
African-American Male	CV	CV	CV	cv	cv	
African-American Male with Disabilities	CV	CV	cv	CV	cv	
African-American Male without Disabilities	CV	CV	CV	cv	cv	
African-American Male Non-English Learner	CV	CV	CV	cv	cv	
African-American Male Non-English Learner with Disabilities	cv	CV	CV	CV	cv	
African-American Male Non-English Learner without Disabilities	CV	CV	CV	cv	cv	
Hispanic	CV	CV	CV	cv	cv	
Hispanic Students with Disabilities	CV	CV	CV	cv	cv	
Hispanic Students without Disabilities	cv	CV	CV	CV	cv	
Hispanic English Learner	CV	CV	CV	cv	cv	
Hispanic Non-English Learner	CV	CV	cv	CV	cv	
Hispanic English Learner with Disabilities	CV	CV	CV	cv	cv	
Hispanic English Learner without Disabilities	CV	CV	cv	CV	cv	
Hispanic Non-English Learner with Disabilities	CV	CV	CV	CV	cv	
Hispanic Non-English Learner without Disabilities	CV	CV	CV	CV	cv	
Hispanic Female	CV	CV	CV	CV	cv	
Hispanic Female with Disabilities	CV	CV	CV	CV	cv	
Hispanic Female without Disabilities	CV	CV	CV	CV	CV	
Hispanic Female English Learner	cv	cv	cv	cv	CV	
Hispanic Female Non-English Learner	cv	cv	cv	cv	CV	
Hispanic Female English Learner with Disabilities	cv	cv	cv	cv	cv	
Hispanic Female English Learner without Disabilities	cv	cv	cv	CV	cv	
Hispanic Female Non-English Learner with Disabilities	cv	cv	cv	cv	CV	
Hispanic Female Non-English Learner without Disabilities	cv	cv	cv	cv	CV	
Hispanic Male	cv	cv	cv	cv	cv	
Hispanic Male with Disabilities	cv	cv	cv	cv	cv	
Hispanic Male with Disabilities	cv	CV	CV	CV	CV	
Hispanic Male English Learner	CV	cv	CV	CV	cv	
Hispanic Male Non-English Learner	cv	cv	cv	cv	cv	
Hispanic Male English Learner with Disabilities	cv	cv	cv	cv	cv	
Hispanic Male English Learner with Disabilities	CV	CV	CV	CV	CV	
Hispanic Male Non-English Learner with Disabilities	CV	cv	CV	CV	cv	
Hispanic Male Non-English Learner without Disabilities	cv	CV	CV	CV	CV	
Caucasian	CV	CV	CV	cv	CV	
Caucasian Students with Disabilities	CV	CV	CV	CV	CV	
Caucasian Students with Disabilities  Caucasian Students without Disabilities	CV	CV	CV	CV	CV	
Caucasian English Learner	CV	CV	CV	CV	CV	
Caucasian Non-English Learner	CV	CV	CV	CV	CV	
·	CV	CV	CV	CV	CV	
Caucasian English Learner without Disabilities	CV	CV	CV	CV	CV	
Caucasian Non-English Learner with Disabilities						
Caucasian Non-English Learner without Disabilities	CV	CV	CV	CV	CV	
Caucasian Female	CV	CV	CV	cv	CV	



	2019-2020				
Caucasian Female with Disabilities	cv	cv	CV	cv	cv
Caucasian Female without Disabilities	CV	cv	CV	cv	CV
Caucasian Female English Learner	CV	CV	cv	CV	cv
Caucasian Female Non-English Learner	CV	CV	cv	CV	cv
Caucasian Female English Learner without Disabilities	CV	cv	CV	CV	CV
Caucasian Female Non-English Learner with Disabilities	CV	cv	CV	cv	CV
Caucasian Female Non-English Learner without Disabilities	CV	cv	CV	cv	CV
Caucasian Male	CV	cv	CV	CV	CV
Caucasian Male with Disabilities	CV	cv	CV	CV	CV
Caucasian Male without Disabilities	CV	cv	CV	cv	CV
Caucasian Male Non-English Learner	CV	CV	cv	CV	cv
Caucasian Male Non-English Learner with Disabilities	CV	CV	cv	CV	cv
Caucasian Male Non-English Learner without Disabilities	CV	CV	cv	cv	CV



Van Buren School District - 1705000

MODULE: Crosstab - ACT Aspire

% Tested % In Need % Close % Ready % Exceeds of Support Grade 10 English Language Arts (ELA) C۷ CV CV CV CV Students with Disabilities CV CV CV CV CV Students without Disabilities CV CV CV CV CV English Learner CV CV CV CV CV cv CV cv CV Non-English Learner CV CV CV CV CV CV English Learner Students with Disabilities English Learner Students without Disabilities C۷ CV C۷ C۷ CV C۷ CV Non-English Learner Students with Disabilities CV CV CV Non-English Learner Students without Disabilities C۷ CV CV C۷ CV cv CV Female CV CV CV Female Students with Disabilities CV CV CV CV CV Female Students without Disabilities CV Female English Learner CV Female Non-English Learner CV CV CV CV Female English Learner with Disabilities C۷ CV cv C۷ CV Female English Learner without Disabilities CV cv CV C۷ CV Female Non-English Learner with Disabilities C۷ CV CV C۷ CV CV Female Non-English Learner without Disabilities CV CV CV CV CV CV Male CV CV CV Male Students with Disabilities CV CV CV CV CV Male Students without Disabilities cv CV cv CV CV C۷ CV CV CV Male English Learner CV Male Non-English Learner C۷ CV C۷ C۷ CV CV Male English Learner with Disabilities CV CV CV cv Male English Learner without Disabilities CV CV cv CV CV CV Male Non-English Learner with Disabilities CV CV CV CV Male Non-English Learner without Disabilities CV CV CV CV CV CV CV CV African-American CV CV African-American Students with Disabilities C۷ CV CV cv CV African-American Students without Disabilities CV CV CV CV CV African-American Non-English Learner C۷ CV CV C۷ CV C۷ cv cv CV African-American Non-English Learner with Disabilities CV African-American Non-English Learner without Disabilities CV CV CV CV CV African-American Female CV CV CV CV CV CV African-American Female with Disabilities CV CV CV CV African-American Female without Disabilities CV CV CV CV CV

Northridge Middle School - 1705033

cv

African-American Female Non-English Learner

African-American Female Non-English Learner with Disabilities

	2019-2020					
African-American Female Non-English Learner without Disabilities	cv	cv	cv	cv	cv	
African-American Male	cv	cv	CV	CV	cv	
African-American Male with Disabilities	cv	cv	CV	CV	cv	
African-American Male without Disabilities	cv	cv	cv	cv	cv	
African-American Male Non-English Learner	cv	CV	cv	cv	cv	
African-American Male Non-English Learner with Disabilities	cv	CV	CV	CV	CV	
African-American Male Non-English Learner without Disabilities	cv	CV	cv	cv	cv	
Hispanic	cv	CV	CV	CV	CV	
Hispanic Students with Disabilities	cv	CV	CV	CV	cv	
Hispanic Students without Disabilities	cv	CV	CV	CV	cv	
Hispanic English Learner	cv	CV	CV	CV	cv	
Hispanic Non-English Learner	cv	CV	CV	CV	cv	
Hispanic English Learner with Disabilities	cv	CV	CV	CV	cv	
Hispanic English Learner without Disabilities	cv	CV	CV	CV	cv	
Hispanic Non-English Learner with Disabilities	cv	CV	CV	CV	CV	
Hispanic Non-English Learner without Disabilities	cv	CV	cv	cv	cv	
Hispanic Female	cv	CV	cv	cv	cv	
Hispanic Female with Disabilities	cv	CV	CV	CV	CV	
Hispanic Female without Disabilities	cv	cv	cv	cv	cv	
Hispanic Female English Learner	cv	cv	CV	CV	cv	
Hispanic Female Non-English Learner	cv	cv	cv	cv	cv	
Hispanic Female English Learner with Disabilities	cv	CV	cv	cv	cv	
Hispanic Female English Learner without Disabilities	cv	CV	cv	cv	cv	
Hispanic Female Non-English Learner with Disabilities	cv	CV	cv	cv	cv	
Hispanic Female Non-English Learner without Disabilities	cv	CV	cv	cv	cv	
Hispanic Male	cv	CV	CV	CV	cv	
Hispanic Male with Disabilities	cv	CV	CV	CV	CV	
Hispanic Male without Disabilities	cv	CV	cv	cv	cv	
Hispanic Male English Learner	cv	CV	CV	CV	cv	
Hispanic Male Non-English Learner	CV	CV	CV	CV	CV	
Hispanic Male English Learner with Disabilities	cv	CV	CV	CV	CV	
Hispanic Male English Learner without Disabilities	cv	CV	cv	cv	cv	
Hispanic Male Non-English Learner with Disabilities	cv	CV	CV	CV	cv	
Hispanic Male Non-English Learner without Disabilities	cv	cv	CV	CV	cv	
Caucasian	cv	CV	CV	CV	CV	
Caucasian Students with Disabilities	cv	CV	CV	CV	CV	
Caucasian Students without Disabilities	cv	cv	CV	CV	cv	
Caucasian English Learner	cv	cv	CV	CV	cv	
Caucasian Non-English Learner	cv	CV	CV	CV	CV	
Caucasian English Learner without Disabilities	cv	CV	CV	CV	CV	
Caucasian Non-English Learner with Disabilities	cv	CV	CV	CV	CV	
Caucasian Non-English Learner without Disabilities	cv	CV	CV	CV	cv	
Caucasian Female	cv	cv	CV	CV	cv	



	2019-2020				
Caucasian Female with Disabilities	cv	cv	CV	cv	cv
Caucasian Female without Disabilities	CV	cv	CV	cv	CV
Caucasian Female English Learner	CV	CV	cv	CV	cv
Caucasian Female Non-English Learner	CV	CV	cv	CV	cv
Caucasian Female English Learner without Disabilities	CV	cv	CV	CV	CV
Caucasian Female Non-English Learner with Disabilities	CV	cv	CV	cv	CV
Caucasian Female Non-English Learner without Disabilities	CV	cv	CV	cv	CV
Caucasian Male	CV	cv	CV	CV	CV
Caucasian Male with Disabilities	CV	cv	CV	CV	CV
Caucasian Male without Disabilities	CV	cv	CV	cv	CV
Caucasian Male Non-English Learner	CV	CV	cv	CV	cv
Caucasian Male Non-English Learner with Disabilities	CV	CV	cv	CV	cv
Caucasian Male Non-English Learner without Disabilities	CV	CV	cv	cv	CV



Van Buren School District - 1705000

MODULE: Crosstab - ACT Aspire

	2019-2020					
	% Tested	% In Need of Support	% Close	% Ready	% Exceeds	
Grade 10 Mathematics						
All	cv	cv	cv	CV	CV	
Students with Disabilities	cv	CV	CV	CV	cv	
Students without Disabilities	CV	CV	CV	CV	CV	
English Learner	cv	CV	cv	CV	CV	
Non-English Learner	cv	CV	cv	CV	CV	
English Learner Students with Disabilities	cv	CV	cv	CV	CV	
English Learner Students without Disabilities	cv	CV	cv	CV	CV	
Non-English Learner Students with Disabilities	cv	cv	cv	CV	CV	
Non-English Learner Students without Disabilities	cv	CV	cv	CV	CV	
Female	cv	cv	cv	CV	cv	
Female Students with Disabilities	CV	cv	CV	CV	cv	
Female Students without Disabilities	cv	cv	cv	CV	CV	
Female English Learner	cv	cv	cv	CV	CV	
Female Non-English Learner	cv	cv	cv	CV	CV	
Female English Learner with Disabilities	cv	CV	cv	CV	CV	
Female English Learner without Disabilities	cv	cv	cv	CV	CV	
Female Non-English Learner with Disabilities	cv	cv	cv	CV	CV	
Female Non-English Learner without Disabilities	cv	CV	cv	CV	CV	
Male	cv	CV	cv	CV	CV	
Male Students with Disabilities	cv	cv	cv	CV	CV	
Male Students without Disabilities	cv	cv	cv	CV	CV	
Male English Learner	cv	cv	cv	CV	CV	
Male Non-English Learner	cv	cv	cv	CV	CV	
Male English Learner with Disabilities	CV	CV	CV	CV	CV	
Male English Learner without Disabilities	cv	cv	cv	CV	CV	
Male Non-English Learner with Disabilities	cv	cv	cv	CV	CV	
Male Non-English Learner without Disabilities	cv	cv	cv	CV	CV	
African-American	CV	CV	CV	CV	CV	
African-American Students with Disabilities	cv	cv	CV	CV	CV	
African-American Students without Disabilities	cv	cv	cv	CV	cv	
African-American Non-English Learner	CV	cv	CV	CV	cv	
African-American Non-English Learner with Disabilities	cv	cv	CV	CV	CV	
African-American Non-English Learner without Disabilities	cv	cv	CV	CV	CV	
African-American Female	CV	cv	CV	CV	CV	
African-American Female with Disabilities	cv	cv	CV	CV	CV	
African-American Female without Disabilities	cv	CV	cv	CV	CV	
African-American Female Non-English Learner	CV	cv	CV	CV	cv	
African-American Female Non-English Learner with Disabilities	cv	cv	cv	cv	cv	

African-American Female Non-English Learner without Disabilities  African-American Male  African-American Male with Disabilities  African-American Male without Disabilities  African-American Male Non-English Learner  African-American Male Non-English Learner with Disabilities  African-American Male Non-English Learner without Disabilities  Hispanic  Hispanic Students with Disabilities  Hispanic Students without Disabilities  Hispanic English Learner  Hispanic Non-English Learner  Hispanic English Learner with Disabilities	2019-2020					
African-American Male with Disabilities  African-American Male without Disabilities  African-American Male Non-English Learner  African-American Male Non-English Learner with Disabilities  African-American Male Non-English Learner without Disabilities  Hispanic  Hispanic Students with Disabilities  Hispanic Students without Disabilities  Hispanic English Learner  Hispanic Non-English Learner  Hispanic English Learner with Disabilities	cv	cv	cv	cv	cv	
African-American Male without Disabilities  African-American Male Non-English Learner  African-American Male Non-English Learner with Disabilities  African-American Male Non-English Learner without Disabilities  Hispanic  Hispanic Students with Disabilities  Hispanic Students without Disabilities  Hispanic English Learner  Hispanic Non-English Learner  Hispanic English Learner with Disabilities	cv	CV	CV	CV	cv	
African-American Male Non-English Learner African-American Male Non-English Learner with Disabilities African-American Male Non-English Learner without Disabilities Hispanic Hispanic Students with Disabilities Hispanic Students without Disabilities Hispanic English Learner Hispanic Non-English Learner Hispanic English Learner with Disabilities	cv	CV	CV	CV	CV	
African-American Male Non-English Learner with Disabilities African-American Male Non-English Learner without Disabilities Hispanic Hispanic Students with Disabilities Hispanic Students without Disabilities Hispanic English Learner Hispanic Non-English Learner Hispanic English Learner with Disabilities	cv	CV	CV	CV	cv	
African-American Male Non-English Learner without Disabilities Hispanic Hispanic Students with Disabilities Hispanic Students without Disabilities Hispanic English Learner Hispanic Non-English Learner Hispanic English Learner with Disabilities	cv	CV	CV	CV	cv	
Hispanic Hispanic Students with Disabilities Hispanic Students without Disabilities Hispanic English Learner Hispanic Non-English Learner Hispanic English Learner with Disabilities	cv	CV	CV	CV	cv	
Hispanic Students with Disabilities Hispanic Students without Disabilities Hispanic English Learner Hispanic Non-English Learner Hispanic English Learner with Disabilities	cv	CV	CV	CV	cv	
Hispanic Students without Disabilities Hispanic English Learner Hispanic Non-English Learner Hispanic English Learner with Disabilities	cv	CV	CV	CV	cv	
Hispanic English Learner Hispanic Non-English Learner Hispanic English Learner with Disabilities	cv	CV	CV	CV	cv	
Hispanic Non-English Learner Hispanic English Learner with Disabilities	cv	CV	CV	CV	cv	
Hispanic English Learner with Disabilities	cv	CV	CV	CV	cv	
· •	cv	CV	CV	CV	cv	
	cv	CV	CV	CV	cv	
Hispanic English Learner without Disabilities	cv	CV	CV	CV	cv	
Hispanic Non-English Learner with Disabilities	CV	CV	CV	CV	CV	
Hispanic Non-English Learner without Disabilities	CV	CV	CV	cv	CV	
Hispanic Female	CV	CV	CV	cv	CV	
Hispanic Female with Disabilities	CV	CV	CV	cv	CV	
Hispanic Female without Disabilities	CV	CV	CV	CV	CV	
Hispanic Female English Learner	CV	CV	CV	CV	CV	
Hispanic Female Non-English Learner	CV	CV	CV	CV	CV	
Hispanic Female English Learner with Disabilities	CV	CV	CV	CV	CV	
Hispanic Female English Learner without Disabilities	CV	CV	CV	CV	CV	
Hispanic Female Non-English Learner with Disabilities	cv	CV	cv	cv	cv	
Hispanic Female Non-English Learner without Disabilities	CV	CV	CV	CV	CV	
Hispanic Male	CV	CV	CV	CV	CV	
Hispanic Male with Disabilities	CV	CV	CV	CV	CV	
Hispanic Male without Disabilities	cv	CV	cv	cv	cv	
Hispanic Male English Learner	CV	CV	CV	CV	CV	
Hispanic Male Non-English Learner	CV	CV	CV	CV	CV	
Hispanic Male English Learner with Disabilities	CV	CV	CV	CV	CV	
Hispanic Male English Learner without Disabilities	CV	CV	CV	CV	CV	
Hispanic Male Non-English Learner with Disabilities	cv	cv	cv	cv	cv	
Hispanic Male Non-English Learner without Disabilities	cv	CV	CV	CV	CV	
Caucasian	CV	CV	CV	CV	CV	
Caucasian Students with Disabilities	cv	CV	CV	CV	CV	
Caucasian Students with Disabilities	cv	CV	CV	CV	CV	
Caucasian English Learner	cv	cv	cv	cv	cv	
Caucasian Non-English Learner	cv	CV	CV	CV	CV	
Caucasian English Learner without Disabilities	cv	cv	CV	CV	CV	
Caucasian Non-English Learner with Disabilities	cv	CV	CV	CV	CV	
Caucasian Non-English Learner without Disabilities	cv					
Caucasian Female		CV	CV	CV	CV	



	2019-2020				
Caucasian Female with Disabilities	cv	cv	CV	cv	cv
Caucasian Female without Disabilities	CV	cv	CV	cv	CV
Caucasian Female English Learner	CV	CV	cv	CV	cv
Caucasian Female Non-English Learner	CV	CV	cv	CV	cv
Caucasian Female English Learner without Disabilities	CV	cv	CV	CV	CV
Caucasian Female Non-English Learner with Disabilities	CV	cv	CV	cv	CV
Caucasian Female Non-English Learner without Disabilities	CV	cv	CV	cv	CV
Caucasian Male	CV	cv	CV	CV	CV
Caucasian Male with Disabilities	CV	cv	CV	CV	CV
Caucasian Male without Disabilities	CV	cv	CV	cv	CV
Caucasian Male Non-English Learner	CV	CV	cv	CV	cv
Caucasian Male Non-English Learner with Disabilities	CV	CV	cv	CV	cv
Caucasian Male Non-English Learner without Disabilities	CV	CV	cv	cv	CV



Van Buren School District - 1705000

MODULE: Crosstab - ACT Aspire

	2019-2020					
	% Tested	% In Need of Support	% Close	% Ready	% Exceeds	
Grade 10 Science						
All	cv	cv	cv	CV	CV	
Students with Disabilities	CV	CV	CV	CV	CV	
Students without Disabilities	cv	cv	CV	CV	CV	
English Learner	cv	cv	CV	CV	cv	
Non-English Learner	CV	CV	CV	CV	CV	
English Learner Students with Disabilities	CV	CV	CV	CV	CV	
English Learner Students without Disabilities	CV	CV	CV	CV	CV	
Non-English Learner Students with Disabilities	cv	cv	cv	CV	CV	
Non-English Learner Students without Disabilities	cv	cv	cv	CV	CV	
Female	cv	cv	cv	CV	CV	
Female Students with Disabilities	cv	cv	cv	CV	cv	
Female Students without Disabilities	cv	cv	cv	CV	CV	
Female English Learner	cv	cv	cv	CV	CV	
Female Non-English Learner	cv	cv	cv	CV	cv	
Female English Learner with Disabilities	cv	cv	cv	CV	cv	
Female English Learner without Disabilities	cv	cv	cv	CV	CV	
Female Non-English Learner with Disabilities	cv	cv	cv	CV	CV	
Female Non-English Learner without Disabilities	cv	cv	cv	CV	CV	
Male	cv	cv	cv	CV	cv	
Male Students with Disabilities	cv	cv	cv	CV	cv	
Male Students without Disabilities	cv	cv	cv	CV	CV	
Male English Learner	cv	cv	cv	CV	CV	
Male Non-English Learner	cv	cv	cv	CV	CV	
Male English Learner with Disabilities	cv	cv	cv	CV	CV	
Male English Learner without Disabilities	cv	cv	cv	CV	CV	
Male Non-English Learner with Disabilities	cv	cv	cv	CV	CV	
Male Non-English Learner without Disabilities	cv	cv	cv	CV	cv	
African-American	cv	cv	cv	CV	CV	
African-American Students with Disabilities	cv	cv	cv	CV	CV	
African-American Students without Disabilities	cv	cv	cv	CV	CV	
African-American Non-English Learner	CV	cv	CV	CV	CV	
African-American Non-English Learner with Disabilities	cv	cv	cv	CV	cv	
African-American Non-English Learner without Disabilities	CV	cv	CV	CV	cv	
African-American Female	CV	cv	CV	CV	cv	
African-American Female with Disabilities	CV	cv	CV	CV	cv	
African-American Female without Disabilities	cv	cv	CV	CV	CV	
African-American Female Non-English Learner	cv	cv	CV	CV	CV	
African-American Female Non-English Learner with Disabilities	cv	cv	cv	CV	CV	

	2019-2020					
African-American Female Non-English Learner without Disabilities	cv	cv	cv	cv	cv	
African-American Male	CV	cv	CV	CV	cv	
African-American Male with Disabilities	CV	cv	CV	CV	cv	
African-American Male without Disabilities	cv	cv	cv	cv	CV	
African-American Male Non-English Learner	cv	cv	cv	cv	CV	
African-American Male Non-English Learner with Disabilities	cv	CV	CV	CV	CV	
African-American Male Non-English Learner without Disabilities	cv	CV	cv	cv	cv	
Hispanic	cv	CV	CV	CV	CV	
Hispanic Students with Disabilities	cv	CV	CV	CV	CV	
Hispanic Students without Disabilities	cv	CV	CV	CV	CV	
Hispanic English Learner	cv	CV	cv	cv	cv	
Hispanic Non-English Learner	cv	CV	cv	cv	cv	
Hispanic English Learner with Disabilities	cv	CV	cv	cv	cv	
Hispanic English Learner without Disabilities	cv	CV	cv	cv	cv	
Hispanic Non-English Learner with Disabilities	CV	cv	cv	cv	cv	
Hispanic Non-English Learner without Disabilities	CV	cv	cv	cv	cv	
Hispanic Female	CV	cv	cv	cv	cv	
Hispanic Female with Disabilities	CV	cv	cv	cv	cv	
Hispanic Female without Disabilities	CV	CV	CV	CV	cv	
Hispanic Female English Learner	CV	CV	CV	CV	cv	
Hispanic Female Non-English Learner	CV	CV	CV	CV	cv	
Hispanic Female English Learner with Disabilities	CV	CV	CV	CV	cv	
Hispanic Female English Learner without Disabilities	CV	CV	CV	CV	cv	
Hispanic Female Non-English Learner with Disabilities	CV	CV	CV	CV	cv	
Hispanic Female Non-English Learner without Disabilities	CV	cv	cv	cv	cv	
Hispanic Male	cv	cv	cv	cv	CV	
Hispanic Male with Disabilities	CV	cv	CV	CV	cv	
Hispanic Male without Disabilities	CV	cv	cv	cv	cv	
Hispanic Male English Learner	CV	cv	cv	cv	cv	
Hispanic Male Non-English Learner	cv	cv	cv	cv	CV	
Hispanic Male English Learner with Disabilities	CV	cv	cv	cv	cv	
Hispanic Male English Learner without Disabilities	CV	cv	cv	cv	cv	
Hispanic Male Non-English Learner with Disabilities	CV	cv	cv	cv	cv	
Hispanic Male Non-English Learner without Disabilities	cv	cv	CV	cv	cv	
Caucasian	cv	cv	CV	cv	cv	
Caucasian Students with Disabilities	cv	cv	CV	cv	cv	
Caucasian Students without Disabilities	cv	cv	CV	cv	cv	
Caucasian English Learner	cv	cv	CV	cv	cv	
Caucasian Non-English Learner	cv	cv	CV	cv	cv	
Caucasian English Learner without Disabilities	CV	cv	cv	cv	CV	
Caucasian Non-English Learner with Disabilities	cv	cv	CV	cv	cv	
Caucasian Non-English Learner without Disabilities	cv	cv	CV	CV	cv	
Caucasian Female	CV	CV	cv	CV	cv	



	2019-2020				
Caucasian Female with Disabilities	cv	cv	cv	CV	cv
Caucasian Female without Disabilities	CV	cv	CV	CV	cv
Caucasian Female English Learner	CV	CV	cv	CV	cv
Caucasian Female Non-English Learner	CV	CV	cv	CV	cv
Caucasian Female English Learner without Disabilities	CV	cv	cv	CV	CV
Caucasian Female Non-English Learner with Disabilities	CV	cv	CV	CV	cv
Caucasian Female Non-English Learner without Disabilities	CV	cv	CV	CV	cv
Caucasian Male	CV	cv	CV	CV	CV
Caucasian Male with Disabilities	CV	cv	cv	CV	CV
Caucasian Male without Disabilities	CV	CV	cv	cv	cv
Caucasian Male Non-English Learner	CV	CV	cv	CV	cv
Caucasian Male Non-English Learner with Disabilities	CV	CV	cv	CV	cv
Caucasian Male Non-English Learner without Disabilities	CV	CV	cv	cv	cv

Van Buren School District - 1705000

MODULE: Crosstab - ACT Aspire

MY SCHOOL INFO
SEARCH • COMPARE • INFORM

			2019-2020		
	% Tested	% In Need of Support	% Close	% Ready	% Exceeds
All Grades English Language Arts (ELA)					
All	cv	cv	cv	cv	cv
Students with Disabilities	CV	CV	cv	CV	cv
Students without Disabilities	CV	CV	cv	CV	cv
English Learner	CV	CV	cv	CV	cv
Non-English Learner	CV	CV	cv	CV	cv
English Learner Students with Disabilities	CV	CV	cv	CV	cv
English Learner Students without Disabilities	CV	CV	cv	CV	cv
Non-English Learner Students with Disabilities	CV	CV	cv	CV	cv
Non-English Learner Students without Disabilities	CV	CV	cv	CV	cv
Female	cv	cv	cv	cv	cv
Female Students with Disabilities	CV	CV	cv	CV	cv
Female Students without Disabilities	cv	cv	cv	CV	cv
Female English Learner	cv	cv	cv	CV	cv
Female Non-English Learner	cv	cv	cv	CV	cv
Female English Learner with Disabilities	CV	CV	cv	CV	cv
Female English Learner without Disabilities	CV	cv	cv	CV	cv
Female Non-English Learner with Disabilities	CV	CV	cv	CV	cv
Female Non-English Learner without Disabilities	cv	cv	cv	CV	cv
Male	CV	CV	cv	CV	cv
Male Students with Disabilities	CV	cv	cv	CV	cv
Male Students without Disabilities	cv	cv	cv	CV	cv
Male English Learner	cv	cv	cv	CV	cv
Male Non-English Learner	cv	cv	cv	CV	cv
Male English Learner with Disabilities	CV	cv	cv	CV	cv
Male English Learner without Disabilities	CV	cv	cv	CV	cv
Male Non-English Learner with Disabilities	CV	cv	cv	CV	cv
Male Non-English Learner without Disabilities	CV	cv	cv	CV	cv
African-American	CV	CV	CV	CV	CV
African-American Students with Disabilities	CV	CV	CV	CV	CV
African-American Students without Disabilities	CV	CV	CV	CV	CV
African-American Non-English Learner	CV	cv	CV	CV	cv
African-American Non-English Learner with Disabilities	CV	CV	cv	CV	cv
African-American Non-English Learner without Disabilities	CV	cv	CV	cv	cv
African-American Female	CV	cv	CV	cv	cv
African-American Female with Disabilities	CV	cv	CV	cv	cv
African-American Female without Disabilities	CV	CV	cv	CV	cv
African-American Female Non-English Learner	CV	CV	cv	CV	cv
African-American Female Non-English Learner with Disabilities	CV	cv	CV	CV	CV

	2019-2020					
African-American Female Non-English Learner without Disabilities	cv	cv	cv	cv	cv	
African-American Male	cv	CV	CV	cv	cv	
African-American Male with Disabilities	CV	cv	CV	CV	cv	
African-American Male without Disabilities	CV	cv	CV	cv	cv	
African-American Male Non-English Learner	CV	cv	cv	cv	cv	
African-American Male Non-English Learner with Disabilities	CV	cv	cv	cv	cv	
African-American Male Non-English Learner without Disabilities	CV	cv	CV	cv	cv	
Hispanic	CV	cv	cv	cv	cv	
Hispanic Students with Disabilities	CV	cv	cv	cv	cv	
Hispanic Students without Disabilities	CV	cv	cv	cv	cv	
Hispanic English Learner	CV	cv	cv	cv	cv	
Hispanic Non-English Learner	CV	cv	CV	cv	cv	
Hispanic English Learner with Disabilities	CV	cv	cv	cv	cv	
Hispanic English Learner without Disabilities	CV	cv	cv	cv	cv	
Hispanic Non-English Learner with Disabilities	CV	cv	CV	cv	cv	
Hispanic Non-English Learner without Disabilities	CV	cv	CV	cv	cv	
Hispanic Female	CV	cv	CV	CV	cv	
Hispanic Female with Disabilities	CV	cv	CV	CV	cv	
Hispanic Female without Disabilities	CV	CV	CV	CV	cv	
Hispanic Female English Learner	CV	CV	CV	CV	cv	
Hispanic Female Non-English Learner	CV	CV	CV	CV	cv	
Hispanic Female English Learner with Disabilities	CV	CV	CV	CV	cv	
Hispanic Female English Learner without Disabilities	CV	CV	CV	CV	cv	
Hispanic Female Non-English Learner with Disabilities	CV	CV	CV	CV	cv	
Hispanic Female Non-English Learner without Disabilities	CV	CV	CV	CV	cv	
Hispanic Male	CV	cv	CV	cv	cv	
Hispanic Male with Disabilities	CV	cv	CV	CV	cv	
Hispanic Male without Disabilities	CV	CV	CV	CV	cv	
Hispanic Male English Learner	CV	cv	CV	CV	cv	
Hispanic Male Non-English Learner	CV	cv	CV	cv	cv	
Hispanic Male English Learner with Disabilities	CV	cv	CV	CV	cv	
Hispanic Male English Learner without Disabilities	CV	CV	CV	CV	cv	
Hispanic Male Non-English Learner with Disabilities	CV	cv	CV	CV	cv	
Hispanic Male Non-English Learner without Disabilities	CV	CV	CV	CV	cv	
Caucasian	cv	CV	cv	CV	cv	
Caucasian Students with Disabilities	cv	cv	cv	cv	cv	
Caucasian Students without Disabilities	CV	CV	CV	CV	cv	
Caucasian English Learner	CV	CV	cv	CV	cv	
Caucasian Non-English Learner	cv	CV	cv	cv	cv	
Caucasian English Learner without Disabilities	cv	cv	cv	cv	cv	
Caucasian Non-English Learner with Disabilities	cv	CV	cv	cv	cv	
Caucasian Non-English Learner without Disabilities	cv	cv	cv	CV	cv	



			2019-20	20	
Caucasian Female with Disabilities	cv	cv	CV	CV	cv
Caucasian Female without Disabilities	CV	cv	CV	CV	cv
Caucasian Female English Learner	CV	CV	cv	CV	cv
Caucasian Female Non-English Learner	CV	CV	cv	CV	cv
Caucasian Female English Learner without Disabilities	cv	cv	CV	CV	CV
Caucasian Female Non-English Learner with Disabilities	CV	CV	cv	CV	cv
Caucasian Female Non-English Learner without Disabilities	CV	cv	CV	CV	cv
Caucasian Male	cv	cv	CV	CV	CV
Caucasian Male with Disabilities	cv	cv	CV	CV	CV
Caucasian Male without Disabilities	CV	CV	cv	cv	cv
Caucasian Male Non-English Learner	CV	CV	cv	CV	cv
Caucasian Male Non-English Learner with Disabilities	CV	CV	cv	CV	cv
Caucasian Male Non-English Learner without Disabilities	CV	CV	cv	cv	cv



Van Buren School District - 1705000

MODULE: Crosstab - ACT Aspire

	2019-2020					
	% Tested	% In Need of Support	% Close	% Ready	% Exceeds	
All Grades Mathematics						
All	CV	CV	CV	CV	cv	
Students with Disabilities	cv	CV	cv	CV	cv	
Students without Disabilities	cv	CV	cv	CV	cv	
English Learner	cv	cv	cv	CV	CV	
Non-English Learner	cv	cv	cv	CV	CV	
English Learner Students with Disabilities	cv	CV	cv	CV	CV	
English Learner Students without Disabilities	cv	CV	cv	CV	CV	
Non-English Learner Students with Disabilities	cv	cv	cv	CV	CV	
Non-English Learner Students without Disabilities	cv	cv	cv	CV	CV	
Female	cv	cv	cv	CV	CV	
Female Students with Disabilities	cv	cv	cv	CV	CV	
Female Students without Disabilities	CV	cv	CV	CV	CV	
Female English Learner	CV	CV	CV	CV	CV	
Female Non-English Learner	CV	cv	CV	CV	CV	
Female English Learner with Disabilities	cv	cv	cv	CV	CV	
Female English Learner without Disabilities	cv	CV	CV	CV	cv	
Female Non-English Learner with Disabilities	CV	CV	CV	CV	CV	
Female Non-English Learner without Disabilities	cv	CV	CV	CV	cv	
Male	CV	CV	CV	CV	CV	
Male Students with Disabilities	cv	CV	CV	CV	cv	
Male Students without Disabilities	cv	CV	CV	CV	cv	
Male English Learner	CV	CV	CV	CV	CV	
Male Non-English Learner	CV	CV	CV	CV	CV	
Male English Learner with Disabilities	cv	cv	cv	CV	CV	
Male English Learner without Disabilities	cv	cv	cv	CV	CV	
Male Non-English Learner with Disabilities	cv	cv	cv	CV	CV	
Male Non-English Learner without Disabilities	cv	cv	cv	CV	CV	
African-American	cv	cv	cv	CV	CV	
African-American Students with Disabilities	cv	cv	cv	CV	CV	
African-American Students without Disabilities	CV	cv	CV	CV	CV	
African-American Non-English Learner	CV	cv	CV	CV	cv	
African-American Non-English Learner with Disabilities	CV	cv	CV	CV	CV	
African-American Non-English Learner without Disabilities	CV	cv	CV	CV	CV	
African-American Female	cv	cv	cv	CV	CV	
African-American Female with Disabilities	cv	cv	cv	CV	CV	
African-American Female without Disabilities	cv	cv	CV	CV	CV	
African-American Female Non-English Learner	cv	cv	CV	CV	CV	
African-American Female Non-English Learner with Disabilities	CV	CV	CV	CV	CV	

			2019-20	20	
African-American Female Non-English Learner without Disabilities	cv	cv	cv	cv	cv
African-American Male	cv	CV	CV	cv	cv
African-American Male with Disabilities	CV	cv	CV	CV	cv
African-American Male without Disabilities	CV	cv	CV	cv	cv
African-American Male Non-English Learner	CV	cv	cv	cv	cv
African-American Male Non-English Learner with Disabilities	CV	cv	cv	cv	cv
African-American Male Non-English Learner without Disabilities	CV	cv	CV	cv	cv
Hispanic	CV	cv	cv	cv	cv
Hispanic Students with Disabilities	CV	cv	cv	cv	cv
Hispanic Students without Disabilities	CV	cv	cv	cv	cv
Hispanic English Learner	CV	cv	cv	cv	cv
Hispanic Non-English Learner	CV	cv	CV	cv	cv
Hispanic English Learner with Disabilities	CV	cv	cv	cv	cv
Hispanic English Learner without Disabilities	CV	cv	cv	cv	cv
Hispanic Non-English Learner with Disabilities	CV	cv	CV	cv	cv
Hispanic Non-English Learner without Disabilities	CV	cv	CV	cv	cv
Hispanic Female	CV	cv	CV	CV	cv
Hispanic Female with Disabilities	CV	cv	CV	CV	cv
Hispanic Female without Disabilities	CV	CV	CV	CV	cv
Hispanic Female English Learner	CV	CV	CV	CV	cv
Hispanic Female Non-English Learner	CV	CV	CV	CV	cv
Hispanic Female English Learner with Disabilities	CV	CV	CV	CV	cv
Hispanic Female English Learner without Disabilities	CV	CV	CV	CV	cv
Hispanic Female Non-English Learner with Disabilities	CV	CV	CV	CV	cv
Hispanic Female Non-English Learner without Disabilities	CV	CV	CV	CV	cv
Hispanic Male	CV	cv	CV	cv	cv
Hispanic Male with Disabilities	CV	cv	CV	CV	cv
Hispanic Male without Disabilities	CV	CV	CV	CV	cv
Hispanic Male English Learner	CV	cv	CV	CV	cv
Hispanic Male Non-English Learner	CV	cv	CV	cv	cv
Hispanic Male English Learner with Disabilities	CV	cv	CV	CV	cv
Hispanic Male English Learner without Disabilities	CV	CV	CV	CV	cv
Hispanic Male Non-English Learner with Disabilities	CV	cv	CV	CV	cv
Hispanic Male Non-English Learner without Disabilities	CV	CV	CV	CV	cv
Caucasian	cv	CV	cv	CV	cv
Caucasian Students with Disabilities	cv	cv	cv	cv	cv
Caucasian Students without Disabilities	CV	CV	CV	CV	cv
Caucasian English Learner	CV	CV	cv	CV	cv
Caucasian Non-English Learner	cv	CV	cv	cv	cv
Caucasian English Learner without Disabilities	cv	cv	cv	cv	cv
Caucasian Non-English Learner with Disabilities	cv	CV	cv	cv	cv
Caucasian Non-English Learner without Disabilities	cv	cv	cv	CV	cv



			2019-20	)20	
Caucasian Female with Disabilities	cv	cv	CV	cv	cv
Caucasian Female without Disabilities	CV	cv	CV	cv	CV
Caucasian Female English Learner	CV	CV	cv	CV	cv
Caucasian Female Non-English Learner	CV	CV	cv	CV	cv
Caucasian Female English Learner without Disabilities	CV	cv	CV	CV	CV
Caucasian Female Non-English Learner with Disabilities	CV	cv	CV	cv	CV
Caucasian Female Non-English Learner without Disabilities	CV	cv	CV	cv	CV
Caucasian Male	CV	cv	CV	CV	CV
Caucasian Male with Disabilities	CV	cv	CV	CV	CV
Caucasian Male without Disabilities	CV	cv	CV	cv	CV
Caucasian Male Non-English Learner	CV	CV	cv	CV	cv
Caucasian Male Non-English Learner with Disabilities	CV	CV	cv	CV	cv
Caucasian Male Non-English Learner without Disabilities	CV	CV	cv	cv	CV



Van Buren School District - 1705000

MODULE: Crosstab - ACT Aspire

| 2019-2020 | | 2019-2020 | | 2019-2020 | | 2019-2020 | | 2019-2020 | | 2019-2020 | | 2019-2020 | | 2019-2020 | | 2019-2020 | | 2019-2020 | | 2019-2020 | | 2019-2020 | | 2019-2020 | | 2019-2020 | | 2019-2020 | | 2019-2020 | | 2019-2020 | | 2019-2020 | | 2019-2020 | | 2019-2020 | | 2019-2020 | | 2019-2020 | | 2019-2020 | | 2019-2020 | | 2019-2020 | | 2019-2020 | | 2019-2020 | | 2019-2020 | | 2019-2020 | | 2019-2020 | | 2019-2020 | | 2019-2020 | | 2019-2020 | | 2019-2020 | | 2019-2020 | | 2019-2020 | | 2019-2020 | | 2019-2020 | | 2019-2020 | | 2019-2020 | | 2019-2020 | | 2019-2020 | | 2019-2020 | | 2019-2020 | | 2019-2020 | | 2019-2020 | | 2019-2020 | | 2019-2020 | | 2019-2020 | | 2019-2020 | | 2019-2020 | | 2019-2020 | | 2019-2020 | | 2019-2020 | | 2019-2020 | | 2019-2020 | | 2019-2020 | | 2019-2020 | | 2019-2020 | | 2019-2020 | | 2019-2020 | | 2019-2020 | | 2019-2020 | | 2019-2020 | | 2019-2020 | | 2019-2020 | | 2019-2020 | | 2019-2020 | | 2019-2020 | | 2019-2020 | | 2019-2020 | | 2019-2020 | | 2019-2020 | | 2019-2020 | | 2019-2020 | | 2019-2020 | | 2019-2020 | | 2019-2020 | | 2019-2020 | | 2019-2020 | | 2019-2020 | | 2019-2020 | | 2019-2020 | | 2019-2020 | | 2019-2020 | | 2019-2020 | | 2019-2020 | | 2019-2020 | | 2019-2020 | | 2019-2020 | | 2019-2020 | | 2019-2020 | | 2019-2020 | | 2019-2020 | | 2019-2020 | | 2019-2020 | | 2019-2020 | | 2019-2020 | | 2019-2020 | | 2019-2020 | | 2019-2020 | | 2019-2020 | | 2019-2020 | | 2019-2020 | | 2019-2020 | | 2019-2020 | | 2019-2020 | | 2019-2020 | | 2019-2020 | | 2019-2020 | | 2019-2020 | | 2019-2020 | | 2019-2020 | | 2019-2020 | | 2019-2020 | | 2019-2020 | | 2019-2020 | | 2019-2020 | | 2019-2020 | | 2019-2020 | | 2019-2020 | | 2019-2020 | | 2019-2020 | | 2019-2020 | | 2019-2020 | | 2019-2020 | | 2019-2020 | | 2019-2020 | | 2019-2020 | | 2019-2020 | | 2019-2020 | | 2019-2020 | | 2019-2020 | | 2019-2020 | | 2019-2020 | | 2019-2020 | | 2019-2020 | | 2019-2020 | | 2019-2020 | | 2019-2020 | | 2019-2020 | | 2019-2020 | | 2019-2020 | | 2019-2020 | | 2019-2020 | | 2019-2020 | |

	% Tested	% In Need of Support	% Close	% Ready	% Exceeds
All Grades Science					
All	CV	CV	cv	cv	CV
Students with Disabilities	CV	CV	cv	CV	CV
Students without Disabilities	CV	CV	CV	CV	CV
English Learner	CV	CV	cv	cv	CV
Non-English Learner	CV	CV	CV	CV	CV
English Learner Students with Disabilities	CV	CV	CV	CV	CV
English Learner Students without Disabilities	CV	cv	CV	CV	CV
Non-English Learner Students with Disabilities	CV	CV	cv	CV	CV
Non-English Learner Students without Disabilities	CV	cv	CV	CV	CV
Female	CV	CV	CV	CV	CV
Female Students with Disabilities	CV	CV	CV	CV	CV
Female Students without Disabilities	CV	CV	cv	cv	CV
Female English Learner	CV	CV	cv	cv	CV
Female Non-English Learner	CV	CV	cv	cv	CV
Female English Learner with Disabilities	CV	CV	cv	cv	CV
Female English Learner without Disabilities	CV	CV	cv	cv	CV
Female Non-English Learner with Disabilities	CV	CV	cv	cv	CV
Female Non-English Learner without Disabilities	CV	CV	CV	CV	CV
Male	CV	cv	CV	CV	CV
Male Students with Disabilities	CV	CV	cv	cv	CV
Male Students without Disabilities	CV	CV	CV	CV	CV
Male English Learner	CV	cv	CV	CV	CV
Male Non-English Learner	CV	CV	CV	CV	CV
Male English Learner with Disabilities	CV	cv	CV	CV	CV
Male English Learner without Disabilities	CV	CV	CV	CV	CV
Male Non-English Learner with Disabilities	CV	CV	CV	CV	CV
Male Non-English Learner without Disabilities	CV	CV	cv	cv	CV
African-American	CV	CV	CV	CV	CV
African-American Students with Disabilities	CV	CV	cv	cv	CV
African-American Students without Disabilities	CV	CV	cv	cv	CV
African-American Non-English Learner	CV	CV	cv	cv	CV
African-American Non-English Learner with Disabilities	CV	CV	cv	cv	CV
African-American Non-English Learner without Disabilities	CV	CV	cv	cv	CV
African-American Female	cv	cv	CV	cv	cv
African-American Female with Disabilities	cv	cv	cv	cv	CV
African-American Female without Disabilities	cv	cv	CV	cv	cv
African-American Female Non-English Learner	cv	cv	CV	cv	CV
African-American Female Non-English Learner with Disabilities	CV	CV	CV	CV	CV

			2019-20	20	
African-American Female Non-English Learner without Disabilities	cv	cv	cv	cv	cv
African-American Male	cv	CV	CV	cv	cv
African-American Male with Disabilities	CV	cv	CV	CV	cv
African-American Male without Disabilities	CV	cv	CV	cv	cv
African-American Male Non-English Learner	CV	cv	cv	cv	cv
African-American Male Non-English Learner with Disabilities	CV	cv	cv	cv	cv
African-American Male Non-English Learner without Disabilities	CV	cv	CV	cv	cv
Hispanic	CV	cv	cv	cv	cv
Hispanic Students with Disabilities	CV	cv	cv	cv	cv
Hispanic Students without Disabilities	CV	cv	cv	cv	cv
Hispanic English Learner	CV	cv	cv	cv	cv
Hispanic Non-English Learner	CV	cv	CV	cv	cv
Hispanic English Learner with Disabilities	CV	cv	cv	cv	cv
Hispanic English Learner without Disabilities	CV	cv	cv	cv	cv
Hispanic Non-English Learner with Disabilities	CV	cv	CV	cv	cv
Hispanic Non-English Learner without Disabilities	CV	cv	CV	cv	cv
Hispanic Female	CV	cv	CV	CV	cv
Hispanic Female with Disabilities	CV	cv	CV	CV	cv
Hispanic Female without Disabilities	CV	CV	CV	CV	cv
Hispanic Female English Learner	CV	CV	CV	CV	cv
Hispanic Female Non-English Learner	CV	CV	CV	CV	cv
Hispanic Female English Learner with Disabilities	CV	CV	CV	CV	cv
Hispanic Female English Learner without Disabilities	CV	CV	CV	CV	cv
Hispanic Female Non-English Learner with Disabilities	CV	CV	CV	CV	cv
Hispanic Female Non-English Learner without Disabilities	CV	CV	CV	CV	cv
Hispanic Male	CV	cv	CV	cv	cv
Hispanic Male with Disabilities	CV	cv	CV	CV	cv
Hispanic Male without Disabilities	CV	CV	CV	CV	cv
Hispanic Male English Learner	CV	cv	CV	CV	cv
Hispanic Male Non-English Learner	CV	cv	CV	cv	cv
Hispanic Male English Learner with Disabilities	CV	cv	CV	CV	cv
Hispanic Male English Learner without Disabilities	CV	CV	CV	CV	cv
Hispanic Male Non-English Learner with Disabilities	CV	cv	CV	CV	cv
Hispanic Male Non-English Learner without Disabilities	CV	CV	CV	CV	cv
Caucasian	cv	CV	cv	CV	cv
Caucasian Students with Disabilities	cv	cv	cv	cv	cv
Caucasian Students without Disabilities	CV	CV	CV	CV	cv
Caucasian English Learner	CV	CV	cv	CV	cv
Caucasian Non-English Learner	cv	CV	cv	cv	cv
Caucasian English Learner without Disabilities	cv	cv	cv	cv	cv
Caucasian Non-English Learner with Disabilities	cv	CV	cv	cv	cv
Caucasian Non-English Learner without Disabilities	cv	cv	cv	CV	cv



			2019-20	)20	
Caucasian Female with Disabilities	cv	cv	CV	cv	cv
Caucasian Female without Disabilities	CV	cv	CV	cv	CV
Caucasian Female English Learner	CV	CV	cv	CV	cv
Caucasian Female Non-English Learner	CV	CV	cv	CV	cv
Caucasian Female English Learner without Disabilities	CV	cv	CV	CV	CV
Caucasian Female Non-English Learner with Disabilities	CV	cv	CV	cv	CV
Caucasian Female Non-English Learner without Disabilities	CV	cv	CV	cv	CV
Caucasian Male	CV	cv	CV	CV	CV
Caucasian Male with Disabilities	CV	cv	CV	CV	CV
Caucasian Male without Disabilities	CV	cv	CV	cv	CV
Caucasian Male Non-English Learner	CV	CV	cv	CV	cv
Caucasian Male Non-English Learner with Disabilities	CV	CV	cv	CV	cv
Caucasian Male Non-English Learner without Disabilities	CV	CV	cv	cv	CV



2019-2020 LEA# 1705033

Northridge Middle School - 1705033

Van Buren School District - 1705000

**MODULE: Crosstab - Graduation Rates** 

	2019-2020
Four Year Graduation Rates	
Four Year Graduation Rates are not available.	



2019-2020 LEA# 1705033

Northridge Middle School - 1705033

Van Buren School District - 1705000

**MODULE: Crosstab - Graduation Rates** 

	2019-2020
Five Year Graduation Rates	
Five Year Graduation Rates are not available.	



Van Buren School District - 1705000

MODULE: Crosstab - Growth

Northridge Middle School - 1705033

			201	9-2020		
	Mean Math VAS	Mean ELA VAS	Mean Content VAS	Mean Science VAS	Mean ELP VAS	Mean Content w/ELP VAS
Grade 6						
All	CV	cv	cv	CV	CV	CV
Students with Disabilities	CV	cv	cv	cv	CV	cv
Students without Disabilities	cv	cv	cv	cv	cv	CV
English Learner	CV	cv	cv	cv	CV	cv
Non-English Learner	CV	cv	cv	CV	CV	cv
English Learner Students with Disabilities	CV	cv	cv	CV	CV	cv
English Learner Students without Disabilities	CV	cv	cv	CV	CV	cv
Non-English Learner Students with Disabilities	CV	cv	cv	CV	CV	cv
Non-English Learner Students without Disabilities	CV	CV	cv	CV	CV	CV
Female	CV	CV	cv	CV	CV	cv
Female Students with Disabilities	CV	CV	cv	CV	CV	CV
Female Students without Disabilities	CV	CV	cv	CV	CV	cv
Female English Learner	CV	CV	cv	CV	CV	cv
Female Non-English Learner	CV	CV	cv	CV	CV	CV
Female English Learner with Disabilities	CV	CV	cv	CV	CV	CV
Female English Learner without Disabilities	CV	CV	cv	CV	CV	CV
Female Non-English Learner with Disabilities	CV	cv	cv	CV	CV	CV
Female Non-English Learner without Disabilities	CV	cv	cv	cv	CV	CV
Male	CV	cv	cv	cv	CV	CV
Male Students with Disabilities	CV	CV	cv	CV	CV	CV
Male Students without Disabilities	CV	cv	cv	CV	CV	CV
Male English Learner	CV	cv	cv	CV	CV	CV
Male Non-English Learner	CV	cv	cv	CV	CV	CV
Male English Learner with Disabilities	CV	cv	cv	CV	CV	CV
Male English Learner without Disabilities	CV	cv	cv	CV	CV	CV
Male Non-English Learner with Disabilities	CV	cv	cv	CV	CV	CV
Male Non-English Learner without Disabilities	CV	cv	cv	CV	CV	CV
African-American	CV	CV	cv	CV	CV	CV
African-American Students with Disabilities	CV	cv	cv	CV	CV	CV
African-American Students without Disabilities	CV	cv	cv	CV	CV	CV
African-American Non-English Learner	CV	cv	cv	CV	CV	CV
African-American Non-English Learner with Disabilities	CV	cv	cv	CV	CV	CV
African-American Non-English Learner without Disabilities	CV	cv	cv	CV	CV	CV
African-American Female	CV	cv	cv	CV	CV	CV
African-American Female with Disabilities	CV	cv	cv	CV	CV	CV
African-American Female without Disabilities	CV	cv	cv	CV	CV	CV
African-American Female Non-English Learner	CV	cv	cv	CV	CV	cv

				2019-2020		
African-American Female Non-English Learner with Disabilities	cv	cv	cv	cv	cv	cv
African-American Female Non-English Learner without Disabilities	cv	cv	cv	cv	cv	cv
African-American Male	cv	CV	CV	CV	CV	CV
African-American Male with Disabilities	cv	CV	CV	CV	CV	CV
African-American Male without Disabilities	cv	cv	cv	CV	CV	cv
African-American Male Non-English Learner	cv	cv	cv	cv	cv	CV
African-American Male Non-English Learner with Disabilities	cv	CV	CV	CV	CV	CV
African-American Male Non-English Learner without Disabilities	cv	CV	CV	CV	CV	CV
Hispanic	cv	cv	cv	CV	CV	cv
Hispanic Students with Disabilities	cv	cv	cv	cv	cv	CV
Hispanic Students without Disabilities	cv	CV	CV	CV	CV	CV
Hispanic English Learner	cv	cv	CV	CV	CV	CV
Hispanic Non-English Learner	cv	cv	cv	CV	CV	cv
Hispanic English Learner with Disabilities	cv	cv	cv	cv	cv	cv
Hispanic English Learner without Disabilities	cv	CV	CV	CV	CV	CV
Hispanic Non-English Learner with Disabilities	cv	CV	CV	CV	CV	CV
Hispanic Non-English Learner without Disabilities	cv	CV	CV	CV	CV	CV
Hispanic Female	cv	cv	cv	cv	cv	CV
Hispanic Female with Disabilities	cv	CV	CV	CV	CV	CV
Hispanic Female without Disabilities	cv	CV	CV	CV	CV	CV
Hispanic Female English Learner	cv	cv	cv	cv	cv	cv
Hispanic Female Non-English Learner	cv	cv	cv	cv	cv	CV
Hispanic Female English Learner with Disabilities	cv	cv	CV	CV	CV	CV
Hispanic Female English Learner without Disabilities	cv	cv	CV	CV	CV	CV
Hispanic Female Non-English Learner with Disabilities	cv	CV	CV	CV	CV	CV
Hispanic Female Non-English Learner without Disabilities	cv	CV	CV	CV	CV	CV
Hispanic Male	cv	CV	CV	CV	CV	CV
Hispanic Male with Disabilities	cv	cv	cv	CV	CV	cv
Hispanic Male without Disabilities	cv	cv	cv	cv	cv	CV
Hispanic Male English Learner	cv	CV	CV	CV	CV	CV
Hispanic Male Non-English Learner	cv	CV	CV	CV	CV	CV
Hispanic Male English Learner with Disabilities	cv	CV	CV	CV	CV	CV
Hispanic Male English Learner without Disabilities	cv	cv	cv	cv	cv	cv
Hispanic Male Non-English Learner with Disabilities	cv	cv	cv	cv	cv	cv
Hispanic Male Non-English Learner without Disabilities	cv	cv	cv	cv	cv	CV
Caucasian	cv	cv	cv	cv	cv	cv
Caucasian Students with Disabilities	cv	cv	cv	cv	cv	cv
Caucasian Students without Disabilities	cv	cv	cv	cv	cv	cv
Caucasian English Learner	cv	cv	cv	cv	cv	cv
Caucasian Non-English Learner	cv	cv	cv	cv	cv	cv
Caucasian English Learner without Disabilities	cv	cv	cv	cv	cv	cv
Caucasian Non-English Learner with Disabilities	cv	cv	cv	cv	cv	cv
Caucasian Non-English Learner without Disabilities	cv	cv	cv	cv	cv	cv
Caucasian Female	cv	cv	cv	cv	cv	cv

			201	9-2020		
Caucasian Female with Disabilities	cv	cv	cv	cv	cv	CV
Caucasian Female without Disabilities	cv	cv	cv	CV	CV	cv
Caucasian Female English Learner	cv	cv	cv	CV	CV	cv
Caucasian Female Non-English Learner	cv	cv	cv	CV	cv	cv
Caucasian Female English Learner without Disabilities	cv	cv	cv	CV	cv	cv
Caucasian Female Non-English Learner with Disabilities	cv	cv	cv	CV	cv	cv
Caucasian Female Non-English Learner without Disabilities	cv	cv	cv	CV	cv	cv
Caucasian Male	cv	cv	CV	cv	CV	cv
Caucasian Male with Disabilities	cv	cv	CV	CV	CV	CV
Caucasian Male without Disabilities	cv	cv	cv	CV	cv	cv
Caucasian Male Non-English Learner	cv	cv	cv	CV	cv	cv
Caucasian Male Non-English Learner with Disabilities	cv	cv	cv	CV	cv	cv
Caucasian Male Non-English Learner without Disabilities	CV	cv	cv	cv	cv	cv
	Mean Ma VAS	th Mean ELA VAS	Mean Content VAS	Mean Science VAS	Mean ELP VAS	Mean Content w/ELP VAS
Grade 7						
All	CV	CV	CV	CV	CV	CV
Students with Disabilities	CV	cv	CV	CV	CV	cv
Students without Disabilities	CV	CV	CV	CV	CV	CV
English Learner	CV	cv	CV	CV	CV	cv
Non-English Learner	CV	CV	CV	CV	CV	CV
English Learner Students with Disabilities	CV	CV	CV	CV	CV	CV
English Learner Students without Disabilities	CV	CV	CV	CV	CV	CV
Non-English Learner Students with Disabilities	CV	cv	CV	CV	CV	CV
Non-English Learner Students without Disabilities	CV	CV	CV	CV	CV	CV
Female	CV	CV	CV	CV	CV	CV
Female Students with Disabilities	CV	cv	CV	CV	CV	cv
Female Students without Disabilities	CV	cv	CV	CV	CV	cv
Female English Learner	CV	cv	CV	CV	CV	cv
Female Non-English Learner	CV	cv	CV	CV	CV	cv
Female English Learner with Disabilities	CV	cv	CV	CV	CV	cv
Female English Learner without Disabilities	CV	cv	CV	CV	CV	CV
Female Non-English Learner with Disabilities	CV	cv	cv	CV	cv	cv
Female Non-English Learner without Disabilities	cv	CV	cv	cv	CV	CV
Male	CV	cv	cv	CV	cv	cv
Male Students with Disabilities	CV	cv	CV	cv	cv	CV
Male Students without Disabilities	CV	cv	cv	cv	cv	CV
Male English Learner	CV	cv	cv	cv	cv	CV
Male Non-English Learner	CV	cv	cv	CV	cv	cv
Male English Learner with Disabilities	CV	cv	CV	cv	CV	CV
Male English Learner without Disabilities	CV	cv	cv	CV	CV	CV
Male Non-English Learner with Disabilities	CV	cv	cv	cv	cv	CV
Mala Nan Fastiah Lasman without Disabilities	01/	01/	01/	01/	01/	01/

CV

CV

Male Non-English Learner without Disabilities

				2019-2020			
African-American	cv	cv	cv	cv	cv	cv	
African-American Students with Disabilities	cv	cv	cv	cv	cv	CV	
African-American Students without Disabilities	cv	cv	cv	cv	cv	CV	
African-American Non-English Learner	cv	cv	cv	cv	cv	cv	
African-American Non-English Learner with Disabilities	cv	cv	CV	cv	cv	cv	
African-American Non-English Learner without Disabilities	cv	cv	CV	cv	cv	cv	
African-American Female	cv	CV	CV	cv	cv	cv	
African-American Female with Disabilities	cv	cv	cv	cv	cv	cv	
African-American Female without Disabilities	cv	cv	cv	cv	cv	cv	
African-American Female Non-English Learner	cv	CV	CV	cv	cv	cv	
African-American Female Non-English Learner with Disabilities	cv	cv	cv	cv	cv	cv	
African-American Female Non-English Learner without Disabilities	cv	cv	cv	cv	cv	cv	
African-American Male	cv	CV	CV	cv	cv	cv	
African-American Male with Disabilities	cv	cv	cv	cv	cv	cv	
African-American Male without Disabilities	cv	cv	cv	cv	cv	cv	
African-American Male Non-English Learner	cv	cv	cv	cv	cv	cv	
African-American Male Non-English Learner with Disabilities	cv	cv	cv	cv	cv	CV	
African-American Male Non-English Learner without Disabilities	cv	cv	cv	CV	CV	cv	
Hispanic	cv	cv	cv	CV	CV	cv	
Hispanic Students with Disabilities	cv	cv	cv	CV	CV	cv	
Hispanic Students without Disabilities	cv	cv	cv	cv	cv	cv	
Hispanic English Learner	cv	cv	cv	cv	cv	CV	
Hispanic Non-English Learner	cv	cv	cv	cv	cv	CV	
Hispanic English Learner with Disabilities	cv	cv	cv	cv	cv	CV	
Hispanic English Learner without Disabilities	cv	cv	cv	CV	cv	cv	
Hispanic Non-English Learner with Disabilities	cv	cv	cv	cv	cv	cv	
Hispanic Non-English Learner without Disabilities	cv	cv	cv	cv	cv	cv	
Hispanic Female	cv	cv	CV	cv	cv	cv	
Hispanic Female with Disabilities	cv	cv	cv	cv	cv	cv	
Hispanic Female without Disabilities	cv	cv	cv	cv	cv	cv	
Hispanic Female English Learner	cv	cv	CV	cv	cv	cv	
Hispanic Female Non-English Learner	cv	CV	CV	cv	cv	cv	
Hispanic Female English Learner with Disabilities	cv	cv	cv	cv	cv	cv	
Hispanic Female English Learner without Disabilities	cv	cv	cv	cv	cv	cv	
Hispanic Female Non-English Learner with Disabilities	cv	cv	cv	cv	cv	cv	
Hispanic Female Non-English Learner without Disabilities	cv	cv	cv	cv	cv	cv	
Hispanic Male	cv	cv	cv	cv	CV	cv	
Hispanic Male with Disabilities	cv	cv	cv	cv	CV	cv	
Hispanic Male without Disabilities	cv	cv	cv	cv	cv	cv	
Hispanic Male English Learner	cv	cv	cv	cv	cv	cv	
Hispanic Male Non-English Learner	cv	cv	CV	cv	cv	cv	
Hispanic Male English Learner with Disabilities	cv	cv	CV	cv	cv	cv	
Hispanic Male English Learner without Disabilities	cv	cv	cv	cv	CV	cv	
Hispanic Male Non-English Learner with Disabilities	cv	cv	CV	cv	cv	cv	
The state of the s							

			201	9-2020		
Historia Mala Nas Fasiish I sassas viilhaut Disabilitia	OV	CV	OV	OV	OV	C)/
Hispanic Male Non-English Learner without Disabilities	cv	CV	CV	CV	CV	CV
Caucasian	CV	CV	cv	CV	cv	CV
Caucasian Students with Disabilities  Caucasian Students without Disabilities	cv	cv	CV	cv	CV	CV
Caucasian English Learner	CV	CV	CV	CV	CV	CV
Caucasian Non-English Learner	CV	cv	cv	CV	CV	CV
Caucasian English Learner without Disabilities	CV	CV	cv	cv	CV	CV
Caucasian Non-English Learner with Disabilities	cv	CV	CV	CV	CV	CV
Caucasian Non-English Learner without Disabilities	CV	CV	CV	CV	CV	CV
Caucasian Female	cv	cv	cv	cv	cv	cv
Caucasian Female with Disabilities	cv	CV	CV	CV	CV	CV
Caucasian Female without Disabilities	CV	cv	cv	cv	cv	CV
Caucasian Female English Learner	cv	cv	cv	cv	cv	CV
Caucasian Female Non-English Learner	cv	cv	cv	cv	cv	CV
Caucasian Female English Learner without Disabilities	CV	CV	CV	CV	CV	CV
Caucasian Female Non-English Learner with Disabilities	cv	CV	cv	cv	cv	CV
Caucasian Female Non-English Learner without Disabilities	CV	CV	CV	CV	CV	CV
Caucasian Male	CV	CV	CV	CV	CV	CV
Caucasian Male with Disabilities	CV	CV	CV	CV	CV	CV
Caucasian Male without Disabilities	CV	CV	CV	CV	CV	CV
Caucasian Male Non-English Learner	CV	CV	CV	CV	CV	CV
Caucasian Male Non-English Learner with Disabilities	CV	CV	CV	CV	CV	CV
Caucasian Male Non-English Learner with Disabilities  Caucasian Male Non-English Learner without Disabilities	cv	cv	cv	cv	cv	cv
	CV Mean Math	CV Mean ELA	CV Mean Content	CV Mean Science	CV Mean ELP	CV Mean Content
Caucasian Male Non-English Learner without Disabilities	CV Mean Math	CV Mean ELA	CV Mean Content	CV Mean Science	CV Mean ELP	CV Mean Content
Caucasian Male Non-English Learner without Disabilities  Grade 8	CV Mean Math VAS	CV Mean ELA VAS	Mean Content VAS	Mean Science VAS	CV Mean ELP VAS	Mean Content w/ELP VAS
Caucasian Male Non-English Learner without Disabilities  Grade 8  All	CV Mean Math VAS CV	CV Mean ELA VAS  CV	Mean Content VAS	Mean Science VAS	CV Mean ELP VAS  CV	Mean Content W/ELP VAS
Caucasian Male Non-English Learner without Disabilities  Grade 8  All  Students with Disabilities	CV Mean Math VAS  CV CV	CV Mean ELA VAS  CV CV	Mean Content VAS	Mean Science VAS	CV Mean ELP VAS  CV CV	Mean Content WELP VAS
Caucasian Male Non-English Learner without Disabilities  Grade 8  All  Students with Disabilities  Students without Disabilities	CV Mean Math VAS  CV CV CV	CV Mean ELA VAS  CV CV CV	CV Mean Content VAS  CV CV CV	CV Mean Science VAS  CV CV	CV Mean ELP VAS  CV CV CV	Mean Content WELP VAS
Caucasian Male Non-English Learner without Disabilities  Grade 8  All  Students with Disabilities  Students without Disabilities  English Learner	CV Mean Math VAS  CV CV CV CV	CV Mean ELA VAS  CV CV CV CV	CV Mean Content VAS  CV CV CV	CV Mean Science VAS  CV CV CV	CV Mean ELP VAS  CV CV CV CV	CV Mean Content WELP VAS  CV CV CV
Caucasian Male Non-English Learner without Disabilities  Grade 8  All  Students with Disabilities  Students without Disabilities  English Learner  Non-English Learner	CV Mean Math VAS  CV CV CV CV CV	CV Mean ELA VAS  CV CV CV CV CV	CV Mean Content VAS  CV CV CV CV CV	CV Mean Science VAS  CV CV CV CV	CV Mean ELP VAS  CV CV CV CV CV	CV Mean Content w/ELP VAS  CV CV CV CV
Caucasian Male Non-English Learner without Disabilities  Grade 8  All  Students with Disabilities  Students without Disabilities  English Learner  Non-English Learner  English Learner Students with Disabilities	CV Mean Math VAS  CV CV CV CV CV CV	CV Mean ELA VAS  CV CV CV CV CV CV	CV Mean Content VAS  CV CV CV CV CV CV	CV Mean Science VAS  CV CV CV CV CV CV	CV Mean ELP VAS  CV CV CV CV CV CV	CV Mean Content w/ELP VAS  CV CV CV CV CV CV
Caucasian Male Non-English Learner without Disabilities  Grade 8  All  Students with Disabilities  Students without Disabilities  English Learner  Non-English Learner  English Learner Students with Disabilities  English Learner Students without Disabilities  English Learner Students without Disabilities	CV Mean Math VAS  CV CV CV CV CV CV CV	CV Mean ELA VAS  CV CV CV CV CV CV CV	CV Mean Content VAS  CV CV CV CV CV CV CV	CV Mean Science VAS  CV CV CV CV CV CV CV	CV Mean ELP VAS  CV CV CV CV CV CV CV	CV Mean Content w/ELP VAS  CV CV CV CV CV CV CV
Caucasian Male Non-English Learner without Disabilities  Grade 8  All  Students with Disabilities  Students without Disabilities  English Learner  Non-English Learner  English Learner Students with Disabilities  English Learner Students without Disabilities  Non-English Learner Students without Disabilities  Non-English Learner Students with Disabilities	CV Mean Math VAS  CV CV CV CV CV CV CV	CV Mean ELA VAS  CV CV CV CV CV CV CV	CV Mean Content VAS  CV CV CV CV CV CV CV CV	CV Mean Science VAS  CV CV CV CV CV CV CV CV	CV Mean ELP VAS  CV CV CV CV CV CV CV CV	CV Mean Content w/ELP VAS  CV CV CV CV CV CV CV
Caucasian Male Non-English Learner without Disabilities  Grade 8  All  Students with Disabilities  Students without Disabilities  English Learner  Non-English Learner Students with Disabilities  English Learner Students with Disabilities  English Learner Students without Disabilities  Non-English Learner Students with Disabilities  Non-English Learner Students with Disabilities  Non-English Learner Students without Disabilities	CV Mean Math VAS  CV CV CV CV CV CV CV CV CV	CV Mean ELA VAS  CV CV CV CV CV CV CV CV CV	CV Mean Content VAS  CV	CV Mean Science VAS  CV	CV Mean ELP VAS  CV CV CV CV CV CV CV CV CV	CV Mean Content w/ELP VAS  CV CV CV CV CV CV CV CV CV
Caucasian Male Non-English Learner without Disabilities  Grade 8  All  Students with Disabilities  Students without Disabilities  English Learner  Non-English Learner Students with Disabilities  English Learner Students with Disabilities  English Learner Students without Disabilities  Non-English Learner Students with Disabilities  Non-English Learner Students with Disabilities  Non-English Learner Students without Disabilities  Female	CV Mean Math VAS  CV	CV Mean ELA VAS  CV	CV Mean Content VAS  CV	CV Mean Science VAS  CV	CV Mean ELP VAS  CV	CV Mean Content w/ELP VAS  CV
Caucasian Male Non-English Learner without Disabilities  Grade 8  All  Students with Disabilities  Students without Disabilities  English Learner  Non-English Learner  English Learner Students with Disabilities  English Learner Students with Disabilities  Non-English Learner Students without Disabilities  Non-English Learner Students with Disabilities  Non-English Learner Students with Disabilities  Female Students with Disabilities	CV Mean Math VAS  CV	CV Mean ELA VAS  CV	CV Mean Content VAS  CV	CV Mean Science VAS  CV	CV Mean ELP VAS  CV	CV Mean Content WELP VAS  CV
Caucasian Male Non-English Learner without Disabilities  Grade 8  All  Students with Disabilities  Students without Disabilities  English Learner  Non-English Learner  English Learner Students with Disabilities  English Learner Students without Disabilities  Non-English Learner Students without Disabilities  Non-English Learner Students with Disabilities  Non-English Learner Students with Disabilities  Female Students with Disabilities  Female Students with Disabilities  Female Students without Disabilities	CV Mean Math VAS  CV	CV Mean ELA VAS  CV	CV Mean Content VAS  CV	CV Mean Science VAS  CV	CV Mean ELP VAS  CV	CV  Mean Content w/ELP VAS  CV
Caucasian Male Non-English Learner without Disabilities  Grade 8  All  Students with Disabilities  Students without Disabilities  English Learner  Non-English Learner  English Learner Students with Disabilities  English Learner Students without Disabilities  Non-English Learner Students without Disabilities  Non-English Learner Students without Disabilities  Non-English Learner Students without Disabilities  Female  Female Students with Disabilities  Female Students without Disabilities  Female English Learner	CV Mean Math VAS  CV	CV Mean ELA VAS  CV	CV Mean Content VAS  CV	CV Mean Science VAS  CV	CV Mean ELP VAS  CV	CV  Mean Content w/ELP VAS  CV
Caucasian Male Non-English Learner without Disabilities  Grade 8  All  Students with Disabilities  Students without Disabilities  English Learner  Non-English Learner  English Learner Students with Disabilities  English Learner Students with Disabilities  Non-English Learner Students without Disabilities  Non-English Learner Students without Disabilities  Non-English Learner Students without Disabilities  Female  Female Students with Disabilities  Female Students without Disabilities  Female English Learner  Female Non-English Learner	CV Mean Math VAS  CV	CV Mean ELA VAS  CV	CV  Mean Content VAS  CV  CV  CV  CV  CV  CV  CV  CV  CV  C	CV Mean Science VAS  CV	CV Mean ELP VAS  CV	CV  Mean Content w/ELP VAS  CV

Female Non-English Learner without Disabilities
Male         CV         C
Male Students with Disabilities         CV
Male Students without Disabilities         CV
Male English Learner         CV
Male Non-English Learner with Disabilities         CV         CV<
Male English Learner with Disabilities         CV
Male English Learner with Disabilities         CV
Male Non-English Learner with Disabilities         CV         CV<
Male Non-English Learner without Disabilities         CV
African-American         CV
African-American Students with Disabilities         CV
African-American Students without Disabilities         CV         CV <th< td=""></th<>
African-American Non-English Learner         CV
African-American Non-English Learner with Disabilities         CV
African-American Non-English Learner without Disabilities         CV         CV
African-American Female         CV
African-American Female with Disabilities  CV C
African-American Female without Disabilities  CV C
African-American Female Non-English Learner with Disabilities  CV C
African-American Female Non-English Learner with Disabilities  CV
African-American Female Non-English Learner without Disabilities  CV C
African-American Male         CV         CV </td
African-American Male with Disabilities         CV
African-American Male without Disabilities         CV         CV<
African-American Male Non-English Learner         CV         CV </td
African-American Male Non-English Learner with Disabilities  CV
African-American Male Non-English Learner without Disabilities         CV         CV<
Hispanic Students with Disabilities CV
Hispanic Students with Disabilities  CV
Hispanic Students without Disabilities  CV
Hispanic English Learner CV CV CV CV CV CV
•
Hispanic Non-English Learner CV CV CV CV CV CV
Hispanic English Learner with Disabilities CV CV CV CV CV CV
Hispanic English Learner without Disabilities CV CV CV CV CV CV
Hispanic Non-English Learner with Disabilities CV CV CV CV CV CV
Hispanic Non-English Learner without Disabilities CV CV CV CV CV CV
Hispanic Female CV CV CV CV CV CV
Hispanic Female with Disabilities CV CV CV CV CV CV
Hispanic Female without Disabilities CV CV CV CV CV CV
Hispanic Female English Learner CV CV CV CV CV CV
Hispanic Female Non-English Learner CV CV CV CV CV CV
Hispanic Female English Learner with Disabilities CV CV CV CV CV CV
Hispanic Female English Learner without Disabilities CV CV CV CV CV CV

			201	9-2020		
Harris French May French Language Mr. Dr. 1999	01/	01/			01	0.4
Hispanic Female Non-English Learner with Disabilities	CV	CV	CV	CV	CV	CV
Hispanic Female Non-English Learner without Disabilities	CV	CV	CV	CV	CV	CV
Hispanic Male	CV	CV	CV	CV	CV	CV
Hispanic Male with Disabilities	CV	CV	CV	CV	CV	CV
Hispanic Male without Disabilities	CV	CV	CV	CV	CV	CV
Hispanic Male English Learner	CV	CV	CV	CV	CV	CV
Hispanic Male Non-English Learner	CV	CV	CV	CV	CV	CV
Hispanic Male English Learner with Disabilities	CV	CV	CV	CV	CV	CV
Hispanic Male English Learner without Disabilities	CV	CV	CV	CV	CV	CV
Hispanic Male Non-English Learner with Disabilities	CV	CV	CV	CV	CV	CV
Hispanic Male Non-English Learner without Disabilities	CV	CV	CV	CV	CV	CV
Caucasian	CV	CV	CV	CV	CV	CV
Caucasian Students with Disabilities	CV	CV	CV	CV	CV	CV
Caucasian Students without Disabilities	CV	CV	CV	CV	CV	CV
Caucasian English Learner	CV	CV	CV	CV	CV	CV
Caucasian Non-English Learner	CV	CV	CV	CV	CV	CV
Caucasian English Learner without Disabilities	CV	CV	CV	CV	cv	CV
Caucasian Non-English Learner with Disabilities	CV	CV	CV	CV	CV	CV
Caucasian Non-English Learner without Disabilities	CV	CV	CV	CV	CV	CV
Caucasian Female	CV	cv	CV	CV	cv	CV
Caucasian Female with Disabilities	CV	CV	CV	CV	cv	CV
Caucasian Female without Disabilities	CV	CV	CV	CV	CV	CV
Caucasian Female English Learner	CV	CV	CV	CV	cv	CV
Caucasian Female Non-English Learner	CV	cv	CV	CV	cv	CV
Caucasian Female English Learner without Disabilities	CV	cv	CV	CV	cv	CV
Caucasian Female Non-English Learner with Disabilities	CV	cv	CV	CV	cv	CV
Caucasian Female Non-English Learner without Disabilities	CV	cv	CV	CV	cv	CV
Caucasian Male	CV	cv	CV	CV	CV	CV
Caucasian Male with Disabilities	CV	CV	CV	CV	CV	CV
Caucasian Male without Disabilities	CV	CV	CV	CV	CV	CV
Caucasian Male Non-English Learner						
	CV	CV	cv	CV	cv	CV
Caucasian Male Non-English Learner with Disabilities	CV	cv	cv	cv	cv	cv
Caucasian Male Non-English Learner with Disabilities  Caucasian Male Non-English Learner without Disabilities						
	CV	cv	cv	cv	cv	cv
	CV CV Mean Math	CV CV Mean ELA	CV CV Mean Content	CV CV Mean Science	CV CV Mean ELP	CV CV Mean Content
Caucasian Male Non-English Learner without Disabilities	CV CV Mean Math	CV CV Mean ELA	CV CV Mean Content	CV CV Mean Science	CV CV Mean ELP	CV CV Mean Content
Caucasian Male Non-English Learner without Disabilities  All Grades	CV CV Mean Math VAS	CV CV Mean ELA VAS	CV CV Mean Content VAS	CV CV Mean Science VAS	CV CV Mean ELP VAS	CV  Mean Content w/ELP VAS
Caucasian Male Non-English Learner without Disabilities  All Grades  All	CV CV Mean Math VAS	CV CV Mean ELA VAS	CV CV Mean Content VAS	CV CV Mean Science VAS	CV CV Mean ELP VAS	CV  Mean Content w/ELP VAS
Caucasian Male Non-English Learner without Disabilities  All Grades  All  Students with Disabilities	CV CV Mean Math VAS  CV CV	CV CV Mean ELA VAS  CV CV	CV CV Mean Content VAS  CV CV	CV CV Mean Science VAS  CV	CV CV Mean ELP VAS  CV CV	CV  Mean Content w/ELP VAS  CV
Caucasian Male Non-English Learner without Disabilities  All Grades  All  Students with Disabilities  Students without Disabilities	CV CV Mean Math VAS  CV CV CV	CV CV Mean ELA VAS  CV CV CV	CV CV Mean Content VAS  CV CV	CV CV Mean Science VAS  CV CV	CV CV Mean ELP VAS  CV CV CV	CV CV Mean Content w/ELP VAS  CV CV
Caucasian Male Non-English Learner without Disabilities  All Grades  All  Students with Disabilities  Students without Disabilities  English Learner	CV CV Mean Math VAS  CV CV CV	CV CV Mean ELA VAS  CV CV CV	CV CV Mean Content VAS  CV CV CV	CV CV Mean Science VAS  CV CV CV	CV CV Mean ELP VAS  CV CV CV	CV CV Mean Content w/ELP VAS  CV CV CV

				2019-2020			
Non-English Learner Students with Disabilities	cv	cv	cv	cv	cv	cv	
Non-English Learner Students without Disabilities	cv	cv	cv	cv	cv	cv	
Female	cv	cv	cv	cv	cv	cv	
Female Students with Disabilities	cv	cv	cv	cv	cv	cv	
Female Students without Disabilities	cv	cv	cv	cv	cv	cv	
Female English Learner	cv	cv	cv	cv	cv	cv	
Female Non-English Learner	cv	cv	cv	cv	cv	cv	
Female English Learner with Disabilities	cv	cv	cv	cv	cv	cv	
Female English Learner without Disabilities	cv	cv	cv	cv	cv	cv	
Female Non-English Learner with Disabilities	cv	cv	cv	cv	cv	cv	
Female Non-English Learner without Disabilities	cv	cv	cv	cv	cv	cv	
Male	cv	cv	cv	cv	cv	cv	
Male Students with Disabilities	cv	cv	cv	cv	cv	cv	
Male Students without Disabilities	cv	cv	cv	cv	cv	cv	
Male English Learner	cv	cv	cv	cv	cv	cv	
Male Non-English Learner	cv	cv	cv	cv	cv	cv	
Male English Learner with Disabilities	cv	cv	cv	cv	cv	cv	
Male English Learner without Disabilities	cv	cv	cv	cv	cv	cv	
Male Non-English Learner with Disabilities	cv	cv	cv	cv	cv	cv	
Male Non-English Learner without Disabilities	cv	cv	cv	cv	cv	cv	
African-American	cv	cv	cv	cv	cv	cv	
African-American Students with Disabilities	cv	cv	cv	cv	cv	cv	
African-American Students without Disabilities	cv	cv	cv	cv	cv	cv	
African-American Non-English Learner	cv	cv	cv	cv	cv	cv	
African-American Non-English Learner with Disabilities	cv	cv	cv	cv	cv	cv	
African-American Non-English Learner without Disabilities	cv	cv	cv	cv	cv	cv	
African-American Female	cv	CV	CV	CV	CV	cv	
African-American Female with Disabilities	cv	cv	cv	cv	cv	cv	
African-American Female without Disabilities	cv	cv	cv	cv	cv	cv	
African-American Female Non-English Learner	cv	cv	cv	cv	cv	cv	
African-American Female Non-English Learner with Disabilities	cv	CV	CV	CV	CV	cv	
African-American Female Non-English Learner without Disabilities	cv	cv	cv	cv	cv	cv	
African-American Male	cv	CV	CV	CV	CV	cv	
African-American Male with Disabilities	cv	cv	cv	cv	cv	cv	
African-American Male without Disabilities	cv	cv	cv	cv	cv	cv	
African-American Male Non-English Learner	cv	cv	cv	cv	cv	cv	
African-American Male Non-English Learner with Disabilities	cv	cv	cv	cv	cv	cv	
African-American Male Non-English Learner without Disabilities	cv	CV	CV	CV	CV	cv	
Hispanic	cv	cv	cv	cv	cv	cv	
Hispanic Students with Disabilities	cv	cv	cv	cv	cv	cv	
Hispanic Students without Disabilities	cv	cv	cv	cv	cv	cv	
Hispanic English Learner	cv	cv	cv	cv	cv	cv	
Hispanic Non-English Learner	cv	cv	cv	cv	cv	cv	
Hispanic English Learner with Disabilities	cv	cv	cv	cv	cv	cv	

				2019-2020		
				2019-2020		
Hispanic English Learner without Disabilities	CV	cv	CV	cv	CV	CV
Hispanic Non-English Learner with Disabilities	CV	CV	CV	CV	CV	cv
Hispanic Non-English Learner without Disabilities	CV	CV	CV	CV	CV	CV
Hispanic Female	CV	CV	CV	CV	CV	CV
Hispanic Female with Disabilities	CV	CV	CV	CV	CV	CV
Hispanic Female without Disabilities	CV	CV	CV	CV	CV	cv
Hispanic Female English Learner	CV	cv	cv	cv	cv	cv
Hispanic Female Non-English Learner	CV	CV	CV	CV	CV	cv
Hispanic Female English Learner with Disabilities	CV	CV	CV	cv	CV	cv
Hispanic Female English Learner without Disabilities	CV	CV	CV	CV	CV	cv
Hispanic Female Non-English Learner with Disabilities	CV	CV	CV	CV	CV	cv
Hispanic Female Non-English Learner without Disabilities	CV	CV	CV	CV	CV	cv
Hispanic Male	CV	CV	CV	CV	CV	cv
Hispanic Male with Disabilities	cv	cv	cv	cv	cv	cv
Hispanic Male without Disabilities	cv	cv	cv	cv	cv	cv
Hispanic Male English Learner	cv	cv	cv	cv	cv	cv
Hispanic Male Non-English Learner	CV	cv	cv	cv	cv	cv
Hispanic Male English Learner with Disabilities	CV	cv	CV	cv	cv	cv
Hispanic Male English Learner without Disabilities	CV	cv	CV	cv	cv	cv
Hispanic Male Non-English Learner with Disabilities	CV	cv	CV	cv	cv	cv
Hispanic Male Non-English Learner without Disabilities	CV	cv	cv	cv	cv	cv
Caucasian	CV	cv	CV	cv	cv	cv
Caucasian Students with Disabilities	CV	cv	CV	cv	cv	cv
Caucasian Students without Disabilities	CV	cv	CV	cv	cv	cv
Caucasian English Learner	CV	cv	cv	cv	cv	cv
Caucasian Non-English Learner	CV	cv	CV	cv	cv	cv
Caucasian English Learner without Disabilities	CV	cv	CV	cv	cv	cv
Caucasian Non-English Learner with Disabilities	CV	cv	CV	cv	cv	cv
Caucasian Non-English Learner without Disabilities	CV	cv	CV	cv	cv	cv
Caucasian Female	CV	cv	CV	cv	cv	cv
Caucasian Female with Disabilities	cv	cv	cv	cv	cv	CV
Caucasian Female without Disabilities	cv	cv	cv	cv	cv	CV
Caucasian Female English Learner	cv	cv	CV	cv	cv	cv
Caucasian Female Non-English Learner	cv	cv	CV	cv	cv	cv
Caucasian Female English Learner without Disabilities	cv	cv	CV	cv	cv	cv
Caucasian Female Non-English Learner with Disabilities	cv	cv	CV	cv	cv	cv
Caucasian Female Non-English Learner without Disabilities	CV	CV	cv	cv	cv	CV
Caucasian Male	CV	CV	CV	CV	CV	CV
Caucasian Male with Disabilities	CV	CV	cv	cv	cv	CV
Caucasian Male without Disabilities	CV	CV	cv	cv	cv	CV
Caucasian Male Non-English Learner	cv	cv	cv	cv	cv	CV
Caucasian Male Non-English Learner with Disabilities	cv	cv	cv	cv	cv	CV
Caucasian Male Non-English Learner without Disabilities	cv	cv	cv	cv	cv	cv

