




### **Parkview Elementary School**

School Report Card 2019-2020 619 Parkview St | Van Buren, AR 72956 479-474-0000







Due to COVID-19, Arkansas did not have a statewide summative assessment in 2019-2020, therefore School Letter Grade could not be calculated.

### The Purpose of the Report Card

The Report Card is a comprehensive report of state and federal accountability and additional reporting requirements. The Report Card is comprised of the School Report Card (state and federal reporting), ESSA School Index (federal accountability, Discipline Act 1015 of 2017 (state reporting), and Waivers. All stakeholders have access to aggregate data, data disaggregated by subgroups and grade levels (where applicable), and comparisons of schools, district, and state. The ESSA law in Section 1111(h)(1)(C)(i) requires states to report, "A clear and concise description of the State State Accountability system empowers the State and public school districts to assess the effectiveness of student-focused education using multiple factors, measures, and indicators of student achievement and school quality, rather than relying solely on an annual statewide assessment. Stakeholders are encouraged to examine the Report Card and engage in communication with local schools and district.

### Overview of the State's accountability system under Title I

Arkansas' ESSA plan was approved January 18, 2018. In this plan, Arkansas utilizes a summative (one final score) accountability system based on the following indicators: weighted achievement, value-added growth and English learner progress toward English language proficiency, cohort graduation rates, and school quality and student success. Arkansas's system is known as the ESSA School Index. As per stakeholder request, the indicators are weighted as noted in https://dese.ade.arkansas.gov/Files/20201126143234\_What\_is\_the\_ESSA\_School\_Index.pdf (https://dese.ade.arkansas.gov/Files/20201126143234\_What is the ESSA School Index.pdf) The full ESSA School Index report for each school is located in Report Card - ESSA School Index.

#### Reporting the N-Size and Subgroup Membership

The ESSA law in Section 1111(h)(1)(C)(i)(l); seeks to determine how many students must be in a group for the data to be used for accountability. Arkansas uses an n size of 15 students to identify student subgroups. This means a school must have a minimum of 15 students in a subgroup to be held accountable for that subgroup. Arkansas reports on six subgroups of students including Black/African American, Hispanic/Latino, White, English Learners, Low-Income, and Special Education as required under federal requirements of Every Student Succeeds Act (ESSA). Arkansas will also report on additional subgroups of students including Gifted and Talented, Military Dependents, Foster, Homeless, and former English Learners in the School Report Card. The ESSA School Index identifies scores for each of the six subgroups of students are available under the School Rating tab (Accountability at-a-Glance Report) and on the ESSA School Index Report under the Reports tab.

Arkansas is committed to student privacy therefore n size of 10 is used for reporting. "N<10" is shown instead of a value if there are fewer than ten students in a subgroup. "RV" is Restricted Value. "RV" is used instead of a value so that information identifiable for individual students will not

# How does the state differentiate to support public schools?

Arkansas is committed to supporting local education agencies to ensure all students are college, career and community ready. Arkansas's approved ESSA plan explains that in addition to supporting all districts and schools, the state will also differentiate support to schools in need of comprehensive support and improvement and schools in need of targeted support and improvement.

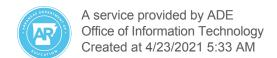
## Arkansas offers support to schools that are in need of support for consistently underperforming subgroups.

The ESSA law in Section 1111 (h)(1)(C)(i)(IV)(cc) requires states to define consistently underperforming subgroup, as any subgroup, pursuant to ESEA Section 1111(C)(3), in any school that scores at or below the bottom one percent in each of the three prior years. Effective 2018-2019 and annually thereafter, Arkansas will identify schools with one or more subgroups that meet the above definition of consistently underperforming for Targeted Support and Improvement. In addition, ADE provides a statistical report annually that is posted on the Informational Documents webpage under the column Business Rules and Statistics on the ADE website at https://dese.ade.arkansas.gov/Offices/public-school-accountability/every-student-succeeds-act-essa/-informational-documents (https://dese.ade.arkansas.gov/Offices/public-school-accountability/every-student-succeeds-act-essa/-informational-documents).

#### Arkansas Identifies schools in need of comprehensive support and improvement (CSI).

The ESSA law in Section 1111 (h)(1)(C)(i)(IV)(dd) requires states to identify schools for comprehensive support and Improvement (CSI). (1) All schools will be assigned to one of three grade spans based on each school's grade configuration. (2) Schools receiving Title I, Part A funds will be ranked by ESSA School Index score within their respective grade span. (3) Schools receiving Title I, Part A funds will be SSA School Index scores at or below the ESSA School Index score of the lowest five percent in each grade span will be identified as in need of comprehensive support and improvement in 2018-2019 and every three years thereafter. (5) In addition, Arkansas will identify schools with a four-year Adjusted Cohort Graduation Rate below 66.667 percent for all students as in need of comprehensive support and improvement in 2018-2019 and every three years thereafter.

2019-2020 LEA# 1705030



## Arkansas Identified schools can exit from comprehensive support and improvement.

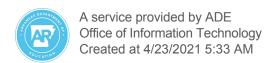
Section 1111 (h)(1)(C)(i)(VI) of the ESSA Law examines how identified schools can exit from comprehensive support and improvement to demonstrate continued progress by exhibiting an upward trend on the ESSA School Index for two or more years and meet or exceed the ESSA School Index score that initially led to identification (the 5% cut score). High schools will be exited from comprehensive support and improvement services after three years if the schools' four-year Adjusted Cohort Graduation Rate is greater than 66.667 percent.

## Arkansas schools that have been identified as additional targeted support schools can exit.

Beginning in 2018-2019 (and every three years thereafter), schools will be identified in need of additional targeted support. Arkansas's exit criteria requires the school to demonstrate continued progress by exhibiting an upward trend on the ESSA School Index for two or more years for each identified subgroup of students and meet or exceed the ESSA School Index score that initially led to identification (the 5% cut score).



MODULE: Acr	nievement																			
				2017-201						2018-201							2019-202			
	% Tested 2019-2020	In Need of Support	Close	Ready	Exceeding	Ready or Exceeding	In Need of Support	Close	Ready	Exceeding	Ready or Exceeding	District Avg Ready or Exceeding	State Avg Ready or Exceeding	In Need of Support	Close	Ready	Exceeding	Ready or Exceeding	District Avg Ready or Exceeding	State Avg Ready or Exceeding
All Grades All	Students	Reading																		
All Students Percentage of Students	CV						44.35	24.78	15.22	15.65	30.87		41.27	cv	cv	CV	cv	cv		cv
3rd Grade Eng	glish Lang	uage Arts (I	ELA)																	
All Students Percentage of Students	cv	49.30	16.90	16.90	16.90	33.80	42.31	25.64	RV	RV	32.05	37.29	41.00	cv	cv	cv	cv	cv		cv
All Students Num Students	nber of	35	12	12	12	24	33	20	RV	RV	25			cv	cv	cv	CV	cv		
African American	CV	N<10	N<10	N<10	N<10	N<10	N<10	N<10	N<10	N<10	N<10	41.67	23.40	cv	cv	CV	CV	CV		cv
Hispanic	CV	N<10	N<10	N<10	N<10	N<10	RV	RV	10.00	30.00	40.00	27.63	34.25	cv	CV	CV	CV	CV		cv
Caucasian	CV	47.46	16.95	16.95	18.64	35.59	45.45	23.64	RV	RV	30.91	38.65	48.23	cv	cv	CV	CV	CV		CV
Economically Disadvantaged	cv	60.53	RV	RV	10.53	26.32	54.76	28.57	RV	RV	16.67	30.07	32.57	cv	cv	CV	CV	CV		cv
Non- Economically Disadvantaged	cv	36.36	RV	RV	24.24	42.42	27.78	RV	RV	38.89	50.00	50.60	59.50	CV	cv	CV	cv	cv		cv
Students with Disabilities	cv	RV	RV	<5%	10.00	10.00	RV	RV	11.11	5.56	16.67	14.61	14.51	cv	cv	CV	CV	CV		cv
Students without Disabilities	cv	44.26	18.03	19.67	18.03	37.70	33.33	30.00	RV	RV	36.67	42.56	45.59	CV	cv	cv	cv	cv		cv
Students with the assessment: Nur			e disabilities	who take an	alternate	RV (RV %)							RV (RV %)							CV (CV %)
Current English Learners (EL)	cv	N<10	N<10	N<10	N<10	N<10	N<10	N<10	N<10	N<10	N<10	22.64	33.45	cv	cv	cv	cv	cv		cv
Non-English Learners (includes Former EL Monitored 1-4 years)	CV	47.06	17.65	17.65	17.65	35.29	41.89	25.68	RV	RV	32.43	39.14	42.09	cv	cv	CV	cv	CV		cv
Former English Learner (Monitored 1-4 years)	cv						N<10	N<10	N<10	N<10	N<10	28.57	72.10	cv	CV	cv	cv	cv		cv
Recently Arrived Indicators: Numb			Excluded fr	om Accounta	ability	RV (RV %)							RV (RV %)							( %)
Homeless	cv						N<10	N<10	N<10	N<10	N<10	0.00	28.14	cv	cv	cv	cv	cv		cv
Children in Foster Care	CV	N<10	N<10	N<10	N<10	N<10						0.00		cv	cv	CV	CV	CV		cv





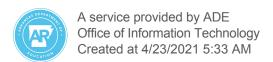
				2017-201	18					2018-201	9						2019-202	0		
	% Tested 2019-2020	In Need of Support	Close	Ready	Exceeding	Ready or Exceeding	In Need of Support	Close	Ready	Exceeding	Ready or Exceeding	District Avg Ready or Exceeding	State Avg Ready or Exceeding	In Need of Support	Close	Ready	Exceeding	Ready or Exceeding	District Avg Ready or Exceeding	State Avg Ready or Exceeding
Children with Parent that is Military Connected	cv						N<10	N<10	N<10	N<10	N<10	50.00	51.21	cv	cv	cv	cv	cv		cv
Gifted and Talented	cv	N<10	N<10	N<10	N<10	N<10	N<10	N<10	N<10	N<10	N<10	91.43	88.38	cv	cv	cv	cv	cv		CV
Female Students	cv	45.45	RV	RV	24.24	48.48	40.00	30.00	RV	RV	30.00	40.93	46.06	cv	cv	CV	cv	cv		CV
Male Students	cv	52.63	26.32	RV	RV	21.05	44.74	RV	RV	26.32	34.21	32.86	36.21	cv	cv	CV	cv	CV		CV
Migrant	cv	N<10	N<10	N<10	N<10	N<10						100.00		cv	cv	CV	CV	CV		CV

Parkview Elementary School - 1705030



Van Buren School District - 1705000

MODULE: Ac	hievement																			
										2018-201							2019-2020			
	% Tested 2019-2020	In Need of Support	Close	Ready	Exceeding	Ready or Exceeding	In Need of Support	Close	Ready	Exceeding	Ready or Exceeding	District Avg Ready or Exceeding	State Avg Ready or Exceeding	In Need of Support	Close	Ready	Exceeding	Ready or Exceeding	District Avg Ready or Exceeding	State Avg Ready or Exceeding
3rd Grade Ma	thematics																			
All Students Percentage of Students	CV	RV	32.39	36.62	RV	47.89	19.23	20.51	43.59	16.67	60.26	59.11	61.47	cv	cv	CV	cv	cv		cv
All Students Nur Students	nber of	RV	23	26	RV	34	15	16	34	13	47			cv	cv	CV	CV	CV		
African American	CV	N<10	N<10	N<10	N<10	N<10	N<10	N<10	N<10	N<10	N<10	66.67	42.53	cv	cv	CV	CV	CV		CV
Hispanic	CV	N<10	N<10	N<10	N<10	N<10	RV	RV	40.00	10.00	50.00	46.05	54.19	CV	CV	CV	CV	CV		cv
Caucasian	cv	RV	32.20	38.98	RV	52.54	21.82	RV	45.45	RV	61.82	60.43	69.28	CV	cv	cv	CV	CV		cv
Economically Disadvantaged	cv	RV	39.47	34.21	RV	39.47	30.95	RV	38.10	RV	42.86	50.33	53.69	cv	cv	CV	CV	cv		cv
Non- Economically Disadvantaged	cv	RV	RV	39.39	18.18	57.58	RV	RV	50.00	30.56	80.56	75.30	78.53	cv	cv	cv	cv	cv		cv
Students with Disabilities	CV	RV	RV	10.00	<5%	10.00	RV	RV	16.67	5.56	22.22	25.84	24.28	cv	cv	CV	CV	cv		CV
Students without Disabilities	CV	RV	31.15	40.98	RV	54.10	RV	RV	51.67	20.00	71.67	66.84	67.92	cv	cv	CV	cv	CV		cv
Students with th assessment: Nu	-	-	disabilities	who take ar	n alternate	RV (RV %)							RV (RV %)							CV (CV %)
Current English Learners (EL)	CV	N<10	N<10	N<10	N<10	N<10	N<10	N<10	N<10	N<10	N<10	49.06	53.06	cv	cv	CV	CV	cv		cv
Non-English Learners (includes Former EL Monitored 1-4 years)	cv	RV	32.35	38.24	RV	50.00	18.92	20.27	44.59	16.22	60.81	60.38	62.68	cv	cv	CV	cv	cv		cv
Former English Learner (Monitored 1-4 years)	cv						N<10	N<10	N<10	N<10	N<10	42.86	89.60	cv	cv	cv	cv	cv		cv
Recently Arrived Indicators: Numl	ū	, ,	Excluded fr	rom Accounta	ability	RV (RV %)							RV (RV %)							( %)
Homeless	cv						N<10	N<10	N<10	N<10	N<10	33.33	47.87	cv	cv	cv	CV	cv		cv
Children in Foster Care	cv	N<10	N<10	N<10	N<10	N<10						0.00		cv	cv	cv	cv	cv		cv
Children with Parent that is Military Connected	cv						N<10	N<10	N<10	N<10	N<10	66.67	74.17	cv	cv	cv	cv	cv		cv





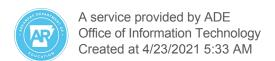
				2017-201	18					2018-201	9						2019-202	0		
	% Tested 2019-2020	In Need of Support	Close	Ready	Exceeding	Ready or Exceeding	In Need of Support	Close	Ready	Exceeding	Ready or Exceeding	District Avg Ready or Exceeding	State Avg Ready or Exceeding	In Need of Support	Close	Ready	Exceeding	Ready or Exceeding	District Avg Ready or Exceeding	State Avg Ready or Exceeding
Gifted and Talented	cv	N<10	N<10	N<10	N<10	N<10	N<10	N<10	N<10	N<10	N<10	97.14	96.56	cv	cv	cv	cv	cv		cv
Female Students	cv	RV	RV	39.39	12.12	51.52	RV	25.00	45.00	RV	55.00	60.23	62.75	cv	cv	cv	cv	cv		CV
Male Students	cv	RV	39.47	34.21	RV	44.74	RV	RV	42.11	23.68	65.79	57.75	60.26	cv	CV	cv	cv	cv		cv
Migrant	CV	N<10	N<10	N<10	N<10	N<10						100.00		cv	cv	CV	CV	CV		CV



Van Buren School District - 1705000

Parkview Elementary School - 1705030

WODULE: AC																				
				2017-201						2018-201							2019-2020	)		
	% Tested 2019-2020	In Need of Support	Close	Ready	Exceeding	Ready or Exceeding	In Need of Support	Close	Ready	Exceeding	Ready or Exceeding	District Avg Ready or Exceeding	State Avg Ready or Exceeding	In Need of Support	Close	Ready	Exceeding	Ready or Exceeding	District Avg Ready or Exceeding	State Avg Ready or Exceeding
3rd Grade Sci	ence																			
All Students Percentage of Students	CV	60.00	15.71	RV	RV	24.29	48.10	18.99	12.66	20.25	32.91	34.04	39.11	cv	cv	CV	cv	cv		cv
All Students Nur Students	nber of	42	11	RV	RV	17	38	15	10	16	26			cv	CV	cv	CV	CV		
African American	CV	N<10	N<10	N<10	N<10	N<10	N<10	N<10	N<10	N<10	N<10	33.33	18.73	cv	CV	cv	CV	CV		cv
Hispanic	cv	N<10	N<10	N<10	N<10	N<10	RV	RV	<5%	27.27	27.27	19.48	29.68	CV	CV	cv	CV	CV		CV
Caucasian	cv	55.17	18.97	RV	RV	25.86	49.09	20.00	RV	RV	30.91	36.20	48.17	cv	CV	cv	CV	CV		CV
Economically Disadvantaged	CV	RV	RV	16.22	<5%	16.22	61.90	RV	RV	<5%	16.67	25.16	30.43	CV	cv	cv	CV	CV		CV
Non- Economically Disadvantaged	CV	39.39	RV	RV	24.24	33.33	32.43	RV	RV	37.84	51.35	50.30	58.17	cv	cv	CV	CV	cv		cv
Students with Disabilities	cv	N<10	N<10	N<10	N<10	N<10	RV	RV	16.67	5.56	22.22	11.24	14.16	cv	cv	cv	CV	cv		cv
Students without Disabilities	CV	54.10	18.03	RV	RV	27.87	40.98	RV	RV	24.59	36.07	39.32	43.44	cv	cv	cv	cv	cv		cv
Students with the assessment: Nu	-	-	disabilities	who take an	alternate	RV (RV %)							RV (RV %)							CV (CV %)
Current English Learners (EL)	cv	N<10	N<10	N<10	N<10	N<10	N<10	N<10	N<10	N<10	N<10	18.87	28.20	cv	cv	CV	cv	cv		cv
Non-English Learners (includes Former EL Monitored 1-4 years)	cv	58.21	16.42	RV	RV	25.37	48.00	18.67	13.33	20.00	33.33	35.95	40.69	cv	cv	CV	cv	cv		cv
Former English Learner (Monitored 1-4 years)	cv						N<10	N<10	N<10	N<10	N<10	28.57	63.79	cv	cv	cv	cv	cv		cv
Recently Arrived Indicators: Number	-	rners (RAEL)	Excluded fr	om Accounta	ability	RV (RV %)							RV (RV %)							( %)
Homeless	cv						N<10	N<10	N<10	N<10	N<10	0.00	25.85	cv	CV	cv	CV	CV		cv
Children in Foster Care	cv	N<10	N<10	N<10	N<10	N<10						0.00		cv	cv	CV	CV	cv		cv
Children with Parent that is Military Connected	cv						N<10	N<10	N<10	N<10	N<10	50.00	52.32	cv	cv	cv	cv	cv		cv

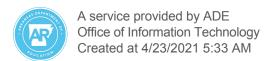




				2017-201	18					2018-201	9						2019-202	0		
	% Tested 2019-2020	In Need of Support	Close	Ready	Exceeding	Ready or Exceeding	In Need of Support	Close	Ready	Exceeding	Ready or Exceeding	District Avg Ready or Exceeding	State Avg Ready or Exceeding	In Need of Support	Close	Ready	Exceeding	Ready or Exceeding	District Avg Ready or Exceeding	State Avg Ready or Exceeding
Gifted and Talented	cv	N<10	N<10	N<10	N<10	N<10	N<10	N<10	N<10	N<10	N<10	94.29	87.58	cv	cv	cv	cv	cv		cv
Female Students	cv	60.61	RV	RV	15.15	30.30	51.22	24.39	RV	RV	24.39	33.08	38.62	cv	cv	cv	cv	cv		CV
Male Students	cv	59.46	RV	RV	8.11	18.92	44.74	RV	RV	28.95	42.11	35.21	39.57	cv	CV	cv	cv	cv		cv
Migrant	CV	N<10	N<10	N<10	N<10	N<10						0.00		cv	cv	CV	CV	CV		CV



MODULE: Ac	nievement																			
										2018-201							2019-202	0		
	% Tested 2019-2020	In Need of Support	Close	Ready	Exceeding	Ready or Exceeding	In Need of Support	Close	Ready	Exceeding	Ready or Exceeding	District Avg Ready or Exceeding	State Avg Ready or Exceeding	In Need of Support	Close	Ready	Exceeding	Ready or Exceeding	District Avg Ready or Exceeding	State Avg Ready or Exceeding
4th Grade En	_																			
All Students Percentage of Students	CV	53.85	RV	20.51	RV	32.05	48.65	RV	29.73	RV	41.89	42.77	44.98	cv	cv	CV	cv	cv		CV
All Students Nur Students	mber of	42	RV	16	RV	25	36	RV	22	RV	31			cv	cv	cv	cv	cv		
African American	CV	N<10	N<10	N<10	N<10	N<10	N<10	N<10	N<10	N<10	N<10	50.00	27.02	CV	cv	CV	cv	cv		cv
Hispanic	cv	N<10	N<10	N<10	N<10	N<10	N<10	N<10	N<10	N<10	N<10	33.70	36.26	CV	CV	CV	CV	CV		cv
Caucasian	cv	57.14	RV	20.63	RV	31.75	47.54	RV	31.15	RV	44.26	44.25	52.79	CV	CV	CV	CV	CV		CV
Economically Disadvantaged	CV	65.12	RV	RV	9.30	23.26	58.54	RV	RV	7.32	29.27	34.74	35.92	cv	cv	CV	CV	CV		CV
Non- Economically Disadvantaged	CV	40.00	RV	28.57	RV	42.86	36.36	RV	39.39	RV	57.58	56.82	64.30	CV	CV	CV	CV	CV		CV
Students with Disabilities	CV	N<10	N<10	N<10	N<10	N<10	RV	RV	10.00	<5%	10.00	10.14	13.41	CV	cv	CV	CV	CV		CV
Students without Disabilities	cv	50.72	RV	23.19	RV	33.33	42.19	RV	32.81	RV	46.88	48.19	50.44	cv	cv	cv	CV	cv		cv
Students with the assessment: Nu	Ü	Ü	e disabilities	who take ar	alternate	RV (RV %)							RV (RV %)							CV (CV %)
Current English Learners (EL)	CV	N<10	N<10	N<10	N<10	N<10	N<10	N<10	N<10	N<10	N<10	32.89	33.78	cv	cv	CV	cv	cv		cv
Non-English Learners (includes Former EL Monitored 1-4 years)	cv	53.95	RV	19.74	RV	31.58	46.48	RV	30.99	RV	43.66	44.61	46.57	CV	cv	CV	cv	cv		cv
Former English Learner (Monitored 1-4 years)	cv											76.92		cv	cv	cv	cv	cv		cv
Recently Arrived Indicators: Num	-		Excluded fr	om Account	ability	RV (RV %)							RV (RV %)							( %)
Homeless	cv						N<10	N<10	N<10	N<10	N<10	8.33	30.47	cv	cv	cv	cv	cv		cv
Children in Foster Care	CV	N<10	N<10	N<10	N<10	N<10	N<10	N<10	N<10	N<10	N<10	0.00	28.95	CV	cv	CV	cv	cv		CV
Children with Parent that is Military Connected	cv											80.00		cv	cv	cv	cv	cv		cv

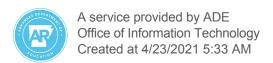




				2017-201	8					2018-201	9						2019-202	0		
	% Tested 2019-2020	In Need of Support	Close	Ready	Exceeding	Ready or Exceeding	In Need of Support	Close	Ready	Exceeding	Ready or Exceeding	District Avg Ready or Exceeding	State Avg Ready or Exceeding	In Need of Support	Close	Ready	Exceeding	Ready or Exceeding	District Avg Ready or Exceeding	State Avg Ready or Exceeding
Gifted and Talented	cv	N<10	N<10	N<10	N<10	N<10	N<10	N<10	N<10	N<10	N<10	87.50	91.19	cv	cv	cv	cv	cv		cv
Female Students	cv	53.19	RV	RV	12.77	29.79	42.11	RV	28.95	RV	47.37	45.26	50.06	cv	cv	cv	cv	cv		CV
Male Students	cv	54.84	RV	RV	9.68	35.48	55.56	RV	30.56	RV	36.11	40.48	40.24	cv	CV	cv	cv	cv		cv
Migrant	CV	N<10	N<10	N<10	N<10	N<10	N<10	N<10	N<10	N<10	N<10	18.18	25.08	CV	cv	CV	CV	CV		CV



MODULE: Ac	hievement							<u> </u>				<u> </u>		,						
										2018-201							2019-202	0		
	% Tested 2019-2020	In Need of Support	Close	Ready	Exceeding	Ready or Exceeding	In Need of Support	Close	Ready	Exceeding	Ready or Exceeding	District Avg Ready or Exceeding	State Avg Ready or Exceeding	In Need of Support	Close	Ready	Exceeding	Ready or Exceeding	District Avg Ready or Exceeding	State Avg Ready or Exceeding
4th Grade Ma																				
All Students Percentage of Students	CV	RV	41.03	35.90	RV	44.87	RV	55.41	28.38	RV	33.78	53.51	53.37	cv	cv	cv	cv	cv		CV
All Students Nur Students	mber of	RV	32	28	RV	35	RV	41	21	RV	25			cv	cv	cv	cv	cv		
African American	cv	N<10	N<10	N<10	N<10	N<10	N<10	N<10	N<10	N<10	N<10	40.00	30.31	CV	cv	cv	CV	cv		CV
Hispanic	cv	N<10	N<10	N<10	N<10	N<10	N<10	N<10	N<10	N<10	N<10	51.09	50.45	cv	cv	cv	cv	cv		cv
Caucasian	CV	RV	36.51	36.51	RV	47.62	RV	55.74	29.51	RV	34.43	54.87	61.45	CV	CV	CV	CV	CV		CV
Economically Disadvantaged	CV	RV	46.51	30.23	RV	34.88	RV	68.29	RV	<5%	14.63	45.13	45.01	cv	cv	CV	CV	CV		CV
Non- Economically Disadvantaged	CV	RV	34.29	42.86	RV	57.14	RV	39.39	51.52	RV	57.58	68.18	71.21	CV	cv	CV	cv	CV		CV
Students with Disabilities	cv	N<10	N<10	N<10	N<10	N<10	RV	RV	<5%	<5%	<5%	18.84	20.00	cv	cv	CV	CV	CV		CV
Students without Disabilities	cv	RV	42.03	39.13	RV	46.38	RV	54.69	32.81	RV	39.06	59.28	59.15	cv	cv	cv	CV	cv		cv
Students with the assessment: Nu	•	•	e disabilities	who take ar	n alternate	RV (RV %)							RV (RV %)							CV (CV %)
Current English Learners (EL)	cv	N<10	N<10	N<10	N<10	N<10	N<10	N<10	N<10	N<10	N<10	51.32	49.98	CV	cv	CV	cv	cv		cv
Non-English Learners (includes Former EL Monitored 1-4 years)	cv	RV	40.79	35.53	RV	44.74	RV	53.52	29.58	RV	35.21	53.92	53.85	cv	cv	CV	cv	cv		cv
Former English Learner (Monitored 1-4 years)	cv											84.62		cv	cv	cv	cv	cv		cv
Recently Arrived Indicators: Number	-		Excluded fr	om Account	ability	RV (RV %)							RV (RV %)							( %)
Homeless	cv						N<10	N<10	N<10	N<10	N<10	25.00	37.75	cv	cv	cv	cv	cv		CV
Children in Foster Care	CV	N<10	N<10	N<10	N<10	N<10	N<10	N<10	N<10	N<10	N<10	0.00	40.00	cv	cv	CV	cv	CV		CV
Children with Parent that is Military Connected	cv											100.00		cv	cv	cv	cv	cv		cv






				2017-201	8					2018-201	9						2019-2020	0		
	% Tested 2019-2020	In Need of Support	Close	Ready	Exceeding	Ready or Exceeding	In Need of Support	Close	Ready	Exceeding	Ready or Exceeding	District Avg Ready or Exceeding	State Avg Ready or Exceeding	In Need of Support	Close	Ready	Exceeding	Ready or Exceeding	District Avg Ready or Exceeding	State Avg Ready or Exceeding
Gifted and Talented	cv	N<10	N<10	N<10	N<10	N<10	N<10	N<10	N<10	N<10	N<10	96.88	92.26	cv	cv	cv	CV	CV		cv
Female Students	cv	RV	48.94	25.53	RV	31.91	RV	55.26	36.84	RV	39.47	55.60	53.08	cv	cv	cv	CV	cv		CV
Male Students	cv	RV	RV	51.61	12.90	64.52	RV	55.56	RV	8.33	27.78	51.59	53.64	cv	CV	cv	cv	CV		cv
Migrant	CV	N<10	N<10	N<10	N<10	N<10	N<10	N<10	N<10	N<10	N<10	54.55	38.80	cv	cv	CV	CV	CV		CV



MODULE: Ac	nievement																			
										2018-201							2019-202	0		
	% Tested 2019-2020	In Need of Support	Close	Ready	Exceeding	Ready or Exceeding	In Need of Support	Close	Ready	Exceeding	Ready or Exceeding	District Avg Ready or Exceeding	State Avg Ready or Exceeding	In Need of Support	Close	Ready	Exceeding	Ready or Exceeding	District Avg Ready or Exceeding	State Avg Ready or Exceeding
4th Grade Sci																				
All Students Percentage of Students	CV	44.74	19.74	22.37	13.16	35.53	41.89	RV	22.97	RV	35.14	39.67	41.97	cv	cv	cv	cv	cv		cv
All Students Nun Students	mber of	34	15	17	10	27	31	RV	17	RV	26			cv	cv	cv	cv	cv		
African American	CV	N<10	N<10	N<10	N<10	N<10	N<10	N<10	N<10	N<10	N<10	30.00	21.29	cv	cv	cv	cv	cv		CV
Hispanic	cv	N<10	N<10	N<10	N<10	N<10	N<10	N<10	N<10	N<10	N<10	33.70	33.93	CV	CV	CV	CV	CV		cv
Caucasian	CV	44.26	RV	22.95	RV	37.70	40.98	24.59	RV	RV	34.43	42.18	50.74	CV	CV	CV	CV	CV		CV
Economically Disadvantaged	CV	63.41	RV	RV	<5%	17.07	56.10	RV	RV	<5%	24.39	31.82	33.20	cv	cv	CV	CV	CV		CV
Non- Economically Disadvantaged	CV	RV	RV	31.43	25.71	57.14	RV	RV	27.27	21.21	48.48	53.41	60.68	cv	CV	CV	cv	CV		CV
Students with Disabilities	cv	N<10	N<10	N<10	N<10	N<10	RV	RV	<5%	<5%	<5%	11.59	13.55	CV	cv	CV	CV	CV		CV
Students without Disabilities	cv	39.13	21.74	24.64	14.49	39.13	35.94	RV	26.56	RV	40.63	44.34	46.89	cv	cv	cv	CV	cv		cv
Students with the assessment: Nu		•	e disabilities	who take ar	n alternate	RV (RV %)							RV (RV %)							CV (CV %)
Current English Learners (EL)	CV	N<10	N<10	N<10	N<10	N<10	N<10	N<10	N<10	N<10	N<10	31.58	31.32	cv	cv	CV	cv	cv		cv
Non-English Learners (includes Former EL Monitored 1-4 years)	CV	44.59	20.27	21.62	13.51	35.14	39.44	RV	23.94	RV	36.62	41.18	43.48	cv	cv	CV	cv	CV		cv
Former English Learner (Monitored 1-4 years)	cv											84.62		cv	cv	CV	cv	CV		cv
Recently Arrived Indicators: Number	-		Excluded fr	om Account	ability	RV (RV %)							RV (RV %)							( %)
Homeless	cv						N<10	N<10	N<10	N<10	N<10	8.33	29.28	CV	CV	CV	cv	cv		cv
Children in Foster Care	CV	N<10	N<10	N<10	N<10	N<10	N<10	N<10	N<10	N<10	N<10	0.00	28.27	CV	cv	CV	cv	cv		CV
Children with Parent that is Military Connected	cv											60.00		cv	cv	cv	cv	cv		CV





				2017-201	8					2018-201	9						2019-202	0		
	% Tested 2019-2020	In Need of Support	Close	Ready	Exceeding	Ready or Exceeding	In Need of Support	Close	Ready	Exceeding	Ready or Exceeding	District Avg Ready or Exceeding	State Avg Ready or Exceeding	In Need of Support	Close	Ready	Exceeding	Ready or Exceeding	District Avg Ready or Exceeding	State Avg Ready or Exceeding
Gifted and Talented	cv	N<10	N<10	N<10	N<10	N<10	N<10	N<10	N<10	N<10	N<10	100.00	88.18	cv	cv	cv	cv	CV		CV
Female Students	cv	48.94	25.53	RV	RV	25.53	36.84	26.32	RV	RV	36.84	39.66	41.26	cv	cv	cv	cv	cv		CV
Male Students	cv	37.93	RV	34.48	RV	51.72	47.22	RV	RV	11.11	33.33	39.68	42.63	cv	CV	cv	cv	CV		cv
Migrant	cv	N<10	N<10	N<10	N<10	N<10	N<10	N<10	N<10	N<10	N<10	27.27	23.75	cv	cv	CV	CV	CV		CV



MODULE: Ac	hievement																			
				2017-201						2018-201							2019-202			
	% Tested 2019-2020	In Need of Support	Close	Ready	Exceeding	Ready or Exceeding	In Need of Support	Close	Ready	Exceeding	Ready or Exceeding	District Avg Ready or Exceeding	State Avg Ready or Exceeding	In Need of Support	Close	Ready	Exceeding	Ready or Exceeding	District Avg Ready or Exceeding	State Avg Ready or Exceeding
5th Grade En																				
All Students Percentage of Students	cv	35.53	14.47	26.32	23.68	50.00	35.00	26.25	16.25	22.50	38.75	43.91	44.42	cv	cv	CV	cv	cv		cv
All Students Nur Students	mber of	27	11	20	18	38	28	21	13	18	31			cv	cv	cv	CV	cv		
African American	cv	N<10	N<10	N<10	N<10	N<10	N<10	N<10	N<10	N<10	N<10	28.57	24.65	CV	cv	CV	CV	cv		CV
Hispanic	cv	N<10	N<10	N<10	N<10	N<10	N<10	N<10	N<10	N<10	N<10	38.46	38.79	CV	CV	CV	CV	cv		CV
Caucasian	cv	33.90	RV	27.12	RV	52.54	33.87	27.42	17.74	20.97	38.71	44.69	52.14	CV	CV	CV	CV	CV		CV
Economically Disadvantaged	CV	46.67	RV	RV	20.00	37.78	47.83	26.09	RV	RV	26.09	34.90	34.87	CV	cv	CV	CV	CV		CV
Non- Economically Disadvantaged	cv	RV	RV	38.71	29.03	67.74	RV	RV	20.59	35.29	55.88	60.49	64.36	cv	cv	CV	CV	CV		cv
Students with Disabilities	cv	RV	RV	8.33	41.67	50.00	RV	RV	<5%	<5%	<5%	3.33	11.12	CV	cv	CV	CV	cv		CV
Students without Disabilities	CV	34.38	15.63	29.69	20.31	50.00	28.79	24.24	19.70	27.27	46.97	50.00	49.74	cv	cv	cv	cv	cv		cv
Students with th assessment: Nu	-	-	e disabilities	who take ar	alternate	RV (RV %)							RV (RV %)							CV (CV %)
Current English Learners (EL)	cv	N<10	N<10	N<10	N<10	N<10	N<10	N<10	N<10	N<10	N<10	44.44	35.87	cv	cv	cv	cv	cv		cv
Non-English Learners (includes Former EL Monitored 1-4 years)	cv	35.62	13.70	26.03	24.66	50.68	33.33	26.67	17.33	22.67	40.00	43.83	45.53	cv	cv	CV	CV	CV		cv
Former English Learner (Monitored 1-4 years)	cv											92.31		cv	cv	cv	cv	cv		cv
Recently Arrived Indicators: Numl	•	,	Excluded fr	om Accounta	ability	RV (RV %)							RV (RV %)							( %)
Homeless	cv	N<10	N<10	N<10	N<10	N<10						40.00		cv	cv	cv	cv	cv		cv
Children in Foster Care	CV											0.00		cv	CV	CV	CV	cv		CV
Children with Parent that is Military Connected	cv													cv	cv	cv	cv	CV		cv



				2017-201	8					2018-201	9						2019-202	0		
	% Tested 2019-2020	In Need of Support	Close	Ready	Exceeding	Ready or Exceeding	In Need of Support	Close	Ready	Exceeding	Ready or Exceeding	District Avg Ready or Exceeding	State Avg Ready or Exceeding	In Need of Support	Close	Ready	Exceeding	Ready or Exceeding	District Avg Ready or Exceeding	State Avg Ready or Exceeding
Gifted and Talented	cv	N<10	N<10	N<10	N<10	N<10	N<10	N<10	N<10	N<10	N<10	91.43	89.86	cv	cv	cv	cv	cv		cv
Female Students	cv	RV	RV	32.26	32.26	64.52	39.53	RV	RV	20.93	41.86	52.17	50.99	cv	cv	cv	cv	cv		cv
Male Students	cv	44.44	RV	22.22	RV	40.00	29.73	35.14	RV	RV	35.14	35.65	38.12	cv	cv	cv	cv	cv		cv
Migrant	cv	N<10	N<10	N<10	N<10	N<10	N<10	N<10	N<10	N<10	N<10	37.50	23.40	cv	cv	CV	CV	CV		CV

Parkview Elementary School - 1705030



Van Buren School District - 1705000

MODULE: Ac	hievement																			
										2018-201							2019-202			
	% Tested 2019-2020	In Need of Support	Close	Ready	Exceeding	Ready or Exceeding	In Need of Support	Close	Ready	Exceeding	Ready or Exceeding	District Avg Ready or Exceeding	State Avg Ready or Exceeding	In Need of Support	Close	Ready	Exceeding	Ready or Exceeding	District Avg Ready or Exceeding	State Avg Ready or Exceeding
5th Grade Ma	thematics																			
All Students Percentage of Students	CV	RV	43.42	30.26	RV	46.05	RV	41.25	38.75	RV	46.25	55.00	48.82	CV	cv	CV	cv	CV		cv
All Students Nur Students	mber of	RV	33	23	RV	35	RV	33	31	RV	37			cv	cv	CV	CV	CV		
African American	cv	N<10	N<10	N<10	N<10	N<10	N<10	N<10	N<10	N<10	N<10	35.71	25.89	cv	cv	cv	cv	cv		cv
Hispanic	cv	N<10	N<10	N<10	N<10	N<10	N<10	N<10	N<10	N<10	N<10	49.45	44.97	cv	cv	cv	CV	CV		CV
Caucasian	cv	RV	42.37	28.81	RV	45.76	RV	37.10	40.32	RV	48.39	56.59	57.29	cv	cv	cv	cv	cv		cv
Economically Disadvantaged	cv	RV	51.11	26.67	RV	37.78	RV	47.83	26.09	RV	34.78	48.32	39.40	cv	cv	cv	CV	CV		cv
Non- Economically Disadvantaged	cv	RV	32.26	35.48	RV	58.06	RV	32.35	55.88	RV	61.76	67.28	68.49	CV	cv	cv	cv	cv		cv
Students with Disabilities	CV	RV	RV	16.67	41.67	58.33	RV	RV	<5%	<5%	<5%	5.00	12.66	cv	cv	CV	CV	cv		cv
Students without Disabilities	CV	RV	43.75	32.81	RV	43.75	RV	31.82	46.97	RV	56.06	62.50	54.60	CV	cv	cv	cv	cv		cv
Students with th assessment: Nu			disabilities	who take ar	n alternate	RV (RV %)							RV (RV %)							CV (CV %)
Current English Learners (EL)	CV	N<10	N<10	N<10	N<10	N<10	N<10	N<10	N<10	N<10	N<10	53.97	42.92	cv	cv	CV	cv	CV		cv
Non-English Learners (includes Former EL Monitored 1-4 years)	cv	RV	43.84	28.77	RV	45.21	RV	38.67	40.00	RV	48.00	55.16	49.58	cv	cv	cv	cv	cv		cv
Former English Learner (Monitored 1-4 years)	cv											84.62		cv	cv	cv	cv	cv		cv
Recently Arrived Indicators: Numl	-		Excluded fi	om Accounta	ability	RV (RV %)							RV (RV %)							( %)
Homeless	CV	N<10	N<10	N<10	N<10	N<10						60.00		cv	cv	CV	CV	CV		CV
Children in Foster Care	CV											0.00		cv	cv	CV	CV	cv		cv
Children with Parent that is Military Connected	cv													cv	cv	cv	cv	cv		cv



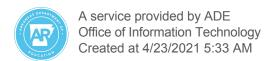
				2017-201	8					2018-201	9						2019-202	0		
	% Tested 2019-2020	In Need of Support	Close	Ready	Exceeding	Ready or Exceeding	In Need of Support	Close	Ready	Exceeding	Ready or Exceeding	District Avg Ready or Exceeding	State Avg Ready or Exceeding	In Need of Support	Close	Ready	Exceeding	Ready or Exceeding	District Avg Ready or Exceeding	State Avg Ready or Exceeding
Gifted and Talented	cv	N<10	N<10	N<10	N<10	N<10	N<10	N<10	N<10	N<10	N<10	100.00	89.56	cv	cv	cv	cv	cv		cv
Female Students	cv	RV	48.39	RV	16.13	45.16	RV	46.51	34.88	RV	44.19	53.04	49.75	cv	cv	cv	cv	cv		CV
Male Students	cv	RV	40.00	31.11	RV	46.67	RV	35.14	43.24	RV	48.65	56.96	47.92	cv	CV	cv	cv	cv		cv
Migrant	cv	N<10	N<10	N<10	N<10	N<10	N<10	N<10	N<10	N<10	N<10	37.50	35.82	cv	CV	cv	CV	cv		cv



Van Buren School District - 1705000 Park

Parkview Elementary School - 1705030

				2017-201	8					2018-201	9						2019-2020	0		
	% Tested 2019-2020	In Need of Support	Close	Ready	Exceeding	Ready or Exceeding	In Need of Support	Close	Ready	Exceeding	Ready or Exceeding	District Avg Ready or Exceeding	State Avg Ready or Exceeding	In Need of Support	Close	Ready	Exceeding	Ready or Exceeding	District Avg Ready or Exceeding	State Avg Ready or Exceeding
5th Grade Sci																				
All Students Percentage of Students	cv	34.21	30.26	RV	RV	35.53	32.50	RV	33.75	RV	41.25	40.43	40.46	cv	cv	cv	cv	CV		cv
All Students Num Students	nber of	26	23	RV	RV	27	26	RV	27	RV	33			cv	cv	cv	cv	CV		
African American	cv	N<10	N<10	N<10	N<10	N<10	N<10	N<10	N<10	N<10	N<10	28.57	17.58	cv	cv	cv	cv	CV		cv
Hispanic	cv	N<10	N<10	N<10	N<10	N<10	N<10	N<10	N<10	N<10	N<10	32.97	33.35	cv	cv	cv	CV	cv		cv
Caucasian	cv	35.59	27.12	RV	RV	37.29	32.26	RV	37.10	RV	45.16	42.44	49.72	cv	cv	cv	CV	cv		cv
Economically Disadvantaged	cv	42.22	24.44	RV	RV	33.33	45.65	30.43	RV	RV	23.91	30.87	30.93	cv	cv	cv	CV	CV		cv
Non- Economically Disadvantaged	cv	RV	38.71	RV	9.68	38.71	RV	RV	52.94	11.76	64.71	58.02	60.36	cv	CV	cv	cv	cv		cv
Students with Disabilities	cv	RV	RV	16.67	<5%	16.67	RV	RV	7.14	<5%	7.14	5.00	12.09	cv	cv	cv	CV	CV		cv
Students without Disabilities	cv	28.13	32.81	RV	RV	39.06	RV	25.76	39.39	RV	48.48	45.75	44.99	cv	cv	CV	cv	cv		cv
Students with the assessment: Nur	-	-	e disabilities	who take an	alternate	RV (RV %)							RV (RV %)							CV (CV %)
Current English Learners (EL)	cv	N<10	N<10	N<10	N<10	N<10	N<10	N<10	N<10	N<10	N<10	33.33	30.39	cv	cv	CV	cv	CV		cv
Non-English Learners (includes Former EL Monitored 1-4 years)	cv	35.62	27.40	RV	RV	36.99	32.00	RV	36.00	RV	44.00	41.56	41.77	cv	cv	cv	cv	cv		cv
Former English Learner (Monitored 1-4 years)	cv											84.62		cv	cv	cv	cv	cv		cv
Recently Arrived Indicators: Numb	-	rners (RAEL)	Excluded fr	om Accounta	ability	RV (RV %)							RV (RV %)							( %)
Homeless	cv	N<10	N<10	N<10	N<10	N<10						40.00		cv	CV	cv	CV	cv		CV
Children in Foster Care	cv											0.00		cv	cv	cv	cv	CV		cv
Children with Parent that is Military Connected	cv													cv	cv	cv	cv	cv		cv





				2017-201	18					2018-201	9						2019-202	0		
	% Tested 2019-2020	In Need of Support	Close	Ready	Exceeding	Ready or Exceeding	In Need of Support	Close	Ready	Exceeding	Ready or Exceeding	District Avg Ready or Exceeding	State Avg Ready or Exceeding	In Need of Support	Close	Ready	Exceeding	Ready or Exceeding	District Avg Ready or Exceeding	State Avg Ready or Exceeding
Gifted and Talented	cv	N<10	N<10	N<10	N<10	N<10	N<10	N<10	N<10	N<10	N<10	91.43	86.11	cv	cv	cv	cv	cv		cv
Female Students	cv	RV	35.48	RV	16.13	35.48	32.56	37.21	RV	RV	30.23	38.26	39.93	cv	cv	cv	cv	cv		cv
Male Students	cv	37.78	RV	26.67	RV	35.56	32.43	RV	43.24	RV	54.05	42.61	40.96	cv	cv	cv	CV	cv		CV
Migrant	CV	N<10	N<10	N<10	N<10	N<10	N<10	N<10	N<10	N<10	N<10	25.00	22.26	cv	cv	cv	cv	cv		CV



Van Buren School District - 1705000

Parkview Elementary School - 1705030

### **MODULE:** Growth

															2019-2			
	English Language Arts (ELA)	Math	Average ELA + Math (Content)	Science	ELP*	Content** with ELP	English Language Arts (ELA)	Math	Average ELA + Math (Content)	Science	ELP*	Content** with ELP	English Language Arts (ELA)	Math	Average ELA + Math (Content)	Science	ELP*	Content** with ELP
Grade 1																		
All Students	N/A	N/A	N/A	N/A	N<10	N/A	N/A	N/A	N/A	N/A	N<10	N/A	N/A	N/A	N/A	N/A	cv	N/A
African-American	N/A	N/A	N/A	N/A		N/A	N/A	N/A	N/A	N/A		N/A	N/A	N/A	N/A	N/A	cv	N/A
Hispanic	N/A	N/A	N/A	N/A	N<10	N/A	N/A	N/A	N/A	N/A	N<10	N/A	N/A	N/A	N/A	N/A	cv	N/A
Caucasian	N/A	N/A	N/A	N/A		N/A	N/A	N/A	N/A	N/A		N/A	N/A	N/A	N/A	N/A	cv	N/A
Economically Disadvantaged	N/A	N/A	N/A	N/A	N<10	N/A	N/A	N/A	N/A	N/A	N<10	N/A	N/A	N/A	N/A	N/A	cv	N/A
Non-Economically Disadvantaged	N/A	N/A	N/A	N/A	N<10	N/A	N/A	N/A	N/A	N/A		N/A	N/A	N/A	N/A	N/A	cv	N/A
Students with Disabilities	N/A	N/A	N/A	N/A		N/A	N/A	N/A	N/A	N/A	N<10	N/A	N/A	N/A	N/A	N/A	cv	N/A
Students without Disabilities	N/A	N/A	N/A	N/A	N<10	N/A	N/A	N/A	N/A	N/A	N<10	N/A	N/A	N/A	N/A	N/A	cv	N/A
Current English Learners (EL)	N/A	N/A	N/A	N/A	N<10	N/A	N/A	N/A	N/A	N/A	N<10	N/A	N/A	N/A	N/A	N/A	cv	N/A
Non-English Learners (includes Former EL Monitored 1-4 years)	N/A	N/A	N/A	N/A		N/A	N/A	N/A	N/A	N/A		N/A	N/A	N/A	N/A	N/A	cv	N/A
Former English Learner (Monitored 1-4 years)	N/A	N/A	N/A	N/A		N/A	N/A	N/A	N/A	N/A		N/A	N/A	N/A	N/A	N/A	cv	N/A
Homeless	N/A	N/A	N/A	N/A		N/A	N/A	N/A	N/A	N/A	N<10	N/A	N/A	N/A	N/A	N/A	cv	N/A
Children in Foster Care	N/A	N/A	N/A	N/A		N/A	N/A	N/A	N/A	N/A		N/A	N/A	N/A	N/A	N/A	cv	N/A
Children with Parent that is Military Connected	N/A	N/A	N/A	N/A		N/A	N/A	N/A	N/A	N/A		N/A	N/A	N/A	N/A	N/A	cv	N/A
Gifted and Talented	N/A	N/A	N/A	N/A		N/A	N/A	N/A	N/A	N/A		N/A	N/A	N/A	N/A	N/A	cv	N/A
Female Students	N/A	N/A	N/A	N/A	N<10	N/A	N/A	N/A	N/A	N/A	N<10	N/A	N/A	N/A	N/A	N/A	cv	N/A
Male Students	N/A	N/A	N/A	N/A		N/A	N/A	N/A	N/A	N/A	N<10	N/A	N/A	N/A	N/A	N/A	cv	N/A
Migrant	N/A	N/A	N/A	N/A		N/A	N/A	N/A	N/A	N/A	N<10	N/A	N/A	N/A	N/A	N/A	cv	N/A

CV is shown instead of a value because the ACT Aspire assessment was not given in school year 2019-2020 due to the COVID-19 outbreak.

\*ELP is English Learner Progress toward English language proficiency from ELPA21. Content with ELP is the school growth score. ELP is proportionately weighted in school growth depending on the percentage of students with ELP growth. Schools without a tested grade get growth from their paired school.

															2019-2			
	English Language Arts (ELA)	Math	Average ELA + Math (Content)	Science	ELP*	Content** with ELP	English Language Arts (ELA)	Math	Average ELA + Math (Content)	Science	ELP*	Content** with ELP	English Language Arts (ELA)	Math	Average ELA + Math (Content)	Science	ELP*	Content** with ELP
Grade 2																		
All Students	N/A	N/A	N/A	N/A	N<10	N/A	N/A	N/A	N/A	N/A	N<10	N/A	N/A	N/A	N/A	N/A	cv	N/A
African-American	N/A	N/A	N/A	N/A		N/A	N/A	N/A	N/A	N/A		N/A	N/A	N/A	N/A	N/A	cv	N/A
Hispanic	N/A	N/A	N/A	N/A	N<10	N/A	N/A	N/A	N/A	N/A	N<10	N/A	N/A	N/A	N/A	N/A	cv	N/A
Caucasian	N/A	N/A	N/A	N/A		N/A	N/A	N/A	N/A	N/A		N/A	N/A	N/A	N/A	N/A	cv	N/A
Economically Disadvantaged	N/A	N/A	N/A	N/A	N<10	N/A	N/A	N/A	N/A	N/A	N<10	N/A	N/A	N/A	N/A	N/A	cv	N/A
Non-Economically Disadvantaged	N/A	N/A	N/A	N/A		N/A	N/A	N/A	N/A	N/A	N<10	N/A	N/A	N/A	N/A	N/A	cv	N/A
Students with Disabilities	N/A	N/A	N/A	N/A		N/A	N/A	N/A	N/A	N/A		N/A	N/A	N/A	N/A	N/A	cv	N/A
Students without Disabilities	N/A	N/A	N/A	N/A	N<10	N/A	N/A	N/A	N/A	N/A	N<10	N/A	N/A	N/A	N/A	N/A	cv	N/A
Current English Learners (EL)	N/A	N/A	N/A	N/A	N<10	N/A	N/A	N/A	N/A	N/A	N<10	N/A	N/A	N/A	N/A	N/A	cv	N/A
Non-English Learners (includes Former EL Monitored 1-4 years)	N/A	N/A	N/A	N/A		N/A	N/A	N/A	N/A	N/A		N/A	N/A	N/A	N/A	N/A	cv	N/A
Former English Learner (Monitored 1-4 years)	N/A	N/A	N/A	N/A		N/A	N/A	N/A	N/A	N/A		N/A	N/A	N/A	N/A	N/A	cv	N/A
Homeless	N/A	N/A	N/A	N/A		N/A	N/A	N/A	N/A	N/A		N/A	N/A	N/A	N/A	N/A	cv	N/A
Children in Foster Care	N/A	N/A	N/A	N/A		N/A	N/A	N/A	N/A	N/A		N/A	N/A	N/A	N/A	N/A	cv	N/A
Children with Parent that is Military Connected	N/A	N/A	N/A	N/A		N/A	N/A	N/A	N/A	N/A		N/A	N/A	N/A	N/A	N/A	cv	N/A
Gifted and Talented	N/A	N/A	N/A	N/A		N/A	N/A	N/A	N/A	N/A		N/A	N/A	N/A	N/A	N/A	cv	N/A
Female Students	N/A	N/A	N/A	N/A	N<10	N/A	N/A	N/A	N/A	N/A	N<10	N/A	N/A	N/A	N/A	N/A	cv	N/A
Male Students	N/A	N/A	N/A	N/A		N/A	N/A	N/A	N/A	N/A		N/A	N/A	N/A	N/A	N/A	cv	N/A
Migrant	N/A	N/A	N/A	N/A		N/A	N/A	N/A	N/A	N/A		N/A	N/A	N/A	N/A	N/A	cv	N/A

CV is shown instead of a value because the ACT Aspire assessment was not given in school year 2019-2020 due to the COVID-19 outbreak.



\*ELP is English Learner Progress toward English language proficiency from ELPA21. Content with ELP is the school growth score. ELP is proportionately weighted in school growth depending on the percentage of students with ELP growth. Schools without a tested grade get growth from their paired school.



Van Buren School District - 1705000

Parkview Elementary School - 1705030

### **MODULE:** Growth

															2019-2			
	English Language Arts (ELA)	Math	Average ELA + Math (Content)	Science	ELP*	Content** with ELP	English Language Arts (ELA)	Math	Average ELA + Math (Content)	Science	ELP*	Content** with ELP	English Language Arts (ELA)	Math	Average ELA + Math (Content)	Science	ELP*	Content** with ELP
Grade 3																		
All Students	74.9673	76.1282	75.5478	N/A	N<10	75.5255	78.9116	76.5110	77.7113	N/A	N<10	77.7301	cv	cv	cv	N/A	cv	cv
African-American	N<10	N<10	N<10	N/A	N<10		N<10	N<10	N<10	N/A	N<10		cv	cv	cv	N/A	cv	cv
Hispanic	N<10	N<10	N<10	N/A	N<10	N<10	81.5341	75.2327	78.3834	N/A	N<10	78.9431	cv	cv	cv	N/A	cv	cv
Caucasian	75.1649	76.8555	76.0102	N/A	N<10		78.5541	76.5169	77.5355	N/A	N<10	77.4061	cv	cv	cv	N/A	cv	cv
Economically Disadvantaged	72.1035	72.8481	72.4758	N/A	N<10	72.5964	77.3543	73.6223	75.4883	N/A	N<10	75.6854	cv	cv	cv	N/A	cv	cv
Non-Economically Disadvantaged	78.1891	79.8183	79.0037	N/A	N<10		80.6520	79.7395	80.1957	N/A	N<10		cv	cv	cv	N/A	cv	cv
Students with Disabilities	N<10	N<10	N<10	N/A	N<10		77.8106	72.9399	75.3753	N/A	N<10		cv	cv	cv	N/A	cv	cv
Students without Disabilities	75.7035	77.3825	76.5430	N/A	N<10	76.4848	79.1773	77.3729	78.2751	N/A	N<10	78.2705	cv	cv	cv	N/A	cv	cv
Current English Learners (EL)	N<10	N<10	N<10	N/A	N<10	N<10	N<10	N<10	N<10	N/A	N<10	N<10	cv	cv	cv	N/A	cv	cv
Non-English Learners (includes Former EL Monitored 1-4 years)	74.9951	76.0859	75.5405	N/A	N<10		79.0453	76.3014	77.6734	N/A	N<10		cv	cv	cv	N/A	cv	cv
Former English Learner (Monitored 1-4 years)				N/A			N<10	N<10	N<10	N/A	N<10		cv	cv	cv	N/A	cv	cv
Homeless				N/A						N/A			cv	cv	cv	N/A	cv	cv
Children in Foster Care	N<10	N<10	N<10	N/A	N<10					N/A			cv	cv	cv	N/A	cv	cv
Children with Parent that is Military Connected				N/A			N<10	N<10	N<10	N/A	N<10		cv	cv	cv	N/A	cv	cv
Gifted and Talented	N<10	N<10	N<10	N/A	N<10		N<10	N<10	N<10	N/A	N<10		cv	cv	cv	N/A	cv	cv
Female Students	77.5074	75.0992	76.3033	N/A	N<10	76.3247	79.8167	75.5619	77.6893	N/A	N<10	77.7272	cv	cv	cv	N/A	cv	cv
Male Students	72.8392	76.9904	74.9148	N/A	N<10	74.8524	78.0064	77.4601	77.7332	N/A	N<10		cv	cv	cv	N/A	cv	cv
Migrant	N<10	N<10	N<10	N/A	N<10	N<10				N/A			cv	cv	cv	N/A	cv	cv

CV is shown instead of a value because the ACT Aspire assessment was not given in school year 2019-2020 due to the COVID-19 outbreak.

\*ELP is English Learner Progress toward English language proficiency from ELPA21. Content with ELP is the school growth score. ELP is proportionately weighted in school growth depending on the percentage of students with ELP growth. Schools without a tested grade get growth from their paired school.

															2019-2			
	English Language Arts (ELA)	Math	Average ELA + Math (Content)	Science	ELP*	Content** with ELP	English Language Arts (ELA)	Math	Average ELA + Math (Content)	Science	ELP*	Content** with ELP	English Language Arts (ELA)	Math	Average ELA + Math (Content)	Science	ELP*	Content** with ELP
Grade 4																		
All Students	73.3642	75.1445	74.2543	78.3382	N<10	74.3370	77.3876	75.9271	76.6573	81.3080	N<10	76.8028	cv	cv	cv	cv	cv	cv
African-American	N<10	N<10	N<10	N<10	N<10		N<10	N<10	N<10	N<10	N<10		cv	cv	cv	cv	cv	cv
Hispanic	N<10	N<10	N<10	N<10	N<10	N<10	N<10	N<10	N<10	N<10	N<10	N<10	cv	cv	cv	cv	cv	cv
Caucasian	72.5758	74.9549	73.7653	78.2559	N<10		77.3885	75.6638	76.5261	81.1303	N<10		cv	cv	cv	cv	cv	cv
Economically Disadvantaged	71.9676	73.4948	72.7312	73.3300	N<10	72.9552	76.9319	74.7297	75.8308	78.9795	N<10	76.1375	cv	cv	cv	cv	cv	cv
Non-Economically Disadvantaged	74.9604	77.0298	75.9951	84.0618	N<10		77.9123	77.3059	77.6091	84.0872	N<10		cv	cv	cv	cv	cv	cv
Students with Disabilities	N<10	N<10	N<10	N<10	N<10		N<10	N<10	N<10	N<10	N<10		cv	cv	cv	cv	cv	cv
Students without Disabilities	73.5696	74.9291	74.2494	79.4674	N<10	74.3404	77.8675	76.6695	77.2685	82.0358	N<10	77.4153	cv	cv	cv	cv	cv	cv
Current English Learners (EL)	N<10	N<10	N<10	N<10	N<10	N<10	N<10	N<10	N<10	N<10	N<10	N<10	cv	cv	cv	cv	cv	cv
Non-English Learners (includes Former EL Monitored 1-4 years)	73.2966	75.0678	74.1822	78.3531	N<10		77.4941	75.5684	76.5313	81.6373	N<10		cv	cv	cv	cv	cv	cv
Former English Learner (Monitored 1-4 years)													cv	cv	cv	cv	cv	cv
Homeless							N<10	N<10	N<10	N<10	N<10		cv	cv	cv	cv	cv	cv
Children in Foster Care	N<10	N<10	N<10	N<10	N<10		N<10	N<10	N<10	N<10	N<10		cv	cv	cv	cv	cv	cv
Children with Parent that is Military Connected													cv	cv	cv	cv	cv	cv
Gifted and Talented	N<10	N<10	N<10	N<10	N<10		N<10	N<10	N<10	N<10	N<10		cv	cv	cv	cv	cv	cv
Female Students	72.6090	73.1171	72.8631	76.2070	N<10	72.8628	79.7157	78.9875	79.3516	83.5917	N<10	79.4003	cv	cv	cv	cv	cv	cv
Male Students	74.5622	78.3602	76.4612	81.7187	N<10	76.6465	74.8540	72.5966	73.7253	78.8859	N<10	73.9825	cv	cv	cv	cv	cv	cv
Migrant	N<10	N<10	N<10	N<10	N<10	N<10	N<10	N<10	N<10	N<10	N<10	N<10	cv	cv	cv	cv	cv	cv

CV is shown instead of a value because the ACT Aspire assessment was not given in school year 2019-2020 due to the COVID-19 outbreak.



\*ELP is English Learner Progress toward English language proficiency from ELPA21. Content with ELP is the school growth score. ELP is proportionately weighted in school growth depending on the percentage of students with ELP growth. Schools without a tested grade get growth from their paired school.



Van Buren School District - 1705000

Parkview Elementary School - 1705030

### **MODULE:** Growth

															2019-2			
	English Language Arts (ELA)	Math	Average ELA + Math (Content)	Science	ELP*	Content** with ELP	English Language Arts (ELA)	Math	Average ELA + Math (Content)	Science	ELP*	Content** with ELP	English Language Arts (ELA)	Math	Average ELA + Math (Content)	Science	ELP*	Content** with ELP
Grade 5																		
All Students	84.7942	79.6521	82.2232	81.8134	N<10	82.2200	85.8135	81.7154	83.7645	85.8146	N<10	84.4172	cv	cv	cv	cv	cv	cv
African-American	N<10	N<10	N<10	N<10	N<10		N<10	N<10	N<10	N<10	N<10		cv	cv	cv	cv	cv	cv
Hispanic	N<10	N<10	N<10	N<10	N<10	80.9521	N<10	N<10	N<10	N<10	N<10	87.6000	cv	cv	cv	cv	cv	cv
Caucasian	85.3569	78.3462	81.8516	82.7097	N<10		85.4570	81.6642	83.5606	85.0004	N<10		cv	cv	cv	cv	cv	cv
Economically Disadvantaged	82.2153	75.9600	79.0877	81.8066	N<10	79.2962	84.0831	80.9877	82.5354	84.9208	N<10	83.7905	cv	cv	cv	cv	cv	cv
Non-Economically Disadvantaged	88.5704	85.0584	86.8144	81.8233	N<10		87.9002	82.5930	85.2466	86.8398	N<10		cv	cv	cv	cv	cv	cv
Students with Disabilities	N<10	N<10	N<10	N<10	N<10		83.6919	82.7325	83.2122	85.2374	N<10		cv	cv	cv	cv	cv	cv
Students without Disabilities	85.0490	78.9254	81.9872	82.1133	N<10	81.9944	86.3005	81.4820	83.8912	85.9281	N<10	84.6767	cv	cv	cv	cv	cv	cv
Current English Learners (EL)	N<10	N<10	N<10	N<10	N<10	N<10	N<10	N<10	N<10	N<10	N<10	N<10	cv	cv	cv	cv	cv	cv
Non-English Learners (includes Former EL Monitored 1-4 years)	84.8342	79.3123	82.0733	81.8122	N<10		85.7355	81.7983	83.7669	85.7083	N<10		cv	cv	cv	cv	cv	cv
Former English Learner (Monitored 1-4 years)													cv	cv	cv	cv	cv	cv
Homeless	N<10	N<10	N<10	N<10	N<10								cv	cv	cv	cv	cv	cv
Children in Foster Care													cv	cv	cv	cv	cv	cv
Children with Parent that is Military Connected													cv	cv	cv	cv	cv	cv
Gifted and Talented	N<10	N<10	N<10	N<10	N<10		N<10	N<10	N<10	N<10	N<10		cv	cv	cv	cv	cv	cv
Female Students	88.1241	79.8758	84.0000	81.6877	N<10	84.1325	85.2067	84.7294	84.9681	84.5139	N<10	85.6763	cv	cv	cv	cv	cv	cv
Male Students	82.3800	79.4900	80.9350	81.9045	N<10	80.8539	86.5858	77.8795	82.2327	87.5768	N<10	82.8343	cv	cv	cv	cv	cv	cv
Migrant	N<10	N<10	N<10	N<10	N<10	N<10	N<10	N<10	N<10	N<10	N<10	N<10	cv	cv	cv	cv	cv	cv

CV is shown instead of a value because the ACT Aspire assessment was not given in school year 2019-2020 due to the COVID-19 outbreak.

\*ELP is English Learner Progress toward English language proficiency from ELPA21. Content with ELP is the school growth score. ELP is proportionately weighted in school growth depending on the percentage of students with ELP growth. Schools without a tested grade get growth from their paired school.

													,					
															2019-2			
	English Language Arts (ELA)	Math	Average ELA + Math (Content)	Science	ELP*	Content** with ELP	English Language Arts (ELA)	Math	Average ELA + Math (Content)	Science	ELP*	Content** with ELP	English Language Arts (ELA)	Math	Average ELA + Math (Content)	Science	ELP*	Content** with ELP
All Grades																		
All Students	77.5986	76.9271	77.2628	80.0034	78.7444	77.3296	80.7897	78.1113	79.4505	83.6412	83.3461	79.7169	cv	cv	cv	cv	cv	cv
African-American	N<10	N<10	N<10	N<10	N<10		N<10	N<10	N<10	N<10	N<10		cv	cv	cv	cv	cv	cv
Hispanic	78.7070	79.5974	79.1522	79.5643	N<10	79.1285	82.1409	78.3124	80.2266	89.1434	82.8629	81.1979	cv	cv	cv	cv	cv	cv
Caucasian	77.4616	76.6605	77.0610	80.3656	N<10		80.6101	78.0556	79.3328	83.0822	N<10	79.2839	cv	cv	cv	cv	cv	cv
Economically Disadvantaged	75.6005	74.1597	74.8801	77.6206	N<10	75.1879	79.5751	76.5630	78.0690	82.0283	83.8249	78.7231	cv	cv	cv	cv	cv	cv
Non-Economically Disadvantaged	80.0593	80.3354	80.1974	83.0669	N<10	80.1405	82.1968	79.9049	81.0509	85.5270	N<10	81.0030	cv	cv	cv	cv	cv	cv
Students with Disabilities	73.7986	76.1593	74.9790	72.5824	N<10		79.1289	76.1277	77.6283	81.4824	N<10	77.5895	cv	cv	cv	cv	cv	cv
Students without Disabilities	78.0386	77.0160	77.5273	80.7398	78.7444	77.5882	81.1293	78.5168	79.8230	83.9980	83.8256	80.1294	cv	cv	cv	cv	cv	cv
Current English Learners (EL)	N<10	N<10	N<10	N<10	78.7444	79.3739	N<10	N<10	N<10	N<10	83.3461	82.8149	cv	cv	cv	cv	cv	cv
Non-English Learners (includes Former EL Monitored 1-4 years)	77.5580	76.7621	77.1601	79.9955	N<10		80.8210	77.9374	79.3792	83.7327	N<10		cv	cv	cv	cv	cv	cv
Former English Learner (Monitored 1-4 years)							N<10	N<10	N<10	N<10	N<10		cv	cv	cv	cv	cv	cv
Homeless	N<10	N<10	N<10	N<10	N<10		N<10	N<10	N<10	N<10	N<10	N<10	cv	cv	cv	cv	cv	cv
Children in Foster Care	N<10	N<10	N<10	N<10	N<10		N<10	N<10	N<10	N<10	N<10		cv	cv	cv	cv	cv	cv
Children with Parent that is Military Connected							N<10	N<10	N<10	N<10	N<10		cv	cv	cv	cv	cv	cv
Gifted and Talented	81.3449	87.3963	84.3706	89.4071	N<10		82.6615	83.7557	83.2086	N<10	N<10		cv	cv	cv	cv	cv	cv
Female Students	78.2862	75.5459	76.9161	78.3262	N<10	77.0314	81.7528	80.0122	80.8825	84.0947	82.4680	81.0093	cv	cv	cv	cv	cv	cv
Male Students	76.9109	78.3084	77.6096	81.8264	N<10	77.6332	79.7145	75.9890	77.8518	83.0955	N<10	78.2348	cv	cv	cv	cv	cv	cv
Migrant	N<10	N<10	N<10	N<10	N<10	N<10	N<10	N<10	N<10	N<10	N<10	N<10	cv	cv	cv	cv	cv	cv

CV is shown instead of a value because the ACT Aspire assessment was not given in school year 2019-2020 due to the COVID-19 outbreak.



\*ELP is English Learner Progress toward English language proficiency from ELPA21. Content with ELP is the school growth score. ELP is proportionately weighted in school growth depending on the percentage of students with ELP growth. Schools without a tested grade get growth from their paired school.



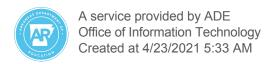
2019-2020 LEA# 1705030

Van Buren School District - 1705000

Parkview Elementary School - 1705030

## MODULE: English Language Proficiency of English Learners on English Language Proficiency Exam (ELPA21)

					2018-2019			2019-2020	
	Number ELs Tested	Number ELs Proficient	Percent ELs Proficient	Number ELs Tested	Number ELs Proficient	Percent ELs Proficient	Number ELs Tested	Number ELs Proficient	Percent ELs Proficient
Grade All	13	3	23.08 %	25	3	12.00 %	28	3	10.71 %
Grade K	N<10	N<10	N<10	N<10	N<10	N<10	N<10	N<10	N<10
Grade 01	N<10	N<10	N<10	N<10	N<10	N<10	N<10	N<10	N<10
Grade 02	N<10	N<10	N<10	N<10	N<10	N<10	N<10	N<10	N<10
Grade 03	N<10	N<10	N<10	N<10	N<10	N<10	N<10	N<10	N<10
Grade 04	N<10	N<10	N<10	N<10	N<10	N<10	N<10	N<10	N<10
Grade 05	N<10	N<10	N<10	N<10	N<10	N<10	N<10	N<10	N<10





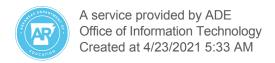
MODULE: SQSS

	Student Engagement	Science																	19-2020					
		Science																						
	<b>0</b> -0	Achievement	Reading At Grade Level	Science Growth	ACT Composite >=19	Final GPA >=2.8	Community Service Learning	Computer Science Credits	On- Time Credits	ACT Readiness Benchmark	AP/IB/Concurrent Credit	Total	Student Engagement	Science Achievement	Reading At Grade Level	Science Growth	ACT Composite >=19	Final GPA >=2.8	Community Service Learning	Computer Science Credits	On- Time Credits	ACT Readiness Benchmark	AP/IB/Concurrent Credit	То
indergarten																								
frican-		N<10 N<10	N<10 N<10	N<10 N<10	N<10 N<10	N<10 N<10	N<10 N<10	N<10 N<10	N<10 N<10	N<10 N<10	N<10 N<10	60.63 N<10	cv	N/A N/A	N/A N/A	N/A N/A	N/A N/A	N/A N/A	N/A N/A	N/A N/A	N/A N/A	N/A N/A	N/A N/A	C
merican ispanic	N<10	N<10	N<10	N<10	N<10	N<10	N<10	N<10	N<10	N<10	N<10	N<10	cv	N/A	N/A	N/A	N/A	N/A	N/A	N/A	N/A	N/A	N/A	С
		N<10	N<10	N<10	N<10	N<10	N<10	N<10	N<10	N<10	N<10		cv	N/A	N/A	N/A	N/A	N/A	N/A	N/A	N/A	N/A	N/A	С
conomically	64.10	N<10	N<10	N<10	N<10	N<10	N<10	N<10	N<10	N<10	N<10	64.10	cv	N/A	N/A	N/A	N/A	N/A	N/A	N/A	N/A	N/A	N/A	С
on- conomically isadvantaged	57.32	N<10	N<10	N<10	N<10	N<10	N<10	N<10	N<10	N<10	N<10	57.32	cv	N/A	N/A	N/A	N/A	N/A	N/A	N/A	N/A	N/A	N/A	C
tudents with	N<10	N<10	N<10	N<10	N<10	N<10	N<10	N<10	N<10	N<10	N<10	N<10	cv	N/A	N/A	N/A	N/A	N/A	N/A	N/A	N/A	N/A	N/A	C
tudents ithout isabilities	62.50	N<10	N<10	N<10	N<10	N<10	N<10	N<10	N<10	N<10	N<10	62.50	cv	N/A	N/A	N/A	N/A	N/A	N/A	N/A	N/A	N/A	N/A	C
urrent nglish earners (EL)	N<10	N<10	N<10	N<10	N<10	N<10	N<10	N<10	N<10	N<10	N<10	N<10	cv	N/A	N/A	N/A	N/A	N/A	N/A	N/A	N/A	N/A	N/A	С
n-English arners cludes rmer EL enitored 1-4 ars)	59.87	N<10	N<10	N<10	N<10	N<10	N<10	N<10	N<10	N<10	N<10	59.87	cv	N/A	N/A	N/A	N/A	N/A	N/A	N/A	N/A	N/A	N/A	c
ermer English earner lonitored 1-4 ears)	N<10	N<10	N<10	N<10	N<10	N<10	N<10	N<10	N<10	N<10	N<10	N<10	cv	N/A	N/A	N/A	N/A	N/A	N/A	N/A	N/A	N/A	N/A	(
	N<10	N<10	N<10	N<10	N<10	N<10	N<10	N<10	N<10	N<10	N<10	N<10	cv	N/A	N/A	N/A	N/A	N/A	N/A	N/A	N/A	N/A	N/A	(
nildren in oster Care													cv	N/A	N/A	N/A	N/A	N/A	N/A	N/A	N/A	N/A	N/A	C
hildren with arent that is ilitary onnected													CV	N/A	N/A	N/A	N/A	N/A	N/A	N/A	N/A	N/A	N/A	c
ifted and elented													cv	N/A	N/A	N/A	N/A	N/A	N/A	N/A	N/A	N/A	N/A	(
male udents	65.71	N<10	N<10	N<10	N<10	N<10	N<10	N<10	N<10	N<10	N<10	65.71	cv	N/A	N/A	N/A	N/A	N/A	N/A	N/A	N/A	N/A	N/A	c
	56.67	N<10	N<10	N<10	N<10	N<10	N<10	N<10	N<10	N<10	N<10	56.67	CV	N/A	N/A	N/A	N/A	N/A	N/A	N/A	N/A	N/A	N/A	С
grant													cv	N/A	N/A	N/A	N/A	N/A	N/A	N/A	N/A	N/A	N/A	С
						20	018-2019											20	119-2020					
	Student Engagement	Science Achievement	Reading At Grade Level	Science Growth	ACT Composite >=19	Final GPA >=2.8	Community Service Learning	Computer Science Credits	On- Time Credits	ACT Readiness Benchmark	AP/IB/Concurrent Credit	Total	Student Engagement	Science Achievement	Reading At Grade Level	Science Growth	ACT Composite >=19	Final GPA >=2.8	Community Service Learning	Computer Science Credits	On- Time Credits	ACT Readiness Benchmark	AP/IB/Concurrent Credit	
ade 1																								
I Students		N<10	N<10	N<10	N<10	N<10	N<10	N<10	N<10	N<10	N<10	73.61	cv	N/A	N/A	N/A	N/A	N/A	N/A	N/A	N/A	N/A	N/A	(
	N<10	N<10	N<10	N<10	N<10	N<10	N<10	N<10	N<10	N<10	N<10	N<10	cv	N/A	N/A	N/A	N/A	N/A	N/A	N/A	N/A	N/A	N/A	(
nerican		N<10	N<10	N<10	N<10		N<10	N<10	N<10	N<10	N<10	N<10		N/A	N/A	N/A	N/A	N/A	N/A	N/A	N/A	N/A	N/A	

74.56 CV



Economically Disadvantaged	65.48	N<10	65.48	CV	N/A	cv																		
Non- Economically Disadvantaged	85.00	N<10	85.00	cv	N/A	cv																		
Students with Disabilities	50.00	N<10	50.00	cv	N/A	cv																		
Students without Disabilities	77.42	N<10	77.42	cv	N/A	cv																		
Current English Learners (EL)	N<10	N<10	N<10	N<10	N<10	N<10	N<10	N<10	N<10	N<10	N<10	N<10	cv	N/A	cv									
Non-English Learners (includes Former EL Monitored 1-4 years)	75.38	N<10	75.38	cv	N/A	cv																		
Former English Learner (Monitored 1-4 years)													cv	N/A	cv									
Homeless	N<10	N<10	N<10	N<10	N<10	N<10	N<10	N<10	N<10	N<10	N<10	N<10	cv	N/A	cv									
Children in Foster Care													cv	N/A	cv									
Children with Parent that is Military Connected													cv	N/A	cv									
Gifted and Talented													cv	N/A	cv									
Female Students	73.68	N<10	73.68	CV	N/A	cv																		
Male Students	73.53	N<10	73.53	cv	N/A	cv																		
Migrant	N<10	N<10	N<10	N<10	N<10	N<10	N<10	N<10	N<10	N<10	N<10	N<10	cv	N/A	cv									





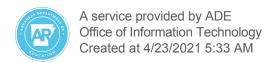
MODULE: SQSS

MODULE:	SQSS												,											
						2	018-2019											2	019-2020					
	Student Engagement	Science Achievement	Reading At Grade Level	Science Growth	ACT Composite >=19	Final GPA >=2.8	Community Service Learning	Computer Science Credits	On- Time Credits	ACT Readiness Benchmark	AP/IB/Concurrent Credit	Total	Student Engagement	Science Achievement	Reading At Grade Level	Science Growth	ACT Composite >=19	Final GPA >=2.8	Community Service Learning	Computer Science Credits	On- Time Credits	ACT Readiness Benchmark	AP/IB/Concurrent Credit	Tot
Grade 2																								
All Students	77.27 No.40	N<10	N<10	N<10	N<10	N<10	N<10	N<10	N<10	N<10	N<10	77.27 N=10	CV	N/A	N/A	N/A	N/A	N/A	N/A	N/A	N/A	N/A	N/A	cv
African- American	N<10	N<10	N<10	N<10	N<10	N<10	N<10	N<10	N<10	N<10	N<10	N<10	cv	N/A	N/A	N/A	N/A	N/A	N/A	N/A	N/A	N/A	N/A	
Hispanic	N<10	N<10	N<10	N<10	N<10	N<10	N<10	N<10	N<10	N<10	N<10	N<10	cv	N/A	N/A	N/A	N/A	N/A	N/A	N/A	N/A	N/A	N/A	cv
Caucasian	76.79	N<10	N<10	N<10	N<10	N<10	N<10	N<10	N<10	N<10	N<10	76.79		N/A	N/A	N/A	N/A	N/A	N/A	N/A	N/A	N/A	N/A	CV
Economically Disadvantaged	69.35	N<10	N<10	N<10	N<10	N<10	N<10	N<10	N<10	N<10	N<10	69.35	CV	N/A	N/A	N/A	N/A	N/A	N/A	N/A	N/A	N/A	N/A	cv
Non- Economically Disadvantaged	84.29	N<10	N<10	N<10	N<10	N<10	N<10	N<10	N<10	N<10	N<10	84.29	cv	N/A	N/A	N/A	N/A	N/A	N/A	N/A	N/A	N/A	N/A	cv
Students with Disabilities	N<10	N<10	N<10	N<10	N<10	N<10	N<10	N<10	N<10	N<10	N<10	N<10	cv	N/A	N/A	N/A	N/A	N/A	N/A	N/A	N/A	N/A	N/A	cv
Students without Disabilities	77.19	N<10	N<10	N<10	N<10	N<10	N<10	N<10	N<10	N<10	N<10	77.19	cv	N/A	N/A	N/A	N/A	N/A	N/A	N/A	N/A	N/A	N/A	cv
Current English Learners (EL)	N<10	N<10	N<10	N<10	N<10	N<10	N<10	N<10	N<10	N<10	N<10	N<10	cv	N/A	N/A	N/A	N/A	N/A	N/A	N/A	N/A	N/A	N/A	cv
Non-English Learners fincludes Former EL Monitored 1-4 years)	78.57	N<10	N<10	N<10	N<10	N<10	N<10	N<10	N<10	N<10	N<10	78.57	cv	N/A	N/A	N/A	N/A	N/A	N/A	N/A	N/A	N/A	N/A	cv
Former English Learner (Monitored 1-4 years)													cv	N/A	N/A	N/A	N/A	N/A	N/A	N/A	N/A	N/A	N/A	cv
Homeless													cv	N/A	N/A	N/A	N/A	N/A	N/A	N/A	N/A	N/A	N/A	cv
Children in Foster Care													cv	N/A	N/A	N/A	N/A	N/A	N/A	N/A	N/A	N/A	N/A	cv
Children with Parent that is Military Connected													cv	N/A	N/A	N/A	N/A	N/A	N/A	N/A	N/A	N/A	N/A	cv
Gifted and Talented													cv	N/A	N/A	N/A	N/A	N/A	N/A	N/A	N/A	N/A	N/A	cv
Female Students	76.32	N<10	N<10	N<10	N<10	N<10	N<10	N<10	N<10	N<10	N<10	76.32	cv	N/A	N/A	N/A	N/A	N/A	N/A	N/A	N/A	N/A	N/A	cv
Male Students	78.57	N<10	N<10	N<10	N<10	N<10	N<10	N<10	N<10	N<10	N<10	78.57	cv	N/A	N/A	N/A	N/A	N/A	N/A	N/A	N/A	N/A	N/A	cv
Migrant													cv	N/A	N/A	N/A	N/A	N/A	N/A	N/A	N/A	N/A	N/A	cv
						2	018-2019											2	019-2020					
	Student Engagement	Science Achievement	Reading At Grade Level	Science Growth	ACT Composite >=19	Final GPA >=2.8	Community Service Learning	Computer Science Credits	On- Time Credits	ACT Readiness Benchmark	AP/IB/Concurrent Credit	Total	Student Engagement	Science Achievement	Reading At Grade Level	Science Growth	ACT Composite >=19	Final GPA >=2.8	Community Service Learning	Computer Science Credits	On- Time Credits	ACT Readiness Benchmark	AP/IB/Concurrent Credit	Tot
Grade 3																								
All Students	73.26	33.82	24.24	N<10	N<10	N<10	N<10	N<10	N<10	N<10	N<10	46.36	cv	cv	cv	N/A	N/A	N/A	N/A	N/A	N/A	N/A	N/A	cv
African- American	N<10	N<10	N<10	N<10	N<10	N<10	N<10	N<10	N<10	N<10	N<10	N<10	cv	cv	cv	N/A	N/A	N/A	N/A	N/A	N/A	N/A	N/A	cv
Hispanic	68.18	N<10	N<10	N<10	N<10	N<10	N<10	N<10	N<10	N<10	N<10	50.00	cv	cv	cv	N/A	N/A	N/A	N/A	N/A	N/A	N/A	N/A	cv
0	70.00	04.04	00.00	NI -40	N -40	NI -40	NI-40	NI -40	N1 -40	N -40	N -40	40.00	01/	01/	01/	AU/A		A1/A		AU/A	A1/A			

46.08 CV



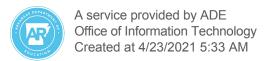
Economically Disadvantaged	71.74	16.67	14.29	N<10	37.61	cv	cv	cv	N/A	cv														
Non- Economically Disadvantaged	75.00	53.13	35.48	N<10	56.31	cv	cv	CV	N/A	cv														
Students with Disabilities	67.50	25.00	7.14	N<10	37.00	cv	cv	cv	N/A	cv														
Students without Disabilities	75.00	36.54	28.85	N<10	49.12	cv	cv	cv	N/A	cv														
Current English Learners (EL)	N<10	N<10	N<10	N<10	N<10	N<10	N<10	N<10	N<10	N<10	N<10	N<10	cv	cv	cv	N/A	cv							
Non-English Learners (includes Former EL Monitored 1-4 years)	72.89	34.85	23.44	N<10	46.24	cv	cv	cv	N/A	cv														
Former English Learner (Monitored 1-4 years)	N<10	N<10	N<10	N<10	N<10	N<10	N<10	N<10	N<10	N<10	N<10	N<10	cv	cv	cv	N/A	cv							
Homeless	N<10	N<10	N<10	N<10	N<10	N<10	N<10	N<10	N<10	N<10	N<10	N<10	cv	cv	cv	N/A	cv							
Children in Foster Care													cv	cv	cv	N/A	cv							
Children with Parent that is Military Connected	N<10	N<10	N<10	N<10	N<10	N<10	N<10	N<10	N<10	N<10	N<10	N<10	cv	CV	CV	N/A	cv							
Gifted and Talented	N<10	N<10	N<10	N<10	N<10	N<10	N<10	N<10	N<10	N<10	N<10	N<10	cv	cv	cv	N/A	cv							
Female Students	72.73	27.27	25.81	N<10	45.37	cv	cv	cv	N/A	cv														
Male Students	73.81	40.00	22.86	N<10	47.32	cv	cv	cv	N/A	cv														
Migrant													cv	cv	cv	N/A	cv							





MODULE: SQSS

MODULE:	SQSS																							
							018-2019											20	019-2020					
	Student Engagement	Science Achievement	Reading At Grade Level	Science Growth	ACT Composite >=19	Final GPA >=2.8	Service	Computer Science Credits	On- Time Credits	ACT Readiness Benchmark	AP/IB/Concurrent Credit	Total	Student Engagement	Science Achievement	Reading At Grade Level	Science Growth	ACT Composite >=19	Final GPA >=2.8	Community Service Learning	Computer Science Credits	On- Time Credits	ACT Readiness Benchmark	AP/IB/Concurrent Credit	Tota
Grade 4															cv	cv							N/A	cv
All Students African- American	78.29 N<10	35.82 N<10	38.81 N<10	53.13 N<10	N<10 N<10	N<10 N<10	N<10 N<10	N<10 N<10	N<10 N<10	N<10 N<10	N<10 N<10		cv	cv	cv	cv	N/A N/A	N/A N/A	N/A N/A	N/A N/A	N/A N/A	N/A N/A	N/A	cv
Hispanic	N<10	N<10	N<10	N<10	N<10	N<10	N<10	N<10	N<10	N<10	N<10	N<10	cv	cv	cv	cv	N/A	N/A	N/A	N/A	N/A	N/A	N/A	cv
Caucasian	76.56	36.84	40.35	52.78	N<10	N<10	N<10	N<10	N<10	N<10	N<10	52.37	cv	cv	cv	cv	N/A	N/A	N/A	N/A	N/A	N/A	N/A	cv
Economically Disadvantaged	76.19	25.71	31.43	43.94	N<10	N<10	N<10	N<10	N<10	N<10	N<10	45.86	cv	cv	cv	cv	N/A	N/A	N/A	N/A	N/A	N/A	N/A	cv
Non- Economically Disadvantaged	80.88	46.88	46.88	62.90	N<10	N<10	N<10	N<10	N<10	N<10	N<10	59.69	cv	cv	cv	cv	N/A	N/A	N/A	N/A	N/A	N/A	N/A	cv
Students with Disabilities	70.00	N<10	N<10	N<10	N<10	N<10	N<10	N<10	N<10	N<10	N<10	28.79	cv	cv	cv	cv	N/A	N/A	N/A	N/A	N/A	N/A	N/A	cv
Students without Disabilities	79.55	40.68	44.07	55.26	N<10	N<10	N<10	N<10	N<10	N<10	N<10	55.60	cv	cv	cv	cv	N/A	N/A	N/A	N/A	N/A	N/A	N/A	cv
Current English Learners (EL)	N<10	N<10	N<10	N<10	N<10	N<10	N<10	N<10	N<10	N<10	N<10	N<10	cv	cv	cv	cv	N/A	N/A	N/A	N/A	N/A	N/A	N/A	cv
Non-English Learners (includes Former EL Monitored 1-4 years)	77.40	36.92	40.00	54.03	N<10	N<10	N<10	N<10	N<10	N<10	N<10	52.83	cv	cv	cv	cv	N/A	N/A	N/A	N/A	N/A	N/A	N/A	cv
Former English Learner (Monitored 1-4 years)													cv	cv	cv	cv	N/A	N/A	N/A	N/A	N/A	N/A	N/A	cv
Homeless	N<10	N<10	N<10	N<10	N<10	N<10	N<10	N<10	N<10	N<10	N<10	N<10	cv	cv	cv	cv	N/A	N/A	N/A	N/A	N/A	N/A	N/A	cv
Children in Foster Care	N<10	N<10	N<10	N<10	N<10	N<10	N<10	N<10	N<10	N<10	N<10	N<10	cv	cv	cv	cv	N/A	N/A	N/A	N/A	N/A	N/A	N/A	cv
Children with Parent that is Military Connected													cv	cv	cv	cv	N/A	N/A	N/A	N/A	N/A	N/A	N/A	cv
Gifted and Talented	N<10	N<10	N<10	N<10	N<10	N<10	N<10	N<10	N<10	N<10	N<10	N<10	cv	cv	cv	cv	N/A	N/A	N/A	N/A	N/A	N/A	N/A	cv
Female Students	73.68	37.14	45.71	57.35	N<10	N<10	N<10	N<10	N<10	N<10	N<10	53.87	cv	cv	cv	cv	N/A	N/A	N/A	N/A	N/A	N/A	N/A	cv
Male Students	82.89	34.38	31.25	48.33	N<10	N<10	N<10	N<10	N<10	N<10	N<10	50.76		cv	cv	cv	N/A	N/A	N/A	N/A	N/A	N/A	N/A	cv
Migrant	N<10	N<10	N<10	N<10	N<10	N<10	N<10	N<10	N<10	N<10	N<10	N<10	cv	cv	cv	cv	N/A	N/A	N/A	N/A	N/A	N/A	N/A	cv
						2	018-2019											20	019-2020					
	Student Engagement	Science Achievement	Reading At Grade Level	Science Growth	ACT Composite >=19	Final GPA >=2.8	Community Service Learning	Computer Science Credits	On- Time Credits	ACT Readiness Benchmark	AP/IB/Concurrent Credit	Total	Student Engagement	Science Achievement	Reading At Grade Level	Science Growth	ACT Composite >=19	Final GPA >=2.8	Community Service Learning	Computer Science Credits	On- Time Credits	ACT Readiness Benchmark	AP/IB/Concurrent Credit	Tot
Grade 5																								
All Students	67.47 N=10	43.84	30.14	67.39 N=10	N<10	N<10	N<10	N<10	N<10	N<10	N<10	52.52		CV	CV	cv	N/A	N/A	N/A	N/A	N/A	N/A	N/A	cv
African- American	N<10	N<10	N<10	N<10	N<10	N<10	N<10	N<10	N<10	N<10	N<10	N<10		cv	cv	cv	N/A	N/A	N/A	N/A	N/A	N/A	N/A	cv
Hispanic Caucasian	85.00 60.94	N<10 48.28	N<10 32.76	N<10 63.64	N<10 N<10	N<10 N<10	N<10 N<10	N<10 N<10	N<10 N<10	N<10 N<10	N<10 N<10	58.93 51.49		cv	cv	cv	N/A N/A	N/A N/A	N/A N/A	N/A N/A	N/A N/A	N/A N/A	N/A N/A	cv
uudsidii	00.94	40.20	32.70	03.04	14-10	IN- 10	14~10	14~10	IN-IU	14×10	IN- IU	31.49	- V	- v	CV	CV	N/A	N/A	N/A	IN/A	N/A	N/A	IN/A	•





Economically Disadvantaged	59.38	25.00	17.50	62.50	N<10	41.46	cv	cv	cv	cv	N/A	cv												
Non- Economically Disadvantaged	78.57	66.67	45.45	72.73	N<10	66.04	cv	cv	cv	cv	N/A	cv												
Students with Disabilities	50.00	7.14	0.00	66.67	N<10	29.63	cv	cv	cv	cv	N/A	cv												
Students without Disabilities	71.01	52.54	37.29	67.54	N<10	57.58	cv	cv	cv	cv	N/A	cv												
Current English Learners (EL)	N<10	N<10	N<10	N<10	N<10	N<10	N<10	N<10	N<10	N<10	N<10	N<10	cv	cv	cv	cv	N/A	cv						
Non-English Learners (includes Former EL Monitored 1-4 years)	66.67	45.71	30.00	67.42	N<10	52.64	cv	cv	cv	cv	N/A	cv												
Former English Learner (Monitored 1-4 years)													cv	cv	cv	cv	N/A	cv						
Homeless													cv	cv	cv	cv	N/A	cv						
Children in Foster Care													cv	cv	cv	cv	N/A	cv						
Children with Parent that is Military Connected													cv	cv	cv	cv	N/A	cv						
Gifted and Talented	N<10	N<10	N<10	N<10	N<10	N<10	N<10	N<10	N<10	N<10	N<10	N<10	cv	cv	cv	cv	N/A	cv						
Female Students	70.00	30.00	30.00	62.82	N<10	48.78	cv	cv	cv	cv	N/A	cv												
Male Students	64.47	60.61	30.30	73.33	N<10	57.09	cv	cv	cv	cv	N/A	cv												
Migrant	N<10	N<10	N<10	N<10	N<10	N<10	N<10	N<10	N<10	N<10	N<10	N<10	cv	cv	cv	cv	N/A	cv						



2019-2020 LEA# 1705030

Van Buren School District - 1705000

Parkview Elementary School - 1705030

### MODULE: SQSS

																			19-2020					
	Student Engagement	Science Achievement	Reading At Grade Level	Science Growth	ACT Composite >=19	Final GPA >=2.8	Community Service Learning	Computer Science Credits	On- Time Credits	ACT Readiness Benchmark	AP/IB/Concurrent Credit	Total	Student Engagement	Science Achievement	Reading At Grade Level	Science Growth	ACT Composite >=19	Final GPA >=2.8	Community Service Learning	Computer Science Credits	On- Time Credits	ACT Readiness Benchmark	AP/IB/Concurrent Credit	Tot
All Grades																								
All Students	71.49	37.98	31.07	60.53	N<10	N<10	N<10	N<10	N<10	N<10	N<10	54.90	cv	cv	cv	cv	N<10	N<10	N<10	N<10	N<10	N<10	N<10	cv
African- American	83.33	N<10	N<10	N<10	N<10	N<10	N<10	N<10	N<10	N<10	N<10	55.56	cv	cv	CV	cv	N<10	N<10	N<10	N<10	N<10	N<10	N<10	CV
Hispanic	76.00	33.33	28.57	75.00	N<10	N<10	N<10	N<10	N<10	N<10	N<10	57.69	cv	cv	cv	cv	N<10	N<10	N<10	N<10	N<10	N<10	N<10	cv
Caucasian	69.95	39.51	31.88	58.26	N<10	N<10	N<10	N<10	N<10	N<10	N<10	54.61	cv	cv	cv	cv	N<10	N<10	N<10	N<10	N<10	N<10	N<10	cv
Economically Disadvantaged	67.54	22.52	20.91	53.62	N<10	N<10	N<10	N<10	N<10	N<10	N<10	46.93	cv	cv	cv	cv	N<10	N<10	N<10	N<10	N<10	N<10	N<10	cv
Non- Economically Disadvantaged	76.05	55.67	42.71	67.97	N<10	N<10	N<10	N<10	N<10	N<10	N<10	63.98	cv	cv	cv	CV	N<10	N<10	N<10	N<10	N<10	N<10	N<10	cv
Students with Disabilities	60.56	13.16	2.78	55.26	N<10	N<10	N<10	N<10	N<10	N<10	N<10	36.28	cv	cv	cv	cv	N<10	N<10	N<10	N<10	N<10	N<10	N<10	cv
Students vithout Disabilities	73.47	43.53	37.06	61.40	N<10	N<10	N<10	N<10	N<10	N<10	N<10	58.51	cv	cv	cv	CV	N<10	N<10	N<10	N<10	N<10	N<10	N<10	cv
Current English Learners (EL)	72.00	N<10	N<10	N<10	N<10	N<10	N<10	N<10	N<10	N<10	N<10	51.14	cv	cv	cv	cv	N<10	N<10	N<10	N<10	N<10	N<10	N<10	CV
Non-English earners includes Former EL Monitored 1-4 rears)	71.46	39.30	31.16	60.94	N<10	N<10	N<10	N<10	N<10	N<10	N<10	55.07	cv	cv	cv	cv	N<10	N<10	N<10	N<10	N<10	N<10	N<10	cv
Former English Learner Monitored 1-4 rears)	N<10	N<10	N<10	N<10	N<10	N<10	N<10	N<10	N<10	N<10	N<10	N<10	cv	cv	cv	cv	N<10	N<10	N<10	N<10	N<10	N<10	N<10	cv
Homeless	47.06	N<10	N<10	N<10	N<10	N<10	N<10	N<10	N<10	N<10	N<10	34.00	cv	cv	cv	CV	N<10	N<10	N<10	N<10	N<10	N<10	N<10	cv
Children in Foster Care	N<10	N<10	N<10	N<10	N<10	N<10	N<10	N<10	N<10	N<10	N<10	N<10	cv	cv	cv	cv	N<10	N<10	N<10	N<10	N<10	N<10	N<10	cv
Children with Parent that is Military Connected	N<10	N<10	N<10	N<10	N<10	N<10	N<10	N<10	N<10	N<10	N<10	N<10	cv	cv	cv	cv	N<10	N<10	N<10	N<10	N<10	N<10	N<10	cv
Gifted and Talented	85.29	100.00	88.24	N<10	N<10	N<10	N<10	N<10	N<10	N<10	N<10	89.17	cv	cv	cv	cv	N<10	N<10	N<10	N<10	N<10	N<10	N<10	cv
emale Students	72.06	31.48	33.96	60.27	N<10	N<10	N<10	N<10	N<10	N<10	N<10	54.38	cv	cv	cv	cv	N<10	N<10	N<10	N<10	N<10	N<10	N<10	cv
Male Students	70.89	45.00	28.00	60.83	N<10	N<10	N<10	N<10	N<10	N<10	N<10	55.46	cv	cv	cv	cv	N<10	N<10	N<10	N<10	N<10	N<10	N<10	cv
/ligrant	N<10	N<10	N<10	N<10	N<10	N<10	N<10	N<10	N<10	N<10	N<10	N<10	cv	cv	CV	cv	N<10	N<10	N<10	N<10	N<10	N<10	N<10	cv

Parkview Elementary School - 1705030

Van Buren School District - 1705000

**MODULE: Graduation Rates** 

SEATHER COMPARE INTO NO

		2017-2018			2018-2019			2019-2020	
	School	District	State	School	District	State	School	District	State
Four-Year Graduation Rate									
Four-Year Graduation Rate All Students		87.3 %	89.2 %		89.1 %	87.6 %		90.2 %	88.8 %
Four-Year Graduation Rate African-American		>95%	85.6 %		91.7 %	83.4 %		90.0 %	84.5 %
Four-Year Graduation Rate Asian		>95%	94.7 %		>95%	93.9 %		>95%	93.6 %
Four-Year Graduation Rate Caucasian		86.4 %	91.2 %		87.3 %	89.6 %		88.6 %	90.9 %
Four-Year Graduation Rate Hawaiian/Pacific Islander		N<10	72.6 %		N<10	76.1 %		N<10	70.5 %
Four-Year Graduation Rate Hispanic		85.1 %	85.8 %		>95%	84.7 %		90.9 %	86.8 %
Four-Year Graduation Rate Native American		N<10	84.0 %		N<10	78.6 %		N<10	88.7 %
Four-Year Graduation Rate Two or More Races		>95%	89.9 %		88.5 %	87.1 %		>95%	85.8 %
Four-Year Graduation Rate Economically Disadvantaged		85.0 %	86.8 %		86.2 %	84.8 %		86.7 %	86.3 %
Four-Year Graduation Rate Non-Economically Disadvantaged	N/A	N/A	N/A	N/A	N/A	N/A	N/A	N/A	N/A
Four-Year Graduation Rate Students with Disabilities		80.4 %	84.6 %		85.4 %	82.6 %		70.9 %	84.1 %
Four-Year Graduation Rate Students without Disabilities	N/A	N/A	N/A	N/A	N/A	N/A	N/A	N/A	N/A
Four-Year Graduation Rate Current English Learners (EL)		84.6 %	82.7 %		94.3 %	82.8 %		>95%	84.5 %
Four-Year Graduation Rate Non-English Learners (includes Former EL Monitored 1-4 years)	N/A	N/A	N/A	N/A	N/A	N/A	N/A	N/A	N/A
Four-Year Graduation Rate Homeless		N<10	81.3 %		N<10	75.6 %		N<10	77.6 %
Four-Year Graduation Rate Children in Foster Care		N<10	73.5 %		N<10	68.0 %		N<10	64.6 %
Four-Year Graduation Rate Children with Parent that is Military Connected		N<10	94.3 %		N<10	95.3 %		N<10	94.9 %
Four-Year Graduation Rate Gifted and Talented		N<10	97.8 %		N<10	97.3 %		N<10	97.9 %
Four-Year Graduation Rate Female Students		89.8 %	92.0 %		91.0 %	90.0 %		91.1 %	91.3 %
Four-Year Graduation Rate Male Students		84.8 %	86.6 %		87.3 %	85.2 %		89.1 %	86.4 %
Four-Year Graduation Rate Migrant		85.7 %	82.8 %		>95%	82.6 %		90.0 %	81.1 %
		2017-2018			2018-2019			2019-2020	
	School	District	State	School	District	State	School	District	State
Five-Year Graduation Rate									
Five-Year Graduation Rate All Students		92.1 %	90.7 %		88.5 %	90.2 %		89.8 %	89.0 %
Five-Year Graduation Rate African-American		>95%	87.7 %		>95%	86.8 %		91.7 %	85.1 %
Five-Year Graduation Rate Asian		>95%	94.8 %		>95%	96.3 %		>95%	95.5 %
Five-Year Graduation Rate Caucasian		91.9 %	92.1 %		87.1 %	91.8 %		87.7 %	90.8 %



Five-Year Graduation Rate Hawaiian/Pacific Islander		N<10	76.4 %		N<10	77.1 %		N<10	79.2 %
Five-Year Graduation Rate Hispanic		91.2 %	89.2 %		89.2 %	87.5 %		>95%	86.8 %
Five-Year Graduation Rate Native American		N<10	91.6 %		N<10	85.7 %		N<10	82.7 %
Five-Year Graduation Rate Two or More Races		86.7 %	88.1 %		>95%	90.5 %		92.3 %	88.2 %
Five-Year Graduation Rate Economically Disadvantaged		89.0 %	88.0 %		87.4 %	87.9 %		87.2 %	86.4 %
Five-Year Graduation Rate Non-Economically Disadvantaged	N/A	N/A	N/A	N/A	N/A	N/A	N/A	N/A	N/A
Five-Year Graduation Rate Students with Disabilities		89.8 %	87.7 %		83.9 %	86.7 %		90.0 %	85.2 %
Five-Year Graduation Rate Students without Disabilities	N/A	N/A	N/A	N/A	N/A	N/A	N/A	N/A	N/A
Five-Year Graduation Rate Current English Learners (EL)		>95%	86.3 %		92.1 %	85.3 %		94.3 %	85.2 %
Five-Year Graduation Rate Non-English Learners (includes Former EL Monitored 1-4 years)	N/A	N/A	N/A	N/A	N/A	N/A	N/A	N/A	N/A
Five-Year Graduation Rate Homeless		N<10	88.5 %		N<10	82.7 %		N<10	77.9 %
Five-Year Graduation Rate Children in Foster Care		N<10	87.5 %		N<10	77.3 %		N<10	68.5 %
Five-Year Graduation Rate Children with Parent that is Military Connected		N<10	100.0 %		N<10	94.7 %		N<10	96.2 %
Five-Year Graduation Rate Gifted and Talented		N<10	100.0 %		N<10	97.8 %		N<10	97.6 %
Five-Year Graduation Rate Female Students		92.0 %	92.7 %		90.0 %	92.7 %		92.4 %	91.2 %
Fire Very Order Con Both Male Obstants									
Five-Year Graduation Rate Male Students		92.3 %	88.8 %		86.9 %	87.8 %		87.4 %	86.9 %



Van Buren School District - 1705000

MODULE: College Readiness

					2018-2019		2019-2020		
	School	District	State	School	District	State	School	District	State
American College Test (ACT)									
Participation in Grade 11 Statewide ACT Administration		416	31,425		424	31,568		359	28,61
District Provided Remediation for Students Taking ACT								Y	237
Number of Students Taking ACT in Grades 9-		562	40,561		560	39,377		451	34,97
Number of Graduates that have taken ACT in High School		388	29,421		390	29,631		396	29,97
ACT Reading Average		20.54	20.32		20.26	20.18		20.52	20.0
ACT English Average		19.28	19.44		19.79	19.28		19.45	18.96
ACT Math Average		19.39	19.12		19.66	18.91		19.34	18.50
ACT Science Average		19.86	19.95		20.13	19.74		20.16	19.5
ACT Composite Average		19.94	19.86		20.11	19.68		20.02	19.4
The School Performance website at the following link ha (https://dese.ade.arkansas.gov/Offices/public-school-ad				://dese.ade.arkans	sas.gov/Offices/pub	olic-school-accoun	tability/school-perf	ormance/report-car	d
SAT® by College Board									
Number of Students Taking SAT College Admission Test		2	1,388		8	1,351		4	916
SAT Critical Reading Mean		610	589		545	591		615	592
SAT Math Mean		530	569		555	569		608	573
SAT Writing Mean									
Advanced Placement Courses (AP)									
Number of Students Taking Advanced Placement (AP) Courses		361	29,031		375	28,163		378	28,69
Number of AP Exams Taken		538	45,874		593	46,500		503	37,11
Number of AP Exams Scored 3, 4, or 5		199	15,869		255	16,863		245	16,88
International Baccalaureate Courses									
Number of Students Taking International Baccalaureate Courses			460			367			404
College Going Rates									
All Students		48.9 %	49.1 %		45.3 %	48.8 %		45.5 %	44.3 9
African-American		35.7 %	45.0 %		45.5 %	43.8 %		22.2 %	38.9
Hispanic		46.9 %	38.9 %		46.1 %	39.8 %		58.6 %	35.7
Caucasian		50.2 %	52.4 %		44.0 %	52.3 %		42.2 %	48.0
Economically Disadvantaged		36.4 %	41.3 %		37.7 %	41.2 %		36.9 %	36.9
Students with Disabilities		0.0 %	15.1 %		9.1 %	18.3 %		13.3 %	20.2
Current English Learners (EL)		37.5 %	24.0 %		31.0 %	25.9 %		18.8 %	22.6
Homeless		40.0 %	33.7 %		25.0 %	32.7 %		0.0 %	26.5
Children in Foster Care		0.0 %	40.9 %		100.0 %	40.5 %		0.0 %	29.8
Children with Parent that is Military Connected		0.0 %	58.9 %		0.0 %	54.1 %		0.0 %	51.9
Gifted and Talented		86.1 %	69.8 %		62.9 %	71.8 %		91.7 %	67.1

College Credit Accumulation Rates						
All Students	 64.8 %	54.1 %	 59.4 %	56.1 %	 63.0 %	53.9 %
African-American	 40.0 %	37.9 %	 20.0 %	39.4 %	 60.0 %	37.8 %
Hispanic	 61.1 %	49.7 %	 54.8 %	47.5 %	 55.6 %	48.1 %
Caucasian	 63.6 %	58.9 %	 61.4 %	61.4 %	 67.2 %	58.7 %
Economically Disadvantaged	 50.0 %	42.9 %	 53.4 %	44.9 %	 49.3 %	43.8 %
Students with Disabilities	 0.0 %	30.2 %	 40.0 %	23.5 %	 0.0 %	31.9 %
Current English Learners (EL)	 55.6 %	32.5 %	 55.6 %	38.1 %	 14.3 %	33.3 %
Homeless	 23.1 %	35.0 %	 28.6 %	35.5 %	 22.2 %	33.7 %
Children in Foster Care	 0.0 %	51.6 %	 0.0 %	42.0 %	 100.0 %	41.4 %
Children with Parent that is Military Connected	 100.0 %	60.8 %	 0.0 %	60.8 %	 0.0 %	53.5 %
Gifted and Talented	 72.7 %	76.5 %	 86.1 %	71.2 %	 65.7 %	73.2 %

<sup>\*</sup> The College Credit Accumulation Rate definition from the U.S. Department of Education gives high school graduates two years at an institution of higher education to complete at least one year's worth of college credit that is applicable to a degree. Students graduating in the last school year listed have not yet had two years to complete a year of college credit. Only a basic level of suppression had been applied to CGR adatasets.



Van Buren School District - 1705000

**MODULE: School Performance** 

					2018-2019			2019-2020	
	School	District	State	School	District	State	School	District	State
School Performance Rating	С	N/A	N/A	С	N/A	N/A	cv	N/A	N/A
Overall ESSA Index Score	67.64	N/A	N/A	68.54	N/A	N/A	cv	N/A	N/A
The following link h https://dese.ade.ark (https://dese.ade.ar card)	kansas.gov/Offi	ces/public-schoo	l-accountability/						
Count of Schools with Rating = A		3	152		3	169		CV	CV
Count of Schools with Rating = B		2	313		3	311		cv	cv
Count of Schools with Rating = C		6	380		5	358		CV	cv
Count of Schools with Rating = D		0	145		0	150		CV	cv
Count of Schools with Rating = F		0	44		0	38		CV	cv
CV is shown inst have a statewide 2019-2020 due to	summative a	ssessment in							
District Provide	s Textbooks	s or Digital Re	esources for	all Pupils					
District Provides Textbooks or Digital Resources for all Pupils		Y	100 %		Y	100 %		Υ	100 %
Annual Accredi	tation Status	s							
Accredited	Υ	12	1,046	Υ	11	1,053	Y	11	1,045
Accredited Cited	N	0	5	N	0	0	N	0	1
Accredited Probationary	N	0	1	N	0	1	N	0	0
Attendance Ra	te								
Attendance Rate All Students	94.4 %	93.36 %	93.92 %	94.35 %	95.1 %	94.11 %	94.93 %	94.65 %	94.03
Attendance	95.6 %	93.68 %	93.83 %	92.48 %	94.7 %	93.87 %	96.1 %	94.23 %	93.57

Rate African American

Attendance Rate Hispanic	96.42 %	94.48 %	93.95 %	95.79 %	95.92 %	94.25 %	95.84 %	95.25 %	94.33 %
Attendance Rate Caucasian	93.58 %	92.96 %	93.53 %	94.01 %	94.68 %	93.68 %	94.66 %	94.38 %	93.76 %
Attendance Rate Economically Disadvantaged	94.64 %	92.75 %	93.65 %	93.84 %	94.85 %	93.83 %	94.47 %	94.09 %	93.73 %
Attendance Rate Non- Economically Disadvantaged	93.88 %	93.49 %	93.63 %	95.45 %	95.68 %	93.67 %	95.72 %	95.66 %	93.72 %
Attendance Rate Students with Disabilities	93.85 %	94.14 %	93.8 %	93.73 %	94.96 %	93.91 %	94.15 %	94.46 %	93.8 %
Attendance Rate Students without Disabilities	94.54 %	93.29 %	93.93 %	94.51 %	95.17 %	94.16 %	95.16 %	94.73 %	94.06 %
Attendance Rate English Learners (EL)	N<10	94.69 %	94.79 %	95.44 %	96.12 %	94.72 %	95.16 %	95.5 %	94.42 %
Attendance Rate Non-EL (includes Former EL Monitored 1-4 years)	N<10	94.71 %	94.96 %	95.55 %	96.29 %	95.05 %	95.26 %	95.76 %	94.84 %
Attendance Rate Former EL (Monitored 1-4 years)		95.15 %	95.64 %	N<10	96.98 %	95.75 %	96.18 %	96.54 %	95.78 %
Attendance Rate Homeless	N<10	83.36 %	90.32 %	N<10	88.16 %	90.33 %	92.17 %	83.44 %	89.74 %
Attendance Rate Children in Foster Care	N<10	95.9 %	92.95 %	N<10	94.96 %	92.7 %	97.68 %	94.39 %	92.7 %
Attendance Rate Children with Parent on Active Military Duty	N<10	94.76 %	94.51 %	N<10	95.47 %	94.92 %	98.99 %	96.39 %	95.18 %
Attendance Rate Gifted and Talented	97.4 %	94.81 %	95.79 %	96.5 %	95.95 %	95.95 %	96.97 %	96.64 %	95.94 %
Attendance Rate Female Students	94.28 %	92.84 %	93.83 %	94.23 %	95.1 %	94.06 %	94.83 %	94.79 %	93.99 %
Attendance Rate Male Students	94.53 %	93.76 %	93.96 %	94.48 %	95.06 %	94.15 %	95.05 %	94.47 %	94.05 %
Attendance Rate Migrant		93.87 %	92.07 %	N<10	95.33 %	91.92 %	96.08 %	94.49 %	91.49 %



Dropout Rate		2.20 %	2.36 %		2.10 %	2.00 %		1.18 %	1.31 %
College Remed	liation Rate								
College Remediation Rate		64.4 %	62.8 %		57.7 %	64.9 %		59.1 %	67.1 %
Enrollment									
October 1 Enrollment	431	5,798	479,258	435	5,732	478,318	414	5,637	479,432



Van Buren School District - 1705000

**MODULE: School Environment** 

PHo	MY SCHOOL INFO
	SEARCH • COMPARE • INFORM

					2018-2019			2019-2020	
	School	District	State	School	District	State	School	District	State
Discipline Policies Distributed to Parents	Y	100 %	100 %	Y	100 %	100 %	Υ	100 %	100 %
Discipline Training Provided to Staff	Y	100 %	100 %	Y	100 %	100 %	Υ	100 %	100 %
Parental Involvement Plan Adopted	Υ	100 %	100 %	Y	100 %	100 %	Y	100 %	100 %
District Alternative Learning Environment Compliance		Y	100 %		Y	100 %		Y	100 %
Expulsions		6	979		15	926		1	617
Weapons Incidents		13	840		20	787		7	660
Staff Assaults			852		2	744		1	687
Student Assaults		1	3,339		8	2,761		21	3,112
Referrals to Law Enforcement			66		0	95		0	55
School- related Arrests			10		0	30		0	9

## Civil Rights Data Collection (CRDC) 2016-2017

	Chronic Absences	In-School Suspensions	Out-of- School Suspensions	Expulsions	Incidents of Violence	Referrals to Law Enforcement	School- Related Arrests
All Students	RV	41	13	RV	11	RV	RV
African-American	RV	RV	RV	RV		RV	RV
Hispanic	RV	RV	RV	RV		RV	RV
Caucasian	RV	27	11	RV		RV	RV
Economically Disadvantaged							
Students with Disabilities	RV	11	RV	RV		RV	RV
English Learner	RV	RV	RV	RV		RV	RV
Male	RV	29	12	RV		RV	RV
Female	RV	12	RV	RV		RV	RV



Civil Rights Data Co	ollection (CRDC) 2	016-2017				
	Pre-K Enrollment	Percentage in Pre-K	AP Enrollment	IB Enrollment	Concurrent Enrollment	Percentage in AP/IB/Concurrent
All Students	RV	0.00 %	RV	RV	RV	0.00 %
African-American	RV	0.00 %	RV	RV	RV	0.00 %
Hispanic	RV	0.00 %	RV	RV	RV	0.00 %
Caucasian	RV	0.00 %	RV	RV	RV	0.00 %
Economically Disadvantaged						
Students with Disabilities	RV	0.00 %	RV	RV	RV	0.00 %
English Learner	RV	0.00 %	RV	RV	RV	0.00 %
Male	RV	0.00 %	RV	RV	RV	0.00 %
Female	RV	0.00 %	RV	RV	RV	0.00 %

Link for Civil Rights Data Collection: https://ocrdata.ed.gov/ (https://ocrdata.ed.gov/)

The CRDC is required by the Office for Civil Rights. CRDC collects data on key education and civil rights issues in the nation's public schools. It collects a variety of information on enrollment, programs, and services, most of which is disaggregated into the subgroups of race/ethnicity, sex, limited English proficiency, and disability. The latest CRDS data is from year 2016-2017.



Van Buren School District - 1705000

MODULE: Retention

					2018-2019			2019-2020	
	School	District	State	School	District	State	School	District	State
Number of Students Retained at Grade 1	1	2	1,085	0	1	948	0	0	597
Percent of Students Retained at Grade 1	1.52 %	0.46 %	2.95 %	0.00 %	0.25 %	2.58 %	0.00 %	0.00 %	1.63 %
Number of Students Retained at Grade 2	0	1	369	0	0	338	0	0	239
Percent of Students Retained at Grade 2	0.00 %	0.21 %	1.00 %	0.00 %	0.00 %	0.94 %	0.00 %	0.00 %	0.66 %
Number of Students Retained at Grade 3	0	0	158	0	0	133	0	0	88
Percent of Students Retained at Grade 3	0.00 %	0.00 %	0.42 %	0.00 %	0.00 %	0.36 %	0.00 %	0.00 %	0.24 %
Number of Students Retained at Grade 4	0	0	86	0	0	59	0	0	35
Percent of Students Retained at Grade 4	0.00 %	0.00 %	0.22 %	0.00 %	0.00 %	0.16 %	0.00 %	0.00 %	0.10 %

Number of	0	0	74	0	0	53	0	0	34
Students Retained at Grade 5									
Percent of Students Retained at Grade 5	0.00 %	0.00 %	0.19 %	0.00 %	0.00 %	0.14 %	0.00 %	0.00 %	0.09 %
Number of Students Retained at Grade 6	0	1	139	0	1	129	0	0	59
Percent of Students Retained at Grade 6	0.00 %	0.23 %	0.38 %	0.00 %	0.22 %	0.33 %	0.00 %	0.00 %	0.15 %
Number of Students Retained at Grade 7	0	0	209	0	0	208	0	0	87
Percent of Students Retained at Grade 7	0.00 %	0.00 %	0.57 %	0.00 %	0.00 %	0.57 %	0.00 %	0.00 %	0.22 %
Number of Students Retained at Grade 8	0	0	222	0	0	169	0	0	110
Percent of Students Retained at Grade 8	0.00 %	0.00 %	0.61 %	0.00 %	0.00 %	0.46 %	0.00 %	0.00 %	0.30 %



Van Buren School District - 1705000

**MODULE: Teacher Quality** 

Parkview Elementary School - 1705030

		2017-2018			2018-2019			2019-2020	
	School	District	State	School	District	State	School	District	State
Percentage of Teachers Certified (Licensed)	100.0 %	92.0 %	96.8 %	100.0 %	92.1 %	95.9 %	96.7 %	91.5 %	93.1 %
Percentage of Teachers having Bachelor's Degree as Highest Degree Awarded	83.0 %	74.0 %	53.0 %	92.0 %	74.0 %	52.0 %	88.0 %	73.0 %	51.0 %
Percentage of Teachers having Master's Degree as Highest Degree Awarded	13.0 %	25.0 %	42.0 %	8.0 %	25.0 %	43.0 %	12.0 %	26.0 %	44.0 %
Percentage of Teachers with Advanced Degree	0.0 %	1.0 %	1.0 %	0.0 %	1.0 %	1.0 %	0.0 %	1.0 %	1.0 %
	School	District	State	School	District	State	School	District	State
All Economic Levels (All Quartiles All Schoo	ls)								
Number of Teachers (Certified Teachers)	24	511	41,834	28	488	42,200	30	400	43,02
Number of Teachers Required to Receive a Summative Evaluation this year under Feacher Excellence and Support System	8	134	8,035			6,952	18	134	5,362
Number of Teachers Effective or Above under Feacher Excellence and Support System	8	134	7,845			6,731	18	134	5,156
Number Certified by National Board for Professional Teaching Standards	4	31	2,287	4	44	2,377	6	37	2,179
Number of Teachers Teaching with Provisional License							0	3	532
Percentage of Teachers Teaching with Provisional License							0.0 %	0.8 %	1.2 %
Number of Teachers Teaching with Emergency Teaching Permit							0	0	740
Percentage of Teachers Teaching with Emergency Teaching Permit							0.0 %	0.0 %	1.7 %
Number of Teachers Teaching with Emergency or Provisional Credentials							0	3	1,272
Percentage of Teachers Teaching with Emergency or Provisional Credentials							0.0 %	0.8 %	1.7 %
Number of Teachers Teaching with Licensure Exceptions (AWL, CWL or SOI) *							0	29	1,482
Percentage of Teachers Teaching with Licensure Exceptions (AWL, CWL or SOI)							0.0 %	7.3 %	3.4 %
Number of Teachers Teaching Out-of-field on Additional Licensure Plan (ALP)							0	21	2,063
Percentage of Teachers Teaching Out-of-field on Additional Licensure Plan (ALP)							0.0 %	5.3 %	4.8 %
Number of Inexperienced Teachers	7	192	7,134	5	61	7,348	11	99	13,90
Percentage of Teachers who are nexperienced	29.2 %	37.6 %	17.1 %	17.9 %	12.5 %	17.4 %	36.7 %	24.8 %	32.3 %
Number of Teachers, Principals, and Assistant Principals	26	534	43,663	30	510	1,862	32	423	45,45
Number of Inexperienced Teachers, Principals, and Assistant Principals		192					11	101	14,02



Percentage of Teachers, Principals, and Assistant Principals who are Inexperienced		36.0 %					34.4 %	23.9 %	30.9 %
*AWL - Act 1240 Waive Licensure, CWL - Charte	r School Waive	e Licensure, SOI	- Schools of Inn	ovation					
	School	District	State	School	District	State	School	District	State
High Poverty (Highest Quartile of Schools F	ree and Redu	uced Lunch Pe	rcentage)						
Number of Teachers (Certified Teachers)		21	9,078			6,990			9,862
Number of Teachers Required to Receive a Summative Evaluation this year under Teacher Excellence and Support System			1,324			875			879
Number of Teachers Effective or Above under Feacher Excellence and Support System			1,262			819			825
Number Certified by National Board for Professional Teaching Standards			339			251			373
Number of Teachers Teaching with Provisional License									181
Percentage of Teachers Teaching with Provisional License									1.8 %
Number of Teachers Teaching with Emergency Teaching Permit									259
Percentage of Teachers Teaching with Emergency Teaching Permit									2.6 %
Number of Teachers Teaching with Emergency or Provisional Credentials									440
Percentage of Teachers Teaching with Emergency or Provisional Credentials									4.5 %
Number of Teachers Teaching with Licensure Exceptions (AWL, CWL or SOI) *									675
Percentage of Teachers Teaching with Licensure Exceptions (AWL, CWL or SOI)									6.8 %
Number of Teachers Teaching Out-of-field on Additional Licensure Plan (ALP)									499
Percentage of Teachers Teaching Out-of-field on Additional Licensure Plan (ALP)									5.1 %
Number of Inexperienced Teachers		1	1,747			1,367			3,861
Percentage of Teachers who are nexperienced		4.8 %	19.2 %			19.6 %			39.2 %
Number of Teachers, Principals, and Assistant Principals		23	9,504			302			10,436
Number of Inexperienced Teachers, Principals, and Assistant Principals									3,892
Percentage of Teachers, Principals, and Assistant Principals who are Inexperienced									37.3 %
AWL - Act 1240 Waive Licensure, CWL - Charte	r School Waive	e Licensure, SOI	- Schools of Inn	ovation					
	School	District	State	School	District	State	School	District	State
ow Poverty (Lowest Quartile of Schools Fr	ee and Redu	ced Lunch Perd	centage)						
Number of Teachers (Certified Teachers)		64	12,453		73	14,212			12,546
Number of Teachers Required to Receive a Summative Evaluation this year under Feacher Excellence and Support System		7	2,507			2,466			1,583

Number of Teachers Effective or Above under Teacher Excellence and Support System	 7	2,464	 	2,407	 	1,514
Number Certified by National Board for Professional Teaching Standards	 10	877	 13	1,085	 	831
Number of Teachers Teaching with Provisional License	 		 		 	109
Percentage of Teachers Teaching with Provisional License	 		 		 	0.9 %
Number of Teachers Teaching with Emergency Teaching Permit	 		 		 	94
Percentage of Teachers Teaching with Emergency Teaching Permit	 		 		 	0.7 %
Number of Teachers Teaching with Emergency or Provisional Credentials	 		 		 	203
Percentage of Teachers Teaching with Emergency or Provisional Credentials	 		 		 	1.6 %
Number of Teachers Teaching with Licensure Exceptions (AWL, CWL or SOI) *	 		 		 	301
Percentage of Teachers Teaching with Licensure Exceptions (AWL, CWL or SOI)	 		 		 	2.4 %
Number of Teachers Teaching Out-of-field on Additional Licensure Plan (ALP)	 		 		 	493
Percentage of Teachers Teaching Out-of-field on Additional Licensure Plan (ALP)	 		 		 	3.9 %
Number of Inexperienced Teachers	 2	1,926	 11	2,422	 	3,570
Percentage of Teachers who are Inexperienced	 3.1 %	15.5 %	 15.1 %	17.0 %	 	28.5 %
Number of Teachers, Principals, and Assistant Principals	 67	12,978	 77	643	 	13,210
Number of Inexperienced Teachers, Principals, and Assistant Principals	 		 		 	3,597
Percentage of Teachers, Principals, and Assistant Principals who are Inexperienced	 		 		 	27.2 %

\*AWL - Act 1240 Waive Licensure, CWL - Charter School Waive Licensure, SOI - Schools of Innovation

	2017-20		2018-20		2019-2020 District		
	Distri	ct	Distri	ct			
School Board Training							
	School Board Member	Hours of Training	School Board Member	Hours of Training	School Board Member	Hours of Training	
	Kevin Bell	11.00	Kevin Bell	10.50	Kevin Bell	21.00	
	Theresa Bell	20.75	Theresa Bell	17.75	Theresa Bell	28.75	
	Bob Freeman	0.00	Bob Freeman	34.50	Bob Freeman	45.00	
	Lance Lanier	10.00	Lance Lanier	33.75	Lance Lanier	43.75	
	Christy Mayo	22.00	Christy Mayo	23.25	Christy Mayo	34.25	
	Candice Settle-Beshears	8.00	Candice Settle-Beshears	16.50	Candice Settle-Beshears	33.00	
	Carman Young	21.25	Carman Young	23.25	Carman Young	34.25	



Van Buren School District - 1705000

**MODULE: School Expenditures** 

		2017-2018			2018-2019			2019-2020	
	School	District	State	School	District	State	School	District	State
State and Local Expend	ditures								
State and Local Personnel Expenditures	\$2,388,277	\$35,743,511	\$2,960,908,776	\$2,442,107	\$35,428,484	\$3,000,419,199	\$2,488,042	\$36,345,034	\$3,057,685,30
State and Local Non- Personnel Expenditures	\$447,164	\$8,979,691	\$990,242,548	\$483,866	\$9,510,709	\$1,026,560,444	\$483,313	\$8,560,020	\$973,723,400
State and Local Grand Total Expenditures	\$2,835,441	\$44,723,203	\$3,951,151,324	\$2,925,973	\$44,939,193	\$4,026,979,643	\$2,971,356	\$44,905,054	\$4,031,408,70
State and Local Personnel Per-pupil Expenditures	\$5,529	\$6,202	\$6,231	\$5,579	\$6,201	\$6,316	\$5,924	\$6,456	\$6,419
State and Local Non- Personnel Per-pupil Expenditures	\$1,035	\$1,558	\$2,084	\$1,105	\$1,665	\$2,161	\$1,151	\$1,521	\$2,044
State and Local Perpupil Expenditures	\$6,565	\$7,760	\$8,315	\$6,684	\$7,866	\$8,477	\$7,075	\$7,977	\$8,463
	School	District	State	School	District	State	School	District	State
Federal Expenditures									
Federal Personnel Expenditures	\$314,344	\$5,051,767	\$608,514,045	\$300,769	\$5,240,337	\$622,312,827	\$297,664	\$5,470,751	\$630,872,733
Federal Non-Personnel Expenditures	\$104,714	\$1,960,500	\$151,320,564	\$106,090	\$1,880,982	\$157,024,285	\$150,394	\$2,068,816	\$152,961,414
Federal Grand Total Expenditures	\$419,058	\$7,012,267	\$759,834,609	\$406,859	\$7,121,319	\$779,337,112	\$448,058	\$7,539,567	\$783,834,148
Federal Personnel Perpupil Expenditures	\$728	\$877	\$1,281	\$687	\$917	\$1,310	\$709	\$972	\$1,324
Federal Non-Personnel Per-pupil Expenditures	\$242	\$340	\$318	\$242	\$329	\$331	\$358	\$368	\$321
Federal Per-pupil Expenditures	\$970	\$1,217	\$1,599	\$929	\$1,246	\$1,641	\$1,067	\$1,339	\$1,646
	School	District	State	School	District	State	School	District	State
Total Expenditures									
Total Personnel Expenditures	\$2,702,621	\$40,795,278	\$3,569,422,821	\$2,742,876	\$40,668,821	\$3,622,732,026	\$2,785,707	\$41,815,785	\$3,688,558,03
Total Non-Personnel Expenditures	\$551,878	\$10,940,192	\$1,141,563,112	\$589,956	\$11,391,691	\$1,183,584,728	\$633,707	\$10,628,836	\$1,126,684,81



Total Grand Total Expenditures	\$3,254,499	\$51,735,470	\$4,710,985,933	\$3,332,832	\$52,060,512	\$4,806,316,754	\$3,419,414	\$52,444,621	\$4,815,242,851
Total Personnel Perpupil Expenditures	\$6,257	\$7,078	\$7,511	\$6,266	\$7,118	\$7,626	\$6,633	\$7,428	\$7,744
Total Non-Personnel Per-pupil Expenditures	\$1,278	\$1,898	\$2,402	\$1,348	\$1,994	\$2,491	\$1,509	\$1,888	\$2,365
Total Per-pupil Expenditures	\$7,535	\$8,977	\$9,914	\$7,613	\$9,112	\$10,117	\$8,142	\$9,316	\$10,109

<sup>\*</sup> Personnel Expenditures Salaries and Employee Benefits (Object Series 100 and 200)

<sup>\*\*</sup> Non-Personnel Expenditures = Personnel Expenditures subtracted from Total Expenditures.

trom Total Expend	altures.								
		2017-20	18		2018-201	9		2019-202	20
	School	District	State	School	District	State	School	District	State
Mills Voted		42.6	38.4		42.6	38.5		42.6	38.8
Average Teacher Salary		\$50,318	\$49,840		\$51,731	\$50,295		\$53,048	\$51,336
Extracurricular Expenditures		\$4,585,507	\$187,202,332		\$4,608,569	\$188,643,761		\$3,991,558	\$201,696,124
Capital Expenditures		\$4,191,955	\$573,071,733		\$11,580,875	\$728,022,446		\$8,533,115	\$728,645,955
Debt Service Expenditures		\$5,089,631	\$294,033,249		\$5,082,321	\$317,051,272		\$4,661,161	\$312,921,645
Free and Redu	ced Meal	s							
Percent of Students Eligible for Free and Reduced Meals	54.8 %	61.2 %	60.2 %	55.6 %	59.4 %	59.6 %	51.5 %	59.6 %	60.2 %
State Free and Reduced- Price Meal Rate††			60.6 %			59.7 %			61.0 %
National Free and Reduced- Price Meal Rate†			57.9 %			56.9 %			57.5 %

<sup>†</sup> Source: FNS National databank.

<sup>††</sup> State Free and Reduced Meal Rate includes preschool and adult education students.



2019-2020 LEA# 1705030

Parkview Elementary School - 1705030

Van Buren School District - 1705000

**MODULE: Alternatively Tested** 

	2017-2018			2018-2019			2019-2020			
	ELA	Math	Science	ELA	Math	Science	ELA	Math	Science	
Grade 3	RV	RV	RV	RV	RV	RV	CV	cv	CV	
Grade 4	RV	RV	RV	RV	RV	RV	CV	CV	cv	
Grade 5	RV	RV	RV	RV	RV	RV	CV	cv	cv	

Dynamic Learning Maps assessments were not given in school year 2019-2020 due to the COVID-19 outbreak.



Van Buren School District - 1705000

	% Tested	% In Need of Support	% Close	% Ready	% Exceeds
Grade 3 English Language Arts (ELA)					
All		cv	cv	cv	CV
Students with Disabilities	CV	cv	CV	cv	cv
Students without Disabilities	cv	cv	CV	cv	cv
English Learner	cv	cv	CV	cv	cv
Non-English Learner	cv	cv	CV	cv	CV
English Learner Students with Disabilities	cv	cv	CV	cv	cv
English Learner Students without Disabilities	cv	cv	CV	cv	cv
Non-English Learner Students with Disabilities	cv	cv	CV	cv	CV
Non-English Learner Students without Disabilities	cv	cv	CV	cv	cv
Female	cv	cv	CV	cv	cv
Female Students with Disabilities	cv	cv	CV	cv	cv
Female Students without Disabilities	CV	CV	cv	CV	CV
Female English Learner	CV	CV	cv	CV	CV
Female Non-English Learner	CV	CV	cv	CV	CV
Female English Learner without Disabilities	CV	CV	cv	CV	CV
Female Non-English Learner with Disabilities	CV	cv	CV	cv	cv
Female Non-English Learner without Disabilities	CV	CV	cv	CV	CV
Male	CV	CV	cv	CV	CV
Male Students with Disabilities	CV	CV	cv	CV	CV
Male Students without Disabilities	CV	CV	cv	CV	CV
Male English Learner	CV	CV	cv	CV	CV
Male Non-English Learner	CV	CV	cv	CV	CV
Male English Learner with Disabilities	CV	CV	cv	CV	CV
Male English Learner without Disabilities	cv	cv	CV	cv	cv
Male Non-English Learner with Disabilities	cv	cv	CV	cv	cv
Male Non-English Learner without Disabilities	CV	cv	CV	cv	cv
African-American	CV	CV	cv	CV	CV
African-American Students with Disabilities	cv	cv	CV	cv	cv
African-American Students without Disabilities	cv	cv	CV	cv	cv
African-American Non-English Learner	cv	cv	CV	cv	cv
African-American Non-English Learner with Disabilities	cv	cv	CV	cv	CV
African-American Non-English Learner without Disabilities	CV	CV	cv	CV	CV
African-American Female	CV	CV	cv	CV	CV
African-American Female with Disabilities	CV	cv	CV	cv	CV
African-American Female without Disabilities	CV	cv	CV	cv	CV
African-American Female Non-English Learner	CV	CV	CV	CV	CV
African-American Female Non-English Learner with Disabilities	CV	CV	CV	CV	CV

			2019-20	)20	
African-American Female Non-English Learner without Disabilities	cv	cv	cv	cv	cv
African-American Male	CV	cv	cv	cv	CV
African-American Male with Disabilities	cv	cv	CV	CV	cv
African-American Male without Disabilities	CV	CV	cv	cv	CV
African-American Male Non-English Learner	CV	CV	cv	CV	cv
African-American Male Non-English Learner with Disabilities	CV	CV	CV	CV	CV
African-American Male Non-English Learner without Disabilities	CV	CV	cv	CV	cv
Hispanic	CV	CV	CV	CV	CV
Hispanic Students with Disabilities	CV	CV	CV	CV	CV
Hispanic Students without Disabilities	CV	CV	CV	CV	CV
Hispanic English Learner	CV	CV	cv	CV	cv
Hispanic Non-English Learner	CV	CV	cv	CV	cv
Hispanic English Learner with Disabilities	CV	CV	cv	CV	cv
Hispanic English Learner without Disabilities	CV	CV	cv	CV	cv
Hispanic Non-English Learner with Disabilities	cv	cv	cv	cv	cv
Hispanic Non-English Learner without Disabilities	cv	cv	cv	cv	cv
Hispanic Female	cv	cv	cv	cv	cv
Hispanic Female with Disabilities	cv	cv	cv	cv	cv
Hispanic Female without Disabilities	cv	cv	CV	CV	cv
Hispanic Female English Learner	cv	cv	CV	CV	cv
Hispanic Female Non-English Learner	cv	cv	CV	CV	cv
Hispanic Female English Learner without Disabilities	cv	cv	CV	CV	cv
Hispanic Female Non-English Learner with Disabilities	cv	cv	CV	CV	cv
Hispanic Female Non-English Learner without Disabilities	cv	cv	cv	cv	cv
Hispanic Male	CV	CV	cv	cv	CV
Hispanic Male with Disabilities	CV	CV	cv	CV	cv
Hispanic Male without Disabilities	cv	cv	cv	cv	cv
Hispanic Male English Learner	cv	cv	cv	cv	cv
Hispanic Male Non-English Learner	cv	cv	cv	cv	cv
Hispanic Male English Learner with Disabilities	CV	CV	cv	cv	CV
Hispanic Male English Learner without Disabilities	cv	cv	cv	cv	cv
Hispanic Male Non-English Learner with Disabilities	cv	cv	cv	cv	cv
Hispanic Male Non-English Learner without Disabilities	cv	cv	cv	cv	cv
Caucasian	cv	cv	cv	cv	cv
Caucasian Students with Disabilities	cv	cv	CV	CV	cv
Caucasian Students without Disabilities	cv	cv	CV	cv	cv
Caucasian English Learner	cv	cv	CV	cv	cv
Caucasian Non-English Learner	cv	cv	CV	CV	cv
Caucasian English Learner without Disabilities	cv	cv	CV	CV	cv
Caucasian Non-English Learner with Disabilities	cv	cv	CV	CV	cv
Caucasian Non-English Learner without Disabilities	cv	cv	CV	CV	cv
Caucasian Female	cv	CV	CV	CV	CV
Caucasian Female with Disabilities	CV	CV	CV	CV	CV



	2019-2020						
Caucasian Female without Disabilities	CV	cv	cv	CV	cv		
Caucasian Female English Learner	CV	CV	CV	CV	cv		
Caucasian Female Non-English Learner	CV	CV	CV	CV	cv		
Caucasian Female English Learner without Disabilities	CV	CV	CV	CV	cv		
Caucasian Female Non-English Learner with Disabilities	CV	CV	cv	cv	cv		
Caucasian Female Non-English Learner without Disabilities	CV	CV	CV	CV	cv		
Caucasian Male	CV	CV	CV	CV	cv		
Caucasian Male with Disabilities	CV	CV	CV	CV	cv		
Caucasian Male without Disabilities	CV	CV	cv	cv	cv		
Caucasian Male Non-English Learner	CV	cv	cv	cv	cv		
Caucasian Male Non-English Learner with Disabilities	CV	CV	CV	CV	cv		
Caucasian Male Non-English Learner without Disabilities	CV	CV	CV	CV	cv		



Van Buren School District - 1705000

			2019-2020		
	% Tested	% In Need of Support	% Close	% Ready	% Exceeds
Grade 3 Mathematics					
All	cv	cv	CV	cv	cv
Students with Disabilities	cv	cv	cv	CV	cv
Students without Disabilities	CV	CV	CV	CV	CV
English Learner	cv	cv	CV	CV	cv
Non-English Learner	cv	cv	cv	CV	cv
English Learner Students with Disabilities	cv	cv	cv	CV	cv
English Learner Students without Disabilities	cv	cv	cv	CV	cv
Non-English Learner Students with Disabilities	cv	cv	CV	CV	cv
Non-English Learner Students without Disabilities	cv	cv	CV	cv	cv
Female	cv	cv	cv	CV	cv
Female Students with Disabilities	cv	cv	CV	cv	cv
Female Students without Disabilities	cv	cv	CV	CV	cv
Female English Learner	cv	cv	CV	CV	cv
Female Non-English Learner	cv	cv	CV	CV	cv
Female English Learner without Disabilities	cv	cv	CV	CV	cv
Female Non-English Learner with Disabilities	cv	cv	CV	cv	cv
Female Non-English Learner without Disabilities	cv	cv	CV	cv	cv
Male	cv	cv	CV	CV	cv
Male Students with Disabilities	cv	cv	CV	cv	cv
Male Students without Disabilities	cv	cv	CV	CV	cv
Male English Learner	cv	cv	CV	cv	cv
Male Non-English Learner	cv	cv	CV	CV	cv
Male English Learner with Disabilities	cv	cv	CV	CV	cv
Male English Learner without Disabilities	cv	cv	CV	CV	cv
Male Non-English Learner with Disabilities	cv	cv	CV	CV	cv
Male Non-English Learner without Disabilities	cv	cv	CV	cv	cv
African-American	cv	cv	CV	CV	cv
African-American Students with Disabilities	cv	cv	CV	CV	cv
African-American Students without Disabilities	cv	cv	CV	CV	cv
African-American Non-English Learner	cv	cv	CV	CV	cv
African-American Non-English Learner with Disabilities	cv	cv	CV	CV	cv
African-American Non-English Learner without Disabilities	CV	CV	cv	CV	CV
African-American Female	cv	cv	CV	CV	cv
African-American Female with Disabilities	CV	CV	CV	cv	cv
African-American Female without Disabilities	CV	CV	CV	cv	cv
African-American Female Non-English Learner	cv	cv	CV	CV	cv
African-American Female Non-English Learner with Disabilities	cv	cv	cv	cv	CV

			2019-20	20	
African-American Female Non-English Learner without Disabilities	cv	CV	CV	CV	cv
African-American Male	CV	CV	CV	CV	CV
African-American Male with Disabilities	CV	CV	cv	cv	cv
African-American Male without Disabilities	CV	CV	CV	CV	CV
African-American Male Non-English Learner	CV	CV	cv	cv	cv
African-American Male Non-English Learner with Disabilities	CV	CV	cv	cv	cv
African-American Male Non-English Learner without Disabilities	CV	CV	CV	cv	cv
Hispanic	CV	CV	cv	cv	cv
Hispanic Students with Disabilities	CV	CV	cv	cv	cv
Hispanic Students without Disabilities	CV	CV	cv	cv	cv
Hispanic English Learner	CV	CV	CV	CV	cv
Hispanic Non-English Learner	CV	CV	CV	CV	CV
Hispanic English Learner with Disabilities	cv	cv	cv	cv	CV
Hispanic English Learner without Disabilities	CV	CV	CV	CV	CV
Hispanic Non-English Learner with Disabilities	cv	cv	cv	cv	cv
Hispanic Non-English Learner without Disabilities	cv	cv	cv	cv	CV
Hispanic Female	cv	cv	cv	cv	CV
Hispanic Female with Disabilities	cv	cv	cv	cv	CV
Hispanic Female without Disabilities	cv	cv	cv	cv	cv
Hispanic Female English Learner	cv	cv	CV	CV	CV
Hispanic Female Non-English Learner	cv	cv	CV	CV	CV
Hispanic Female English Learner without Disabilities	CV	cv	CV	CV	CV
Hispanic Female Non-English Learner with Disabilities	cv	cv	cv	cv	cv
Hispanic Female Non-English Learner without Disabilities	cv	cv	CV	CV	CV
Hispanic Male	cv	CV	CV	CV	CV
Hispanic Male with Disabilities	cv	CV	CV	CV	CV
Hispanic Male without Disabilities	CV	cv	CV	cv	cv
Hispanic Male English Learner	CV	CV	CV	cv	CV
Hispanic Male Non-English Learner	CV	CV	CV	CV	CV
Hispanic Male English Learner with Disabilities	CV	CV	CV	cv	CV
Hispanic Male English Learner without Disabilities	CV	CV	CV	cv	CV
Hispanic Male Non-English Learner with Disabilities	CV	CV	CV	CV	CV
, ,	CV	CV	CV	CV	CV
Hispanic Male Non-English Learner without Disabilities  Caucasian	CV	CV	CV	CV	CV
Caucasian Students with Disabilities	CV	CV	CV	CV	CV
Caucasian Students without Disabilities	CV	CV	CV	CV	CV
Caucasian English Learner	CV	CV	CV	CV	CV
Caucasian Non-English Learner	CV	CV	CV	CV	CV
Caucasian English Learner without Disabilities	CV	CV	CV	CV	CV
Caucasian Non-English Learner with Disabilities	CV	CV	CV	CV	CV
Caucasian Non-English Learner without Disabilities	CV	CV	CV	CV	CV
Caucasian Female	CV	CV	CV	CV	CV
Caucasian Female with Disabilities	CV	cv	CV	CV	CV



	2019-2020				
Caucasian Female without Disabilities	CV	cv	cv	CV	cv
Caucasian Female English Learner	CV	CV	CV	CV	cv
Caucasian Female Non-English Learner	CV	CV	CV	CV	cv
Caucasian Female English Learner without Disabilities	CV	CV	CV	CV	cv
Caucasian Female Non-English Learner with Disabilities	CV	CV	cv	cv	cv
Caucasian Female Non-English Learner without Disabilities	CV	CV	CV	CV	cv
Caucasian Male	CV	CV	CV	CV	cv
Caucasian Male with Disabilities	CV	CV	CV	CV	cv
Caucasian Male without Disabilities	CV	CV	cv	cv	cv
Caucasian Male Non-English Learner	CV	cv	cv	cv	cv
Caucasian Male Non-English Learner with Disabilities	CV	CV	CV	CV	cv
Caucasian Male Non-English Learner without Disabilities	CV	CV	CV	CV	cv

Van Buren School District - 1705000

MODULE: Crosstab - ACT Aspire

MY SCHOOL INFO SEARCH • COMPARE • INFORM

	2019-2020					
	% Tested	% In Need of Support	% Close	% Ready	% Exceeds	
Grade 3 Science						
All	CV	CV	CV	cv	cv	
Students with Disabilities	CV	CV	CV	CV	CV	
Students without Disabilities	CV	CV	CV	CV	CV	
English Learner	CV	CV	CV	cv	cv	
Non-English Learner	CV	CV	cv	CV	CV	
English Learner Students with Disabilities	CV	CV	CV	cv	CV	
English Learner Students without Disabilities	CV	CV	CV	cv	CV	
Non-English Learner Students with Disabilities	CV	CV	cv	CV	cv	
Non-English Learner Students without Disabilities	cv	cv	CV	CV	cv	
Female	cv	cv	CV	CV	cv	
Female Students with Disabilities	cv	cv	CV	CV	cv	
Female Students without Disabilities	CV	CV	cv	CV	cv	
Female English Learner	CV	CV	cv	CV	cv	
Female Non-English Learner	CV	CV	cv	CV	cv	
Female English Learner without Disabilities	CV	CV	cv	CV	cv	
Female Non-English Learner with Disabilities	cv	cv	cv	CV	cv	
Female Non-English Learner without Disabilities	cv	cv	cv	CV	cv	
Male	CV	CV	cv	CV	cv	
Male Students with Disabilities	cv	cv	cv	CV	cv	
Male Students without Disabilities	cv	cv	cv	CV	cv	
Male English Learner	cv	cv	cv	CV	cv	
Male Non-English Learner	CV	CV	cv	CV	cv	
Male English Learner with Disabilities	CV	CV	cv	CV	cv	
Male English Learner without Disabilities	CV	cv	cv	CV	cv	
Male Non-English Learner with Disabilities	CV	CV	cv	CV	cv	
Male Non-English Learner without Disabilities	CV	CV	cv	CV	cv	
African-American	CV	CV	cv	CV	cv	
African-American Students with Disabilities	CV	cv	cv	CV	cv	
African-American Students without Disabilities	cv	cv	cv	CV	cv	
African-American Non-English Learner	cv	cv	cv	CV	cv	
African-American Non-English Learner with Disabilities	cv	cv	CV	cv	cv	
African-American Non-English Learner without Disabilities	cv	cv	CV	CV	CV	
African-American Female	cv	cv	CV	CV	CV	
African-American Female with Disabilities	CV	cv	CV	CV	CV	
African-American Female without Disabilities	CV	cv	CV	CV	CV	
African-American Female Non-English Learner	CV	CV	cv	CV	cv	
African-American Female Non-English Learner with Disabilities	cv	cv	cv	cv	cv	

	2019-2020					
African-American Female Non-English Learner without Disabilities	cv	CV	CV	CV	cv	
African-American Male	CV	CV	CV	CV	CV	
African-American Male with Disabilities	CV	CV	cv	cv	cv	
African-American Male without Disabilities	CV	CV	CV	CV	CV	
African-American Male Non-English Learner	CV	CV	cv	cv	cv	
African-American Male Non-English Learner with Disabilities	CV	CV	cv	cv	cv	
African-American Male Non-English Learner without Disabilities	CV	CV	CV	cv	cv	
Hispanic	CV	CV	cv	cv	cv	
Hispanic Students with Disabilities	CV	CV	cv	cv	cv	
Hispanic Students without Disabilities	CV	CV	cv	cv	cv	
Hispanic English Learner	CV	CV	CV	CV	cv	
Hispanic Non-English Learner	CV	CV	CV	CV	CV	
Hispanic English Learner with Disabilities	cv	cv	cv	cv	CV	
Hispanic English Learner without Disabilities	CV	CV	CV	CV	CV	
Hispanic Non-English Learner with Disabilities	cv	cv	cv	cv	cv	
Hispanic Non-English Learner without Disabilities	cv	cv	cv	cv	CV	
Hispanic Female	cv	cv	cv	cv	CV	
Hispanic Female with Disabilities	cv	cv	cv	cv	CV	
Hispanic Female without Disabilities	cv	cv	cv	cv	cv	
Hispanic Female English Learner	cv	CV	CV	CV	CV	
Hispanic Female Non-English Learner	cv	CV	CV	CV	CV	
Hispanic Female English Learner without Disabilities	CV	cv	CV	CV	CV	
Hispanic Female Non-English Learner with Disabilities	cv	cv	cv	cv	cv	
Hispanic Female Non-English Learner without Disabilities	cv	CV	CV	CV	CV	
Hispanic Male	cv	CV	CV	CV	CV	
Hispanic Male with Disabilities	cv	CV	CV	CV	CV	
Hispanic Male without Disabilities	CV	cv	CV	cv	cv	
Hispanic Male English Learner	CV	CV	CV	cv	CV	
Hispanic Male Non-English Learner	CV	CV	CV	CV	CV	
Hispanic Male English Learner with Disabilities	CV	CV	CV	cv	CV	
Hispanic Male English Learner without Disabilities	CV	CV	CV	cv	CV	
Hispanic Male Non-English Learner with Disabilities	CV	CV	CV	CV	CV	
, ,	CV	CV	CV	CV	CV	
Hispanic Male Non-English Learner without Disabilities  Caucasian	CV	CV	CV	CV	CV	
Caucasian Students with Disabilities	CV	CV	CV	CV	CV	
Caucasian Students without Disabilities	CV	CV	CV	CV	CV	
Caucasian English Learner	CV	CV	CV	CV	CV	
Caucasian Non-English Learner	CV	CV	CV	CV	CV	
Caucasian English Learner without Disabilities	CV	CV	CV	CV	CV	
Caucasian Non-English Learner with Disabilities	CV	CV	CV	CV	CV	
Caucasian Non-English Learner without Disabilities	CV	CV	CV	CV	CV	
Caucasian Female	CV	CV	CV	CV	CV	
Caucasian Female with Disabilities	CV	cv	CV	CV	CV	



	2019-2020					
Caucasian Female without Disabilities	cv	cv	cv	cv	cv	
Caucasian Female English Learner	CV	cv	cv	cv	cv	
Caucasian Female Non-English Learner	CV	cv	CV	cv	cv	
Caucasian Female English Learner without Disabilities	cv	CV	cv	CV	cv	
Caucasian Female Non-English Learner with Disabilities	cv	cv	cv	CV	CV	
Caucasian Female Non-English Learner without Disabilities	cv	CV	cv	CV	cv	
Caucasian Male	cv	CV	cv	CV	cv	
Caucasian Male with Disabilities	CV	cv	CV	CV	CV	
Caucasian Male without Disabilities	cv	CV	cv	CV	cv	
Caucasian Male Non-English Learner	cv	CV	cv	CV	cv	
Caucasian Male Non-English Learner with Disabilities	cv	CV	cv	CV	cv	
Caucasian Male Non-English Learner without Disabilities	CV	CV	CV	cv	cv	



Van Buren School District - 1705000

			2019-2020			
	% Tested	% In Need of Support	% Close	% Ready	% Exceeds	
Grade 4 English Language Arts (ELA)						
All	cv	cv	cv	cv	CV	
Students with Disabilities	CV	CV	CV	CV	CV	
Students without Disabilities	CV	CV	CV	CV	CV	
English Learner	cv	cv	cv	cv	CV	
Non-English Learner	CV	CV	CV	CV	CV	
English Learner Students with Disabilities	CV	CV	CV	CV	CV	
English Learner Students without Disabilities	CV	CV	CV	CV	CV	
Non-English Learner Students with Disabilities	cv	cv	cv	cv	CV	
Non-English Learner Students without Disabilities	CV	cv	cv	cv	CV	
Female	CV	cv	cv	cv	CV	
Female Students with Disabilities	CV	CV	CV	CV	CV	
Female Students without Disabilities	cv	cv	cv	cv	cv	
Female English Learner	cv	cv	cv	cv	cv	
Female Non-English Learner	cv	cv	cv	cv	CV	
Female English Learner without Disabilities	CV	CV	CV	CV	CV	
Female Non-English Learner with Disabilities	cv	CV	CV	cv	cv	
Female Non-English Learner without Disabilities	cv	cv	cv	cv	cv	
Male	cv	cv	cv	cv	cv	
Male Students with Disabilities	cv	cv	cv	cv	cv	
Male Students without Disabilities	cv	CV	CV	cv	CV	
Male English Learner	cv	CV	CV	cv	cv	
Male Non-English Learner	cv	CV	CV	cv	cv	
Male English Learner with Disabilities	cv	CV	CV	cv	cv	
Male English Learner without Disabilities	cv	CV	CV	cv	cv	
Male Non-English Learner with Disabilities	cv	CV	CV	cv	CV	
Male Non-English Learner without Disabilities	cv	CV	CV	cv	cv	
African-American	cv	CV	CV	cv	cv	
African-American Students with Disabilities	cv	CV	CV	cv	cv	
African-American Students without Disabilities	cv	CV	CV	cv	CV	
African-American Non-English Learner	cv	CV	CV	cv	cv	
African-American Non-English Learner with Disabilities	cv	CV	CV	cv	cv	
African-American Non-English Learner without Disabilities	CV	CV	cv	CV	CV	
African-American Female	CV	CV	CV	CV	CV	
African-American Female with Disabilities	CV	CV	cv	cv	CV	
African-American Female without Disabilities	CV	CV	cv	cv	CV	
African-American Female Non-English Learner	CV	cv	cv	cv	cv	
African-American Female Non-English Learner with Disabilities	cv	cv	cv	cv	cv	

	2019-2020					
African-American Female Non-English Learner without Disabilities	cv	cv	cv	cv	cv	
African-American Male	CV	CV	cv	cv	CV	
African-American Male with Disabilities	cv	cv	CV	CV	cv	
African-American Male without Disabilities	CV	CV	cv	cv	CV	
African-American Male Non-English Learner	CV	CV	CV	CV	cv	
African-American Male Non-English Learner with Disabilities	cv	cv	CV	CV	cv	
African-American Male Non-English Learner without Disabilities	cv	cv	CV	CV	cv	
Hispanic	cv	cv	CV	CV	cv	
Hispanic Students with Disabilities	cv	cv	CV	CV	cv	
Hispanic Students without Disabilities	cv	cv	CV	CV	cv	
Hispanic English Learner	cv	cv	CV	CV	cv	
Hispanic Non-English Learner	cv	cv	CV	CV	cv	
Hispanic English Learner with Disabilities	cv	cv	CV	CV	cv	
Hispanic English Learner without Disabilities	cv	cv	CV	CV	cv	
Hispanic Non-English Learner with Disabilities	CV	CV	cv	cv	cv	
Hispanic Non-English Learner without Disabilities	CV	CV	CV	CV	cv	
Hispanic Female	CV	CV	cv	cv	cv	
Hispanic Female with Disabilities	CV	CV	CV	CV	cv	
Hispanic Female without Disabilities	CV	CV	cv	cv	CV	
Hispanic Female English Learner	cv	cv	CV	CV	cv	
Hispanic Female Non-English Learner	CV	CV	cv	cv	CV	
Hispanic Female English Learner without Disabilities	CV	CV	cv	cv	cv	
Hispanic Female Non-English Learner with Disabilities	CV	CV	cv	cv	cv	
Hispanic Female Non-English Learner without Disabilities	CV	CV	cv	cv	cv	
Hispanic Male	cv	cv	CV	CV	cv	
Hispanic Male with Disabilities	cv	cv	CV	CV	cv	
Hispanic Male without Disabilities	CV	CV	CV	CV	cv	
Hispanic Male English Learner	cv	cv	CV	CV	cv	
Hispanic Male Non-English Learner	cv	cv	CV	CV	cv	
Hispanic Male English Learner with Disabilities	cv	cv	CV	CV	cv	
Hispanic Male English Learner without Disabilities	CV	CV	CV	CV	cv	
Hispanic Male Non-English Learner with Disabilities	CV	CV	cv	cv	cv	
Hispanic Male Non-English Learner without Disabilities	cv	cv	CV	CV	cv	
Caucasian	CV	CV	CV	CV	cv	
Caucasian Students with Disabilities	CV	CV	CV	CV	cv	
Caucasian Students without Disabilities	CV	CV	CV	CV	cv	
Caucasian English Learner	cv	cv	CV	CV	cv	
Caucasian Non-English Learner	cv	CV	CV	CV	cv	
Caucasian English Learner without Disabilities	CV	CV	CV	CV	cv	
Caucasian Non-English Learner with Disabilities	CV	CV	CV	CV	cv	
Caucasian Non-English Learner without Disabilities	CV	CV	CV	CV	cv	
Caucasian Female	cv	cv	cv	cv	cv	
Caucasian Female with Disabilities	cv	cv	CV	CV	cv	



	2019-2020				
Caucasian Female without Disabilities	cv	cv	cv	CV	cv
Caucasian Female English Learner	cv	cv	CV	CV	CV
Caucasian Female Non-English Learner	cv	cv	CV	CV	CV
Caucasian Female English Learner without Disabilities	cv	CV	cv	cv	cv
Caucasian Female Non-English Learner with Disabilities	cv	CV	cv	cv	cv
Caucasian Female Non-English Learner without Disabilities	cv	CV	cv	cv	cv
Caucasian Male	cv	CV	cv	cv	cv
Caucasian Male with Disabilities	cv	CV	cv	cv	cv
Caucasian Male without Disabilities	CV	cv	cv	CV	cv
Caucasian Male Non-English Learner	cv	cv	CV	CV	CV
Caucasian Male Non-English Learner with Disabilities	cv	CV	cv	cv	cv
Caucasian Male Non-English Learner without Disabilities	cv	cv	CV	CV	cv



Van Buren School District - 1705000

			2019-2020			
	% Tested	% In Need of Support	% Close	% Ready	% Exceeds	
Grade 4 Mathematics						
All	CV	CV	CV	CV	CV	
Students with Disabilities	CV	CV	CV	CV	CV	
Students without Disabilities	CV	CV	CV	CV	CV	
English Learner	CV	CV	CV	CV	CV	
Non-English Learner	cv	CV	cv	CV	cv	
English Learner Students with Disabilities	cv	CV	cv	CV	cv	
English Learner Students without Disabilities	cv	CV	cv	CV	cv	
Non-English Learner Students with Disabilities	cv	CV	cv	CV	CV	
Non-English Learner Students without Disabilities	cv	CV	cv	CV	CV	
Female	CV	cv	CV	CV	cv	
Female Students with Disabilities	CV	cv	CV	CV	cv	
Female Students without Disabilities	cv	CV	cv	CV	CV	
Female English Learner	cv	CV	cv	CV	CV	
Female Non-English Learner	cv	CV	cv	CV	CV	
Female English Learner without Disabilities	cv	CV	cv	CV	CV	
Female Non-English Learner with Disabilities	cv	cv	cv	CV	CV	
Female Non-English Learner without Disabilities	cv	cv	cv	CV	CV	
Male	cv	CV	cv	CV	CV	
Male Students with Disabilities	cv	cv	cv	CV	CV	
Male Students without Disabilities	cv	cv	cv	CV	CV	
Male English Learner	cv	cv	cv	CV	CV	
Male Non-English Learner	cv	CV	cv	CV	CV	
Male English Learner with Disabilities	cv	cv	cv	CV	CV	
Male English Learner without Disabilities	cv	cv	cv	CV	CV	
Male Non-English Learner with Disabilities	cv	CV	cv	CV	CV	
Male Non-English Learner without Disabilities	cv	CV	cv	CV	CV	
African-American	cv	CV	cv	CV	CV	
African-American Students with Disabilities	cv	cv	cv	CV	CV	
African-American Students without Disabilities	cv	cv	cv	CV	CV	
African-American Non-English Learner	cv	cv	cv	CV	CV	
African-American Non-English Learner with Disabilities	CV	cv	CV	CV	CV	
African-American Non-English Learner without Disabilities	CV	cv	CV	CV	CV	
African-American Female	CV	cv	CV	CV	CV	
African-American Female with Disabilities	cv	cv	CV	CV	CV	
African-American Female without Disabilities	cv	cv	CV	CV	CV	
African-American Female Non-English Learner	cv	CV	cv	CV	CV	
African-American Female Non-English Learner with Disabilities	cv	cv	cv	cv	cv	

	2019-2020					
African-American Female Non-English Learner without Disabilities	cv	cv	cv	cv	cv	
African-American Male	cv	cv	cv	cv	cv	
African-American Male with Disabilities	cv	cv	CV	CV	CV	
African-American Male without Disabilities	cv	cv	cv	cv	cv	
African-American Male Non-English Learner	CV	CV	cv	cv	cv	
African-American Male Non-English Learner with Disabilities	cv	CV	CV	CV	cv	
African-American Male Non-English Learner without Disabilities	CV	CV	cv	cv	cv	
Hispanic	cv	CV	CV	CV	cv	
Hispanic Students with Disabilities	cv	CV	CV	CV	cv	
Hispanic Students without Disabilities	cv	CV	CV	CV	cv	
Hispanic English Learner	CV	CV	cv	cv	cv	
Hispanic Non-English Learner	CV	CV	cv	cv	cv	
Hispanic English Learner with Disabilities	cv	CV	CV	CV	cv	
Hispanic English Learner without Disabilities	CV	CV	cv	cv	cv	
Hispanic Non-English Learner with Disabilities	cv	cv	cv	cv	cv	
Hispanic Non-English Learner without Disabilities	cv	cv	cv	cv	cv	
Hispanic Female	cv	cv	cv	cv	cv	
Hispanic Female with Disabilities	cv	cv	cv	cv	cv	
Hispanic Female without Disabilities	cv	CV	CV	CV	cv	
Hispanic Female English Learner	cv	CV	CV	CV	cv	
Hispanic Female Non-English Learner	cv	CV	CV	CV	cv	
Hispanic Female English Learner without Disabilities	cv	CV	CV	CV	cv	
Hispanic Female Non-English Learner with Disabilities	cv	CV	CV	CV	CV	
Hispanic Female Non-English Learner without Disabilities	cv	CV	CV	CV	cv	
Hispanic Male	cv	CV	CV	CV	cv	
Hispanic Male with Disabilities	cv	cv	cv	cv	cv	
Hispanic Male without Disabilities	cv	CV	CV	CV	cv	
Hispanic Male English Learner	cv	CV	CV	CV	cv	
Hispanic Male Non-English Learner	cv	CV	CV	CV	cv	
Hispanic Male English Learner with Disabilities	cv	CV	CV	CV	cv	
Hispanic Male English Learner without Disabilities	cv	CV	CV	CV	CV	
Hispanic Male Non-English Learner with Disabilities	cv	CV	CV	CV	cv	
Hispanic Male Non-English Learner without Disabilities	cv	CV	CV	CV	cv	
Caucasian	cv	CV	cv	CV	cv	
Caucasian Students with Disabilities	cv	CV	CV	CV	cv	
Caucasian Students without Disabilities	cv	CV	CV	CV	cv	
Caucasian English Learner	cv	CV	CV	CV	cv	
Caucasian Non-English Learner	cv	CV	CV	CV	cv	
Caucasian English Learner without Disabilities	cv	CV	CV	CV	cv	
Caucasian Non-English Learner with Disabilities	cv	CV	CV	CV	cv	
Caucasian Non-English Learner without Disabilities	cv	cv	cv	cv	cv	
Caucasian Female	cv	CV	cv	CV	cv	
Caucasian Female with Disabilities	cv	cv	cv	cv	cv	



	2019-2020				
Caucasian Female without Disabilities	cv	cv	cv	CV	cv
Caucasian Female English Learner	CV	cv	CV	CV	cv
Caucasian Female Non-English Learner	cv	CV	CV	cv	cv
Caucasian Female English Learner without Disabilities	cv	CV	CV	cv	cv
Caucasian Female Non-English Learner with Disabilities	CV	cv	CV	CV	cv
Caucasian Female Non-English Learner without Disabilities	cv	CV	CV	cv	cv
Caucasian Male	CV	cv	CV	CV	cv
Caucasian Male with Disabilities	CV	cv	CV	CV	cv
Caucasian Male without Disabilities	CV	CV	CV	CV	cv
Caucasian Male Non-English Learner	cv	CV	CV	cv	cv
Caucasian Male Non-English Learner with Disabilities	CV	CV	CV	CV	cv
Caucasian Male Non-English Learner without Disabilities	CV	cv	CV	CV	cv



Van Buren School District - 1705000

			2019-2020			
	% Tested	% In Need of Support	% Close	% Ready	% Exceeds	
Grade 4 Science						
All	CV	cv	cv	CV	cv	
Students with Disabilities	CV	CV	CV	CV	CV	
Students without Disabilities	CV	CV	CV	CV	CV	
English Learner	cv	cv	CV	CV	cv	
Non-English Learner	CV	cv	cv	CV	cv	
English Learner Students with Disabilities	CV	cv	cv	CV	cv	
English Learner Students without Disabilities	cv	cv	CV	CV	cv	
Non-English Learner Students with Disabilities	cv	cv	CV	CV	cv	
Non-English Learner Students without Disabilities	cv	cv	CV	cv	cv	
Female	cv	cv	CV	CV	cv	
Female Students with Disabilities	cv	cv	CV	CV	cv	
Female Students without Disabilities	cv	cv	CV	CV	cv	
Female English Learner	cv	cv	CV	CV	cv	
Female Non-English Learner	cv	cv	CV	CV	cv	
Female English Learner without Disabilities	cv	cv	CV	CV	cv	
Female Non-English Learner with Disabilities	CV	CV	cv	CV	CV	
Female Non-English Learner without Disabilities	CV	CV	cv	CV	CV	
Male	cv	cv	CV	CV	cv	
Male Students with Disabilities	cv	cv	CV	CV	cv	
Male Students without Disabilities	CV	CV	cv	CV	CV	
Male English Learner	CV	CV	cv	CV	CV	
Male Non-English Learner	CV	CV	cv	CV	CV	
Male English Learner with Disabilities	CV	CV	cv	CV	CV	
Male English Learner without Disabilities	cv	cv	CV	CV	cv	
Male Non-English Learner with Disabilities	cv	cv	CV	cv	cv	
Male Non-English Learner without Disabilities	cv	cv	CV	cv	cv	
African-American	cv	cv	CV	cv	cv	
African-American Students with Disabilities	cv	cv	CV	CV	cv	
African-American Students without Disabilities	cv	cv	CV	CV	cv	
African-American Non-English Learner	cv	cv	CV	CV	cv	
African-American Non-English Learner with Disabilities	cv	cv	CV	cv	cv	
African-American Non-English Learner without Disabilities	CV	cv	cv	cv	cv	
African-American Female	cv	cv	CV	CV	cv	
African-American Female with Disabilities	cv	cv	CV	CV	cv	
African-American Female without Disabilities	CV	CV	CV	CV	CV	
African-American Female Non-English Learner	cv	cv	CV	CV	CV	
		CV	CV	CV	CV	

	2019-2020					
African-American Female Non-English Learner without Disabilities	cv	cv	cv	cv	cv	
African-American Male	cv	cv	cv	cv	cv	
African-American Male with Disabilities	cv	cv	cv	cv	cv	
African-American Male without Disabilities	cv	cv	cv	cv	cv	
African-American Male Non-English Learner	cv	cv	CV	cv	cv	
African-American Male Non-English Learner with Disabilities	CV	CV	CV	CV	cv	
African-American Male Non-English Learner without Disabilities	cv	cv	CV	cv	cv	
Hispanic	CV	CV	CV	CV	cv	
Hispanic Students with Disabilities	CV	CV	CV	CV	cv	
Hispanic Students without Disabilities	CV	CV	CV	CV	cv	
Hispanic English Learner	cv	cv	cv	cv	cv	
Hispanic Non-English Learner	cv	cv	cv	cv	cv	
Hispanic English Learner with Disabilities	cv	cv	cv	cv	cv	
Hispanic English Learner without Disabilities	cv	cv	cv	cv	cv	
Hispanic Non-English Learner with Disabilities	CV	CV	CV	CV	cv	
Hispanic Non-English Learner without Disabilities	CV	CV	CV	CV	cv	
Hispanic Female	CV	CV	CV	CV	cv	
Hispanic Female with Disabilities	CV	CV	CV	CV	cv	
Hispanic Female without Disabilities	CV	CV	CV	CV	cv	
Hispanic Female English Learner	cv	cv	CV	cv	cv	
Hispanic Female Non-English Learner	cv	cv	CV	cv	cv	
Hispanic Female English Learner without Disabilities	CV	CV	CV	CV	cv	
Hispanic Female Non-English Learner with Disabilities	CV	CV	CV	CV	cv	
Hispanic Female Non-English Learner without Disabilities	cv	cv	CV	cv	cv	
Hispanic Male	CV	CV	CV	CV	CV	
Hispanic Male with Disabilities	CV	CV	CV	CV	CV	
Hispanic Male without Disabilities	CV	CV	CV	CV	cv	
Hispanic Male English Learner	cv	cv	CV	cv	cv	
Hispanic Male Non-English Learner	CV	CV	CV	CV	cv	
Hispanic Male English Learner with Disabilities	CV	CV	CV	CV	CV	
Hispanic Male English Learner without Disabilities	CV	CV	CV	CV	cv	
Hispanic Male Non-English Learner with Disabilities	cv	cv	CV	cv	cv	
Hispanic Male Non-English Learner without Disabilities	CV	CV	CV	CV	cv	
Caucasian	CV	CV	CV	CV	cv	
Caucasian Students with Disabilities	CV	CV	CV	CV	CV	
Caucasian Students without Disabilities	cv	cv	cv	cv	CV	
Caucasian English Learner	cv	cv	cv	cv	CV	
Caucasian Non-English Learner	cv	cv	cv	cv	cv	
Caucasian English Learner without Disabilities	CV	CV	CV	cv	cv	
Caucasian Non-English Learner with Disabilities	cv	cv	CV	cv	cv	
Caucasian Non-English Learner without Disabilities	CV	CV	CV	cv	cv	
Caucasian Female		٠,	٠,	٠,		
	CV	CV	CV	CV	CV	



	2019-2020				
Caucasian Female without Disabilities	CV	cv	CV	CV	cv
Caucasian Female English Learner	CV	cv	CV	CV	cv
Caucasian Female Non-English Learner	cv	cv	CV	CV	cv
Caucasian Female English Learner without Disabilities	cv	cv	CV	CV	cv
Caucasian Female Non-English Learner with Disabilities	cv	cv	CV	CV	cv
Caucasian Female Non-English Learner without Disabilities	cv	cv	CV	CV	cv
Caucasian Male	cv	cv	CV	CV	cv
Caucasian Male with Disabilities	cv	cv	CV	CV	cv
Caucasian Male without Disabilities	CV	CV	CV	cv	cv
Caucasian Male Non-English Learner	cv	cv	cv	cv	cv
Caucasian Male Non-English Learner with Disabilities	cv	cv	cv	cv	cv
Caucasian Male Non-English Learner without Disabilities	cv	cv	cv	cv	cv



Van Buren School District - 1705000

MODULE: Crosstab - ACT Aspire

% Tested % In Need % Close % Ready % Exceeds of Support

	2019-2020				
	% Tested	% In Need of Support	% Close	% Ready	% Exceeds
Grade 5 English Language Arts (ELA)					
All	CV	CV	cv	CV	cv
Students with Disabilities	CV	CV	cv	CV	cv
Students without Disabilities	CV	CV	cv	CV	CV
English Learner	CV	CV	cv	CV	cv
Non-English Learner	CV	CV	cv	CV	cv
English Learner Students with Disabilities	CV	CV	cv	CV	cv
English Learner Students without Disabilities	CV	CV	cv	CV	cv
Non-English Learner Students with Disabilities	cv	CV	cv	cv	cv
Non-English Learner Students without Disabilities	CV	CV	cv	CV	cv
Female	CV	CV	cv	CV	cv
Female Students with Disabilities	CV	CV	cv	CV	cv
Female Students without Disabilities	CV	CV	CV	cv	cv
Female English Learner	cv	CV	cv	cv	cv
Female Non-English Learner	cv	CV	cv	cv	cv
Female English Learner without Disabilities	cv	CV	cv	cv	cv
Female Non-English Learner with Disabilities	CV	CV	CV	cv	cv
Female Non-English Learner without Disabilities	cv	CV	cv	cv	cv
Male	CV	CV	cv	CV	cv
Male Students with Disabilities	CV	CV	cv	CV	cv
Male Students without Disabilities	CV	CV	CV	cv	cv
Male English Learner	cv	CV	cv	cv	cv
Male Non-English Learner	CV	CV	cv	CV	cv
Male English Learner with Disabilities	CV	CV	cv	CV	cv
Male English Learner without Disabilities	CV	CV	CV	cv	cv
Male Non-English Learner with Disabilities	cv	CV	cv	cv	cv
Male Non-English Learner without Disabilities	CV	CV	cv	CV	cv
African-American	CV	CV	cv	CV	cv
African-American Students with Disabilities	CV	CV	cv	CV	cv
African-American Students without Disabilities	cv	CV	cv	cv	cv
African-American Non-English Learner	CV	CV	CV	cv	cv
African-American Non-English Learner with Disabilities	cv	CV	CV	cv	cv
African-American Non-English Learner without Disabilities	cv	CV	CV	cv	cv
African-American Female	cv	CV	cv	cv	cv
African-American Female with Disabilities	cv	CV	cv	cv	cv
African-American Female without Disabilities	cv	CV	CV	cv	cv
African-American Female Non-English Learner	cv	CV	CV	cv	cv
African-American Female Non-English Learner with Disabilities	cv	cv	cv	cv	cv

African-American Female Non-English Learner without Disabilities	cv	CV	cv	cv	cv
African-American Male	cv	cv	CV	cv	cv
African-American Male with Disabilities	cv	CV	CV	cv	cv
African-American Male without Disabilities	cv	cv	CV	cv	cv
African-American Male Non-English Learner	cv	cv	CV	cv	cv
African-American Male Non-English Learner with Disabilities	cv	cv	cv	cv	cv
African-American Male Non-English Learner without Disabilitie	s CV	cv	CV	cv	cv
Hispanic	cv	cv	cv	cv	cv
Hispanic Students with Disabilities	cv	cv	cv	cv	cv
Hispanic Students without Disabilities	cv	cv	cv	cv	cv
Hispanic English Learner	cv	CV	CV	cv	cv
Hispanic Non-English Learner	cv	CV	CV	cv	cv
Hispanic English Learner with Disabilities	cv	CV	CV	cv	cv
Hispanic English Learner without Disabilities	cv	cv	CV	cv	cv
Hispanic Non-English Learner with Disabilities	CV	CV	CV	CV	cv
Hispanic Non-English Learner without Disabilities	CV	CV	CV	CV	cv
Hispanic Female	CV	CV	CV	CV	cv
Hispanic Female with Disabilities	CV	CV	CV	CV	cv
Hispanic Female without Disabilities	CV	CV	CV	CV	cv
Hispanic Female English Learner	CV	CV	CV	cv	cv
Hispanic Female Non-English Learner	CV	CV	CV	cv	cv
Hispanic Female English Learner without Disabilities	CV	CV	CV	CV	cv
Hispanic Female Non-English Learner with Disabilities	CV	cv	CV	cv	cv
Hispanic Female Non-English Learner without Disabilities	cv	cv	cv	cv	cv
Hispanic Male	CV	CV	CV	cv	cv
Hispanic Male with Disabilities	CV	CV	CV	cv	cv
Hispanic Male without Disabilities	CV	cv	CV	cv	cv
Hispanic Male English Learner	cv	cv	cv	cv	cv
Hispanic Male Non-English Learner	CV	CV	CV	CV	cv
Hispanic Male English Learner with Disabilities	CV	CV	CV	cv	cv
Hispanic Male English Learner without Disabilities	CV	CV	CV	cv	cv
Hispanic Male Non-English Learner with Disabilities	CV	CV	CV	CV	CV
Hispanic Male Non-English Learner without Disabilities	cv	cv	cv	cv	cv
Caucasian	CV	CV	CV	cv	cv
Caucasian Students with Disabilities	cv	cv	cv	cv	cv
Caucasian Students with Disabilities	CV	CV	CV	cv	cv
Caucasian English Learner	CV	CV	CV	cv	cv
Caucasian Non-English Learner	cv	cv	cv	cv	cv
Caucasian Figlish Learner without Disabilities	CV	CV	CV	cv	cv
Caucasian Non-English Learner with Disabilities	CV	CV	CV	cv	cv
Caucasian Non-English Learner without Disabilities	CV	CV	CV	cv	cv
Caucasian Female	cv	CV	CV	cv	cv
Caucasian Female with Disabilities	CV	CV	CV	CV	CV



	2019-2020				
Caucasian Female without Disabilities	CV	cv	cv	cv	cv
Caucasian Female English Learner	CV	cv	CV	CV	CV
Caucasian Female Non-English Learner	CV	cv	CV	CV	CV
Caucasian Female English Learner without Disabilities	cv	CV	CV	cv	CV
Caucasian Female Non-English Learner with Disabilities	cv	CV	CV	cv	CV
Caucasian Female Non-English Learner without Disabilities	CV	cv	CV	CV	CV
Caucasian Male	cv	CV	CV	cv	CV
Caucasian Male with Disabilities	CV	cv	CV	CV	CV
Caucasian Male without Disabilities	cv	CV	cv	cv	CV
Caucasian Male Non-English Learner	CV	cv	CV	CV	CV
Caucasian Male Non-English Learner with Disabilities	cv	CV	CV	cv	CV
Caucasian Male Non-English Learner without Disabilities	CV	cv	CV	CV	CV



Van Buren School District - 1705000

	2019-2020				
	% Tested	% In Need of Support	% Close	% Ready	% Exceed
Grade 5 Mathematics					
All	CV	cv	cv	CV	CV
Students with Disabilities	CV	CV	cv	CV	CV
Students without Disabilities	CV	CV	cv	CV	cv
English Learner	CV	CV	cv	CV	cv
Non-English Learner	CV	CV	cv	CV	cv
English Learner Students with Disabilities	CV	CV	cv	CV	cv
English Learner Students without Disabilities	CV	CV	cv	CV	cv
Non-English Learner Students with Disabilities	CV	cv	CV	CV	CV
Non-English Learner Students without Disabilities	CV	cv	cv	CV	cv
Female	CV	cv	CV	CV	cv
Female Students with Disabilities	CV	cv	CV	CV	cv
Female Students without Disabilities	CV	cv	CV	CV	cv
Female English Learner	CV	cv	CV	CV	cv
Female Non-English Learner	CV	cv	CV	CV	cv
Female English Learner without Disabilities	CV	cv	CV	CV	cv
Female Non-English Learner with Disabilities	CV	CV	CV	CV	CV
Female Non-English Learner without Disabilities	CV	CV	CV	CV	CV
Male	CV	cv	CV	CV	cv
Male Students with Disabilities	CV	cv	CV	CV	cv
Male Students without Disabilities	CV	CV	CV	CV	CV
Male English Learner	CV	cv	cv	CV	cv
Male Non-English Learner	CV	cv	cv	CV	cv
Male English Learner with Disabilities	CV	CV	CV	CV	CV
Male English Learner without Disabilities	CV	cv	cv	CV	cv
Male Non-English Learner with Disabilities	CV	cv	cv	CV	cv
Male Non-English Learner without Disabilities	CV	cv	cv	CV	cv
African-American	CV	CV	cv	CV	CV
African-American Students with Disabilities	CV	cv	cv	CV	cv
African-American Students without Disabilities	CV	cv	CV	CV	CV
African-American Non-English Learner	CV	cv	CV	CV	CV
African-American Non-English Learner with Disabilities	CV	CV	cv	CV	CV
African-American Non-English Learner without Disabilities	CV	cv	CV	CV	CV
African-American Female	CV	cv	CV	CV	CV
African-American Female with Disabilities	CV	cv	CV	CV	CV
African-American Female without Disabilities	CV	cv	CV	CV	CV
African-American Female Non-English Learner	CV	CV	CV	CV	CV

	2019-2020						
African-American Female Non-English Learner without Disabilities	cv	cv	cv	cv	cv		
African-American Male	CV	CV	CV	CV	cv		
African-American Male with Disabilities	CV	CV	CV	CV	cv		
African-American Male without Disabilities	CV	CV	CV	CV	cv		
African-American Male Non-English Learner	CV	CV	CV	CV	cv		
African-American Male Non-English Learner with Disabilities	cv	CV	cv	CV	cv		
African-American Male Non-English Learner without Disabilities	CV	CV	CV	CV	cv		
Hispanic	cv	CV	cv	CV	cv		
Hispanic Students with Disabilities	cv	CV	cv	CV	cv		
Hispanic Students without Disabilities	cv	CV	cv	CV	cv		
Hispanic English Learner	CV	CV	CV	CV	cv		
Hispanic Non-English Learner	CV	CV	CV	CV	cv		
Hispanic English Learner with Disabilities	CV	CV	CV	CV	cv		
Hispanic English Learner without Disabilities	CV	CV	CV	CV	cv		
Hispanic Non-English Learner with Disabilities	CV	CV	CV	CV	cv		
Hispanic Non-English Learner without Disabilities	CV	cv	CV	cv	cv		
Hispanic Female	CV	CV	CV	CV	cv		
Hispanic Female with Disabilities	CV	CV	CV	CV	cv		
Hispanic Female without Disabilities	CV	CV	CV	CV	CV		
Hispanic Female English Learner	CV	CV	CV	CV	CV		
Hispanic Female Non-English Learner	CV	CV	CV	CV	CV		
Hispanic Female English Learner without Disabilities	CV	CV	CV	CV	CV		
Hispanic Female Non-English Learner with Disabilities	cv	cv	CV	cv	CV		
Hispanic Female Non-English Learner without Disabilities	CV	CV	CV	CV	CV		
Hispanic Male	CV	cv	CV	cv	cv		
Hispanic Male with Disabilities	CV	cv	CV	cv	cv		
Hispanic Male without Disabilities	CV	CV	CV	CV	CV		
Hispanic Male English Learner	CV	cv	CV	cv	cv		
Hispanic Male Non-English Learner	CV	CV	CV	CV	cv		
Hispanic Male English Learner with Disabilities	CV	CV	CV	CV	cv		
Hispanic Male English Learner without Disabilities	CV	cv	CV	cv	cv		
Hispanic Male Non-English Learner with Disabilities	CV	cv	CV	cv	cv		
Hispanic Male Non-English Learner without Disabilities	CV	CV	CV	CV	cv		
Caucasian	CV	CV	CV	CV	CV		
Caucasian Students with Disabilities	CV	cv	CV	CV	cv		
Caucasian Students without Disabilities	cv	cv	cv	cv	cv		
Caucasian English Learner	cv	cv	cv	cv	cv		
Caucasian Non-English Learner	cv	cv	cv	cv	cv		
Caucasian English Learner without Disabilities	cv	cv	cv	cv	cv		
Caucasian Non-English Learner with Disabilities	cv	cv	cv	cv	cv		
Caucasian Non-English Learner without Disabilities	cv	cv	cv	cv	cv		
Caucasian Female	cv	cv	cv	cv	cv		
Caucasian Female with Disabilities	cv	cv	CV	cv	cv		



	2019-2020				
Caucasian Female without Disabilities	cv	cv	cv	CV	cv
Caucasian Female English Learner	cv	cv	CV	CV	cv
Caucasian Female Non-English Learner	cv	CV	CV	cv	cv
Caucasian Female English Learner without Disabilities	cv	CV	CV	cv	cv
Caucasian Female Non-English Learner with Disabilities	cv	CV	CV	cv	cv
Caucasian Female Non-English Learner without Disabilities	cv	CV	CV	cv	cv
Caucasian Male	cv	CV	CV	cv	cv
Caucasian Male with Disabilities	cv	CV	CV	cv	cv
Caucasian Male without Disabilities	CV	cv	CV	CV	cv
Caucasian Male Non-English Learner	cv	cv	CV	CV	cv
Caucasian Male Non-English Learner with Disabilities	CV	CV	CV	cv	cv
Caucasian Male Non-English Learner without Disabilities	cv	cv	CV	CV	cv



Van Buren School District - 1705000

			2019-2020		
	% Tested	% In Need of Support	% Close	% Ready	% Exceeds
Grade 5 Science					
All	CV	CV	CV	CV	CV
Students with Disabilities	CV	CV	CV	CV	CV
Students without Disabilities	CV	CV	CV	CV	cv
English Learner	CV	CV	CV	CV	CV
Non-English Learner	CV	CV	CV	CV	cv
English Learner Students with Disabilities	CV	CV	CV	CV	CV
English Learner Students without Disabilities	CV	CV	CV	CV	CV
Non-English Learner Students with Disabilities	CV	CV	CV	CV	CV
Non-English Learner Students without Disabilities	cv	cv	cv	CV	CV
Female	CV	CV	CV	CV	CV
Female Students with Disabilities	CV	CV	CV	CV	CV
Female Students without Disabilities	cv	cv	cv	CV	CV
Female English Learner	cv	cv	cv	CV	CV
Female Non-English Learner	cv	cv	cv	CV	CV
Female English Learner without Disabilities	CV	CV	CV	CV	CV
Female Non-English Learner with Disabilities	CV	cv	CV	cv	CV
Female Non-English Learner without Disabilities	cv	cv	cv	CV	CV
Male	cv	cv	cv	CV	CV
Male Students with Disabilities	cv	cv	cv	CV	CV
Male Students without Disabilities	CV	cv	CV	CV	CV
Male English Learner	CV	cv	CV	CV	CV
Male Non-English Learner	CV	cv	CV	CV	CV
Male English Learner with Disabilities	CV	cv	CV	CV	CV
Male English Learner without Disabilities	CV	cv	CV	CV	cv
Male Non-English Learner with Disabilities	CV	cv	CV	CV	cv
Male Non-English Learner without Disabilities	CV	cv	CV	CV	CV
African-American	CV	cv	CV	CV	CV
African-American Students with Disabilities	CV	cv	CV	CV	cv
African-American Students without Disabilities	CV	cv	CV	CV	cv
African-American Non-English Learner	CV	cv	CV	CV	cv
African-American Non-English Learner with Disabilities	CV	cv	cv	cv	cv
African-American Non-English Learner without Disabilities	CV	CV	CV	cv	cv
African-American Female	CV	CV	CV	cv	cv
African-American Female with Disabilities	CV	CV	CV	cv	cv
African-American Female without Disabilities	CV	CV	CV	CV	CV
African-American Female Non-English Learner	CV	CV	CV	CV	cv
African-American Female Non-English Learner with Disabilities	cv	cv	cv	cv	cv

	2019-2020						
African-American Female Non-English Learner without Disabilities	cv	CV	CV	CV	cv		
African-American Male	CV	CV	CV	CV	CV		
African-American Male with Disabilities	CV	CV	cv	cv	cv		
African-American Male without Disabilities	CV	CV	CV	CV	CV		
African-American Male Non-English Learner	CV	CV	cv	cv	cv		
African-American Male Non-English Learner with Disabilities	CV	CV	cv	cv	cv		
African-American Male Non-English Learner without Disabilities	CV	CV	CV	cv	cv		
Hispanic	CV	CV	cv	cv	cv		
Hispanic Students with Disabilities	CV	CV	cv	cv	cv		
Hispanic Students without Disabilities	CV	CV	cv	cv	cv		
Hispanic English Learner	CV	CV	CV	CV	cv		
Hispanic Non-English Learner	cv	cv	cv	cv	CV		
Hispanic English Learner with Disabilities	CV	CV	CV	CV	CV		
Hispanic English Learner without Disabilities	CV	CV	CV	CV	CV		
Hispanic Non-English Learner with Disabilities	CV	CV	CV	CV	CV		
Hispanic Non-English Learner without Disabilities	cv	cv	cv	cv	CV		
Hispanic Female	cv	cv	cv	cv	CV		
Hispanic Female with Disabilities	cv	cv	cv	cv	CV		
Hispanic Female without Disabilities	cv	cv	cv	cv	cv		
Hispanic Female English Learner	cv	CV	CV	CV	CV		
Hispanic Female Non-English Learner	cv	CV	CV	CV	CV		
Hispanic Female English Learner without Disabilities	CV	cv	CV	CV	CV		
Hispanic Female Non-English Learner with Disabilities	cv	cv	cv	cv	cv		
Hispanic Female Non-English Learner without Disabilities	cv	CV	CV	CV	CV		
Hispanic Male	cv	CV	CV	CV	CV		
Hispanic Male with Disabilities	cv	CV	CV	CV	CV		
Hispanic Male without Disabilities	CV	cv	CV	cv	cv		
Hispanic Male English Learner	CV	CV	CV	cv	CV		
Hispanic Male Non-English Learner	CV	CV	CV	CV	CV		
Hispanic Male English Learner with Disabilities	CV	CV	CV	cv	CV		
Hispanic Male English Learner without Disabilities	CV	CV	CV	cv	CV		
Hispanic Male Non-English Learner with Disabilities	CV	CV	CV	CV	CV		
, ,							
Hispanic Male Non-English Learner without Disabilities  Caucasian	cv	cv	cv	cv	cv		
					CV		
Caucasian Students with Disabilities	CV	CV	CV	CV			
Caucasian Students without Disabilities	CV	CV	CV	CV	CV		
Caucasian English Learner	CV	CV	CV	CV	CV		
Caucasian Non-English Learner	CV	CV	CV	CV	CV		
Caucasian English Learner without Disabilities	CV	CV	CV	CV	CV		
Caucasian Non-English Learner with Disabilities	CV	CV	CV	CV	CV		
Caucasian Non-English Learner without Disabilities	CV	CV	CV	CV	CV		
Caucasian Female	CV	CV	CV	CV	CV		
Caucasian Female with Disabilities	CV	cv	CV	CV	CV		



		2019-2020				
Caucasian Female without Disabilities	CV	cv	cv	cv	cv	
Caucasian Female English Learner	CV	cv	cv	cv	cv	
Caucasian Female Non-English Learner	CV	cv	CV	cv	cv	
Caucasian Female English Learner without Disabilities	cv	CV	cv	CV	cv	
Caucasian Female Non-English Learner with Disabilities	cv	cv	cv	CV	cv	
Caucasian Female Non-English Learner without Disabilities	cv	CV	cv	CV	cv	
Caucasian Male	CV	cv	CV	CV	cv	
Caucasian Male with Disabilities	CV	cv	CV	CV	cv	
Caucasian Male without Disabilities	cv	CV	cv	CV	cv	
Caucasian Male Non-English Learner	cv	CV	cv	CV	cv	
Caucasian Male Non-English Learner with Disabilities	cv	CV	cv	CV	cv	
Caucasian Male Non-English Learner without Disabilities	CV	CV	CV	cv	cv	



Van Buren School District - 1705000

			2019-2020		
	% Tested	% In Need of Support	% Close	% Ready	% Exceeds
All Grades English Language Arts (ELA)					
All	CV	CV	cv	cv	CV
Students with Disabilities	CV	CV	CV	CV	CV
Students without Disabilities	CV	CV	CV	CV	CV
English Learner	CV	CV	cv	cv	CV
Non-English Learner	CV	CV	cv	CV	CV
English Learner Students with Disabilities	CV	CV	cv	CV	CV
English Learner Students without Disabilities	CV	CV	cv	CV	CV
Non-English Learner Students with Disabilities	CV	cv	CV	CV	CV
Non-English Learner Students without Disabilities	cv	cv	cv	CV	CV
Female	CV	cv	CV	CV	CV
Female Students with Disabilities	CV	cv	CV	CV	CV
Female Students without Disabilities	CV	cv	CV	CV	CV
Female English Learner	CV	cv	CV	CV	CV
Female Non-English Learner	CV	cv	CV	CV	CV
Female English Learner without Disabilities	CV	cv	CV	CV	CV
Female Non-English Learner with Disabilities	CV	CV	cv	CV	CV
Female Non-English Learner without Disabilities	CV	CV	cv	CV	CV
Male	CV	cv	CV	CV	CV
Male Students with Disabilities	CV	cv	CV	CV	CV
Male Students without Disabilities	CV	CV	cv	CV	CV
Male English Learner	CV	CV	cv	CV	CV
Male Non-English Learner	CV	CV	cv	CV	CV
Male English Learner with Disabilities	CV	CV	cv	CV	CV
Male English Learner without Disabilities	cv	cv	cv	CV	CV
Male Non-English Learner with Disabilities	cv	cv	cv	CV	CV
Male Non-English Learner without Disabilities	cv	cv	CV	CV	CV
African-American	CV	cv	CV	CV	CV
African-American Students with Disabilities	CV	CV	CV	CV	CV
African-American Students without Disabilities	cv	cv	CV	CV	CV
African-American Non-English Learner	CV	cv	CV	CV	CV
African-American Non-English Learner with Disabilities	cv	cv	CV	CV	CV
African-American Non-English Learner without Disabilities	CV	CV	CV	CV	CV
African-American Female	CV	CV	CV	CV	CV
African-American Female with Disabilities	CV	cv	CV	cv	CV
African-American Female without Disabilities	CV	cv	CV	cv	CV
African-American Female Non-English Learner	cv	cv	cv	cv	cv
African-American Female Non-English Learner with Disabilities	cv	cv	cv	cv	cv
, another, and round in the recommendation of the second with Disabilities	•	.,	51	••	••

	2019-2020						
African-American Female Non-English Learner without Disabilities	cv	CV	CV	CV	cv		
African-American Male	CV	CV	CV	CV	CV		
African-American Male with Disabilities	CV	CV	cv	cv	cv		
African-American Male without Disabilities	CV	CV	CV	CV	CV		
African-American Male Non-English Learner	CV	CV	cv	cv	cv		
African-American Male Non-English Learner with Disabilities	CV	CV	cv	cv	cv		
African-American Male Non-English Learner without Disabilities	CV	CV	CV	cv	cv		
Hispanic	CV	CV	cv	cv	cv		
Hispanic Students with Disabilities	CV	CV	cv	cv	cv		
Hispanic Students without Disabilities	CV	CV	cv	cv	cv		
Hispanic English Learner	CV	CV	CV	CV	cv		
Hispanic Non-English Learner	CV	CV	CV	CV	CV		
Hispanic English Learner with Disabilities	cv	cv	cv	cv	CV		
Hispanic English Learner without Disabilities	CV	CV	CV	CV	CV		
Hispanic Non-English Learner with Disabilities	cv	cv	cv	cv	cv		
Hispanic Non-English Learner without Disabilities	cv	cv	cv	cv	CV		
Hispanic Female	cv	cv	cv	cv	CV		
Hispanic Female with Disabilities	cv	cv	cv	cv	CV		
Hispanic Female without Disabilities	cv	cv	cv	cv	cv		
Hispanic Female English Learner	cv	CV	CV	CV	CV		
Hispanic Female Non-English Learner	cv	CV	CV	CV	CV		
Hispanic Female English Learner without Disabilities	CV	cv	CV	CV	CV		
Hispanic Female Non-English Learner with Disabilities	cv	cv	cv	cv	cv		
Hispanic Female Non-English Learner without Disabilities	cv	CV	CV	CV	CV		
Hispanic Male	cv	CV	CV	CV	CV		
Hispanic Male with Disabilities	cv	CV	CV	CV	CV		
Hispanic Male without Disabilities	CV	cv	CV	cv	cv		
Hispanic Male English Learner	CV	CV	CV	cv	CV		
Hispanic Male Non-English Learner	CV	CV	CV	CV	CV		
Hispanic Male English Learner with Disabilities	CV	CV	CV	cv	CV		
Hispanic Male English Learner without Disabilities	CV	CV	CV	cv	CV		
Hispanic Male Non-English Learner with Disabilities	CV	CV	CV	CV	CV		
, ,	CV	CV	CV	CV	CV		
Hispanic Male Non-English Learner without Disabilities  Caucasian	CV	CV	CV	CV	CV		
Caucasian Students with Disabilities	CV	CV	CV	CV	CV		
Caucasian Students without Disabilities	CV	CV	CV	CV	CV		
Caucasian English Learner	CV	CV	CV	CV	CV		
Caucasian Non-English Learner	CV	CV	CV	CV	CV		
Caucasian English Learner without Disabilities	CV	CV	CV	CV	CV		
Caucasian Non-English Learner with Disabilities	CV	CV	CV	CV	CV		
Caucasian Non-English Learner without Disabilities	CV	CV	CV	CV	CV		
Caucasian Female	CV	CV	CV	CV	CV		
Caucasian Female with Disabilities	CV	cv	CV	CV	CV		



	2019-2020				
Caucasian Female without Disabilities	CV	cv	cv	CV	cv
Caucasian Female English Learner	CV	CV	CV	CV	cv
Caucasian Female Non-English Learner	CV	CV	CV	CV	cv
Caucasian Female English Learner without Disabilities	CV	CV	CV	CV	cv
Caucasian Female Non-English Learner with Disabilities	CV	CV	cv	cv	cv
Caucasian Female Non-English Learner without Disabilities	CV	CV	CV	CV	cv
Caucasian Male	CV	CV	CV	CV	cv
Caucasian Male with Disabilities	CV	CV	CV	CV	cv
Caucasian Male without Disabilities	CV	CV	cv	cv	cv
Caucasian Male Non-English Learner	CV	cv	cv	cv	cv
Caucasian Male Non-English Learner with Disabilities	CV	CV	CV	CV	cv
Caucasian Male Non-English Learner without Disabilities	CV	CV	CV	CV	cv



Van Buren School District - 1705000

	% Tested	% In Need of Support	% Close	% Ready	% Exceeds
All Grades Mathematics					
All	CV	CV	CV	CV	CV
Students with Disabilities	cv	cv	CV	CV	CV
Students without Disabilities	cv	cv	cv	cv	CV
English Learner	cv	CV	CV	CV	cv
Non-English Learner	cv	cv	cv	cv	CV
English Learner Students with Disabilities	cv	cv	CV	CV	CV
English Learner Students without Disabilities	CV	CV	CV	CV	CV
Non-English Learner Students with Disabilities	cv	cv	CV	CV	CV
Non-English Learner Students without Disabilities	cv	cv	cv	cv	CV
Female	cv	cv	CV	CV	CV
Female Students with Disabilities	CV	CV	CV	CV	CV
Female Students without Disabilities	cv	cv	CV	CV	CV
Female English Learner	cv	cv	CV	CV	CV
Female Non-English Learner	cv	cv	CV	CV	CV
Female English Learner without Disabilities	cv	cv	CV	CV	CV
Female Non-English Learner with Disabilities	cv	CV	CV	CV	CV
Female Non-English Learner without Disabilities	cv	CV	CV	CV	CV
Male	cv	cv	CV	CV	CV
Male Students with Disabilities	cv	cv	cv	cv	CV
Male Students without Disabilities	cv	CV	CV	CV	CV
Male English Learner	cv	CV	CV	CV	CV
Male Non-English Learner	cv	cv	CV	CV	cv
Male English Learner with Disabilities	cv	cv	cv	cv	cv
Male English Learner without Disabilities	cv	CV	CV	CV	CV
Male Non-English Learner with Disabilities	cv	cv	CV	CV	cv
Male Non-English Learner without Disabilities	cv	cv	CV	CV	cv
African-American	cv	cv	cv	cv	cv
African-American Students with Disabilities	cv	CV	CV	CV	CV
African-American Students without Disabilities	cv	cv	CV	CV	CV
African-American Non-English Learner	cv	cv	CV	CV	CV
African-American Non-English Learner with Disabilities	cv	cv	CV	cv	CV
African-American Non-English Learner without Disabilities	cv	cv	CV	CV	cv
African-American Female	cv	cv	CV	CV	cv
African-American Female with Disabilities	cv	cv	CV	CV	cv
African-American Female without Disabilities	cv	cv	CV	cv	CV
African-American Female Non-English Learner	cv	cv	CV	CV	CV
African-American Female Non-English Learner with Disabilities	cv	cv	cv	cv	cv

		2019-2020				
African-American Female Non-English Learner without Disabilities	cv	cv	cv	cv	cv	
African-American Male	CV	cv	cv	cv	cv	
African-American Male with Disabilities	cv	cv	cv	cv	cv	
African-American Male without Disabilities	CV	cv	cv	cv	cv	
African-American Male Non-English Learner	CV	cv	cv	cv	cv	
African-American Male Non-English Learner with Disabilities	cv	CV	CV	CV	cv	
African-American Male Non-English Learner without Disabilities	CV	cv	cv	cv	cv	
Hispanic	cv	cv	CV	CV	cv	
Hispanic Students with Disabilities	cv	cv	CV	CV	cv	
Hispanic Students without Disabilities	cv	cv	CV	CV	cv	
Hispanic English Learner	CV	cv	cv	cv	cv	
Hispanic Non-English Learner	cv	cv	cv	cv	cv	
Hispanic English Learner with Disabilities	cv	cv	cv	cv	cv	
Hispanic English Learner without Disabilities	cv	cv	cv	cv	cv	
Hispanic Non-English Learner with Disabilities	cv	CV	CV	CV	cv	
Hispanic Non-English Learner without Disabilities	cv	CV	CV	CV	cv	
Hispanic Female	cv	CV	CV	CV	cv	
Hispanic Female with Disabilities	cv	CV	CV	CV	cv	
Hispanic Female without Disabilities	cv	cv	CV	CV	cv	
Hispanic Female English Learner	CV	cv	cv	cv	cv	
Hispanic Female Non-English Learner	CV	cv	cv	cv	cv	
Hispanic Female English Learner without Disabilities	cv	cv	CV	CV	cv	
Hispanic Female Non-English Learner with Disabilities	cv	cv	CV	CV	cv	
Hispanic Female Non-English Learner without Disabilities	CV	cv	cv	cv	cv	
Hispanic Male	CV	cv	CV	CV	CV	
Hispanic Male with Disabilities	CV	cv	CV	CV	CV	
Hispanic Male without Disabilities	cv	cv	CV	CV	cv	
Hispanic Male English Learner	CV	cv	cv	cv	cv	
Hispanic Male Non-English Learner	cv	cv	CV	CV	cv	
Hispanic Male English Learner with Disabilities	CV	cv	CV	CV	CV	
Hispanic Male English Learner without Disabilities	cv	cv	CV	CV	cv	
Hispanic Male Non-English Learner with Disabilities	CV	cv	cv	cv	cv	
Hispanic Male Non-English Learner without Disabilities	cv	cv	CV	CV	cv	
Caucasian	CV	cv	cv	cv	cv	
Caucasian Students with Disabilities	CV	CV	CV	cv	CV	
Caucasian Students without Disabilities	cv	cv	cv	cv	CV	
Caucasian English Learner	cv	cv	cv	cv	CV	
Caucasian Non-English Learner	cv	cv	cv	cv	cv	
Caucasian English Learner without Disabilities	cv	cv	cv	cv	CV	
Caucasian Non-English Learner with Disabilities	cv	cv	cv	cv	CV	
Caucasian Non-English Learner without Disabilities	cv	cv	cv	cv	CV	
Caucasian Female						
	CV	CV	CV	CV	CV	



2010 2020					
		2019-20	20		
CV	cv	cv	CV	CV	
CV	cv	CV	CV	CV	
cv	cv	CV	CV	CV	
CV	CV	cv	cv	CV	
CV	CV	cv	cv	cv	
cv	cv	CV	CV	CV	
cv	cv	CV	CV	CV	
cv	cv	CV	CV	CV	
CV	CV	cv	cv	cv	
cv	cv	cv	cv	cv	
CV	CV	cv	cv	CV	
cv	cv	CV	CV	CV	
	cv cv cv cv cv cv cv cv	CV C	CV	CV C	



Van Buren School District - 1705000

			2019-2020		
	% Tested	% In Need of Support	% Close	% Ready	% Exceeds
All Grades Science					
All	cv	CV	cv	CV	CV
Students with Disabilities	CV	CV	cv	CV	CV
Students without Disabilities	CV	CV	CV	CV	CV
English Learner	CV	CV	cv	CV	CV
Non-English Learner	CV	CV	cv	CV	CV
English Learner Students with Disabilities	CV	CV	cv	CV	CV
English Learner Students without Disabilities	CV	CV	CV	CV	cv
Non-English Learner Students with Disabilities	CV	CV	cv	CV	CV
Non-English Learner Students without Disabilities	CV	CV	cv	CV	CV
Female	cv	CV	cv	CV	CV
Female Students with Disabilities	cv	CV	cv	CV	CV
Female Students without Disabilities	CV	CV	cv	CV	CV
Female English Learner	CV	CV	cv	CV	CV
Female Non-English Learner	CV	CV	cv	CV	CV
Female English Learner without Disabilities	CV	CV	cv	CV	CV
Female Non-English Learner with Disabilities	cv	CV	cv	CV	CV
Female Non-English Learner without Disabilities	cv	CV	cv	CV	CV
Male	CV	CV	cv	CV	CV
Male Students with Disabilities	CV	CV	cv	CV	CV
Male Students without Disabilities	CV	CV	cv	CV	CV
Male English Learner	cv	CV	cv	CV	CV
Male Non-English Learner	CV	CV	cv	CV	CV
Male English Learner with Disabilities	CV	CV	cv	CV	CV
Male English Learner without Disabilities	CV	CV	CV	CV	CV
Male Non-English Learner with Disabilities	CV	CV	CV	CV	CV
Male Non-English Learner without Disabilities	CV	CV	cv	CV	CV
African-American	CV	CV	cv	CV	CV
African-American Students with Disabilities	CV	CV	CV	CV	CV
African-American Students without Disabilities	CV	CV	CV	CV	CV
African-American Non-English Learner	CV	CV	CV	CV	CV
African-American Non-English Learner with Disabilities	CV	CV	CV	CV	CV
African-American Non-English Learner without Disabilities	CV	CV	CV	CV	CV
African-American Female	cv	CV	CV	CV	CV
African-American Female with Disabilities	CV	CV	CV	CV	CV
African-American Female without Disabilities	CV	CV	CV	CV	CV
African-American Female Non-English Learner	CV	CV	CV	CV	CV
African-American Female Non-English Learner with Disabilities	cv	cv	cv	cv	cv

		2019-2020				
African-American Female Non-English Learner without Disabilities	cv	CV	CV	CV	cv	
African-American Male	cv	cv	CV	cv	cv	
African-American Male with Disabilities	cv	cv	CV	cv	cv	
African-American Male without Disabilities	cv	cv	CV	cv	cv	
African-American Male Non-English Learner	cv	cv	CV	cv	cv	
African-American Male Non-English Learner with Disabilities	cv	cv	cv	cv	cv	
African-American Male Non-English Learner without Disabilities	cv	cv	CV	cv	cv	
Hispanic	cv	cv	CV	cv	cv	
Hispanic Students with Disabilities	cv	cv	CV	cv	cv	
Hispanic Students without Disabilities	cv	cv	CV	cv	cv	
Hispanic English Learner	CV	CV	CV	CV	cv	
Hispanic Non-English Learner	CV	CV	CV	CV	cv	
Hispanic English Learner with Disabilities	cv	CV	CV	CV	cv	
Hispanic English Learner without Disabilities	CV	CV	CV	CV	cv	
Hispanic Non-English Learner with Disabilities	CV	CV	cv	cv	cv	
Hispanic Non-English Learner without Disabilities	CV	CV	CV	cv	CV	
Hispanic Female	CV	CV	CV	cv	CV	
Hispanic Female with Disabilities	CV	CV	CV	cv	CV	
Hispanic Female without Disabilities	CV	CV	CV	cv	cv	
Hispanic Female English Learner	cv	cv	cv	cv	cv	
Hispanic Female Non-English Learner	cv	cv	cv	cv	cv	
Hispanic Female English Learner without Disabilities	cv	cv	cv	cv	cv	
Hispanic Female Non-English Learner with Disabilities	CV	cv	cv	cv	cv	
Hispanic Female Non-English Learner without Disabilities	cv	cv	CV	cv	cv	
Hispanic Male	cv	cv	CV	cv	cv	
Hispanic Male with Disabilities	cv	cv	CV	cv	cv	
Hispanic Male with Disabilities	CV	cv	CV	cv	cv	
Hispanic Male English Learner	CV	CV	CV	cv	CV	
Hispanic Male Non-English Learner	CV	CV	CV	cv	CV	
Hispanic Male English Learner with Disabilities	CV	CV	CV	cv	CV	
Hispanic Male English Learner without Disabilities	CV	CV	CV	cv	CV	
Hispanic Male Non-English Learner with Disabilities	CV	CV	CV	CV	CV	
, ,						
Hispanic Male Non-English Learner without Disabilities  Caucasian	cv	cv	cv	cv	cv	
Caucasian Students with Disabilities	CV	CV	CV	CV	CV	
Caucasian Students without Disabilities	CV	CV	CV	CV	CV	
Caucasian English Learner	CV	CV	CV	CV	CV	
Caucasian Non-English Learner	CV	CV	CV	CV	CV	
Caucasian English Learner without Disabilities	CV	CV	CV	CV	CV	
Caucasian Non-English Learner with Disabilities	CV	CV	CV	CV	CV	
Caucasian Non-English Learner without Disabilities	CV	CV	CV	CV	cv	
Caucasian Female	CV	CV	CV	CV	cv	
Caucasian Female with Disabilities	CV	cv	cv	cv	CV	



	2019-2020						
Caucasian Female without Disabilities	cv	cv	cv	CV	cv		
Caucasian Female English Learner	cv	cv	CV	CV	cv		
Caucasian Female Non-English Learner	cv	cv	CV	CV	cv		
Caucasian Female English Learner without Disabilities	cv	CV	cv	cv	cv		
Caucasian Female Non-English Learner with Disabilities	cv	CV	cv	cv	cv		
Caucasian Female Non-English Learner without Disabilities	cv	CV	cv	cv	cv		
Caucasian Male	cv	CV	cv	cv	cv		
Caucasian Male with Disabilities	cv	CV	cv	cv	cv		
Caucasian Male without Disabilities	cv	cv	CV	CV	cv		
Caucasian Male Non-English Learner	cv	cv	CV	CV	cv		
Caucasian Male Non-English Learner with Disabilities	cv	CV	cv	cv	cv		
Caucasian Male Non-English Learner without Disabilities	cv	cv	CV	CV	cv		



2019-2020 LEA# 1705030

Parkview Elementary School - 1705030

Van Buren School District - 1705000

**MODULE: Crosstab - Graduation Rates** 

	2019-2020
Four Year Graduation Rates	
Four Year Graduation Rates are not available.	



2019-2020 LEA# 1705030

Parkview Elementary School - 1705030

Van Buren School District - 1705000

**MODULE: Crosstab - Graduation Rates** 

	2013-2020
Five Year Graduation Rates	
Five Year Graduation Rates are not available.	



Van Buren School District - 1705000

MODULE: Crosstab - Growth

Parkview Elementary School - 1705030

	, 2019-2020						
	Mean Math VAS	Mean ELA VAS	Mean Content VAS	Mean Science VAS	Mean ELP VAS	Mean Content w/ELP VAS	
Grade 1							
All	cv	cv	cv	cv	cv	cv	
Students with Disabilities	cv	cv	cv	cv	CV	CV	
Students without Disabilities	cv	cv	cv	cv	CV	CV	
English Learner	cv	CV	CV	CV	CV	CV	
Non-English Learner	cv	cv	cv	CV	CV	cv	
English Learner Students with Disabilities	cv	cv	cv	CV	CV	CV	
English Learner Students without Disabilities	cv	cv	cv	CV	CV	CV	
Non-English Learner Students with Disabilities	CV	cv	cv	cv	cv	cv	
Non-English Learner Students without Disabilities	CV	CV	CV	CV	CV	CV	
Female	CV	CV	cv	CV	CV	cv	
Female Students with Disabilities	cv	CV	cv	CV	CV	CV	
Female Students without Disabilities	cv	CV	cv	cv	CV	cv	
Female English Learner	cv	CV	cv	cv	CV	cv	
Female Non-English Learner	cv	CV	cv	cv	CV	CV	
Female English Learner without Disabilities	cv	CV	cv	cv	CV	CV	
Female Non-English Learner with Disabilities	cv	CV	cv	cv	CV	CV	
Female Non-English Learner without Disabilities	cv	cv	cv	CV	CV	cv	
Male	cv	CV	cv	cv	CV	cv	
Male Students with Disabilities	cv	CV	cv	cv	CV	cv	
Male Students without Disabilities	cv	CV	cv	cv	CV	cv	
Male English Learner	cv	cv	cv	CV	CV	CV	
Male Non-English Learner	cv	cv	cv	CV	CV	CV	
Male English Learner with Disabilities	cv	cv	cv	CV	CV	cv	
Male English Learner without Disabilities	cv	cv	cv	CV	CV	cv	
Male Non-English Learner with Disabilities	cv	cv	cv	CV	CV	cv	
Male Non-English Learner without Disabilities	cv	cv	cv	CV	CV	cv	
African-American	cv	cv	cv	CV	CV	cv	
African-American Students with Disabilities	CV	cv	cv	cv	CV	cv	
African-American Students without Disabilities	CV	cv	CV	cv	CV	cv	
African-American Non-English Learner	CV	cv	cv	cv	CV	cv	
African-American Non-English Learner with Disabilities	CV	cv	cv	cv	CV	cv	
African-American Non-English Learner without Disabilities	CV	cv	cv	cv	CV	cv	
African-American Female	CV	CV	CV	CV	CV	CV	
African-American Female with Disabilities	CV	CV	CV	CV	CV	CV	
African-American Female without Disabilities	CV	CV	cv	CV	CV	CV	
African-American Female Non-English Learner	CV	CV	cv	CV	CV	CV	
African-American Female Non-English Learner with Disabilities	cv	cv	cv	cv	cv	CV	

				2019-2020		
African-American Female Non-English Learner without Disabilities	cv	CV	CV	CV	CV	cv
African-American Male	cv	cv	cv	cv	cv	CV
African-American Male with Disabilities	cv	cv	cv	cv	cv	CV
African-American Male without Disabilities	cv	cv	cv	cv	cv	CV
African-American Male Non-English Learner	cv	cv	cv	cv	cv	CV
African-American Male Non-English Learner with Disabilities	cv	cv	cv	cv	cv	CV
African-American Male Non-English Learner without Disabilities	cv	cv	cv	cv	cv	CV
Hispanic	cv	cv	cv	cv	cv	cv
Hispanic Students with Disabilities	cv	cv	cv	cv	cv	cv
Hispanic Students without Disabilities	cv	cv	cv	cv	cv	cv
Hispanic English Learner	cv	cv	cv	cv	cv	cv
Hispanic Non-English Learner	cv	cv	cv	cv	cv	cv
Hispanic English Learner with Disabilities	cv	cv	cv	cv	cv	cv
Hispanic English Learner without Disabilities	cv	cv	cv	cv	cv	cv
Hispanic Non-English Learner with Disabilities	cv	cv	cv	cv	cv	cv
Hispanic Non-English Learner without Disabilities	cv	cv	cv	cv	cv	cv
Hispanic Female	cv	cv	cv	cv	cv	cv
Hispanic Female with Disabilities	cv	cv	cv	cv	cv	CV
Hispanic Female without Disabilities	cv	cv	cv	cv	cv	cv
Hispanic Female English Learner	cv	cv	cv	cv	cv	cv
Hispanic Female Non-English Learner	cv	cv	cv	cv	cv	CV
Hispanic Female English Learner without Disabilities	cv	cv	cv	cv	cv	cv
Hispanic Female Non-English Learner with Disabilities	cv	cv	cv	cv	cv	cv
Hispanic Female Non-English Learner without Disabilities	cv	cv	cv	cv	cv	cv
Hispanic Male	cv	cv	cv	cv	cv	cv
Hispanic Male with Disabilities	cv	cv	cv	cv	cv	cv
Hispanic Male without Disabilities	cv	cv	cv	cv	cv	cv
Hispanic Male English Learner	cv	cv	cv	cv	cv	cv
Hispanic Male Non-English Learner	cv	cv	cv	cv	cv	cv
Hispanic Male English Learner with Disabilities	cv	cv	cv	cv	cv	cv
Hispanic Male English Learner without Disabilities	cv	CV	CV	CV	CV	CV
Hispanic Male Non-English Learner with Disabilities	cv	CV	CV	cv	CV	cv
Hispanic Male Non-English Learner without Disabilities	cv	CV	CV	CV	CV	CV
Caucasian	cv	CV	CV	CV	CV	CV
Caucasian Students with Disabilities	cv	CV	CV	CV	CV	CV
Caucasian Students without Disabilities	cv	CV	cv	CV	CV	CV
Caucasian English Learner	cv	CV	CV	cv	CV	cv
Caucasian Non-English Learner	cv	CV	CV	cv	CV	cv
Caucasian English Learner without Disabilities	cv	CV	CV	cv	CV	cv
Caucasian Non-English Learner with Disabilities	cv	cv	cv	cv	cv	cv
Caucasian Non-English Learner without Disabilities	cv	cv	cv	cv	cv	cv
Caucasian Female	cv	cv	cv	cv	cv	cv
Caucasian Female with Disabilities	cv	CV	CV	cv	CV	cv
Caucasian Female without Disabilities	cv	cv	cv	cv	cv	cv



			204	9-2020		
			201	5-2020		
Caucasian Female English Learner	cv	CV	CV	CV	CV	cv
Caucasian Female Non-English Learner	cv	CV	CV	CV	CV	cv
Caucasian Female English Learner without Disabilities	cv	CV	CV	CV	CV	cv
Caucasian Female Non-English Learner with Disabilities	cv	CV	CV	CV	CV	cv
Caucasian Female Non-English Learner without Disabilities	CV	CV	CV	CV	CV	CV
Caucasian Male	cv	CV	CV	CV	CV	CV
Caucasian Male with Disabilities	cv	CV	CV	CV	CV	CV
Caucasian Male without Disabilities	cv	CV	CV	CV	CV	cv
Caucasian Male Non-English Learner	cv	CV	CV	CV	CV	cv
Caucasian Male Non-English Learner with Disabilities	cv	CV	CV	CV	CV	cv
Caucasian Male Non-English Learner without Disabilities	cv	CV	CV	CV	CV	cv
	Mean Math VAS	Mean ELA VAS	Mean Content VAS	Mean Science VAS	Mean ELP VAS	Mean Content w/ELP VAS
Grade 2						
All	CV	cv	cv	CV	cv	cv
Students with Disabilities	cv	CV	CV	CV	CV	cv
Students without Disabilities	cv	CV	CV	CV	CV	cv
English Learner	cv	CV	CV	CV	CV	cv
Non-English Learner	cv	CV	CV	CV	CV	cv
English Learner Students with Disabilities	cv	CV	CV	CV	CV	cv
English Learner Students without Disabilities	cv	CV	cv	CV	CV	cv
Non-English Learner Students with Disabilities	cv	CV	CV	CV	CV	cv
Non-English Learner Students without Disabilities	cv	CV	CV	CV	CV	cv
Female	cv	CV	CV	CV	CV	cv
Female Students with Disabilities	cv	CV	cv	CV	CV	cv
Female Students without Disabilities	cv	CV	cv	CV	CV	cv
Female English Learner	cv	CV	cv	CV	CV	cv
Female Non-English Learner	cv	CV	CV	CV	CV	cv
Female English Learner without Disabilities	cv	CV	cv	CV	CV	cv
Female Non-English Learner with Disabilities	cv	CV	CV	CV	CV	cv
Female Non-English Learner without Disabilities	cv	CV	cv	CV	cv	cv
Male	cv	CV	CV	CV	CV	cv
Male Students with Disabilities	cv	CV	cv	cv	cv	cv
Male Students without Disabilities	cv	CV	cv	cv	cv	cv
Male English Learner	cv	CV	cv	cv	cv	cv
Male Non-English Learner	cv	cv	cv	cv	cv	cv
Male English Learner with Disabilities	cv	cv	cv	cv	cv	cv
Male English Learner without Disabilities	cv	cv	cv	cv	cv	cv
Male Non-English Learner with Disabilities	cv	cv	cv	cv	cv	cv
Male Non-English Learner without Disabilities	CV	cv	cv	cv	CV	cv
African-American	cv	cv	cv	cv	cv	cv
African-American Students with Disabilities	cv	CV	cv	cv	cv	cv
African-American Students without Disabilities	CV	cv	cv	cv	cv	cv

				2019-2020		
African-American Non-English Learner	cv	cv	cv	cv	cv	cv
African-American Non-English Learner with Disabilities	cv	cv	cv	cv	cv	cv
African-American Non-English Learner without Disabilities	cv	cv	cv	cv	cv	cv
African-American Female	cv	cv	cv	cv	cv	cv
African-American Female with Disabilities	cv	cv	cv	cv	cv	cv
African-American Female without Disabilities	cv	cv	cv	cv	cv	cv
African-American Female Non-English Learner	cv	cv	cv	cv	cv	cv
African-American Female Non-English Learner with Disabilities	cv	cv	cv	cv	cv	cv
African-American Female Non-English Learner without Disabilities	cv	cv	cv	cv	cv	cv
African-American Male	cv	cv	cv	cv	cv	cv
African-American Male with Disabilities	cv	cv	cv	cv	cv	cv
African-American Male without Disabilities	cv	cv	cv	cv	cv	cv
African-American Male Non-English Learner	cv	cv	cv	cv	cv	cv
African-American Male Non-English Learner with Disabilities	cv	cv	cv	cv	cv	cv
African-American Male Non-English Learner without Disabilities	cv	cv	cv	cv	cv	cv
Hispanic	cv	cv	cv	cv	cv	cv
Hispanic Students with Disabilities	cv	cv	cv	cv	cv	cv
Hispanic Students without Disabilities	cv	cv	cv	cv	cv	cv
Hispanic English Learner	cv	cv	cv	cv	cv	cv
Hispanic Non-English Learner	cv	cv	cv	cv	cv	cv
Hispanic English Learner with Disabilities	cv	cv	cv	cv	cv	cv
Hispanic English Learner without Disabilities	cv	cv	cv	cv	cv	cv
Hispanic Non-English Learner with Disabilities	cv	cv	cv	cv	cv	cv
Hispanic Non-English Learner without Disabilities	cv	cv	cv	cv	cv	cv
Hispanic Female	cv	cv	cv	cv	cv	cv
Hispanic Female with Disabilities	cv	cv	cv	cv	cv	cv
Hispanic Female without Disabilities	cv	cv	cv	cv	cv	cv
Hispanic Female English Learner	cv	cv	cv	cv	cv	cv
Hispanic Female Non-English Learner	cv	cv	cv	cv	cv	cv
Hispanic Female English Learner without Disabilities	cv	cv	cv	cv	cv	cv
Hispanic Female Non-English Learner with Disabilities	cv	cv	cv	CV	cv	cv
Hispanic Female Non-English Learner without Disabilities	cv	cv	cv	CV	cv	cv
Hispanic Male	cv	cv	cv	cv	cv	cv
Hispanic Male with Disabilities	cv	cv	cv	cv	cv	cv
Hispanic Male without Disabilities	cv	cv	cv	cv	cv	cv
Hispanic Male English Learner	cv	cv	cv	cv	cv	cv
Hispanic Male Non-English Learner	cv	cv	cv	cv	cv	cv
Hispanic Male English Learner with Disabilities	cv	cv	cv	cv	cv	cv
Hispanic Male English Learner without Disabilities	cv	cv	cv	cv	cv	cv
Hispanic Male Non-English Learner with Disabilities	cv	cv	cv	cv	cv	cv
Hispanic Male Non-English Learner without Disabilities	cv	cv	cv	cv	cv	cv
Caucasian	cv	cv	cv	cv	cv	cv
Caucasian Students with Disabilities	cv	cv	cv	cv	cv	cv
Caucasian Students without Disabilities	cv	cv	CV	cv	cv	cv

Male English Learner

			201	9-2020		
Caucasian English Learner	cv	cv	cv	cv	cv	cv
Caucasian Non-English Learner	cv	CV	cv	CV	cv	CV
Caucasian English Learner without Disabilities	cv	CV	cv	CV	cv	CV
Caucasian Non-English Learner with Disabilities	cv	CV	CV	CV	CV	cv
Caucasian Non-English Learner without Disabilities	cv	CV	CV	CV	CV	cv
Caucasian Female	cv	CV	CV	CV	CV	cv
Caucasian Female with Disabilities	CV	CV	CV	CV	CV	cv
Caucasian Female without Disabilities	CV	cv	cv	CV	cv	CV
Caucasian Female English Learner	cv	CV	cv	CV	cv	CV
Caucasian Female Non-English Learner	CV	CV	cv	CV	cv	CV
Caucasian Female English Learner without Disabilities	cv	CV	cv	CV	cv	CV
Caucasian Female Non-English Learner with Disabilities	cv	CV	cv	CV	cv	CV
Caucasian Female Non-English Learner without Disabilities	cv	CV	cv	CV	cv	CV
Caucasian Male	CV	CV	cv	CV	cv	CV
Caucasian Male with Disabilities	cv	CV	cv	CV	cv	CV
Caucasian Male without Disabilities	cv	CV	cv	CV	CV	CV
Caucasian Male Non-English Learner	cv	CV	cv	CV	CV	CV
Caucasian Male Non-English Learner with Disabilities	cv	CV	cv	CV	cv	CV
Caucasian Male Non-English Learner without Disabilities	cv	CV	cv	CV	CV	CV
	Mean Math VAS	Mean ELA VAS	Mean Content VAS	Mean Science VAS	Mean ELP VAS	Mean Content w/ELP VAS
Grade 3						
All	CV	CV	CV	CV	CV	CV
Students with Disabilities	CV	CV	CV	CV	CV	CV
Students without Disabilities	CV	CV	CV	CV	CV	CV
English Learner	CV	CV	CV	CV	CV	CV
Non-English Learner	cv	CV	CV	CV	CV	CV
English Learner Students with Disabilities	CV	CV	CV	CV	CV	CV
English Learner Students without Disabilities	CV	CV	CV	CV	CV	CV
Non-English Learner Students with Disabilities	CV	CV	CV	CV	CV	CV
Non-English Learner Students without Disabilities	CV	CV	CV	CV	CV	CV
Female	CV	CV	CV	CV	CV	CV
Female Students with Disabilities	CV	CV	CV	CV	CV	CV
Female Students without Disabilities	cv	CV	CV	CV	CV	CV
Female English Learner	CV	CV	cv	cv	CV	CV
Female Non-English Learner	CV	CV	cv	cv	CV	CV
Female English Learner without Disabilities	CV	CV	cv	cv	CV	CV
Female Non-English Learner with Disabilities	CV	CV	cv	cv	CV	CV
Female Non-English Learner without Disabilities	CV	CV	cv	cv	CV	CV
Male	CV	CV	cv	CV	cv	CV
Male Students with Disabilities	CV	cv	cv	cv	cv	cv
Male Students without Disabilities	cv	cv	cv	cv	cv	cv

CV

CV

			2040	2020		
			2019	-2020		
Male Non-English Learner	cv	cv	CV	cv	CV	CV
Male English Learner with Disabilities	CV	CV	CV	cv	CV	cv
Male English Learner without Disabilities	CV	CV	CV	CV	CV	cv
Male Non-English Learner with Disabilities	CV	CV	CV	CV	CV	cv
Male Non-English Learner without Disabilities	CV	CV	CV	CV	CV	cv
African-American	CV	CV	CV	CV	CV	cv
African-American Students with Disabilities	CV	CV	CV	CV	CV	cv
African-American Students without Disabilities	CV	CV	CV	CV	CV	cv
African-American Non-English Learner	CV	CV	CV	CV	CV	cv
African-American Non-English Learner with Disabilities	CV	CV	CV	CV	CV	cv
African-American Non-English Learner without Disabilities	CV	CV	CV	CV	CV	cv
African-American Female	cv	cv	CV	cv	CV	cv
African-American Female with Disabilities	cv	cv	CV	cv	CV	cv
African-American Female without Disabilities	CV	CV	CV	cv	CV	cv
African-American Female Non-English Learner	CV	CV	CV	cv	CV	cv
African-American Female Non-English Learner with Disabilities	CV	CV	CV	cv	CV	cv
African-American Female Non-English Learner without Disabilities	CV	CV	CV	cv	CV	cv
African-American Male	CV	CV	CV	cv	CV	cv
African-American Male with Disabilities	CV	CV	CV	cv	CV	cv
African-American Male without Disabilities	CV	CV	CV	cv	CV	cv
African-American Male Non-English Learner	CV	cv	CV	CV	CV	cv
African-American Male Non-English Learner with Disabilities	CV	CV	CV	cv	CV	cv
African-American Male Non-English Learner without Disabilities	CV	CV	CV	cv	CV	cv
Hispanic	CV	CV	CV	cv	CV	cv
Hispanic Students with Disabilities	CV	CV	CV	cv	CV	cv
Hispanic Students without Disabilities	CV	CV	CV	cv	CV	cv
Hispanic English Learner	CV	CV	CV	cv	CV	cv
Hispanic Non-English Learner	CV	CV	CV	cv	CV	cv
Hispanic English Learner with Disabilities	CV	CV	CV	cv	CV	cv
Hispanic English Learner without Disabilities	CV	CV	CV	cv	CV	cv
Hispanic Non-English Learner with Disabilities	CV	CV	CV	cv	CV	cv
Hispanic Non-English Learner without Disabilities	CV	CV	CV	cv	CV	cv
Hispanic Female	CV	CV	CV	cv	CV	cv
Hispanic Female with Disabilities	CV	CV	CV	cv	CV	cv
Hispanic Female without Disabilities	CV	CV	CV	cv	CV	cv
Hispanic Female English Learner	CV	CV	CV	cv	CV	cv
Hispanic Female Non-English Learner	CV	cv	CV	CV	CV	cv
Hispanic Female English Learner without Disabilities	CV	cv	cv	cv	CV	CV
Hispanic Female Non-English Learner with Disabilities	CV	cv	cv	cv	CV	CV
Hispanic Female Non-English Learner without Disabilities	CV	cv	cv	cv	CV	CV
Hispanic Male	CV	cv	CV	cv	CV	CV
Hispanic Male with Disabilities	cv	cv	cv	cv	cv	CV
Hispanic Male without Disabilities	cv	cv	cv	cv	cv	CV
Hispanic Male English Learner	CV	CV	CV	CV	CV	CV

			2019	9-2020		
Hispanic Male Non-English Learner	CV	cv	cv	cv	cv	cv
Hispanic Male English Learner with Disabilities	CV	CV	CV	cv	cv	cv
Hispanic Male English Learner without Disabilities	cv	CV	cv	cv	cv	cv
Hispanic Male Non-English Learner with Disabilities	CV	CV	cv	cv	CV	cv
Hispanic Male Non-English Learner without Disabilities	CV	CV	cv	cv	CV	cv
Caucasian	CV	CV	CV	cv	cv	CV
Caucasian Students with Disabilities	CV	CV	cv	cv	CV	cv
Caucasian Students without Disabilities	CV	CV	cv	cv	CV	CV
Caucasian English Learner	CV	CV	cv	cv	CV	CV
Caucasian Non-English Learner	CV	CV	CV	cv	cv	CV
Caucasian English Learner without Disabilities	CV	CV	CV	cv	cv	CV
Caucasian Non-English Learner with Disabilities	cv	CV	cv	cv	cv	cv
Caucasian Non-English Learner without Disabilities	cv	CV	cv	cv	cv	cv
Caucasian Female	CV	CV	CV	cv	cv	cv
Caucasian Female with Disabilities	cv	CV	cv	cv	cv	cv
Caucasian Female without Disabilities	CV	CV	cv	cv	CV	cv
Caucasian Female English Learner	CV	CV	CV	CV	CV	CV
Caucasian Female Non-English Learner	CV	CV	cv	cv	CV	cv
Caucasian Female English Learner without Disabilities	CV	CV	cv	cv	CV	CV
Caucasian Female Non-English Learner with Disabilities	CV	CV	cv	cv	CV	cv
Caucasian Female Non-English Learner without Disabilities	CV	CV	cv	cv	cv	cv
Caucasian Male	CV	CV	cv	cv	CV	cv
Caucasian Male with Disabilities	CV	cv	cv	cv	CV	cv
Caucasian Male without Disabilities	CV	cv	cv	cv	CV	cv
Caucasian Male Non-English Learner	CV	cv	cv	cv	cv	cv
Caucasian Male Non-English Learner with Disabilities	CV	CV	CV	cv	cv	CV
Caucasian Male Non-English Learner without Disabilities	cv	cv	cv	CV	CV	cv
	Mean Math VAS	Mean ELA VAS	Mean Content VAS	Mean Science VAS	Mean ELP VAS	Mean Content w/ELP VAS

	VAS	VAS	Content	Science VAS	VAS	Content w/ELP VAS
Grade 4						
All	CV	cv	cv	cv	cv	CV
Students with Disabilities	CV	CV	CV	CV	CV	cv
Students without Disabilities	CV	CV	CV	CV	CV	cv
English Learner	cv	cv	CV	CV	CV	CV
Non-English Learner	cv	cv	CV	CV	CV	CV
English Learner Students with Disabilities	CV	CV	CV	CV	CV	cv
English Learner Students without Disabilities	CV	CV	CV	CV	CV	cv
Non-English Learner Students with Disabilities	cv	cv	CV	CV	CV	CV
Non-English Learner Students without Disabilities	CV	CV	CV	CV	CV	cv
Female	cv	cv	cv	cv	cv	cv
Female Students with Disabilities	CV	CV	CV	CV	CV	cv
Female Students without Disabilities	cv	cv	cv	cv	CV	CV
Female English Learner	cv	CV	CV	CV	CV	CV

	<u></u>					
				2019-2020		
Female Non-English Learner	cv	cv	cv	cv	cv	cv
Female English Learner without Disabilities	cv	cv	cv	cv	cv	cv
Female Non-English Learner with Disabilities	cv	cv	cv	cv	cv	CV
Female Non-English Learner without Disabilities	cv	cv	cv	cv	cv	cv
Male	cv	cv	cv	cv	cv	cv
Male Students with Disabilities	cv	cv	cv	cv	cv	CV
Male Students without Disabilities	cv	cv	cv	cv	cv	cv
Male English Learner	cv	cv	cv	cv	cv	cv
Male Non-English Learner	cv	cv	cv	cv	cv	cv
Male English Learner with Disabilities	cv	cv	cv	cv	cv	cv
Male English Learner without Disabilities	cv	cv	cv	cv	cv	cv
Male Non-English Learner with Disabilities	cv	cv	cv	cv	cv	cv
Male Non-English Learner without Disabilities	cv	cv	cv	cv	cv	cv
African-American	cv	cv	cv	cv	cv	cv
African-American Students with Disabilities	cv	cv	cv	cv	cv	CV
African-American Students without Disabilities	cv	cv	cv	cv	cv	cv
African-American Non-English Learner	cv	cv	cv	cv	cv	cv
African-American Non-English Learner with Disabilities	cv	cv	cv	cv	cv	CV
African-American Non-English Learner without Disabilities	cv	cv	cv	cv	cv	cv
African-American Female	cv	cv	cv	cv	cv	cv
African-American Female with Disabilities	cv	cv	cv	cv	cv	cv
African-American Female without Disabilities	cv	cv	cv	cv	cv	cv
African-American Female Non-English Learner	cv	cv	cv	cv	cv	cv
African-American Female Non-English Learner with Disabilities	cv	cv	cv	cv	cv	cv
African-American Female Non-English Learner without Disabilities	cv	cv	cv	cv	cv	cv
African-American Male	cv	cv	cv	cv	cv	cv
African-American Male with Disabilities	cv	cv	cv	cv	cv	cv
African-American Male without Disabilities	cv	cv	cv	cv	cv	cv
African-American Male Non-English Learner	cv	cv	cv	cv	cv	CV
African-American Male Non-English Learner with Disabilities	cv	cv	cv	cv	cv	CV
African-American Male Non-English Learner without Disabilities	cv	cv	cv	cv	cv	cv
Hispanic	cv	cv	cv	cv	cv	cv
Hispanic Students with Disabilities	cv	cv	cv	cv	cv	CV
Hispanic Students without Disabilities	cv	cv	cv	cv	cv	CV
Hispanic English Learner	cv	cv	cv	cv	cv	CV
Hispanic Non-English Learner	cv	cv	cv	cv	cv	CV
Hispanic English Learner with Disabilities	cv	cv	cv	cv	cv	cv
Hispanic English Learner without Disabilities	cv	cv	cv	cv	cv	cv
Hispanic Non-English Learner with Disabilities	cv	cv	cv	cv	cv	cv
Hispanic Non-English Learner without Disabilities	cv	cv	cv	cv	cv	cv
Hispanic Female	cv	CV	CV	CV	CV	cv
Hispanic Female with Disabilities	cv	CV	CV	CV	CV	cv
Hispanic Female without Disabilities	cv	CV	CV	CV	CV	cv
Hispanic Female English Learner	cv	CV	CV	CV	CV	cv

			201	9-2020		
Hispanic Female Non-English Learner	CV	cv	cv	cv	cv	cv
Hispanic Female English Learner without Disabilities	CV	cv	cv	CV	CV	CV
Hispanic Female Non-English Learner with Disabilities	CV	cv	cv	cv	CV	CV
Hispanic Female Non-English Learner without Disabilities	CV	cv	cv	cv	CV	CV
Hispanic Male	CV	cv	cv	cv	CV	CV
Hispanic Male with Disabilities	CV	cv	cv	CV	CV	CV
Hispanic Male without Disabilities	CV	cv	CV	cv	CV	CV
Hispanic Male English Learner	CV	CV	CV	CV	CV	CV
Hispanic Male Non-English Learner	CV	CV	cv	CV	CV	CV
Hispanic Male English Learner with Disabilities	CV	cv	CV	cv	CV	CV
Hispanic Male English Learner without Disabilities	CV	CV	CV	CV	CV	CV
Hispanic Male Non-English Learner with Disabilities	CV	CV	CV	CV	CV	CV
Hispanic Male Non-English Learner without Disabilities	CV	CV	cv	CV	CV	CV
Caucasian	CV	cv	cv	cv	CV	CV
Caucasian Students with Disabilities	CV	cv	CV	cv	CV	CV
Caucasian Students without Disabilities	CV	cv	cv	cv	CV	CV
Caucasian English Learner	CV	cv	CV	cv	CV	CV
Caucasian Non-English Learner	CV	cv	cv	cv	CV	CV
Caucasian English Learner without Disabilities	CV	cv	cv	cv	CV	CV
Caucasian Non-English Learner with Disabilities	CV	cv	CV	cv	CV	CV
Caucasian Non-English Learner without Disabilities	CV	cv	cv	cv	cv	CV
Caucasian Female	CV	cv	CV	cv	CV	CV
Caucasian Female with Disabilities	CV	CV	cv	CV	CV	CV
Caucasian Female without Disabilities	CV	CV	cv	CV	CV	CV
Caucasian Female English Learner	CV	cv	CV	cv	CV	CV
Caucasian Female Non-English Learner	CV	CV	CV	CV	CV	CV
Caucasian Female English Learner without Disabilities	CV	CV	CV	CV	CV	CV
Caucasian Female Non-English Learner with Disabilities	CV	CV	CV	CV	CV	CV
Caucasian Female Non-English Learner without Disabilities	CV	cv	CV	cv	CV	CV
Caucasian Male	CV	cv	CV	cv	CV	CV
Caucasian Male with Disabilities	CV	CV	CV	CV	CV	CV
Caucasian Male without Disabilities	CV	CV	CV	CV	CV	CV
Caucasian Male Non-English Learner	CV	cv	cv	cv	CV	CV
Caucasian Male Non-English Learner with Disabilities	CV	cv	CV	cv	CV	CV
Caucasian Male Non-English Learner without Disabilities	CV	cv	CV	cv	CV	CV
	Mean Math VAS	Mean ELA VAS	Mean Content VAS	Mean Science VAS	Mean ELP VAS	Mean Content w/ELP VAS
Grade 5						
All	CV	CV	cv	CV	CV	CV
Students with Disabilities	CV	CV	cv	CV	CV	CV
Students without Disabilities	CV	CV	cv	CV	CV	CV
English Learner	CV	cv	CV	CV	CV	CV
Non-English Learner	cv	cv	cv	CV	cv	cv

English Learner Students with Disabilities  CV	cv
	cv
English Learner Students without Disabilities CV CV CV CV CV	
English Ecamer Students without Disabilities	CV
Non-English Learner Students with Disabilities CV CV CV CV CV	cv
Non-English Learner Students without Disabilities CV CV CV CV CV	cv
Female CV CV CV CV CV	cv
Female Students with Disabilities CV CV CV CV CV	cv
Female Students without Disabilities CV CV CV CV CV	cv
Female English Learner CV CV CV CV CV	cv
Female Non-English Learner CV CV CV CV CV	cv
Female English Learner without Disabilities CV CV CV CV CV	cv
Female Non-English Learner with Disabilities CV CV CV CV CV	cv
Female Non-English Learner without Disabilities CV CV CV CV CV	cv
Male CV CV CV CV CV	cv
Male Students with Disabilities CV CV CV CV CV	cv
Male Students without Disabilities CV CV CV CV CV	cv
Male English Learner CV CV CV CV CV	cv
Male Non-English Learner CV CV CV CV CV	cv
Male English Learner with Disabilities CV CV CV CV CV	cv
Male English Learner without Disabilities CV CV CV CV CV	cv
Male Non-English Learner with Disabilities CV CV CV CV CV	cv
Male Non-English Learner without Disabilities CV CV CV CV CV	cv
African-American CV CV CV CV CV	cv
African-American Students with Disabilities CV CV CV CV CV	cv
African-American Students without Disabilities CV CV CV CV CV	cv
African-American Non-English Learner CV CV CV CV CV	cv
African-American Non-English Learner with Disabilities CV CV CV CV CV	cv
African-American Non-English Learner without Disabilities CV CV CV CV CV	cv
African-American Female CV CV CV CV CV	cv
African-American Female with Disabilities CV CV CV CV CV	cv
African-American Female without Disabilities CV CV CV CV CV	cv
African-American Female Non-English Learner CV CV CV CV CV	CV
African-American Female Non-English Learner with Disabilities CV CV CV CV CV	CV
African-American Female Non-English Learner without Disabilities CV CV CV CV CV	cv
African-American Male CV CV CV CV CV	cv
African-American Male with Disabilities CV CV CV CV CV	cv
African-American Male without Disabilities CV CV CV CV CV	cv
African-American Male Non-English Learner CV CV CV CV CV	CV
African-American Male Non-English Learner with Disabilities CV CV CV CV CV	CV
African-American Male Non-English Learner without Disabilities CV CV CV CV CV	cv
Hispanic CV CV CV CV CV	cv
Hispanic Students with Disabilities CV CV CV CV CV	cv
Hispanic Students without Disabilities CV CV CV CV CV	CV
Hispanic English Learner CV CV CV CV CV	CV
Hispanic Non-English Learner CV CV CV CV CV	CV

				2019-2020		
Historia Fastish Lagracowith Disabilities	21	011			0),	01/
Hispanic English Learner with Disabilities	CV	CV	CV	CV	CV	CV
Hispanic English Learner without Disabilities	CV	CV	CV	CV	CV	CV
Hispanic Non-English Learner with Disabilities	CV	CV	CV	CV	CV	CV
Hispanic Non-English Learner without Disabilities	CV	CV	CV	CV	cv	cv
Hispanic Female	CV	cv	CV	cv	cv	cv
Hispanic Female with Disabilities	cv	CV	CV	CV	CV	cv
Hispanic Female without Disabilities	CV	CV	CV	CV	CV	cv
Hispanic Female English Learner	CV	CV	CV	CV	CV	cv
Hispanic Female Non-English Learner	cv	CV	CV	CV	CV	cv
Hispanic Female English Learner without Disabilities	CV	cv	CV	CV	CV	CV
Hispanic Female Non-English Learner with Disabilities	CV	cv	CV	CV	CV	CV
Hispanic Female Non-English Learner without Disabilities	cv	CV	CV	CV	CV	CV
Hispanic Male	cv	CV	CV	CV	CV	CV
Hispanic Male with Disabilities	cv	cv	CV	CV	CV	CV
Hispanic Male without Disabilities	cv	CV	CV	CV	CV	CV
Hispanic Male English Learner	cv	CV	CV	CV	CV	CV
Hispanic Male Non-English Learner	cv	cv	cv	cv	cv	cv
Hispanic Male English Learner with Disabilities	cv	cv	cv	cv	cv	cv
Hispanic Male English Learner without Disabilities	cv	cv	cv	cv	cv	cv
Hispanic Male Non-English Learner with Disabilities	cv	cv	cv	cv	cv	cv
Hispanic Male Non-English Learner without Disabilities	cv	cv	cv	cv	cv	cv
Caucasian	cv	cv	cv	cv	cv	cv
Caucasian Students with Disabilities	cv	cv	cv	cv	cv	cv
Caucasian Students without Disabilities	cv	cv	cv	cv	cv	cv
Caucasian English Learner	cv	cv	cv	cv	cv	cv
Caucasian Non-English Learner	cv	cv	cv	cv	cv	cv
Caucasian English Learner without Disabilities	cv	CV	cv	cv	cv	cv
Caucasian Non-English Learner with Disabilities	cv	cv	cv	cv	cv	cv
Caucasian Non-English Learner without Disabilities	cv	cv	cv	cv	cv	cv
Caucasian Female	cv	cv	cv	cv	cv	cv
Caucasian Female with Disabilities	cv	cv	cv	cv	cv	CV
Caucasian Female without Disabilities	cv	cv	cv	cv	cv	CV
Caucasian Female English Learner	CV	cv	cv	cv	cv	cv
Caucasian Female Non-English Learner	cv	cv	cv	cv	cv	cv
Caucasian Female English Learner without Disabilities	CV	cv	cv	cv	CV	cv
Caucasian Female Non-English Learner with Disabilities	cv	cv	cv	cv	CV	cv
Caucasian Female Non-English Learner without Disabilities	CV	CV	CV	CV	cv	cv
Caucasian Male	CV	CV	CV	CV	CV	cv
Caucasian Male with Disabilities	CV	cv	cv	cv	cv	cv
Caucasian Male without Disabilities	CV	cv	cv	cv	cv	cv
Caucasian Male Non-English Learner	cv	cv	cv	cv	cv	CV
Caucasian Male Non-English Learner with Disabilities	CV	CV	CV	CV	cv	CV
Caucasian Male Non-English Learner without Disabilities  Caucasian Male Non-English Learner without Disabilities	CV	cv	cv	cv	cv	CV
Caucasian maic Mon-English Ecanici without Disabilities	CV .	CV	CV	CV	CV	CV



	2019-2020						
	Mean Math VAS	Mean ELA VAS	Mean Content VAS	Mean Science VAS	Mean ELP VAS	Mean Content w/ELP VAS	
All Grades							
All	cv	CV	CV	cv	cv	CV	
Students with Disabilities	cv	CV	CV	cv	cv	cv	
Students without Disabilities	cv	CV	CV	cv	cv	cv	
English Learner	cv	CV	cv	cv	cv	CV	
Non-English Learner	cv	CV	cv	cv	cv	CV	
English Learner Students with Disabilities	cv	CV	CV	cv	cv	cv	
English Learner Students without Disabilities	cv	CV	cv	cv	cv	CV	
Non-English Learner Students with Disabilities	cv	CV	cv	cv	CV	cv	
Non-English Learner Students without Disabilities	cv	cv	cv	cv	CV	CV	
Female	cv	CV	cv	cv	cv	CV	
Female Students with Disabilities	cv	CV	cv	cv	CV	cv	
Female Students without Disabilities	cv	CV	cv	cv	cv	CV	
Female English Learner	cv	CV	cv	cv	CV	cv	
Female Non-English Learner	cv	CV	CV	cv	cv	cv	
Female English Learner without Disabilities	cv	CV	CV	cv	cv	cv	
Female Non-English Learner with Disabilities	cv	CV	CV	cv	cv	cv	
Female Non-English Learner without Disabilities	cv	CV	cv	cv	cv	CV	
Male	cv	CV	CV	cv	cv	cv	
Male Students with Disabilities	cv	CV	cv	cv	cv	CV	
Male Students without Disabilities	cv	CV	cv	cv	CV	cv	
Male English Learner	cv	cv	cv	cv	CV	CV	
Male Non-English Learner	cv	CV	cv	cv	CV	cv	
Male English Learner with Disabilities	cv	CV	cv	cv	CV	cv	
Male English Learner without Disabilities	cv	CV	cv	cv	CV	cv	
Male Non-English Learner with Disabilities	cv	cv	cv	cv	CV	CV	
Male Non-English Learner without Disabilities	cv	CV	cv	cv	CV	cv	
African-American	cv	CV	cv	cv	cv	CV	
African-American Students with Disabilities	cv	CV	cv	cv	CV	cv	
African-American Students without Disabilities	cv	cv	cv	cv	CV	CV	
African-American Non-English Learner	cv	CV	CV	cv	cv	CV	
African-American Non-English Learner with Disabilities	cv	CV	CV	cv	cv	CV	
African-American Non-English Learner without Disabilities	cv	cv	CV	CV	cv	CV	
African-American Female	cv	CV	CV	cv	cv	CV	
African-American Female with Disabilities	cv	CV	CV	cv	cv	CV	
African-American Female without Disabilities	cv	CV	CV	cv	cv	CV	
African-American Female Non-English Learner	cv	CV	cv	cv	CV	CV	
African-American Female Non-English Learner with Disabilities	cv	cv	CV	cv	cv	CV	
African-American Female Non-English Learner without Disabilities	cv	CV	CV	cv	cv	CV	
African-American Male	cv	CV	CV	cv	cv	CV	
African-American Male with Disabilities	cv	CV	CV	CV	cv	CV	

				2019-2020		
African-American Male without Disabilities	cv	cv	cv	cv	cv	CV
African-American Male Non-English Learner	cv	cv	cv	cv	cv	CV
African-American Male Non-English Learner with Disabilities	CV	CV	cv	CV	CV	cv
African-American Male Non-English Learner without Disabilities	cv	cv	cv	cv	cv	CV
Hispanic	CV	CV	cv	CV	CV	cv
Hispanic Students with Disabilities	CV	CV	cv	CV	CV	CV
Hispanic Students without Disabilities	CV	CV	cv	CV	CV	cv
Hispanic English Learner	cv	cv	cv	CV	cv	cv
Hispanic Non-English Learner	cv	cv	cv	cv	cv	CV
Hispanic English Learner with Disabilities	cv	cv	cv	CV	cv	cv
Hispanic English Learner without Disabilities	cv	cv	cv	CV	cv	cv
Hispanic Non-English Learner with Disabilities	cv	cv	cv	CV	cv	cv
Hispanic Non-English Learner without Disabilities	cv	cv	cv	cv	cv	CV
Hispanic Female	cv	cv	cv	cv	cv	CV
Hispanic Female with Disabilities	cv	cv	cv	cv	cv	CV
Hispanic Female without Disabilities	cv	cv	cv	cv	cv	CV
Hispanic Female English Learner	cv	cv	cv	cv	cv	CV
Hispanic Female Non-English Learner	CV	CV	cv	CV	CV	cv
Hispanic Female English Learner without Disabilities	CV	CV	cv	CV	CV	cv
dispanic Female Non-English Learner with Disabilities	CV	CV	cv	CV	CV	cv
dispanic Female Non-English Learner without Disabilities	cv	CV	cv	CV	CV	CV
Hispanic Male	CV	CV	cv	CV	CV	CV
dispanic Male with Disabilities	CV	CV	cv	CV	CV	cv
	CV	CV	cv	CV	CV	cv
	cv	CV	cv	CV	CV	CV
Hispanic Male Non-English Learner	CV	CV	CV	CV	CV	cv
dispanic Male English Learner with Disabilities	CV	CV	cv	CV	CV	CV
dispanic Male English Learner without Disabilities	CV	CV	CV	CV	CV	cv
Hispanic Male Non-English Learner with Disabilities	cv	CV	cv	cv	CV	CV
Hispanic Male Non-English Learner without Disabilities	CV	CV	CV	CV	CV	CV
Caucasian	CV	CV	cv	CV	CV	CV
Caucasian Students with Disabilities	CV	CV	cv	CV	CV	CV
Caucasian Students without Disabilities	CV	CV	CV	CV	CV	cv
Caucasian English Learner	CV	CV	CV	CV	CV	cv
Caucasian Non-English Learner	cv	CV	CV	CV	CV	CV
Caucasian English Learner without Disabilities	cv	CV	CV	CV	CV	CV
Caucasian Non-English Learner with Disabilities	cv	CV	CV	CV	CV	CV
Caucasian Non-English Learner without Disabilities	cv	cv	cv	cv	cv	CV
Caucasian Female	cv	cv	cv	cv	cv	CV
Caucasian Female with Disabilities	cv	cv	cv	cv	cv	CV
· · · · · · · · · · · · · · · · · · ·						
· · · · · · · · · · · · · · · · · · ·						
aucasian Female without Disabilities aucasian Female English Learner aucasian Female Non-English Learner aucasian Female English Learner without Disabilities	cv cv cv	cv cv cv	cv cv cv	cv cv cv	cv cv cv	cv cv cv



		2019-2020						
Caucasian Female Non-English Learner with Disabilities	cv	cv	cv	cv	cv	cv		
Caucasian Female Non-English Learner without Disabilities	cv	cv	cv	cv	cv	cv		
Caucasian Male	cv	cv	cv	CV	CV	CV		
Caucasian Male with Disabilities	cv	cv	cv	CV	CV	CV		
Caucasian Male without Disabilities	cv	CV	cv	cv	cv	cv		
Caucasian Male Non-English Learner	cv	cv	cv	CV	CV	CV		
Caucasian Male Non-English Learner with Disabilities	cv	CV	cv	cv	cv	cv		
Caucasian Male Non-English Learner without Disabilities	cv	cv	cv	cv	cv	cv		

