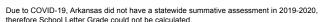




Rena Elementary School

School Report Card 2019-2020 720 Rena Rd | Van Buren, AR 72956 479-471-0000





Principal Joyce Sanders Superintendent Harold Jeffscoat



The Purpose of the Report Card

The Report Card is a comprehensive report of state and federal accountability and additional reporting requirements. The Report Card is comprised of the School Report Card (state and federal reporting), ESSA School Index (federal accountability), Discipline Act 1015 of 2017 (state reporting), and Waivers. All stakeholders have access to aggregate data, data disaggregated by subgroups and grade levels (where applicable), and comparisons of schools, district, and state. The ESSA law in Section 1111(h)(1)(C)(i) requires states to report, "A clear and concise description of the State's accountability system. The State Accountability System empowers the State and public school districts to assess the effectiveness of student-focused education using multiple factors, measures, and indicators of student achievement and school quality, rather than relying solely on an annual statewide assessment. Stakeholders are encouraged to examine the Report Card and engage in communication with local schools and district.

Overview of the State's accountability system under Title I

Arkansas' ESSA plan was approved January 18, 2018. In this plan, Arkansas utilizes a summative (one final score) accountability system based on the following indicators: weighted achievement, value-added growth and English learner progress toward English language proficiency, cohort graduation rates, and school quality and student success. Arkansas's system is known as the ESSA School Index. As per stakeholder request, the indicators are weighted as noted in https://dese.ade.arkansas.gov/Files/20201126143234_What_is_the_ESSA_School_Index.pdf (https://dese.ade.arkansas.gov/Files/20201126143234_What_is_the_ESSA_School_Index.pdf) The full ESSA School Index report for each school is located in Report Card - ESSA School Index.

Reporting the N-Size and Subgroup Membership

The ESSA law in Section 1111(h)(1)(C)(i)(l); seeks to determine how many students must be in a group for the data to be used for accountability. Arkansas uses an n size of 15 students to identify student subgroups. This means a school must have a minimum of 15 students in a subgroup to be held accountable for that subgroup. Arkansas reports on six subgroups of students including Black/African American, Hispanic/Latino, White, English Learners, Low-Income, and Special Education as required under federal requirements of Every Student Succeeds Act (ESSA). Arkansas will also report on additional subgroups of students including Gifted and Talented, Military Dependents, Foster, Homeless, and former English Learners in the School Report Card. The ESSA School Index identifies scores for each of the six subgroups of students are available under the School Rating tab (Accountability at-a-Glance Report) and on the ESSA School Index Report under the Reports tab.

Arkansas is committed to student privacy therefore n size of 10 is used for reporting. "N<10" is shown instead of a value if there are fewer than ten students in a subgroup. "RV" is Restricted Value. "RV" is used instead of a value so that information identifiable for individual students will not be shown.

How does the state differentiate to support public schools?

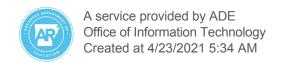
Arkansas is committed to supporting local education agencies to ensure all students are college, career and community ready. Arkansas's approved ESSA plan explains that in addition to supporting all districts and schools, the state will also differentiate support to schools in need of comprehensive support and improvement and schools in need of targeted support and improvement.

Arkansas offers support to schools that are in need of support for consistently underperforming subgroups.

The ESSA law in Section 1111 (h)(1)(C)(i)(IV)(cc) requires states to define consistently underperforming subgroup, as any subgroup, pursuant to ESEA Section 1111(C)(3), in any school that scores at or below the bottom one percent in each of the three prior years. Effective 2018-2019 and annually thereafter, Arkansas will identify schools with one or more subgroups that meet the above definition of consistently underperforming for Targeted Support and Improvement. In addition, ADE provides a statistical report annually that is posted on the Informational Documents webpage under the column Business Rules and Statistics on the ADE website at https://dese.ade.arkansas.gov/Offices/public-school-accountability/every-student-succeeds-act-essa/-informational-documents (https://dese.ade.arkansas.gov/Offices/public-school-accountability/every-student-succeeds-act-essa/-informational-documents).

Arkansas Identifies schools in need of comprehensive support and improvement (CSI).

The ESSA law in Section 1111 (h)(1)(C)(i)(IV)(dd) requires states to identify schools for comprehensive support and Improvement (CSI). (1) All schools will be assigned to one of three grade spans based on each school's grade configuration. (2) Schools receiving Title I, Part A funds will be ranked by ESSA School Index score within their respective grade span will be identified as in need of comprehensive support and improvement. (4) Arkansas will identify schools in need of comprehensive support and improvement in 2018-2019 and every three years thereafter.





Arkansas Identified schools can exit from comprehensive support and improvement.

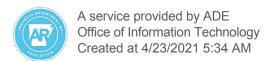
Section 1111 (h)(1)(C)(i)(VI) of the ESSA Law examines how identified schools can exit from comprehensive support and improvement to demonstrate continued progress by exhibiting an upward trend on the ESSA School Index for two or more years and meet or exceed the ESSA School Index score that initially led to identification (the 5% cut score). High schools will be exited from comprehensive support and improvement services after three years if the schools' four-year Adjusted Cohort Graduation Rate is greater than 66.667 percent.

Arkansas schools that have been identified as additional targeted support schools can exit.

Beginning in 2018-2019 (and every three years thereafter), schools will be identified in need of additional targeted support. Arkansas's exit criteria requires the school to demonstrate continued progress by exhibiting an upward trend on the ESSA School Index for two or more years for each identified subgroup of students and meet or exceed the ESSA School Index score that initially led to identification (the 5% cut score).



MODULE: Ac	hievement																			
				2017-201						2018-201							2019-202			
	% Tested 2019-2020	In Need of Support	Close	Ready	Exceeding	Ready or Exceeding	In Need of Support	Close	Ready	Exceeding	Ready or Exceeding	District Avg Ready or Exceeding	State Avg Ready or Exceeding	In Need of Support	Close	Ready	Exceeding	Ready or Exceeding	District Avg Ready or Exceeding	State Avg Ready or Exceeding
All Grades Al	I Students	Reading																		
All Students Percentage of Students	cv						25.82	26.64	22.13	25.41	47.54		41.27	cv	cv	cv	CV	cv		cv
3rd Grade En	glish Lang	uage Arts (I	ELA)																	
All Students Percentage of Students	cv	42.67	16.00	21.33	20.00	41.33	17.11	19.74	30.26	32.89	63.16	37.29	41.00	cv	cv	cv	CV	cv		cv
All Students Nu Students	mber of	32	12	16	15	31	13	15	23	25	48			cv	cv	CV	CV	cv		
African American	cv	N<10	N<10	N<10	N<10	N<10	N<10	N<10	N<10	N<10	N<10	41.67	23.40	CV	cv	cv	CV	cv		cv
Hispanic	cv	N<10	N<10	N<10	N<10	N<10	RV	RV	25.00	16.67	41.67	27.63	34.25	cv	cv	cv	CV	CV		cv
Caucasian	cv	42.62	16.39	21.31	19.67	40.98	RV	RV	33.96	32.08	66.04	38.65	48.23	CV	CV	cv	CV	CV		cv
Economically Disadvantaged	cv	57.50	RV	RV	12.50	32.50	RV	RV	28.57	22.86	51.43	30.07	32.57	CV	cv	CV	CV	CV		CV
Non- Economically Disadvantaged	cv	RV	RV	22.86	28.57	51.43	RV	RV	31.71	41.46	73.17	50.60	59.50	cv	cv	cv	cv	CV		CV
Students with Disabilities	cv	N<10	N<10	N<10	N<10	N<10	RV	RV	40.00	<5%	40.00	14.61	14.51	cv	cv	cv	cv	CV		cv
Students without Disabilities	cv	37.88	16.67	22.73	22.73	45.45	15.15	18.18	28.79	37.88	66.67	42.56	45.59	cv	cv	cv	cv	CV		cv
Students with the assessment: Nu	-	-	e disabilities	who take ar	alternate	RV (RV %)							RV (RV %)							CV (CV %)
Current English Learners (EL)	cv	RV	RV	20.00	20.00	40.00	N<10	N<10	N<10	N<10	N<10	22.64	33.45	CV	cv	cv	cv	CV		CV
Non-English Learners (includes Former EL Monitored 1-4 years)	cv	43.08	15.38	21.54	20.00	41.54	14.93	19.40	31.34	34.33	65.67	39.14	42.09	cv	cv	cv	cv	cv		cv
Former English Learner (Monitored 1-4 years)	cv											28.57		cv	cv	CV	cv	cv		cv
Recently Arrived Indicators: Num	-		Excluded fr	om Accounta	ability	RV (RV %)							RV (RV %)							(%)
Homeless	cv											0.00		cv	cv	cv	cv	cv		cv
Children in Foster Care	cv	N<10	N<10	N<10	N<10	N<10	N<10	N<10	N<10	N<10	N<10	0.00	28.19	cv	cv	cv	CV	CV		CV






				2017-201	8					2018-201	9						2019-202	0		
	% Tested 2019-2020	In Need of Support	Close	Ready	Exceeding	Ready or Exceeding	In Need of Support	Close	Ready	Exceeding	Ready or Exceeding	District Avg Ready or Exceeding	State Avg Ready or Exceeding	In Need of Support	Close	Ready	Exceeding	Ready or Exceeding	District Avg Ready or Exceeding	State Avg Ready or Exceeding
Children with Parent that is Military Connected	cv	N<10	N<10	N<10	N<10	N<10	N<10	N<10	N<10	N<10	N<10	50.00	51.21	cv	cv	cv	cv	cv		cv
Gifted and Talented	cv	N<10	N<10	N<10	N<10	N<10	RV	RV	30.77	61.54	92.31	91.43	88.38	cv	cv	cv	CV	CV		CV
Female Students	cv	40.00	RV	28.57	RV	45.71	RV	RV	28.57	38.10	66.67	40.93	46.06	cv	cv	CV	CV	cv		CV
Male Students	cv	45.00	RV	RV	22.50	37.50	RV	RV	32.35	26.47	58.82	32.86	36.21	CV	CV	CV	CV	CV		cv
Migrant	cv											100.00		cv	CV	cv	cv	cv		cv



	mevement																			
				2017-201	18					2018-201							2019-202	0		
	% Tested 2019-2020	In Need of Support	Close	Ready	Exceeding	Ready or Exceeding	In Need of Support	Close	Ready	Exceeding	Ready or Exceeding	District Avg Ready or Exceeding	State Avg Ready or Exceeding	In Need of Support	Close	Ready	Exceeding	Ready or Exceeding	District Avg Ready or Exceeding	State Avg Ready or Exceeding
3rd Grade Ma																				
All Students Percentage of Students	cv	RV	RV	37.33	28.00	65.33	RV	RV	35.53	42.11	77.63	59.11	61.47	CV	cv	CV	cv	cv		cv
All Students Nun Students	mber of	RV	RV	28	21	49	RV	RV	27	32	59			cv	cv	CV	cv	cv		
African American	CV	N<10	N<10	N<10	N<10	N<10	N<10	N<10	N<10	N<10	N<10	66.67	42.53	CV	cv	CV	CV	cv		CV
Hispanic	CV	N<10	N<10	N<10	N<10	N<10	RV	RV	58.33	8.33	66.67	46.05	54.19	cv	CV	CV	CV	CV		CV
Caucasian	cv	RV	RV	37.70	27.87	65.57	RV	RV	32.08	45.28	77.36	60.43	69.28	cv	CV	CV	CV	CV		CV
Economically Disadvantaged	CV	RV	35.00	RV	27.50	52.50	RV	RV	40.00	28.57	68.57	50.33	53.69	cv	cv	CV	CV	CV		CV
Non- Economically Disadvantaged	CV	RV	RV	51.43	28.57	80.00	RV	RV	31.71	53.66	85.37	75.30	78.53	cv	cv	cv	cv	cv		cv
Students with Disabilities	cv	N<10	N<10	N<10	N<10	N<10	RV	RV	30.00	20.00	50.00	25.84	24.28	cv	cv	CV	CV	CV		CV
Students without Disabilities	CV	RV	RV	39.39	31.82	71.21	RV	RV	36.36	45.45	81.82	66.84	67.92	cv	cv	CV	cv	cv		cv
Students with the assessment: Nu	-	-	disabilities	who take ar	alternate	RV (RV %)							RV (RV %)							CV (CV %)
Current English Learners (EL)	cv	RV	RV	20.00	30.00	50.00	N<10	N<10	N<10	N<10	N<10	49.06	53.06	CV	cv	CV	cv	cv		cv
Non-English Learners (includes Former EL Monitored 1-4 years)	cv	RV	RV	40.00	27.69	67.69	RV	RV	34.33	44.78	79.10	60.38	62.68	cv	cv	cv	cv	cv		cv
Former English Learner (Monitored 1-4 years)	cv											42.86		cv	cv	cv	cv	cv		cv
Recently Arrived Indicators: Numb	-		Excluded fr	rom Accounta	ability	RV (RV %)							RV (RV %)							(%)
Homeless	cv											33.33		cv	cv	cv	cv	cv		cv
Children in Foster Care	cv	N<10	N<10	N<10	N<10	N<10	N<10	N<10	N<10	N<10	N<10	0.00	46.28	cv	cv	cv	cv	CV		CV
Children with Parent that is Military Connected	cv	N<10	N<10	N<10	N<10	N<10	N<10	N<10	N<10	N<10	N<10	66.67	74.17	cv	cv	cv	cv	cv		CV





				2017-201	8					2018-201	9						2019-202	0		
	% Tested 2019-2020	In Need of Support	Close	Ready	Exceeding	Ready or Exceeding	In Need of Support	Close	Ready	Exceeding	Ready or Exceeding	District Avg Ready or Exceeding	State Avg Ready or Exceeding	In Need of Support	Close	Ready	Exceeding	Ready or Exceeding	District Avg Ready or Exceeding	State Avg Ready or Exceeding
Gifted and Talented	cv	N<10	N<10	N<10	N<10	N<10	RV	RV	7.69	92.31	>95%	97.14	96.56	cv	cv	cv	cv	cv		cv
Female Students	cv	RV	RV	37.14	31.43	68.57	RV	RV	33.33	47.62	80.95	60.23	62.75	cv	cv	cv	cv	cv		CV
Male Students	cv	RV	RV	37.50	25.00	62.50	RV	RV	38.24	35.29	73.53	57.75	60.26	cv	CV	cv	cv	cv		cv
Migrant	CV											100.00		cv	cv	CV	CV	CV		CV



MODULE: Ac	hievement																			
										2018-201							2019-202			
	% Tested 2019-2020	In Need of Support	Close	Ready	Exceeding	Ready or Exceeding	In Need of Support	Close	Ready	Exceeding	Ready or Exceeding	District Avg Ready or Exceeding	State Avg Ready or Exceeding	In Need of Support	Close	Ready	Exceeding	Ready or Exceeding	District Avg Ready or Exceeding	State Avg Ready or Exceeding
3rd Grade Sci																				
All Students Percentage of Students	cv	49.33	RV	21.33	RV	38.67	30.26	22.37	18.42	28.95	47.37	34.04	39.11	cv	cv	cv	cv	cv		cv
All Students Nur Students	mber of	37	RV	16	RV	29	23	17	14	22	36			cv	cv	CV	CV	CV		
African American	cv	N<10	N<10	N<10	N<10	N<10	N<10	N<10	N<10	N<10	N<10	33.33	18.73	cv	cv	cv	cv	cv		CV
Hispanic	cv	N<10	N<10	N<10	N<10	N<10	RV	RV	16.67	8.33	25.00	19.48	29.68	CV	CV	CV	CV	CV		CV
Caucasian	cv	49.18	RV	21.31	RV	37.70	30.19	18.87	18.87	32.08	50.94	36.20	48.17	CV	CV	CV	cv	cv		CV
Economically Disadvantaged	cv	65.00	RV	RV	12.50	30.00	40.00	RV	RV	17.14	37.14	25.16	30.43	cv	cv	cv	CV	cv		CV
Non- Economically Disadvantaged	cv	31.43	RV	RV	22.86	48.57	RV	RV	17.07	39.02	56.10	50.30	58.17	cv	cv	CV	cv	CV		CV
Students with Disabilities	cv	N<10	N<10	N<10	N<10	N<10	RV	RV	<5%	10.00	10.00	11.24	14.16	cv	cv	cv	cv	cv		CV
Students without Disabilities	cv	43.94	RV	22.73	RV	42.42	22.73	24.24	21.21	31.82	53.03	39.32	43.44	cv	cv	cv	cv	cv		cv
Students with the assessment: Nu	-	-	e disabilities	who take ar	alternate	RV (RV %)							RV (RV %)							CV (CV %)
Current English Learners (EL)	cv	RV	RV	20.00	20.00	40.00	N<10	N<10	N<10	N<10	N<10	18.87	28.20	cv	cv	cv	cv	CV		cv
Non-English Learners (includes Former EL Monitored 1-4 years)	cv	49.23	RV	21.54	RV	38.46	28.36	23.88	17.91	29.85	47.76	35.95	40.69	cv	cv	cv	CV	cv		cv
Former English Learner (Monitored 1-4 years)	cv											28.57		cv	cv	cv	cv	cv		cv
Recently Arrived Indicators: Number	-		Excluded fr	om Accounta	ability	RV (RV %)							RV (RV %)							(%)
Homeless	cv											0.00		CV	CV	CV	cv	cv		CV
Children in Foster Care	cv	N<10	N<10	N<10	N<10	N<10	N<10	N<10	N<10	N<10	N<10	0.00	28.34	cv	cv	CV	cv	CV		cv
Children with Parent that is Military Connected	cv	N<10	N<10	N<10	N<10	N<10	N<10	N<10	N<10	N<10	N<10	50.00	52.32	cv	cv	cv	cv	cv		cv



				2017-201	18					2018-201	9						2019-202	0		
	% Tested 2019-2020	In Need of Support	Close	Ready	Exceeding	Ready or Exceeding	In Need of Support	Close	Ready	Exceeding	Ready or Exceeding	District Avg Ready or Exceeding	State Avg Ready or Exceeding	In Need of Support	Close	Ready	Exceeding	Ready or Exceeding	District Avg Ready or Exceeding	State Avg Ready or Exceeding
Gifted and Talented	cv	N<10	N<10	N<10	N<10	N<10	RV	RV	23.08	69.23	92.31	94.29	87.58	cv	cv	cv	cv	cv		cv
Female Students	cv	48.57	RV	RV	17.14	40.00	28.57	RV	RV	35.71	47.62	33.08	38.62	cv	cv	cv	cv	cv		cv
Male Students	cv	50.00	RV	RV	17.50	37.50	32.35	RV	RV	20.59	47.06	35.21	39.57	cv	cv	cv	cv	cv		cv
Migrant	cv											0.00		cv	cv	CV	CV	CV		CV



MODULE: Ac	hievement							<u> </u>				<u> </u>								
				2017-201						2018-201							2019-202	0		
	% Tested 2019-2020	In Need of Support	Close	Ready	Exceeding	Ready or Exceeding	In Need of Support	Close	Ready	Exceeding	Ready or Exceeding	District Avg Ready or Exceeding	State Avg Ready or Exceeding	In Need of Support	Close	Ready	Exceeding	Ready or Exceeding	District Avg Ready or Exceeding	State Avg Ready or Exceeding
4th Grade En																				
All Students Percentage of Students	CV	30.86	20.99	23.46	24.69	48.15	38.82	17.65	20.00	23.53	43.53	42.77	44.98	cv	cv	CV	cv	cv		cv
All Students Nur Students	mber of	25	17	19	20	39	33	15	17	20	37			cv	cv	cv	cv	cv		
African American	CV	N<10	N<10	N<10	N<10	N<10	N<10	N<10	N<10	N<10	N<10	50.00	27.02	CV	cv	CV	cv	cv		cv
Hispanic	cv	N<10	N<10	N<10	N<10	N<10	N<10	N<10	N<10	N<10	N<10	33.70	36.26	CV	CV	CV	CV	CV		CV
Caucasian	CV	28.36	16.42	26.87	28.36	55.22	39.71	20.59	20.59	19.12	39.71	44.25	52.79	CV	CV	CV	CV	CV		cv
Economically Disadvantaged	CV	39.02	24.39	RV	RV	36.59	47.92	RV	RV	16.67	35.42	34.74	35.92	cv	cv	CV	CV	CV		CV
Non- Economically Disadvantaged	CV	RV	RV	30.00	30.00	60.00	27.03	RV	RV	32.43	54.05	56.82	64.30	cv	CV	CV	cv	CV		cv
Students with Disabilities	cv	N<10	N<10	N<10	N<10	N<10	RV	RV	<5%	9.09	9.09	10.14	13.41	cv	cv	cv	cv	cv		cv
Students without Disabilities	cv	26.32	22.37	25.00	26.32	51.32	31.08	20.27	22.97	25.68	48.65	48.19	50.44	cv	cv	cv	CV	cv		cv
Students with the assessment: Nu	•		e disabilities	who take ar	alternate	RV (RV %)							RV (RV %)							CV (CV %)
Current English Learners (EL)	cv	N<10	N<10	N<10	N<10	N<10	RV	RV	25.00	25.00	50.00	32.89	33.78	cv	cv	CV	cv	cv		cv
Non-English Learners (includes Former EL Monitored 1-4 years)	cv	31.51	16.44	24.66	27.40	52.05	38.36	19.18	19.18	23.29	42.47	44.61	46.57	cv	cv	cv	cv	cv		cv
Former English Learner (Monitored 1-4 years)	cv						N<10	N<10	N<10	N<10	N<10	76.92	71.49	cv	cv	CV	cv	CV		cv
Recently Arrived Indicators: Num	-		Excluded fr	om Accounta	ability	RV (RV %)							RV (RV %)							(%)
Homeless	cv						N<10	N<10	N<10	N<10	N<10	8.33	30.47	CV	CV	CV	cv	cv		CV
Children in Foster Care	cv											0.00		CV	cv	CV	cv	cv		CV
Children with Parent that is Military Connected	cv						N<10	N<10	N<10	N<10	N<10	80.00	59.37	cv	cv	cv	cv	cv		cv



				2017-201	8					2018-201	9						2019-202	0		
	% Tested 2019-2020	In Need of Support	Close	Ready	Exceeding	Ready or Exceeding	In Need of Support	Close	Ready	Exceeding	Ready or Exceeding	District Avg Ready or Exceeding	State Avg Ready or Exceeding	In Need of Support	Close	Ready	Exceeding	Ready or Exceeding	District Avg Ready or Exceeding	State Avg Ready or Exceeding
Gifted and Talented	cv	RV	RV	20.00	60.00	80.00	N<10	N<10	N<10	N<10	N<10	87.50	91.19	cv	cv	cv	cv	cv		cv
Female Students	cv	29.17	RV	27.08	RV	52.08	35.14	RV	RV	29.73	45.95	45.26	50.06	cv	cv	cv	cv	cv		cv
Male Students	cv	33.33	RV	RV	24.24	42.42	41.67	RV	22.92	RV	41.67	40.48	40.24	cv	CV	cv	cv	cv		cv
Migrant	cv	N<10	N<10	N<10	N<10	N<10	N<10	N<10	N<10	N<10	N<10	18.18	25.08	cv	cv	CV	CV	CV		CV



MODOLL. AG	nievement																			
				2017-201	18					2018-201							2019-202	0		
	% Tested 2019-2020	In Need of Support	Close	Ready	Exceeding	Ready or Exceeding	In Need of Support	Close	Ready	Exceeding	Ready or Exceeding	District Avg Ready or Exceeding	State Avg Ready or Exceeding	In Need of Support	Close	Ready	Exceeding	Ready or Exceeding	District Avg Ready or Exceeding	State Avg Ready or Exceeding
4th Grade Mat																				
All Students Percentage of Students	CV	RV	RV	41.98	28.40	70.37	RV	27.06	45.88	RV	65.88	53.51	53.37	CV	cv	CV	cv	cv		CV
All Students Nun Students	mber of	RV	RV	34	23	57	RV	23	39	RV	56			cv	cv	CV	CV	cv		
African American	CV	N<10	N<10	N<10	N<10	N<10	N<10	N<10	N<10	N<10	N<10	40.00	30.31	cv	cv	CV	CV	cv		cv
Hispanic	CV	N<10	N<10	N<10	N<10	N<10	N<10	N<10	N<10	N<10	N<10	51.09	50.45	cv	CV	CV	CV	CV		cv
Caucasian	cv	RV	RV	41.79	31.34	73.13	RV	29.41	44.12	RV	61.76	54.87	61.45	cv	cv	cv	cv	cv		cv
Economically Disadvantaged	CV	RV	31.71	41.46	RV	63.41	RV	35.42	37.50	RV	56.25	45.13	45.01	cv	cv	CV	CV	CV		cv
Non- Economically Disadvantaged	CV	RV	RV	42.50	35.00	77.50	RV	RV	56.76	21.62	78.38	68.18	71.21	cv	cv	CV	cv	cv		CV
Students with Disabilities	CV	N<10	N<10	N<10	N<10	N<10	RV	RV	45.45	<5%	45.45	18.84	20.00	cv	cv	CV	CV	CV		cv
Students without Disabilities	CV	RV	RV	44.74	30.26	75.00	RV	RV	45.95	22.97	68.92	59.28	59.15	CV	cv	cv	cv	cv		cv
Students with the assessment: Nur	-	-	e disabilities	who take ar	n alternate	RV (RV %)							RV (RV %)							CV (CV %)
Current English Learners (EL)	CV	N<10	N<10	N<10	N<10	N<10	RV	RV	50.00	25.00	75.00	51.32	49.98	CV	cv	CV	cv	CV		CV
Non-English Learners (includes Former EL Monitored 1-4 years)	cv	RV	RV	41.10	28.77	69.86	RV	27.40	45.21	RV	64.38	53.92	53.85	cv	cv	CV	cv	cv		CV
Former English Learner (Monitored 1-4 years)	cv						N<10	N<10	N<10	N<10	N<10	84.62	79.88	cv	cv	cv	cv	cv		cv
Recently Arrived Indicators: Numb			Excluded fr	om Accounta	ability	RV (RV %)							RV (RV %)							(%)
Homeless	cv						N<10	N<10	N<10	N<10	N<10	25.00	37.75	cv	cv	cv	cv	cv		cv
Children in Foster Care	cv											0.00		CV	cv	cv	cv	cv		cv
Children with Parent that is Military Connected	cv						N<10	N<10	N<10	N<10	N<10	100.00	65.24	cv	cv	cv	cv	cv		cv



				2017-201	8					2018-201	9						2019-202	0		
	% Tested 2019-2020	In Need of Support	Close	Ready	Exceeding	Ready or Exceeding	In Need of Support	Close	Ready	Exceeding	Ready or Exceeding	District Avg Ready or Exceeding	State Avg Ready or Exceeding	In Need of Support	Close	Ready	Exceeding	Ready or Exceeding	District Avg Ready or Exceeding	State Avg Ready or Exceeding
Gifted and Talented	cv	RV	RV	20.00	80.00	>95%	N<10	N<10	N<10	N<10	N<10	96.88	92.26	cv	cv	cv	cv	cv		cv
Female Students	cv	RV	RV	35.42	31.25	66.67	RV	29.73	48.65	RV	67.57	55.60	53.08	cv	cv	cv	cv	cv		cv
Male Students	cv	RV	RV	51.52	24.24	75.76	RV	25.00	43.75	RV	64.58	51.59	53.64	cv	cv	cv	cv	cv		cv
Migrant	cv	N<10	N<10	N<10	N<10	N<10	N<10	N<10	N<10	N<10	N<10	54.55	38.80	cv	cv	CV	CV	CV		CV



MODULE: Ac	hievement																			
										2018-201							2019-202			
	% Tested 2019-2020	In Need of Support	Close	Ready	Exceeding	Ready or Exceeding	In Need of Support	Close	Ready	Exceeding	Ready or Exceeding	District Avg Ready or Exceeding	State Avg Ready or Exceeding	In Need of Support	Close	Ready	Exceeding	Ready or Exceeding	District Avg Ready or Exceeding	State Avg Ready or Exceeding
4th Grade Sci	ience																			
All Students Percentage of Students	CV	17.28	32.10	29.63	20.99	50.62	30.59	21.18	29.41	18.82	48.24	39.67	41.97	cv	cv	cv	cv	cv		cv
All Students Nur Students	mber of	14	26	24	17	41	26	18	25	16	41			cv	cv	CV	cv	cv		
African American	cv	N<10	N<10	N<10	N<10	N<10	N<10	N<10	N<10	N<10	N<10	30.00	21.29	cv	cv	cv	CV	cv		cv
Hispanic	cv	N<10	N<10	N<10	N<10	N<10	N<10	N<10	N<10	N<10	N<10	33.70	33.93	cv	cv	cv	CV	cv		cv
Caucasian	CV	14.93	29.85	31.34	23.88	55.22	32.35	RV	32.35	RV	45.59	42.18	50.74	cv	CV	CV	cv	CV		CV
Economically Disadvantaged	CV	RV	41.46	24.39	RV	41.46	37.50	25.00	RV	RV	37.50	31.82	33.20	cv	cv	CV	CV	CV		CV
Non- Economically Disadvantaged	cv	RV	RV	35.00	25.00	60.00	RV	RV	45.95	16.22	62.16	53.41	60.68	cv	cv	CV	cv	CV		cv
Students with Disabilities	cv	N<10	N<10	N<10	N<10	N<10	RV	RV	9.09	9.09	18.18	11.59	13.55	cv	cv	cv	cv	cv		cv
Students without Disabilities	cv	13.16	32.89	31.58	22.37	53.95	27.03	20.27	32.43	20.27	52.70	44.34	46.89	cv	cv	cv	cv	cv		cv
Students with th assessment: Nu			e disabilities	who take ar	alternate	RV (RV %)							RV (RV %)							CV (CV %)
Current English Learners (EL)	cv	N<10	N<10	N<10	N<10	N<10	RV	RV	25.00	25.00	50.00	31.58	31.32	cv	cv	cv	cv	CV		CV
Non-English Learners (includes Former EL Monitored 1-4 years)	CV	17.81	30.14	30.14	21.92	52.05	30.14	21.92	30.14	17.81	47.95	41.18	43.48	cv	cv	CV	cv	cv		cv
Former English Learner (Monitored 1-4 years)	cv						N<10	N<10	N<10	N<10	N<10	84.62	61.69	cv	cv	CV	CV	CV		cv
Recently Arrived Indicators: Numl	-		Excluded fr	om Accounta	ability	RV (RV %)							RV (RV %)							(%)
Homeless	CV						N<10	N<10	N<10	N<10	N<10	8.33	29.28	CV	CV	CV	CV	CV		CV
Children in Foster Care	cv											0.00		cv	cv	CV	cv	CV		CV
Children with Parent that is Military Connected	cv						N<10	N<10	N<10	N<10	N<10	60.00	55.53	cv	cv	cv	CV	cv		cv



				2017-201	18					2018-201	9						2019-202	0		
	% Tested 2019-2020	In Need of Support	Close	Ready	Exceeding	Ready or Exceeding	In Need of Support	Close	Ready	Exceeding	Ready or Exceeding	District Avg Ready or Exceeding	State Avg Ready or Exceeding	In Need of Support	Close	Ready	Exceeding	Ready or Exceeding	District Avg Ready or Exceeding	State Avg Ready or Exceeding
Gifted and Talented	cv	RV	RV	40.00	40.00	80.00	N<10	N<10	N<10	N<10	N<10	100.00	88.18	cv	cv	cv	cv	cv		cv
Female Students	cv	RV	25.00	31.25	RV	50.00	29.73	RV	32.43	RV	45.95	39.66	41.26	cv	cv	cv	cv	cv		CV
Male Students	cv	RV	42.42	RV	24.24	51.52	31.25	RV	27.08	RV	50.00	39.68	42.63	cv	CV	cv	cv	cv		cv
Migrant	CV	N<10	N<10	N<10	N<10	N<10	N<10	N<10	N<10	N<10	N<10	27.27	23.75	cv	cv	CV	CV	CV		CV



MODULE: Ac	hievement																			
				2017-201						2018-201							2019-202			
	% Tested 2019-2020	In Need of Support	Close	Ready	Exceeding	Ready or Exceeding	In Need of Support	Close	Ready	Exceeding	Ready or Exceeding	District Avg Ready or Exceeding	State Avg Ready or Exceeding	In Need of Support	Close	Ready	Exceeding	Ready or Exceeding	District Avg Ready or Exceeding	State Avg Ready or Exceeding
5th Grade En	glish Lang	uage Arts (I	ELA)																	
All Students Percentage of Students	cv	25.93	28.40	32.10	13.58	45.68	25.30	24.10	22.89	27.71	50.60	43.91	44.42	cv	cv	CV	cv	cv		cv
All Students Nur Students	mber of	21	23	26	11	37	21	20	19	23	42			cv	cv	CV	cv	cv		
African American	cv	N<10	N<10	N<10	N<10	N<10	N<10	N<10	N<10	N<10	N<10	28.57	24.65	cv	cv	cv	CV	cv		cv
Hispanic	cv	N<10	N<10	N<10	N<10	N<10	RV	RV	20.00	<5%	20.00	38.46	38.79	cv	cv	cv	CV	cv		cv
Caucasian	cv	28.36	RV	34.33	RV	47.76	23.88	22.39	22.39	31.34	53.73	44.69	52.14	CV	CV	CV	cv	CV		CV
Economically Disadvantaged	cv	33.33	RV	RV	16.67	41.67	35.14	RV	RV	24.32	43.24	34.90	34.87	cv	cv	cv	CV	cv		CV
Non- Economically Disadvantaged	cv	RV	31.11	37.78	RV	48.89	RV	RV	26.09	30.43	56.52	60.49	64.36	cv	cv	cv	cv	cv		cv
Students with Disabilities	cv	RV	RV	16.67	<5%	16.67	N<10	N<10	N<10	N<10	N<10	3.33	11.12	cv	cv	cv	CV	cv		CV
Students without Disabilities	cv	18.84	30.43	34.78	15.94	50.72	19.74	25.00	25.00	30.26	55.26	50.00	49.74	cv	cv	cv	CV	cv		cv
Students with th assessment: Nu	-	-	e disabilities	who take ar	alternate	RV (RV %)							RV (RV %)							CV (CV %)
Current English Learners (EL)	cv	N<10	N<10	N<10	N<10	N<10	N<10	N<10	N<10	N<10	N<10	44.44	35.87	CV	cv	CV	CV	CV		CV
Non-English Learners (includes Former EL Monitored 1-4 years)	cv	28.38	25.68	32.43	13.51	45.95	27.03	21.62	22.97	28.38	51.35	43.83	45.53	cv	cv	CV	CV	CV		cv
Former English Learner (Monitored 1-4 years)	CV						N<10	N<10	N<10	N<10	N<10	92.31	67.64	cv	cv	CV	cv	cv		cv
Recently Arrived Indicators: Numl	-		Excluded fr	om Accounta	ability	RV (RV %)							RV (RV %)							(%)
Homeless	cv						N<10	N<10	N<10	N<10	N<10	40.00	29.55	cv	cv	cv	cv	cv		CV
Children in Foster Care	cv											0.00		cv	cv	cv	CV	cv		CV
Children with Parent that is Military Connected	cv													cv	cv	cv	cv	CV		cv



				2017-201	8					2018-201	9						2019-202	0		
	% Tested 2019-2020	In Need of Support	Close	Ready	Exceeding	Ready or Exceeding	In Need of Support	Close	Ready	Exceeding	Ready or Exceeding	District Avg Ready or Exceeding	State Avg Ready or Exceeding	In Need of Support	Close	Ready	Exceeding	Ready or Exceeding	District Avg Ready or Exceeding	State Avg Ready or Exceeding
Gifted and Talented	cv	N<10	N<10	N<10	N<10	N<10	RV	RV	30.00	60.00	90.00	91.43	89.86	cv	cv	cv	cv	cv		cv
Female Students	cv	30.95	RV	26.19	RV	45.24	RV	RV	26.09	34.78	60.87	52.17	50.99	cv	cv	cv	cv	cv		cv
Male Students	cv	RV	33.33	38.46	RV	46.15	29.73	32.43	RV	RV	37.84	35.65	38.12	cv	CV	cv	cv	cv		CV
Migrant	CV						N<10	N<10	N<10	N<10	N<10	37.50	23.40	cv	cv	CV	CV	CV		CV



MODULE: Ac	hievement																			
										2018-201							2019-202	0		
	% Tested 2019-2020	In Need of Support	Close	Ready	Exceeding	Ready or Exceeding	In Need of Support	Close	Ready	Exceeding	Ready or Exceeding	District Avg Ready or Exceeding	State Avg Ready or Exceeding	In Need of Support	Close	Ready	Exceeding	Ready or Exceeding	District Avg Ready or Exceeding	State Avg Ready or Exceeding
5th Grade Ma																				
All Students Percentage of Students	CV	RV	40.74	44.44	RV	55.56	RV	36.14	45.78	RV	61.45	55.00	48.82	cv	cv	cv	cv	cv		cv
All Students Nur Students	mber of	RV	33	36	RV	45	RV	30	38	RV	51			cv	cv	cv	cv	cv		
African American	cv	N<10	N<10	N<10	N<10	N<10	N<10	N<10	N<10	N<10	N<10	35.71	25.89	CV	cv	CV	cv	cv		cv
Hispanic	cv	N<10	N<10	N<10	N<10	N<10	RV	RV	60.00	<5%	60.00	49.45	44.97	cv	CV	CV	CV	cv		CV
Caucasian	CV	RV	43.28	38.81	RV	52.24	RV	35.82	43.28	RV	61.19	56.59	57.29	CV	CV	CV	CV	CV		cv
Economically Disadvantaged	CV	RV	55.56	36.11	RV	44.44	RV	45.95	40.54	RV	54.05	48.32	39.40	cv	cv	CV	CV	CV		cv
Non- Economically Disadvantaged	CV	RV	28.89	51.11	RV	64.44	RV	28.26	50.00	RV	67.39	67.28	68.49	cv	CV	CV	cv	CV		cv
Students with Disabilities	cv	RV	RV	25.00	16.67	41.67	N<10	N<10	N<10	N<10	N<10	5.00	12.66	CV	cv	CV	CV	CV		cv
Students without Disabilities	cv	RV	37.68	47.83	RV	57.97	RV	30.26	50.00	RV	67.11	62.50	54.60	cv	cv	cv	CV	cv		cv
Students with th assessment: Nu	•	•	e disabilities	who take ar	n alternate	RV (RV %)							RV (RV %)							CV (CV %)
Current English Learners (EL)	CV	N<10	N<10	N<10	N<10	N<10	N<10	N<10	N<10	N<10	N<10	53.97	42.92	cv	cv	cv	CV	cv		cv
Non-English Learners (includes Former EL Monitored 1-4 years)	cv	RV	43.24	40.54	RV	52.70	RV	37.84	43.24	RV	59.46	55.16	49.58	cv	cv	CV	cv	CV		cv
Former English Learner (Monitored 1-4 years)	cv						N<10	N<10	N<10	N<10	N<10	84.62	74.01	cv	cv	CV	cv	CV		cv
Recently Arrived Indicators: Numl	-		Excluded fr	om Accounta	ability	RV (RV %)							RV (RV %)							(%)
Homeless	cv						N<10	N<10	N<10	N<10	N<10	60.00	33.02	CV	CV	CV	cv	cv		cv
Children in Foster Care	CV											0.00		CV	cv	cv	cv	cv		cv
Children with Parent that is Military Connected	cv													cv	cv	cv	cv	cv		cv



				2017-201	8					2018-201	9						2019-202	0		
	% Tested 2019-2020	In Need of Support	Close	Ready	Exceeding	Ready or Exceeding	In Need of Support	Close	Ready	Exceeding	Ready or Exceeding	District Avg Ready or Exceeding	State Avg Ready or Exceeding	In Need of Support	Close	Ready	Exceeding	Ready or Exceeding	District Avg Ready or Exceeding	State Avg Ready or Exceeding
Gifted and Talented	cv	N<10	N<10	N<10	N<10	N<10	RV	RV	50.00	50.00	>95%	100.00	89.56	cv	cv	cv	cv	cv		cv
Female Students	cv	RV	42.86	40.48	RV	54.76	RV	39.13	43.48	RV	60.87	53.04	49.75	cv	cv	cv	cv	cv		CV
Male Students	cv	RV	38.46	48.72	RV	56.41	RV	32.43	48.65	RV	62.16	56.96	47.92	cv	CV	cv	cv	cv		cv
Migrant	CV						N<10	N<10	N<10	N<10	N<10	37.50	35.82	cv	cv	CV	CV	CV		CV



WODULE: ACI																				
				2017-201	18					2018-201							2019-2020)		
	% Tested 2019-2020	In Need of Support	Close	Ready	Exceeding	Ready or Exceeding	In Need of Support	Close	Ready	Exceeding	Ready or Exceeding	District Avg Ready or Exceeding	State Avg Ready or Exceeding	In Need of Support	Close	Ready	Exceeding	Ready or Exceeding	District Avg Ready or Exceeding	State Avg Ready or Exceeding
5th Grade Sci																				
All Students Percentage of Students	cv	RV	33.33	33.33	RV	40.74	24.10	24.10	36.14	15.66	51.81	40.43	40.46	cv	cv	CV	cv	cv		cv
All Students Nun Students	nber of	RV	27	27	RV	33	20	20	30	13	43			cv	cv	CV	CV	cv		
African American	cv	N<10	N<10	N<10	N<10	N<10	N<10	N<10	N<10	N<10	N<10	28.57	17.58	cv	CV	cv	CV	cv		CV
Hispanic	CV	N<10	N<10	N<10	N<10	N<10	RV	RV	20.00	10.00	30.00	32.97	33.35	cv	CV	CV	CV	CV		CV
Caucasian	cv	RV	31.34	31.34	RV	38.81	20.90	26.87	34.33	17.91	52.24	42.44	49.72	cv	cv	cv	CV	CV		cv
Economically Disadvantaged	CV	RV	30.56	33.33	RV	41.67	35.14	RV	35.14	RV	43.24	30.87	30.93	CV	CV	CV	CV	CV		CV
Non- Economically Disadvantaged	CV	RV	35.56	33.33	RV	40.00	RV	26.09	36.96	RV	58.70	58.02	60.36	cv	CV	CV	cv	cv		CV
Students with Disabilities	cv	RV	RV	16.67	<5%	16.67	N<10	N<10	N<10	N<10	N<10	5.00	12.09	cv	CV	cv	CV	cv		CV
Students without Disabilities	cv	RV	34.78	36.23	RV	44.93	18.42	25.00	39.47	17.11	56.58	45.75	44.99	cv	CV	CV	cv	CV		cv
Students with the assessment: Nu	-	-	e disabilities	who take ar	alternate	RV (RV %)							RV (RV %)							CV (CV %)
Current English Learners (EL)	cv	N<10	N<10	N<10	N<10	N<10	N<10	N<10	N<10	N<10	N<10	33.33	30.39	cv	cv	cv	cv	cv		cv
Non-English Learners (includes Former EL Monitored 1-4 years)	CV	RV	32.43	33.78	RV	40.54	24.32	24.32	35.14	16.22	51.35	41.56	41.77	cv	cv	cv	cv	cv		CV
Former English Learner (Monitored 1-4 years)	cv						N<10	N<10	N<10	N<10	N<10	84.62	54.08	cv	CV	cv	cv	cv		cv
Recently Arrived	-		Excluded fr	om Accounta	ability	RV (RV %)							RV (RV %)							(%)
Indicators: Numb	ber (Percent) CV						N-10	N-10	N-10	N-10	N<10	40.00	27.12	CV	CV	CV	cv	CV		cv
Homeless Children in Foster Care	cv						N<10	N<10 	N<10 	N<10	N<10 	0.00	27.13	cv	cv	cv	cv	cv		cv
Children with Parent that is Military Connected	cv													cv	cv	cv	cv	cv		cv



				2017-201	8					2018-201	9						2019-202	0		
	% Tested 2019-2020	In Need of Support	Close	Ready	Exceeding	Ready or Exceeding	In Need of Support	Close	Ready	Exceeding	Ready or Exceeding	District Avg Ready or Exceeding	State Avg Ready or Exceeding	In Need of Support	Close	Ready	Exceeding	Ready or Exceeding	District Avg Ready or Exceeding	State Avg Ready or Exceeding
Gifted and Talented	cv	N<10	N<10	N<10	N<10	N<10	RV	RV	40.00	40.00	80.00	91.43	86.11	cv	cv	cv	cv	cv		cv
Female Students	cv	RV	35.71	30.95	RV	40.48	23.91	RV	39.13	RV	56.52	38.26	39.93	cv	cv	cv	cv	cv		CV
Male Students	cv	RV	30.77	35.90	RV	41.03	RV	29.73	32.43	RV	45.95	42.61	40.96	cv	CV	cv	cv	cv		cv
Migrant	CV						N<10	N<10	N<10	N<10	N<10	25.00	22.26	cv	cv	CV	CV	CV		CV



Van Buren School District - 1705000

Rena Elementary School - 1705032

MODULE: Growth

															2019-2			
	English Language Arts (ELA)	Math	Average ELA + Math (Content)	Science	ELP*	Content** with ELP	English Language Arts (ELA)	Math	Average ELA + Math (Content)	Science	ELP*	Content** with ELP	English Language Arts (ELA)	Math	Average ELA + Math (Content)	Science	ELP*	Content** with ELP
Grade 1																		
All Students	N/A	N/A	N/A	N/A	N<10	N/A	N/A	N/A	N/A	N/A	N<10	N/A	N/A	N/A	N/A	N/A	cv	N/A
African-American	N/A	N/A	N/A	N/A		N/A	N/A	N/A	N/A	N/A		N/A	N/A	N/A	N/A	N/A	cv	N/A
Hispanic	N/A	N/A	N/A	N/A	N<10	N/A	N/A	N/A	N/A	N/A	N<10	N/A	N/A	N/A	N/A	N/A	cv	N/A
Caucasian	N/A	N/A	N/A	N/A		N/A	N/A	N/A	N/A	N/A		N/A	N/A	N/A	N/A	N/A	cv	N/A
Economically Disadvantaged	N/A	N/A	N/A	N/A	N<10	N/A	N/A	N/A	N/A	N/A	N<10	N/A	N/A	N/A	N/A	N/A	cv	N/A
Non-Economically Disadvantaged	N/A	N/A	N/A	N/A	N<10	N/A	N/A	N/A	N/A	N/A	N<10	N/A	N/A	N/A	N/A	N/A	cv	N/A
Students with Disabilities	N/A	N/A	N/A	N/A		N/A	N/A	N/A	N/A	N/A	N<10	N/A	N/A	N/A	N/A	N/A	cv	N/A
Students without Disabilities	N/A	N/A	N/A	N/A	N<10	N/A	N/A	N/A	N/A	N/A	N<10	N/A	N/A	N/A	N/A	N/A	cv	N/A
Current English Learners (EL)	N/A	N/A	N/A	N/A	N<10	N/A	N/A	N/A	N/A	N/A	N<10	N/A	N/A	N/A	N/A	N/A	cv	N/A
Non-English Learners (includes Former EL Monitored 1-4 years)	N/A	N/A	N/A	N/A		N/A	N/A	N/A	N/A	N/A		N/A	N/A	N/A	N/A	N/A	cv	N/A
Former English Learner (Monitored 1-4 years)	N/A	N/A	N/A	N/A		N/A	N/A	N/A	N/A	N/A		N/A	N/A	N/A	N/A	N/A	cv	N/A
Homeless	N/A	N/A	N/A	N/A		N/A	N/A	N/A	N/A	N/A		N/A	N/A	N/A	N/A	N/A	cv	N/A
Children in Foster Care	N/A	N/A	N/A	N/A		N/A	N/A	N/A	N/A	N/A		N/A	N/A	N/A	N/A	N/A	cv	N/A
Children with Parent that is Military Connected	N/A	N/A	N/A	N/A		N/A	N/A	N/A	N/A	N/A		N/A	N/A	N/A	N/A	N/A	cv	N/A
Gifted and Talented	N/A	N/A	N/A	N/A		N/A	N/A	N/A	N/A	N/A		N/A	N/A	N/A	N/A	N/A	cv	N/A
Female Students	N/A	N/A	N/A	N/A	N<10	N/A	N/A	N/A	N/A	N/A	N<10	N/A	N/A	N/A	N/A	N/A	cv	N/A
Male Students	N/A	N/A	N/A	N/A	N<10	N/A	N/A	N/A	N/A	N/A	N<10	N/A	N/A	N/A	N/A	N/A	cv	N/A
Migrant	N/A	N/A	N/A	N/A		N/A	N/A	N/A	N/A	N/A	N<10	N/A	N/A	N/A	N/A	N/A	cv	N/A

CV is shown instead of a value because the ACT Aspire assessment was not given in school year 2019-2020 due to the COVID-19 outbreak.

*ELP is English Learner Progress toward English language proficiency from ELPA21. Content with ELP is the school growth score. ELP is proportionately weighted in school growth depending on the percentage of students with ELP growth. Schools without a tested grade get growth from their paired school.

															2019-2			
	English Language Arts (ELA)	Math	Average ELA + Math (Content)	Science	ELP*	Content** with ELP	English Language Arts (ELA)	Math	Average ELA + Math (Content)	Science	ELP*	Content** with ELP	English Language Arts (ELA)	Math	Average ELA + Math (Content)	Science	ELP*	Content** with ELP
Grade 2																		
All Students	N/A	N/A	N/A	N/A	N<10	N/A	N/A	N/A	N/A	N/A	N<10	N/A	N/A	N/A	N/A	N/A	cv	N/A
African-American	N/A	N/A	N/A	N/A		N/A	N/A	N/A	N/A	N/A		N/A	N/A	N/A	N/A	N/A	cv	N/A
Hispanic	N/A	N/A	N/A	N/A	N<10	N/A	N/A	N/A	N/A	N/A	N<10	N/A	N/A	N/A	N/A	N/A	cv	N/A
Caucasian	N/A	N/A	N/A	N/A		N/A	N/A	N/A	N/A	N/A		N/A	N/A	N/A	N/A	N/A	cv	N/A
Economically Disadvantaged	N/A	N/A	N/A	N/A	N<10	N/A	N/A	N/A	N/A	N/A	N<10	N/A	N/A	N/A	N/A	N/A	cv	N/A
Non-Economically Disadvantaged	N/A	N/A	N/A	N/A	N<10	N/A	N/A	N/A	N/A	N/A	N<10	N/A	N/A	N/A	N/A	N/A	cv	N/A
Students with Disabilities	N/A	N/A	N/A	N/A	N<10	N/A	N/A	N/A	N/A	N/A		N/A	N/A	N/A	N/A	N/A	cv	N/A
Students without Disabilities	N/A	N/A	N/A	N/A	N<10	N/A	N/A	N/A	N/A	N/A	N<10	N/A	N/A	N/A	N/A	N/A	cv	N/A
Current English Learners (EL)	N/A	N/A	N/A	N/A	N<10	N/A	N/A	N/A	N/A	N/A	N<10	N/A	N/A	N/A	N/A	N/A	cv	N/A
Non-English Learners (includes Former EL Monitored 1-4 years)	N/A	N/A	N/A	N/A		N/A	N/A	N/A	N/A	N/A		N/A	N/A	N/A	N/A	N/A	cv	N/A
Former English Learner (Monitored 1-4 years)	N/A	N/A	N/A	N/A		N/A	N/A	N/A	N/A	N/A		N/A	N/A	N/A	N/A	N/A	cv	N/A
Homeless	N/A	N/A	N/A	N/A		N/A	N/A	N/A	N/A	N/A		N/A	N/A	N/A	N/A	N/A	cv	N/A
Children in Foster Care	N/A	N/A	N/A	N/A		N/A	N/A	N/A	N/A	N/A		N/A	N/A	N/A	N/A	N/A	cv	N/A
Children with Parent that is Military Connected	N/A	N/A	N/A	N/A		N/A	N/A	N/A	N/A	N/A		N/A	N/A	N/A	N/A	N/A	cv	N/A
Gifted and Talented	N/A	N/A	N/A	N/A		N/A	N/A	N/A	N/A	N/A		N/A	N/A	N/A	N/A	N/A	cv	N/A
Female Students	N/A	N/A	N/A	N/A	N<10	N/A	N/A	N/A	N/A	N/A	N<10	N/A	N/A	N/A	N/A	N/A	cv	N/A
Male Students	N/A	N/A	N/A	N/A	N<10	N/A	N/A	N/A	N/A	N/A	N<10	N/A	N/A	N/A	N/A	N/A	cv	N/A
Migrant	N/A	N/A	N/A	N/A		N/A	N/A	N/A	N/A	N/A		N/A	N/A	N/A	N/A	N/A	cv	N/A

CV is shown instead of a value because the ACT Aspire assessment was not given in school year 2019-2020 due to the COVID-19 outbreak.



*ELP is English Learner Progress toward English language proficiency from ELPA21. Content with ELP is the school growth score. ELP is proportionately weighted in school growth depending on the percentage of students with ELP growth. Schools without a tested grade get growth from their paired school.



Van Buren School District - 1705000

Rena Elementary School - 1705032

MODULE: Growth

															2019-2			
	English Language Arts (ELA)	Math	Average ELA + Math (Content)	Science	ELP*	Content** with ELP	English Language Arts (ELA)	Math	Average ELA + Math (Content)	Science	ELP*	Content** with ELP	English Language Arts (ELA)	Math	Average ELA + Math (Content)	Science	ELP*	Content** with ELP
Grade 3																		
All Students	79.4452	81.4131	80.4292	N/A	83.3939	80.7864	83.9519	84.1004	84.0262	N/A	N<10	84.6473	cv	cv	cv	N/A	cv	cv
African-American	N<10	N<10	N<10	N/A	N<10	N<10	N<10	N<10	N<10	N/A	N<10		cv	cv	cv	N/A	cv	cv
Hispanic	N<10	N<10	N<10	N/A	N<10	82.0788	85.0176	83.2132	84.1154	N/A	N<10	86.8566	cv	cv	cv	N/A	cv	cv
Caucasian	78.4449	79.7029	79.0739	N/A	N<10		83.0673	83.8586	83.4629	N/A	N<10		cv	cv	cv	N/A	cv	cv
Economically Disadvantaged	78.8950	81.4969	80.1960	N/A	N<10	80.6180	84.6660	84.3972	84.5316	N/A	N<10	85.7148	cv	cv	cv	N/A	cv	cv
Non-Economically Disadvantaged	80.0763	81.3170	80.6966	N/A	N<10	81.0172	83.3628	83.8556	83.6092	N/A	N<10	83.5799	cv	cv	cv	N/A	cv	cv
Students with Disabilities	N<10	N<10	N<10	N/A	N<10	73.4668	85.8776	82.4747	84.1761	N/A	N<10	85.1168	cv	cv	cv	N/A	cv	cv
Students without Disabilities	80.0213	82.6312	81.3262	N/A	N<10	81.7890	83.6462	84.3585	84.0023	N/A	N<10	84.5669	cv	cv	cv	N/A	cv	cv
Current English Learners (EL)	84.0459	90.5623	87.3041	N/A	83.3939	85.3490	N<10	N<10	N<10	N/A	N<10	86.4028	cv	cv	cv	N/A	cv	cv
Non-English Learners (includes Former EL Monitored 1-4 years)	78.7149	79.9609	79.3379	N/A	N<10		83.8495	84.4578	84.1536	N/A	N<10		cv	cv	cv	N/A	cv	cv
Former English Learner (Monitored 1-4 years)				N/A						N/A			cv	cv	cv	N/A	cv	cv
Homeless				N/A						N/A			cv	cv	cv	N/A	cv	cv
Children in Foster Care	N<10	N<10	N<10	N/A	N<10		N<10	N<10	N<10	N/A	N<10		cv	cv	cv	N/A	cv	cv
Children with Parent that is Military Connected	N<10	N<10	N<10	N/A	N<10		N<10	N<10	N<10	N/A	N<10		cv	cv	cv	N/A	cv	cv
Gifted and Talented	N<10	N<10	N<10	N/A	N<10	N<10	85.6839	83.7107	84.6973	N/A	N<10	84.5588	cv	cv	cv	N/A	cv	cv
Female Students	76.8100	82.4401	79.6251	N/A	N<10	80.3307	84.1273	85.4543	84.7908	N/A	N<10	85.6628	cv	cv	cv	N/A	cv	cv
Male Students	81.8723	80.4672	81.1698	N/A	N<10	81.1529	83.7272	82.3657	83.0465	N/A	N<10	83.3498	cv	cv	cv	N/A	cv	cv
Migrant				N/A						N/A			cv	cv	cv	N/A	cv	cv

CV is shown instead of a value because the ACT Aspire assessment was not given in school year 2019-2020 due to the COVID-19 outbreak.

*ELP is English Learner Progress toward English language proficiency from ELPA21. Content with ELP is the school growth score. ELP is proportionately weighted in school growth depending on the percentage of students with ELP growth. Schools without a tested grade get growth from their paired school.

															2019-2			
	English Language Arts (ELA)	Math	Average ELA + Math (Content)	Science	ELP*	Content** with ELP	English Language Arts (ELA)	Math	Average ELA + Math (Content)	Science	ELP*	Content** with ELP	English Language Arts (ELA)	Math	Average ELA + Math (Content)	Science	ELP*	Content** with ELP
Grade 4																		
All Students	77.2863	86.1116	81.6989	84.3247	N<10	82.5002	80.1003	82.3842	81.2422	81.5704	N<10	80.9839	cv	cv	cv	cv	cv	cv
African-American	N<10	N<10	N<10	N<10	N<10		N<10	N<10	N<10	N<10	N<10		cv	cv	cv	cv	cv	cv
Hispanic	N<10	N<10	N<10	N<10	N<10	87.0989	N<10	N<10	N<10	N<10	N<10	83.5715	cv	cv	cv	cv	cv	cv
Caucasian	77.9432	87.1029	82.5231	84.5916	N<10		78.2666	80.8195	79.5431	79.6560	N<10		cv	cv	cv	cv	cv	cv
Economically Disadvantaged	76.1833	84.8165	80.4999	83.7583	N<10	82.2487	80.4823	78.9174	79.6999	81.8802	N<10	79.4692	cv	cv	cv	cv	cv	cv
Non-Economically Disadvantaged	78.3043	87.3070	82.8057	84.8476	N<10	82.7706	79.6015	86.9102	83.2558	81.1632	N<10		cv	cv	cv	cv	cv	cv
Students with Disabilities	N<10	N<10	N<10	N<10	N<10	N<10	73.0757	90.5866	81.8312	83.3844	N<10	80.9334	cv	cv	cv	cv	cv	cv
Students without Disabilities	77.5692	86.3109	81.9401	85.3389	N<10	82.8376	81.1735	81.1310	81.1522	81.2854	N<10	80.9924	cv	cv	cv	cv	cv	cv
Current English Learners (EL)	N<10	N<10	N<10	N<10	N<10	84.2436	N<10	N<10	N<10	N<10	N<10	80.7889	cv	cv	cv	cv	cv	cv
Non-English Learners (includes Former EL Monitored 1-4 years)	77.6974	86.5338	82.1156	84.3336	N<10		80.1154	81.9242	81.0198	80.7630	N<10		cv	cv	cv	cv	cv	cv
Former English Learner (Monitored 1-4 years)							N<10	N<10	N<10	N<10	N<10		cv	cv	cv	cv	cv	cv
Homeless							N<10	N<10	N<10	N<10	N<10		cv	cv	cv	cv	cv	cv
Children in Foster Care													cv	cv	cv	cv	cv	cv
Children with Parent that is Military Connected							N<10	N<10	N<10	N<10	N<10		cv	cv	cv	cv	cv	cv
Gifted and Talented	77.9944	89.2463	83.6203	84.2639	N<10	82.3288	N<10	N<10	N<10	N<10	N<10	N<10	cv	cv	cv	cv	cv	cv
Female Students	76.9414	87.0819	82.0117	82.3548	N<10	81.8064	80.8817	82.5164	81.6990	79.9852	N<10	81.1686	cv	cv	cv	cv	cv	cv
Male Students	77.7496	84.8076	81.2786	86.9718	N<10	83.3628	79.5017	82.2829	80.8923	82.8386	N<10	80.8488	cv	cv	cv	cv	cv	cv
Migrant	N<10	N<10	N<10	N<10	N<10	N<10	N<10	N<10	N<10	N<10	N<10		cv	cv	cv	cv	cv	cv

CV is shown instead of a value because the ACT Aspire assessment was not given in school year 2019-2020 due to the COVID-19 outbreak.



*ELP is English Learner Progress toward English language proficiency from ELPA21. Content with ELP is the school growth score. ELP is proportionately weighted in school growth depending on the percentage of students with ELP growth. Schools without a tested grade get growth from their paired school.



Van Buren School District - 1705000

Rena Elementary School - 1705032

MODULE: Growth

															2019-2			
	English Language Arts (ELA)	Math	Average ELA + Math (Content)	Science	ELP*	Content** with ELP	English Language Arts (ELA)	Math	Average ELA + Math (Content)	Science	ELP*	Content** with ELP	English Language Arts (ELA)	Math	Average ELA + Math (Content)	Science	ELP*	Content** with ELP
Grade 5																		
All Students	82.1714	82.9507	82.5610	79.6285	N<10	83.0986	81.8505	83.0079	82.4292	83.7590	N<10	82.7651	cv	cv	cv	cv	cv	cv
African-American	N<10	N<10	N<10	N<10	N<10		N<10	N<10	N<10	N<10	N<10		cv	cv	cv	cv	cv	cv
Hispanic	N<10	N<10	N<10	N<10	N<10	87.6992	N<10	N<10	N<10	N<10	N<10	86.1578	cv	cv	cv	cv	cv	cv
Caucasian	80.5492	82.7459	81.6475	77.8184	N<10		80.9659	82.1636	81.5647	83.6497	N<10		cv	cv	cv	cv	cv	cv
Economically Disadvantaged	82.0863	82.8883	82.4873	80.5980	N<10	82.8279	83.4843	81.9951	82.7397	81.9426	N<10	83.6287	cv	cv	cv	cv	cv	cv
Non-Economically Disadvantaged	82.2395	83.0005	82.6200	78.8528	N<10	83.3043	80.5138	83.8366	82.1752	85.2797	N<10	81.9782	cv	cv	cv	cv	cv	cv
Students with Disabilities	80.4101	93.6009	87.0055	79.9065	N<10		N<10	N<10	N<10	N<10	N<10	N<10	cv	cv	cv	cv	cv	cv
Students without Disabilities	82.4777	81.0985	81.7881	79.5801	N<10	82.4817	81.4096	83.1069	82.2582	84.2040	N<10	82.6577	cv	cv	cv	cv	cv	cv
Current English Learners (EL)	N<10	N<10	N<10	N<10	N<10	88.6991	N<10	N<10	N<10	N<10	N<10	86.9944	cv	cv	cv	cv	cv	cv
Non-English Learners (includes Former EL Monitored 1-4 years)	81.2771	82.8009	82.0390	79.4894	N<10		81.3384	82.8201	82.0792	83.6183	N<10		cv	cv	cv	cv	cv	cv
Former English Learner (Monitored 1-4 years)							N<10	N<10	N<10	N<10	N<10		cv	cv	cv	cv	cv	cv
Homeless							N<10	N<10	N<10	N<10	N<10		cv	cv	cv	cv	cv	cv
Children in Foster Care													cv	cv	cv	cv	cv	cv
Children with Parent that is Military Connected													cv	cv	cv	cv	cv	cv
Gifted and Talented	N<10	N<10	N<10	N<10	N<10		79.9476	85.5163	82.7320	88.3414	N<10		cv	cv	cv	cv	cv	cv
Female Students	83.1411	85.6884	84.4148	82.8129	N<10	84.5220	83.4049	81.3365	82.3707	84.0648	N<10	82.3323	cv	cv	cv	cv	cv	cv
Male Students	81.1270	80.0024	80.5647	76.1991	N<10	81.6751	79.8521	85.1569	82.5045	83.3745	N<10	83.2628	cv	cv	cv	cv	cv	cv
Migrant							N<10	N<10	N<10	N<10	N<10	N<10	cv	cv	cv	cv	cv	cv

CV is shown instead of a value because the ACT Aspire assessment was not given in school year 2019-2020 due to the COVID-19 outbreak.

*ELP is English Learner Progress toward English language proficiency from ELPA21. Content with ELP is the school growth score. ELP is proportionately weighted in school growth depending on the percentage of students with ELP growth. Schools without a tested grade get growth from their paired school.

			2017-	2010					2018-	2010					2019-2	020		
			2017	2010					2010	2019					2019-2	020		
	English Language Arts (ELA)	Math	Average ELA + Math (Content)	Science	ELP*	Content** with ELP	English Language Arts (ELA)	Math	Average ELA + Math (Content)	Science	ELP*	Content** with ELP	English Language Arts (ELA)	Math	Average ELA + Math (Content)	Science	ELP*	Content** with ELP
All Grades																		
All Students	79.7024	83.4958	81.5991	81.8863	88.6615	82.6042	81.8850	83.1265	82.5057	82.6510	84.4916	82.7428	CV	cv	cv	cv	cv	cv
African-American	N<10	N<10	N<10	N<10	N<10	N<10	N<10	N<10	N<10	N<10	N<10		cv	cv	cv	cv	cv	cv
Hispanic	83.6554	82.8854	83.2704	87.5187	88.5551	86.3063	83.8425	86.3568	85.0997	86.5577	85.6243	85.3572	cv	cv	cv	cv	cv	cv
Caucasian	79.0094	83.2700	81.1397	81.1537	N<10		80.5769	82.1532	81.3650	81.6374	N<10		cv	cv	cv	cv	cv	cv
Economically Disadvantaged	79.0506	83.0248	81.0377	82.1782	87.7073	82.3812	82.6042	81.4315	82.0178	81.9076	86.2434	82.7915	cv	cv	cv	cv	cv	cv
Non-Economically Disadvantaged	80.3156	83.9388	82.1272	81.6361	91.3334	82.8464	81.1898	84.7650	82.9774	83.4326	N<10	82.6880	cv	cv	cv	cv	cv	cv
Students with Disabilities	77.1706	84.4014	80.7860	76.5107	N<10	79.4976	80.9757	85.6269	83.3013	81.6057	N<10	82.5245	cv	cv	cv	cv	cv	cv
Students without Disabilities	79.9988	83.3897	81.6943	82.5006	90.9870	82.9828	82.0024	82.8035	82.4030	82.7753	85.7522	82.7735	cv	cv	cv	cv	cv	cv
Current English Learners (EL)	83.1202	86.3093	84.7147	82.6685	88.6615	87.1337	84.1217	84.4377	84.2797	87.9666	84.4916	84.4053	cv	cv	cv	cv	cv	cv
Non-English Learners (includes Former EL Monitored 1-4 years)	79.3023	83.1664	81.2343	81.8092	N<10		81.6550	82.9917	82.3234	82.1809	N<10		cv	cv	cv	cv	cv	cv
Former English Learner (Monitored 1-4 years)							N<10	N<10	N<10	N<10	N<10		cv	cv	cv	cv	cv	cv
Homeless							N<10	N<10	N<10	N<10	N<10		cv	cv	cv	cv	cv	cv
Children in Foster Care	N<10	N<10	N<10	N<10	N<10		N<10	N<10	N<10	N<10	N<10		cv	cv	cv	cv	cv	cv
Children with Parent that is Military Connected	N<10	N<10	N<10	N<10	N<10		N<10	N<10	N<10	N<10	N<10		cv	cv	cv	cv	cv	cv
Gifted and Talented	78.0290	88.9862	83.5076	83.7102	N<10	82.9088	82.2626	86.4265	84.3445	88.1668	N<10	84.1164	CV	cv	cv	cv	cv	cv
Female Students	79.0730	85.2403	82.1567	82.5812	92.2531	83.2785	82.9031	83.0685	82.9858	82.2290	86.7338	83.2958	cv	cv	cv	cv	cv	cv
Male Students	80.3953	81.5751	80.9852	81.0544	86.3192	81.9146	80.7954	83.1885	81.9920	83.0731	83.3171	82.1981	cv	cv	cv	cv	cv	cv
Migrant	N<10	N<10	N<10	N<10	N<10	N<10	N<10	N<10	N<10	N<10	N<10	N<10	cv	cv	cv	cv	cv	cv

CV is shown instead of a value because the ACT Aspire assessment was not given in school year 2019-2020 due to the COVID-19 outbreak.



*ELP is English Learner Progress toward English language proficiency from ELPA21. Content with ELP is the school growth score. ELP is proportionately weighted in school growth depending on the percentage of students with ELP growth. Schools without a tested grade get growth from their paired school.



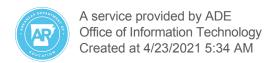
2019-2020 LEA# 1705032

Van Buren School District - 1705000

Rena Elementary School - 1705032

MODULE: English Language Proficiency of English Learners on English Language Proficiency Exam (ELPA21)

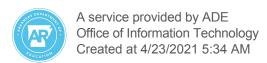
					2018-2019			2019-2020	
	Number ELs Tested	Number ELs Proficient	Percent ELs Proficient	Number ELs Tested	Number ELs Proficient	Percent ELs Proficient	Number ELs Tested	Number ELs Proficient	Percent ELs Proficient
Grade All	48	22	45.83 %	39	15	38.46 %	39	16	41.03 %
Grade K	N<10	N<10	N<10	N<10	N<10	N<10	N<10	N<10	N<10
Grade 01	N<10	N<10	N<10	N<10	N<10	N<10	N<10	N<10	N<10
Grade 02	N<10	N<10	N<10	N<10	N<10	N<10	N<10	N<10	N<10
Grade 03	11	6	54.55 %	N<10	N<10	N<10	N<10	N<10	N<10
Grade 04	N<10	N<10	N<10	N<10	N<10	N<10	N<10	N<10	N<10
Grade 05	N<10	N<10	N<10	N<10	N<10	N<10	N<10	N<10	N<10





MODULE: SQSS


MODULE:	SQSS																							
																			019-2020					
	Student Engagement	Science Achievement	Reading At Grade Level	Science Growth	ACT Composite >=19	Final GPA >=2.8	Community Service Learning	Computer Science Credits	On- Time Credits	ACT Readiness Benchmark	AP/IB/Concurrent Credit	Total	Student Engagement	Science Achievement	Reading At Grade Level	Science Growth	ACT Composite >=19	Final GPA >=2.8	Community Service Learning	Computer Science Credits	On- Time Credits	ACT Readiness Benchmark	AP/IB/Concurrent Credit	Tota
Kindergarten																								
All Students African-	65.63 N<10	N<10 N<10	N<10 N<10	N<10 N<10	N<10 N<10	N<10 N<10	N<10 N<10	N<10 N<10	N<10 N<10	N<10 N<10	N<10 N<10	65.63 N<10	cv	N/A N/A	N/A N/A	N/A N/A	N/A N/A	N/A N/A	N/A N/A	N/A N/A	N/A N/A	N/A N/A	N/A N/A	cv
American Hispanic	N<10	N<10	N<10	N<10	N<10	N<10	N<10	N<10	N<10	N<10	N<10	N<10	cv	N/A	N/A	N/A	N/A	N/A	N/A	N/A	N/A	N/A	N/A	cv
Caucasian	69.64	N<10	N<10	N<10	N<10	N<10	N<10	N<10	N<10	N<10	N<10	69.64	cv	N/A	N/A	N/A	N/A	N/A	N/A	N/A	N/A	N/A	N/A	cv
Economically Disadvantaged	62.50	N<10	N<10	N<10	N<10	N<10	N<10	N<10	N<10	N<10	N<10	62.50	cv	N/A	N/A	N/A	N/A	N/A	N/A	N/A	N/A	N/A	N/A	cv
Non- Economically Disadvantaged	68.18	N<10	N<10	N<10	N<10	N<10	N<10	N<10	N<10	N<10	N<10	68.18	cv	N/A	N/A	N/A	N/A	N/A	N/A	N/A	N/A	N/A	N/A	cv
Students with Disabilities	N<10	N<10	N<10	N<10	N<10	N<10	N<10	N<10	N<10	N<10	N<10	N<10	cv	N/A	N/A	N/A	N/A	N/A	N/A	N/A	N/A	N/A	N/A	cv
Students without Disabilities	66.22	N<10	N<10	N<10	N<10	N<10	N<10	N<10	N<10	N<10	N<10	66.22	cv	N/A	N/A	N/A	N/A	N/A	N/A	N/A	N/A	N/A	N/A	cv
Current English .earners (EL)	N<10	N<10	N<10	N<10	N<10	N<10	N<10	N<10	N<10	N<10	N<10	N<10	cv	N/A	N/A	N/A	N/A	N/A	N/A	N/A	N/A	N/A	N/A	cv
on-English earners ncludes ormer EL lonitored 1-4 ears)	66.00	N<10	N<10	N<10	N<10	N<10	N<10	N<10	N<10	N<10	N<10	66.00	CV	N/A	N/A	N/A	N/A	N/A	N/A	N/A	N/A	N/A	N/A	cv
ormer English earner Monitored 1-4 ears)													cv	N/A	N/A	N/A	N/A	N/A	N/A	N/A	N/A	N/A	N/A	cv
lomeless													cv	N/A	N/A	N/A	N/A	N/A	N/A	N/A	N/A	N/A	N/A	cv
children in oster Care	N<10	N<10	N<10	N<10	N<10	N<10	N<10	N<10	N<10	N<10	N<10	N<10	cv	N/A	N/A	N/A	N/A	N/A	N/A	N/A	N/A	N/A	N/A	cv
children with larent that is filitary connected													cv	N/A	N/A	N/A	N/A	N/A	N/A	N/A	N/A	N/A	N/A	cv
Gifted and alented													cv	N/A	N/A	N/A	N/A	N/A	N/A	N/A	N/A	N/A	N/A	cv
emale tudents	61.11	N<10	N<10	N<10	N<10	N<10	N<10	N<10	N<10	N<10	N<10	61.11	cv	N/A	N/A	N/A	N/A	N/A	N/A	N/A	N/A	N/A	N/A	cv
Male Students	69.32	N<10	N<10	N<10	N<10	N<10	N<10	N<10	N<10	N<10	N<10	69.32	cv	N/A	N/A	N/A	N/A	N/A	N/A	N/A	N/A	N/A	N/A	cv
ligrant													cv	N/A	N/A	N/A	N/A	N/A	N/A	N/A	N/A	N/A	N/A	CV
						2	018-2019											20	019-2020					
	Student Engagement	Science Achievement	Reading At Grade Level	Science Growth	ACT Composite >=19	Final GPA >=2.8	Community Service Learning	Computer Science Credits	On- Time Credits	ACT Readiness Benchmark	AP/IB/Concurrent Credit	Total	Student Engagement	Science Achievement	Reading At Grade Level	Science Growth	ACT Composite >=19	Final GPA >=2.8	Community Service Learning	Computer Science Credits	On- Time Credits	ACT Readiness Benchmark	AP/IB/Concurrent Credit	Tota
irade 1																								
II Students	78.99	N<10	N<10	N<10	N<10	N<10	N<10	N<10	N<10	N<10	N<10	78.99	cv	N/A	N/A	N/A	N/A	N/A	N/A	N/A	N/A	N/A	N/A	cv
African- American													cv	N/A	N/A	N/A	N/A	N/A	N/A	N/A	N/A	N/A	N/A	cv
ispanic	N<10	N<10	N<10	N<10	N<10	N<10		N<10	N<10	N<10	N<10	N<10		N/A	N/A	N/A	N/A	N/A	N/A	N/A	N/A	N/A	N/A	cv
ucasian	80 19	N<10	N<10	N<10	N<10	N<10	N<10	N<10	N<10	N<10	N<10	80 10	CV	N/A	N/A	N/A	N/A	N/A	N/A	N/A	N/A	N/A	N/A	C





Economically Disadvantaged	75.93	N<10	75.93	cv	N/A	cv																		
Non- Economically Disadvantaged	80.95	N<10	80.95	cv	N/A	cv																		
Students with Disabilities	72.73	N<10	72.73	cv	N/A	cv																		
Students without Disabilities	80.17	N<10	80.17	cv	N/A	cv																		
Current English Learners (EL)	N<10	N<10	N<10	N<10	N<10	N<10	N<10	N<10	N<10	N<10	N<10	N<10	cv	N/A	cv									
Non-English Learners (includes Former EL Monitored 1-4 years)	78.57	N<10	78.57	cv	N/A	cv																		
Former English Learner (Monitored 1-4 years)													cv	N/A	cv									
Homeless	N<10	N<10	N<10	N<10	N<10	N<10	N<10	N<10	N<10	N<10	N<10	N<10	cv	N/A	cv									
Children in Foster Care													cv	N/A	cv									
Children with Parent that is Military Connected													cv	N/A	cv									
Gifted and Talented													cv	N/A	cv									
Female Students	75.71	N<10	75.71	cv	N/A	cv																		
Male Students	82.35	N<10	82.35	cv	N/A	cv																		
Migrant	N<10	N<10	N<10	N<10	N<10	N<10	N<10	N<10	N<10	N<10	N<10	N<10	cv	N/A	cv									

Rena Elementary School - 1705032





Van Buren School District - 1705000

MODULE: SQSS

MODULE:	SQSS																							
																			019-2020					
	Student Engagement	Science Achievement	Reading At Grade Level	Science Growth	ACT Composite >=19	Final GPA >=2.8	Community Service Learning	Computer Science Credits	On- Time Credits	ACT Readiness Benchmark	AP/IB/Concurrent Credit	Total	Student Engagement	Science Achievement	Reading At Grade Level	Science Growth	ACT Composite >=19	Final GPA >=2.8	Community Service Learning	Computer Science Credits	On- Time Credits	ACT Readiness Benchmark	AP/IB/Concurrent Credit	Total
Grade 2																								
All Students African- American	75.97 N<10	N<10 N<10	N<10 N<10	N<10 N<10	N<10 N<10	N<10 N<10	N<10 N<10	N<10 N<10	N<10 N<10	N<10 N<10	N<10 N<10	75.97 N<10	cv	N/A N/A	N/A N/A	N/A N/A	N/A N/A	N/A N/A	N/A N/A	N/A N/A	N/A N/A	N/A N/A	N/A N/A	cv
Hispanic	N<10	N<10	N<10	N<10	N<10	N<10	N<10	N<10	N<10	N<10	N<10	N<10	cv	N/A	N/A	N/A	N/A	N/A	N/A	N/A	N/A	N/A	N/A	cv
Caucasian	77.05	N<10	N<10	N<10	N<10	N<10	N<10	N<10	N<10	N<10	N<10	77.05	cv	N/A	N/A	N/A	N/A	N/A	N/A	N/A	N/A	N/A	N/A	cv
Economically Disadvantaged	75.81	N<10	N<10	N<10	N<10	N<10	N<10	N<10	N<10	N<10	N<10	75.81	cv	N/A	N/A	N/A	N/A	N/A	N/A	N/A	N/A	N/A	N/A	cv
Non- Economically Disadvantaged	76.09	N<10	N<10	N<10	N<10	N<10	N<10	N<10	N<10	N<10	N<10	76.09	cv	N/A	N/A	N/A	N/A	N/A	N/A	N/A	N/A	N/A	N/A	cv
Students with Disabilities	81.82	N<10	N<10	N<10	N<10	N<10	N<10	N<10	N<10	N<10	N<10	81.82	cv	N/A	N/A	N/A	N/A	N/A	N/A	N/A	N/A	N/A	N/A	cv
Students without Disabilities	75.00	N<10	N<10	N<10	N<10	N<10	N<10	N<10	N<10	N<10	N<10	75.00	CV	N/A	N/A	N/A	N/A	N/A	N/A	N/A	N/A	N/A	N/A	cv
Current English Learners (EL)	N<10	N<10	N<10	N<10	N<10	N<10	N<10	N<10	N<10	N<10	N<10	N<10	cv	N/A	N/A	N/A	N/A	N/A	N/A	N/A	N/A	N/A	N/A	cv
Non-English Learners (includes Former EL Monitored 1-4 years)	77.08	N<10	N<10	N<10	N<10	N<10	N<10	N<10	N<10	N<10	N<10	77.08		N/A	N/A	N/A	N/A	N/A	N/A	N/A	N/A	N/A	N/A	cv
Former English Learner (Monitored 1-4 years)													cv	N/A	N/A	N/A	N/A	N/A	N/A	N/A	N/A	N/A	N/A	cv
Homeless	N<10	N<10	N<10	N<10	N<10	N<10	N<10	N<10	N<10	N<10	N<10	N<10	cv	N/A	N/A	N/A	N/A	N/A	N/A	N/A	N/A	N/A	N/A	cv
Children in Foster Care	N<10	N<10	N<10	N<10	N<10	N<10	N<10	N<10	N<10	N<10	N<10	N<10	cv	N/A	N/A	N/A	N/A	N/A	N/A	N/A	N/A	N/A	N/A	cv
Children with Parent that is Military Connected													cv	N/A	N/A	N/A	N/A	N/A	N/A	N/A	N/A	N/A	N/A	cv
Gifted and Talented													cv	N/A	N/A	N/A	N/A	N/A	N/A	N/A	N/A	N/A	N/A	cv
Female Students	78.79	N<10	N<10	N<10	N<10	N<10	N<10	N<10	N<10	N<10	N<10	78.79	cv	N/A	N/A	N/A	N/A	N/A	N/A	N/A	N/A	N/A	N/A	cv
Male Students	73.86	N<10	N<10	N<10	N<10	N<10	N<10	N<10	N<10	N<10	N<10	73.86	cv	N/A	N/A	N/A	N/A	N/A	N/A	N/A	N/A	N/A	N/A	cv
Migrant													cv	N/A	N/A	N/A	N/A	N/A	N/A	N/A	N/A	N/A	N/A	cv
						2	018-2019											20	019-2020					
	Student Engagement	Science Achievement	Reading At Grade Level	Science Growth	ACT Composite >=19	Final GPA >=2.8	Community Service Learning	Computer Science Credits	On- Time Credits	ACT Readiness Benchmark	AP/IB/Concurrent Credit	Total	Student Engagement	Science Achievement	Reading At Grade Level	Science Growth	ACT Composite >=19	Final GPA >=2.8	Community Service Learning	Computer Science Credits	On- Time Credits	ACT Readiness Benchmark	AP/IB/Concurrent Credit	Total
Grade 3																								
All Students	78.57	48.61	50.00	N<10	N<10	N<10	N<10	N<10	N<10	N<10	N<10	59.50		cv	cv	N/A	N/A	N/A	N/A	N/A	N/A	N/A	N/A	cv
African- American	N<10	N<10	N<10	N<10	N<10	N<10	N<10	N<10	N<10	N<10	N<10	N<10		cv	cv	N/A	N/A	N/A	N/A	N/A	N/A	N/A	N/A	cv
Hispanic	62.50	27.27	27.27	N<10	N<10	N<10	N<10	N<10	N<10	N<10	N<10	39.71	cv	cv	cv	N/A	N/A	N/A	N/A	N/A	N/A	N/A	N/A	cv

62.66 CV



Economically Disadvantaged	74.32	39.39	45.45	N<10	53.88	cv	cv	cv	N/A	cv														
Non- Economically Disadvantaged	82.50	56.41	53.85	N<10	64.41	cv	cv	CV	N/A	cv														
Students with Disabilities	90.00	10.00	20.00	N<10	40.00	cv	cv	cv	N/A	cv														
Students without Disabilities	76.87	54.84	54.84	N<10	62.57	cv	cv	cv	N/A	cv														
Current English Learners (EL)	N<10	N<10	N<10	N<10	N<10	N<10	N<10	N<10	N<10	N<10	N<10	N<10	cv	cv	cv	N/A	cv							
Non-English Learners (includes Former EL Monitored 1-4 years)	78.68	49.21	52.38	N<10	60.57	cv	cv	cv	N/A	cv														
Former English Learner (Monitored 1-4 years)													cv	CV	cv	N/A	cv							
Homeless													cv	cv	cv	N/A	CV							
Children in Foster Care	N<10	N<10	N<10	N<10	N<10	N<10	N<10	N<10	N<10	N<10	N<10	N<10	cv	cv	cv	N/A	cv							
Children with Parent that is Military Connected	N<10	N<10	N<10	N<10	N<10	N<10	N<10	N<10	N<10	N<10	N<10	N<10	cv	cv	cv	N/A	cv							
Gifted and Talented	96.15	92.31	76.92	N<10	88.46	cv	cv	cv	N/A	cv														
Female Students	75.58	50.00	57.50	N<10	61.38	cv	cv	cv	N/A	cv														
Male Students	82.35	46.88	40.63	N<10	57.14	cv	cv	cv	N/A	cv														
Migrant													cv	cv	cv	N/A	cv							



MODULE: SQSS

MODULE:	SQSS																							
						2	018-2019											20	019-2020					
	Student Engagement	Science Achievement	Reading At Grade Level	Science Growth	ACT Composite >=19	Final GPA >=2.8	Service	Computer Science Credits	On- Time Credits	ACT Readiness Benchmark	AP/IB/Concurrent Credit	Total	Student Engagement	Science Achievement	Reading At Grade Level	Science Growth	ACT Composite >=19	Final GPA >=2.8	Community Service Learning	Computer Science Credits	On- Time Credits	ACT Readiness Benchmark	AP/IB/Concurrent Credit	Tota
Grade 4															cv	cv							N/A	cv
All Students African- American	84.48 N<10	50.00 N<10	45.95 N<10	56.00 N<10	N<10 N<10	N<10 N<10	N<10 N<10	N<10 N<10	N<10 N<10	N<10 N<10	N<10 N<10	60.16 N<10		cv	cv	cv	N/A N/A	N/A N/A	N/A N/A	N/A N/A	N/A N/A	N/A N/A	N/A	cv
Hispanic	N<10	N<10	N<10	N<10	N<10	N<10	N<10	N<10	N<10	N<10	N<10	N<10	cv	cv	cv	cv	N/A	N/A	N/A	N/A	N/A	N/A	N/A	cv
Caucasian	82.61	45.90	42.62	50.00	N<10	N<10	N<10	N<10	N<10	N<10	N<10	56.18	cv	cv	cv	cv	N/A	N/A	N/A	N/A	N/A	N/A	N/A	cv
Economically Disadvantaged	78.00	38.46	35.90	57.50	N<10	N<10	N<10	N<10	N<10	N<10	N<10	54.17	cv	cv	cv	cv	N/A	N/A	N/A	N/A	N/A	N/A	N/A	cv
Non- Economically Disadvantaged	93.24	62.86	57.14	54.29	N<10	N<10	N<10	N<10	N<10	N<10	N<10	67.25	cv	cv	cv	cv	N/A	N/A	N/A	N/A	N/A	N/A	N/A	cv
Students with Disabilities	81.82	20.00	10.00	59.09	N<10	N<10	N<10	N<10	N<10	N<10	N<10	44.05	cv	cv	cv	cv	N/A	N/A	N/A	N/A	N/A	N/A	N/A	cv
Students without Disabilities	84.87	54.69	51.56	55.47	N<10	N<10	N<10	N<10	N<10	N<10	N<10	62.69	cv	cv	cv	cv	N/A	N/A	N/A	N/A	N/A	N/A	N/A	CV
Current English Learners (EL)	N<10	N<10	N<10	N<10	N<10	N<10	N<10	N<10	N<10	N<10	N<10	N<10	cv	cv	cv	cv	N/A	N/A	N/A	N/A	N/A	N/A	N/A	cv
Non-English Learners (includes Former EL Monitored 1-4 years)	83.97	50.72	47.83	53.68	N<10	N<10	N<10	N<10	N<10	N<10	N<10	59.86	cv	cv	cv	cv	N/A	N/A	N/A	N/A	N/A	N/A	N/A	cv
Former English Learner (Monitored 1-4 years)	N<10	N<10	N<10	N<10	N<10	N<10	N<10	N<10	N<10	N<10	N<10	N<10	cv	cv	cv	cv	N/A	N/A	N/A	N/A	N/A	N/A	N/A	cv
Homeless	N<10	N<10	N<10	N<10	N<10	N<10	N<10	N<10	N<10	N<10	N<10	N<10	cv	cv	cv	cv	N/A	N/A	N/A	N/A	N/A	N/A	N/A	cv
Children in Foster Care													cv	cv	cv	cv	N/A	N/A	N/A	N/A	N/A	N/A	N/A	cv
Children with Parent that is Military Connected	N<10	N<10	N<10	N<10	N<10	N<10	N<10	N<10	N<10	N<10	N<10	N<10	cv	cv	cv	cv	N/A	N/A	N/A	N/A	N/A	N/A	N/A	cv
Gifted and Talented	N<10	N<10	N<10	N<10	N<10	N<10	N<10	N<10	N<10	N<10	N<10	N<10	CV	CV	cv	cv	N/A	N/A	N/A	N/A	N/A	N/A	N/A	cv
Female Students	85.14	48.57	48.57	52.78	N<10	N<10	N<10	N<10	N<10	N<10	N<10	59.09	cv	cv	cv	cv	N/A	N/A	N/A	N/A	N/A	N/A	N/A	cv
Male Students	84.00	51.28	43.59	58.97	N<10	N<10	N<10	N<10	N<10	N<10	N<10	61.08	cv	CV	cv	cv	N/A	N/A	N/A	N/A	N/A	N/A	N/A	cv
Migrant	N<10	N<10	N<10	N<10	N<10	N<10	N<10	N<10	N<10	N<10	N<10	N<10	cv	cv	cv	cv	N/A	N/A	N/A	N/A	N/A	N/A	N/A	cv
						2	018-2019											20	019-2020					
	Student Engagement	Science Achievement	Reading At Grade Level	Science Growth	ACT Composite >=19	Final GPA >=2.8	Community Service Learning	Computer Science Credits	On- Time Credits	ACT Readiness Benchmark	AP/IB/Concurrent Credit	Total	Student Engagement	Science Achievement	Reading At Grade Level	Science Growth	ACT Composite >=19	Final GPA >=2.8	Community Service Learning	Computer Science Credits	On- Time Credits	ACT Readiness Benchmark	AP/IB/Concurrent Credit	Tot
Grade 5										_														
All Students	71.95	56.58	51.32	59.09	N<10	N<10	N<10	N<10	N<10	N<10	N<10	59.97	CV	cv	cv	cv	N/A	N/A	N/A	N/A	N/A	N/A	N/A	cv
African- American	N<10	N<10	N<10	N<10	N<10	N<10	N<10	N<10	N<10	N<10	N<10		cv	cv	cv	cv	N/A	N/A	N/A	N/A	N/A	N/A	N/A	cv
Hispanic	N<10	N<10	N<10	N<10	N<10	N<10	N<10	N<10	N<10	N<10	N<10		CV	cv	cv	cv	N/A	N/A	N/A	N/A	N/A	N/A	N/A	cv
aucasian	70.90	55.56	52.38	57.94	N<10	N<10	N<10	N<10	N<10	N<10	N<10	59.38	CV	cv	CV	CV	N/A	N/A	N/A	N/A	N/A	N/A	N/A	C



Economically Disadvantaged	71.62	48.48	42.42	57.35	N<10	55.47	cv	cv	cv	cv	N/A	cv												
Non- Economically Disadvantaged	72.22	62.79	58.14	60.47	N<10	63.51	cv	cv	cv	CV	N/A	cv												
Students with Disabilities	N<10	N<10	N<10	N<10	N<10	N<10	N<10	N<10	N<10	N<10	N<10	N<10	CV	cv	cv	cv	N/A	cv						
Students without Disabilities	71.05	60.56	54.93	59.15	N<10	61.59	cv	cv	cv	cv	N/A	cv												
Current English Learners (EL)	N<10	N<10	N<10	N<10	N<10	N<10	N<10	N<10	N<10	N<10	N<10	N<10	cv	cv	cv	cv	N/A	cv						
Non-English Learners (includes Former EL Monitored 1-4 years)	71.05	57.75	52.11	58.45	N<10	60.03	cv	cv	cv	cv	N/A	cv												
Former English Learner (Monitored 1-4 years)	N<10	N<10	N<10	N<10	N<10	N<10	N<10	N<10	N<10	N<10	N<10	N<10	cv	cv	cv	cv	N/A	cv						
Homeless	N<10	N<10	N<10	N<10	N<10	N<10	N<10	N<10	N<10	N<10	N<10	N<10	cv	cv	cv	cv	N/A	cv						
Children in Foster Care													CV	cv	cv	cv	N/A	cv						
Children with Parent that is Military Connected													cv	cv	cv	cv	N/A	cv						
Gifted and Talented	85.00	80.00	80.00	70.00	N<10	78.75	CV	cv	cv	cv	N/A	cv												
Female Students	67.78	60.47	55.81	60.23	N<10	61.14	CV	cv	cv	cv	N/A	cv												
Male Students	77.03	51.52	45.45	57.58	N<10	58.46	cv	cv	cv	cv	N/A	cv												
Migrant	N<10	N<10	N<10	N<10	N<10	N<10	N<10	N<10	N<10	N<10	N<10	N<10	cv	cv	cv	cv	N/A	cv						



MODULE: SQSS

																			19-2020					
	Student Engagement	Science Achievement	Reading At Grade Level	Science Growth	ACT Composite >=19	Final GPA >=2.8	Community Service Learning	Computer Science Credits	On- Time Credits	ACT Readiness Benchmark	AP/IB/Concurrent Credit	Total	Student Engagement	Science Achievement	Reading At Grade Level	Science Growth	ACT Composite >=19	Final GPA >=2.8	Community Service Learning	Computer Science Credits	On- Time Credits	ACT Readiness Benchmark	AP/IB/Concurrent Credit	Tot
All Grades																								
All Students	75.95	51.80	49.10	57.57	N<10	N<10	N<10	N<10	N<10	N<10	N<10	62.73	cv	cv	cv	cv	N<10	N<10	N<10	N<10	N<10	N<10	N<10	cv
African- American	N<10	N<10	N<10	N<10	N<10	N<10	N<10	N<10	N<10	N<10	N<10	N<10	cv	cv	CV	cv	N<10	N<10	N<10	N<10	N<10	N<10	N<10	cv
Hispanic	75.00	38.46	30.77	73.53	N<10	N<10	N<10	N<10	N<10	N<10	N<10	57.72	CV	cv	cv	cv	N<10	N<10	N<10	N<10	N<10	N<10	N<10	cv
Caucasian	77.08	51.15	48.85	54.07	N<10	N<10	N<10	N<10	N<10	N<10	N<10	62.33	cv	cv	cv	cv	N<10	N<10	N<10	N<10	N<10	N<10	N<10	cv
Economically Disadvantaged	73.17	41.90	40.95	57.43	N<10	N<10	N<10	N<10	N<10	N<10	N<10	57.57	cv	cv	cv	cv	N<10	N<10	N<10	N<10	N<10	N<10	N<10	CV
Non- Economically Disadvantaged	78.35	60.68	56.41	57.69	N<10	N<10	N<10	N<10	N<10	N<10	N<10	67.31	cv	cv	cv	CV	N<10	N<10	N<10	N<10	N<10	N<10	N<10	cv
Students with Disabilities	79.09	12.00	12.00	58.82	N<10	N<10	N<10	N<10	N<10	N<10	N<10	48.77	cv	cv	cv	cv	N<10	N<10	N<10	N<10	N<10	N<10	N<10	cv
Students vithout Disabilities	75.54	56.85	53.81	57.41	N<10	N<10	N<10	N<10	N<10	N<10	N<10	64.53	cv	cv	cv	CV	N<10	N<10	N<10	N<10	N<10	N<10	N<10	cv
Current English Learners (EL)	77.50	42.11	31.58	73.08	N<10	N<10	N<10	N<10	N<10	N<10	N<10	59.89	cv	cv	cv	cv	N<10	N<10	N<10	N<10	N<10	N<10	N<10	CV
Non-English Learners includes Former EL Monitored 1-4 rears)	75.81	52.71	50.74	56.12	N<10	N<10	N<10	N<10	N<10	N<10	N<10	63.00	cv	cv	cv	cv	N<10	N<10	N<10	N<10	N<10	N<10	N<10	cv
Former English Learner Monitored 1-4 rears)	N<10	N<10	N<10	N<10	N<10	N<10	N<10	N<10	N<10	N<10	N<10	N<10	cv	cv	cv	cv	N<10	N<10	N<10	N<10	N<10	N<10	N<10	cv
Homeless	N<10	N<10	N<10	N<10	N<10	N<10	N<10	N<10	N<10	N<10	N<10	N<10	cv	cv	cv	CV	N<10	N<10	N<10	N<10	N<10	N<10	N<10	cv
Children in Foster Care	N<10	N<10	N<10	N<10	N<10	N<10	N<10	N<10	N<10	N<10	N<10	N<10	cv	cv	cv	cv	N<10	N<10	N<10	N<10	N<10	N<10	N<10	CV
Children with Parent that is Military Connected	N<10	N<10	N<10	N<10	N<10	N<10	N<10	N<10	N<10	N<10	N<10	N<10	cv	cv	cv	cv	N<10	N<10	N<10	N<10	N<10	N<10	N<10	cv
Gifted and Talented	91.07	89.29	78.57	66.67	N<10	N<10	N<10	N<10	N<10	N<10	N<10	83.33	cv	cv	cv	cv	N<10	N<10	N<10	N<10	N<10	N<10	N<10	cv
emale Students	73.80	53.39	54.24	56.88	N<10	N<10	N<10	N<10	N<10	N<10	N<10	62.66	cv	cv	cv	cv	N<10	N<10	N<10	N<10	N<10	N<10	N<10	cv
Male Students	77.98	50.00	43.27	58.33	N<10	N<10	N<10	N<10	N<10	N<10	N<10	62.81	CV	cv	cv	cv	N<10	N<10	N<10	N<10	N<10	N<10	N<10	cv
/ligrant	N<10	N<10	N<10	N<10	N<10	N<10	N<10	N<10	N<10	N<10	N<10	N<10	cv	cv	cv	cv	N<10	N<10	N<10	N<10	N<10	N<10	N<10	cv

Rena Elementary School - 1705032

Van Buren School District - 1705000

MODULE: Graduation Rates

					2018-2019			2019-2020	
	School	District	State	School	District	State	School	District	State
Four-Year Graduation Rate									
Four-Year Graduation Rate All Students		87.3 %	89.2 %		89.1 %	87.6 %		90.2 %	88.8 %
Four-Year Graduation Rate African-American		>95%	85.6 %		91.7 %	83.4 %		90.0 %	84.5 %
Four-Year Graduation Rate Asian		>95%	94.7 %		>95%	93.9 %		>95%	93.6 %
Four-Year Graduation Rate Caucasian		86.4 %	91.2 %		87.3 %	89.6 %		88.6 %	90.9 %
Four-Year Graduation Rate Hawaiian/Pacific Islander		N<10	72.6 %		N<10	76.1 %		N<10	70.5 %
Four-Year Graduation Rate Hispanic		85.1 %	85.8 %		>95%	84.7 %		90.9 %	86.8 %
Four-Year Graduation Rate Native American		N<10	84.0 %		N<10	78.6 %		N<10	88.7 %
Four-Year Graduation Rate Two or More Races		>95%	89.9 %		88.5 %	87.1 %		>95%	85.8 %
Four-Year Graduation Rate Economically Disadvantaged		85.0 %	86.8 %		86.2 %	84.8 %		86.7 %	86.3 %
Four-Year Graduation Rate Non-Economically Disadvantaged	N/A	N/A	N/A	N/A	N/A	N/A	N/A	N/A	N/A
Four-Year Graduation Rate Students with Disabilities		80.4 %	84.6 %		85.4 %	82.6 %		70.9 %	84.1 %
Four-Year Graduation Rate Students without Disabilities	N/A	N/A	N/A	N/A	N/A	N/A	N/A	N/A	N/A
Four-Year Graduation Rate Current English Learners (EL)		84.6 %	82.7 %		94.3 %	82.8 %		>95%	84.5 %
Four-Year Graduation Rate Non-English Learners (includes Former EL Monitored 1-4 years)	N/A	N/A	N/A	N/A	N/A	N/A	N/A	N/A	N/A
Four-Year Graduation Rate Homeless		N<10	81.3 %		N<10	75.6 %		N<10	77.6 %
Four-Year Graduation Rate Children in Foster Care		N<10	73.5 %		N<10	68.0 %		N<10	64.6 %
Four-Year Graduation Rate Children with Parent that is Military Connected		N<10	94.3 %		N<10	95.3 %		N<10	94.9 %
Four-Year Graduation Rate Gifted and Talented		N<10	97.8 %		N<10	97.3 %		N<10	97.9 %
Four-Year Graduation Rate Female Students		89.8 %	92.0 %		91.0 %	90.0 %		91.1 %	91.3 %
Four-Year Graduation Rate Male Students		84.8 %	86.6 %		87.3 %	85.2 %		89.1 %	86.4 %
Four-Year Graduation Rate Migrant		85.7 %	82.8 %		>95%	82.6 %		90.0 %	81.1 %
					2018-2019			2019-2020	
'	School	District	State	School	District	State	School	District	State
Five-Year Graduation Rate									
Five-Year Graduation Rate All Students		92.1 %	90.7 %		88.5 %	90.2 %		89.8 %	89.0 %
Five-Year Graduation Rate African-American		>95%	87.7 %		>95%	86.8 %		91.7 %	85.1 %
Five-Year Graduation Rate Asian		>95%	94.8 %		>95%	96.3 %		>95%	95.5 %
Five-Year Graduation Rate Caucasian		91.9 %	92.1 %		87.1 %	91.8 %		87.7 %	90.8 %

Five-Year Graduation Rate Hawaiian/Pacific Islander		N<10	76.4 %		N<10	77.1 %		N<10	79.2 %
Five-Year Graduation Rate Hispanic		91.2 %	89.2 %		89.2 %	87.5 %		>95%	86.8 %
Five-Year Graduation Rate Native American		N<10	91.6 %		N<10	85.7 %		N<10	82.7 %
Five-Year Graduation Rate Two or More Races		86.7 %	88.1 %		>95%	90.5 %		92.3 %	88.2 %
Five-Year Graduation Rate Economically Disadvantaged		89.0 %	88.0 %		87.4 %	87.9 %		87.2 %	86.4 %
Five-Year Graduation Rate Non-Economically Disadvantaged	N/A	N/A	N/A	N/A	N/A	N/A	N/A	N/A	N/A
Five-Year Graduation Rate Students with Disabilities		89.8 %	87.7 %		83.9 %	86.7 %		90.0 %	85.2 %
Five-Year Graduation Rate Students without Disabilities	N/A	N/A	N/A	N/A	N/A	N/A	N/A	N/A	N/A
Five-Year Graduation Rate Current English Learners (EL)		>95%	86.3 %		92.1 %	85.3 %		94.3 %	85.2 %
Five-Year Graduation Rate Non-English Learners (includes Former EL Monitored 1-4 years)	N/A	N/A	N/A	N/A	N/A	N/A	N/A	N/A	N/A
Five-Year Graduation Rate Homeless		N<10	88.5 %		N<10	82.7 %		N<10	77.9 %
Five-Year Graduation Rate Children in Foster Care		N<10	87.5 %		N<10	77.3 %		N<10	68.5 %
Five-Year Graduation Rate Children with Parent that is Military Connected		N<10	100.0 %		N<10	94.7 %		N<10	96.2 %
Five-Year Graduation Rate Gifted and Talented		N<10	100.0 %		N<10	97.8 %		N<10	97.6 %
Five-Year Graduation Rate Female Students		92.0 %	92.7 %		90.0 %	92.7 %		92.4 %	91.2 %
Fire Very Order Con Both Male Obstants									
Five-Year Graduation Rate Male Students		92.3 %	88.8 %		86.9 %	87.8 %		87.4 %	86.9 %



Van Buren School District - 1705000

MODULE: College Readiness

MY SCHOOL INFO
SEARCH • COMPARE • INFORM

		2017-2018			2018-2019			2019-2020	
	School	District	State	School	District	State	School	District	State
American College Test (ACT)									
Participation in Grade 11 Statewide ACT Administration		416	31,425		424	31,568		359	28,617
District Provided Remediation for Students Taking ACT								Y	237
Number of Students Taking ACT in Grades 9-		562	40,561		560	39,377		451	34,978
Number of Graduates that have taken ACT in High School		388	29,421		390	29,631		396	29,972
ACT Reading Average		20.54	20.32		20.26	20.18		20.52	20.01
ACT English Average		19.28	19.44		19.79	19.28		19.45	18.96
ACT Math Average		19.39	19.12		19.66	18.91		19.34	18.56
ACT Science Average		19.86	19.95		20.13	19.74		20.16	19.57
ACT Composite Average		19.94	19.86		20.11	19.68		20.02	19.42
The School Performance website at the following link has (https://dese.ade.arkansas.gov/Offices/public-school-ad				://dese.ade.arkans	sas.gov/Offices/pub	lic-school-account	ability/school-perf	ormance/report-car	-d
SAT® by College Board									
Number of Students Taking SAT College Admission Test		2	1,388		8	1,351		4	916
SAT Critical Reading Mean		610	589		545	591		615	592
SAT Math Mean		530	569		555	569		608	573
SAT Writing Mean									
Advanced Placement Courses (AP)									
Number of Students Taking Advanced Placement (AP) Courses		361	29,031		375	28,163		378	28,690
Number of AP Exams Taken		538	45,874		593	46,500		503	37,118
Number of AP Exams Scored 3, 4, or 5		199	15,869		255	16,863		245	16,885
International Baccalaureate Courses									
Number of Students Taking International Baccalaureate Courses			460			367			404
College Going Rates									
All Students		48.9 %	49.1 %		45.3 %	48.8 %		45.5 %	44.3 %
African-American		35.7 %	45.0 %		45.5 %	43.8 %		22.2 %	38.9 %
Hispanic		46.9 %	38.9 %		46.1 %	39.8 %		58.6 %	35.7 %
Caucasian		50.2 %	52.4 %		44.0 %	52.3 %		42.2 %	48.0 %
Economically Disadvantaged		36.4 %	41.3 %		37.7 %	41.2 %		36.9 %	36.9 %
Students with Disabilities		0.0 %	15.1 %		9.1 %	18.3 %		13.3 %	20.2 %
Current English Learners (EL)		37.5 %	24.0 %		31.0 %	25.9 %		18.8 %	22.6 %
Homeless		40.0 %	33.7 %		25.0 %	32.7 %		0.0 %	26.5 %
Children in Foster Care		0.0 %	40.9 %		100.0 %	40.5 %		0.0 %	29.8 %
Children with Parent that is Military Connected		0.0 %	58.9 %		0.0 %	54.1 %		0.0 %	51.9 %
Gifted and Talented		86.1 %	69.8 %		62.9 %	71.8 %		91.7 %	67.1 %

College Credit Accumulation Rates						
All Students	 64.8 %	54.1 %	 59.4 %	56.1 %	 63.0 %	53.9 %
African-American	 40.0 %	37.9 %	 20.0 %	39.4 %	 60.0 %	37.8 %
Hispanic	 61.1 %	49.7 %	 54.8 %	47.5 %	 55.6 %	48.1 %
Caucasian	 63.6 %	58.9 %	 61.4 %	61.4 %	 67.2 %	58.7 %
Economically Disadvantaged	 50.0 %	42.9 %	 53.4 %	44.9 %	 49.3 %	43.8 %
Students with Disabilities	 0.0 %	30.2 %	 40.0 %	23.5 %	 0.0 %	31.9 %
Current English Learners (EL)	 55.6 %	32.5 %	 55.6 %	38.1 %	 14.3 %	33.3 %
Homeless	 23.1 %	35.0 %	 28.6 %	35.5 %	 22.2 %	33.7 %
Children in Foster Care	 0.0 %	51.6 %	 0.0 %	42.0 %	 100.0 %	41.4 %
Children with Parent that is Military Connected	 100.0 %	60.8 %	 0.0 %	60.8 %	 0.0 %	53.5 %
Gifted and Talented	 72.7 %	76.5 %	 86.1 %	71.2 %	 65.7 %	73.2 %

^{*} The College Credit Accumulation Rate definition from the U.S. Department of Education gives high school graduates two years at an institution of higher education to complete at least one year's worth of college credit that is applicable to a degree. Students graduating in the last school year listed have not yet had two years to complete a year of college credit. Only a basic level of suppression had been applied to CGR adatasets.



Van Buren School District - 1705000

MODULE: School Performance

					2018-2019			2019-2020	
	School	District	State	School	District	State	School	District	State
School Performance Rating	В	N/A	N/A	В	N/A	N/A	cv	N/A	N/A
Overall ESSA Index Score	74.39	N/A	N/A	77.95	N/A	N/A	CV	N/A	N/A
The following link h https://dese.ade.arl (https://dese.ade.ar card)	kansas.gov/Offi	ces/public-school	-accountability/s						
Count of Schools with Rating = A		3	152		3	169		CV	CV
Count of Schools with Rating = B		2	313		3	311		cv	cv
Count of Schools with Rating = C		6	380		5	358		CV	cv
Count of Schools with Rating = D		0	145		0	150		cv	cv
Count of Schools with Rating = F		0	44		0	38		cv	CV
CV is shown inst have a statewide 2019-2020 due t	summative a	ssessment in s							
District Provide	s Textbook	s or Digital Re	sources for	all Pupils					
District Provides Textbooks or Digital Resources for all Pupils		Y	100 %		Y	100 %		Υ	100 %
Annual Accredi	itation Status	S							
Accredited	Υ	12	1,046	Υ	11	1,053	Y	11	1,045
Accredited Cited	N	0	5	N	0	0	N	0	1
Accredited Probationary	N	0	1	N	0	1	N	0	0
Attendance Ra	te								
Attendance Rate All Students	95.73 %	93.36 %	93.92 %	95.48 %	95.1 %	94.11 %	94.46 %	94.65 %	94.03 %
Attendance Rate African American	N<10	93.68 %	93.83 %	N<10	94.7 %	93.87 %	89.86 %	94.23 %	93.57 %

Rena Elementary School - 1705032

Attendance Rate Hispanic	95.63 %	94.48 %	93.95 %	95.67 %	95.92 %	94.25 %	95.31 %	95.25 %	94.33 %
Attendance Rate Caucasian	95.46 %	92.96 %	93.53 %	95.62 %	94.68 %	93.68 %	94.51 %	94.38 %	93.76 %
Attendance Rate Economically Disadvantaged	95.66 %	92.75 %	93.65 %	95.35 %	94.85 %	93.83 %	93.73 %	94.09 %	93.73 %
Attendance Rate Non- Economically Disadvantaged	95.81 %	93.49 %	93.63 %	95.67 %	95.68 %	93.67 %	95.35 %	95.66 %	93.72 %
Attendance Rate Students with Disabilities	96.38 %	94.14 %	93.8 %	95.91 %	94.96 %	93.91 %	96.08 %	94.46 %	93.8 %
Attendance Rate Students without Disabilities	95.59 %	93.29 %	93.93 %	95.4 %	95.17 %	94.16 %	94.15 %	94.73 %	94.06 %
Attendance Rate English Learners (EL)	96.22 %	94.69 %	94.79 %	96.19 %	96.12 %	94.72 %	95.63 %	95.5 %	94.42 %
Attendance Rate Non-EL (includes Former EL Monitored 1-4 years)	96.22 %	94.71 %	94.96 %	96.67 %	96.29 %	95.05 %	95.7 %	95.76 %	94.84 %
Attendance Rate Former EL (Monitored 1-4 years)		95.15 %	95.64 %	N<10	96.98 %	95.75 %	96.41 %	96.54 %	95.78 %
Attendance Rate Homeless	N<10	83.36 %	90.32 %	N<10	88.16 %	90.33 %	83.87 %	83.44 %	89.74 %
Attendance Rate Children in Foster Care	N<10	95.9 %	92.95 %	N<10	94.96 %	92.7 %	96.12 %	94.39 %	92.7 %
Attendance Rate Children with Parent on Active Military Duty	N<10	94.76 %	94.51 %	N<10	95.47 %	94.92 %	94.35 %	96.39 %	95.18 %
Attendance Rate Gifted and Talented	95.47 %	94.81 %	95.79 %	97.38 %	95.95 %	95.95 %	97.87 %	96.64 %	95.94 %
Attendance Rate Female Students	96.11 %	92.84 %	93.83 %	95.37 %	95.1 %	94.06 %	94.45 %	94.79 %	93.99 %
Attendance Rate Male Students	95.34 %	93.76 %	93.96 %	95.59 %	95.06 %	94.15 %	94.47 %	94.47 %	94.05 %
Attendance Rate Migrant	N<10	93.87 %	92.07 %	N<10	95.33 %	91.92 %	92.74 %	94.49 %	91.49 %



Dropout Rate		2.20 %	2.36 %		2.10 %	2.00 %		1.18 %	1.31 %
College Remed	liation Rate								
College Remediation Rate		64.4 %	62.8 %		57.7 %	64.9 %		59.1 %	67.1 %
Enrollment									
October 1 Enrollment	446	5,798	479,258	447	5,732	478,318	437	5,637	479,432



Van Buren School District - 1705000

MODULE: School Environment

MY SCHOOL INFO
SEARCH • COMPARE • INFORM

District

100 %

State

100 %

2,761

95

30

0

0

School

District

100 %

21

0

0

3,112

55

9

State

100 %

School

Υ

Discipline Y 100 % 100 % Y 100 % Y 100 % Y 100 % Training	100 %
Provided to Staff	
Parental Y 100 % 100 % Y 100 % Y 100 % Y 100 % Y 100 % Involvement Plan Adopted	100 %
District Y 100 % Y 100 % Y Alternative Learning Environment Compliance	100 %
Expulsions 6 979 15 926 1	617
Weapons 13 840 20 787 7 Incidents	660
Staff 852 2 744 1 Assaults	687

Civil Diabte Date Callestian (CDDC) 204C 0	
Civil Rights Data Collection (CRDC) 2016-2	J17

School

Discipline

Policies Distributed

Student

Assaults Referrals to

Law Enforcement School-

related Arrests District

100 %

State

100 %

3,339

66

10

	Chronic Absences	In-School Suspensions	Out-of- School Suspensions	Expulsions	Incidents of Violence	Referrals to Law Enforcement	School- Related Arrests
All Students	47	20	RV	RV	30	RV	RV
African-American	RV	RV	RV	RV		RV	RV
Hispanic	RV	RV	RV	RV		RV	RV
Caucasian	40	17	RV	RV		RV	RV
Economically Disadvantaged							
Students with Disabilities	RV	RV	RV	RV		RV	RV
English Learner	RV	RV	RV	RV		RV	RV
Male	24	16	RV	RV		RV	RV
Female	23	RV	RV	RV		RV	RV



Civil Rights Data Collection (CRDC) 2016-2017										
	Pre-K Enrollment	Percentage in Pre-K	AP Enrollment	IB Enrollment	Concurrent Enrollment	Percentage in AP/IB/Concurrent				
All Students	RV	0.00 %	RV	RV	RV	0.00 %				
African-American	RV	0.00 %	RV	RV	RV	0.00 %				
Hispanic	RV	0.00 %	RV	RV	RV	0.00 %				
Caucasian	RV	0.00 %	RV	RV	RV	0.00 %				
Economically Disadvantaged										
Students with Disabilities	RV	0.00 %	RV	RV	RV	0.00 %				
English Learner	RV	0.00 %	RV	RV	RV	0.00 %				
Male	RV	0.00 %	RV	RV	RV	0.00 %				
Female	RV	0.00 %	RV	RV	RV	0.00 %				

Link for Civil Rights Data Collection: https://ocrdata.ed.gov/ (https://ocrdata.ed.gov/)

The CRDC is required by the Office for Civil Rights. CRDC collects data on key education and civil rights issues in the nation's public schools. It collects a variety of information on enrollment, programs, and services, most of which is disaggregated into the subgroups of race/ethnicity, sex, limited English proficiency, and disability. The latest CRDS data is from year 2016-2017.



Van Buren School District - 1705000

MODULE: Retention

					2018-2019			2019-2020	
	School	District	State	School	District	State	School	District	State
Number of Students Retained at Grade 1	0	2	1,085	1	1	948	0	0	597
Percent of Students Retained at Grade 1	0.00 %	0.46 %	2.95 %	1.54 %	0.25 %	2.58 %	0.00 %	0.00 %	1.63 %
Number of Students Retained at Grade 2	0	1	369	0	0	338	0	0	239
Percent of Students Retained at Grade 2	0.00 %	0.21 %	1.00 %	0.00 %	0.00 %	0.94 %	0.00 %	0.00 %	0.66 %
Number of Students Retained at Grade 3	0	0	158	0	0	133	0	0	88
Percent of Students Retained at Grade 3	0.00 %	0.00 %	0.42 %	0.00 %	0.00 %	0.36 %	0.00 %	0.00 %	0.24 %
Number of Students Retained at Grade 4	0	0	86	0	0	59	0	0	35
Percent of Students Retained at Grade 4	0.00 %	0.00 %	0.22 %	0.00 %	0.00 %	0.16 %	0.00 %	0.00 %	0.10 %

Number of Students Retained at Grade 5	0	0	74	0	0	53	0	0	34
Percent of Students Retained at Grade 5	0.00 %	0.00 %	0.19 %	0.00 %	0.00 %	0.14 %	0.00 %	0.00 %	0.09 %
Number of Students Retained at Grade 6	0	1	139	0	1	129	0	0	59
Percent of Students Retained at Grade 6	0.00 %	0.23 %	0.38 %	0.00 %	0.22 %	0.33 %	0.00 %	0.00 %	0.15 %
Number of Students Retained at Grade 7	0	0	209	0	0	208	0	0	87
Percent of Students Retained at Grade 7	0.00 %	0.00 %	0.57 %	0.00 %	0.00 %	0.57 %	0.00 %	0.00 %	0.22 %
Number of Students Retained at Grade 8	0	0	222	0	0	169	0	0	110
Percent of Students Retained at Grade 3	0.00 %	0.00 %	0.61 %	0.00 %	0.00 %	0.46 %	0.00 %	0.00 %	0.30 %



Van Buren School District - 1705000

MODULE: Teacher Quality

DH	MY SCHOOL INFO
	SEARCH • COMPARE • INFORM

					2018-2019			2019-2020	
	School	District	State	School	District	State	School	District	State
Percentage of Teachers Certified (Licensed)	100.0 %	92.0 %	96.8 %	100.0 %	92.1 %	95.9 %	93.6 %	91.5 %	93.1 %
Percentage of Teachers having Bachelor's Degree as Highest Degree Awarded	67.0 %	74.0 %	53.0 %	72.0 %	74.0 %	52.0 %	75.0 %	73.0 %	51.0 %
Percentage of Teachers having Master's Degree as Highest Degree Awarded	33.0 %	25.0 %	42.0 %	28.0 %	25.0 %	43.0 %	25.0 %	26.0 %	44.0 %
Percentage of Teachers with Advanced Degree	0.0 %	1.0 %	1.0 %	0.0 %	1.0 %	1.0 %	0.0 %	1.0 %	1.0 %
	School	District	State	School	District	State	School	District	State
All Economic Levels (All Quartiles All School	ols)								
Number of Teachers (Certified Teachers)	24	511	41,834	26	488	42,200	30	400	43,029
Number of Teachers Required to Receive a Summative Evaluation this year under Teacher Excellence and Support System	6	134	8,035			6,952	9	134	5,362
Number of Teachers Effective or Above under Teacher Excellence and Support System	6	134	7,845			6,731	9	134	5,156
Number Certified by National Board for Professional Teaching Standards	9	31	2,287	11	44	2,377	7	37	2,179
Number of Teachers Teaching with Provisional License							0	3	532
Percentage of Teachers Teaching with Provisional License							0.0 %	0.8 %	1.2 %
Number of Teachers Teaching with Emergency Teaching Permit							0	0	740
Percentage of Teachers Teaching with Emergency Teaching Permit							0.0 %	0.0 %	1.7 %
Number of Teachers Teaching with Emergency or Provisional Credentials							0	3	1,272
Percentage of Teachers Teaching with Emergency or Provisional Credentials							0.0 %	0.8 %	1.7 %
Number of Teachers Teaching with Licensure Exceptions (AWL, CWL or SOI) *							0	29	1,482
Percentage of Teachers Teaching with Licensure Exceptions (AWL, CWL or SOI)							0.0 %	7.3 %	3.4 %
Number of Teachers Teaching Out-of-field on Additional Licensure Plan (ALP)							0	21	2,063
Percentage of Teachers Teaching Out-of-field on Additional Licensure Plan (ALP)							0.0 %	5.3 %	4.8 %
Number of Inexperienced Teachers	0	192	7,134	3	61	7,348	8	99	13,902
Percentage of Teachers who are Inexperienced	0.0 %	37.6 %	17.1 %	11.5 %	12.5 %	17.4 %	26.7 %	24.8 %	32.3 %
Number of Teachers, Principals, and Assistant Principals	26	534	43,663	28	510	1,862	32	423	45,458
Number of Inexperienced Teachers, Principals, and Assistant Principals		192					8	101	14,024



Percentage of Teachers, Principals, and		36.0 %					25.0 %	23.9 %	30.9 %
Assistant Principals who are Inexperienced		36.0 %					25.0 %	23.9 %	30.9 %
*AWL - Act 1240 Waive Licensure, CWL - Charte	r School Waive	Licensure, SOI	- Schools of Inn	ovation					
	School	District	State	School	District	State	School	District	State
High Poverty (Highest Quartile of Schools F	ree and Redu	iced Lunch Pe	rcentage)						
Number of Teachers (Certified Teachers)		21	9,078			6,990			9,862
Number of Teachers Required to Receive a Summative Evaluation this year under Teacher Excellence and Support System			1,324			875			879
Number of Teachers Effective or Above under Feacher Excellence and Support System			1,262			819			825
Number Certified by National Board for Professional Teaching Standards			339			251			373
Number of Teachers Teaching with Provisional .icense									181
Percentage of Teachers Teaching with Provisional License									1.8 %
Number of Teachers Teaching with Emergency Feaching Permit									259
Percentage of Teachers Teaching with Emergency Teaching Permit									2.6 %
Number of Teachers Teaching with Emergency or Provisional Credentials									440
Percentage of Teachers Teaching with Emergency or Provisional Credentials									4.5 %
Number of Teachers Teaching with Licensure Exceptions (AWL, CWL or SOI) *									675
Percentage of Teachers Teaching with Licensure Exceptions (AWL, CWL or SOI)									6.8 %
Number of Teachers Teaching Out-of-field on Additional Licensure Plan (ALP)									499
Percentage of Teachers Teaching Out-of-field on Additional Licensure Plan (ALP)									5.1 %
Number of Inexperienced Teachers		1	1,747			1,367			3,861
Percentage of Teachers who are nexperienced		4.8 %	19.2 %			19.6 %			39.2 %
Number of Teachers, Principals, and Assistant Principals		23	9,504			302			10,430
Number of Inexperienced Teachers, Principals, and Assistant Principals									3,892
Percentage of Teachers, Principals, and Assistant Principals who are Inexperienced									37.3 %
AWL - Act 1240 Waive Licensure, CWL - Charte	r School Waive	e Licensure, SOI	- Schools of Inn	ovation					
	School	District	State	School	District	State	School	District	State
ow Poverty (Lowest Quartile of Schools Fr	ee and Redu	ced Lunch Perd	centage)						
Number of Teachers (Certified Teachers)	24	64	12,453	26	73	14,212			12,540
Number of Teachers Required to Receive a Summative Evaluation this year under Feacher Excellence and Support System	6	7	2,507			2,466			1,583

Number of Teachers Effective or Above under Teacher Excellence and Support System	6	7	2,464			2,407	 	1,514
Number Certified by National Board for Professional Teaching Standards	9	10	877	11	13	1,085	 	831
Number of Teachers Teaching with Provisional License							 	109
Percentage of Teachers Teaching with Provisional License							 	0.9 %
Number of Teachers Teaching with Emergency Teaching Permit							 	94
Percentage of Teachers Teaching with Emergency Teaching Permit							 	0.7 %
Number of Teachers Teaching with Emergency or Provisional Credentials							 	203
Percentage of Teachers Teaching with Emergency or Provisional Credentials							 	1.6 %
Number of Teachers Teaching with Licensure Exceptions (AWL, CWL or SOI) *							 	301
Percentage of Teachers Teaching with Licensure Exceptions (AWL, CWL or SOI)							 	2.4 %
Number of Teachers Teaching Out-of-field on Additional Licensure Plan (ALP)							 	493
Percentage of Teachers Teaching Out-of-field on Additional Licensure Plan (ALP)							 	3.9 %
Number of Inexperienced Teachers	0	2	1,926	3	11	2,422	 	3,570
Percentage of Teachers who are Inexperienced	0.0 %	3.1 %	15.5 %	11.5 %	15.1 %	17.0 %	 	28.5 %
Number of Teachers, Principals, and Assistant Principals	26	67	12,978	28	77	643	 	13,210
Number of Inexperienced Teachers, Principals, and Assistant Principals							 	3,597
Percentage of Teachers, Principals, and Assistant Principals who are Inexperienced							 	27.2 %
*AWI - Act 1240 Waive Licensure CWI - Charter	School Waive	Licensure SOI	- Schools of Inn	ovation				

*AWL - Act 1240 Waive Licensure, CWL - Charter School Waive Licensure, SOI - Schools of Innovation

	2017-20		2018-20		2019-2020		
	Distri	ct	Distri	ct	District		
School Board Training							
	School Board Member	Hours of Training	School Board Member	Hours of Training	School Board Member	Hours of Training	
	Kevin Bell	11.00	Kevin Bell	10.50	Kevin Bell	21.00	
	Theresa Bell	20.75	Theresa Bell	17.75	Theresa Bell	28.75	
	Bob Freeman	0.00	Bob Freeman	34.50	Bob Freeman	45.00	
	Lance Lanier	10.00	Lance Lanier	33.75	Lance Lanier	43.75	
	Christy Mayo	22.00	Christy Mayo	23.25	Christy Mayo	34.25	
	Candice Settle-Beshears 8.00		Candice Settle-Beshears	16.50	Candice Settle-Beshears	33.00	
	Carman Young	21.25	Carman Young	23.25	Carman Young	34.25	



Van Buren School District - 1705000

MODULE: School Expenditures

		2017-2018			2018-2019			2019-2020	
	School	District	State	School	District	State	School	District	State
State and Local Expend	ditures								
State and Local Personnel Expenditures	\$2,418,739	\$35,743,511	\$2,960,908,776	\$2,491,154	\$35,428,484	\$3,000,419,199	\$2,648,462	\$36,345,034	\$3,057,685,304
State and Local Non- Personnel Expenditures	\$455,733	\$8,979,691	\$990,242,548	\$498,202	\$9,510,709	\$1,026,560,444	\$417,339	\$8,560,020	\$973,723,400
State and Local Grand Total Expenditures	\$2,874,472	\$44,723,203	\$3,951,151,324	\$2,989,356	\$44,939,193	\$4,026,979,643	\$3,065,801	\$44,905,054	\$4,031,408,703
State and Local Personnel Per-pupil Expenditures	\$5,426	\$6,202	\$6,231	\$5,435	\$6,201	\$6,316	\$6,078	\$6,456	\$6,419
State and Local Non- Personnel Per-pupil Expenditures	\$1,022	\$1,558	\$2,084	\$1,087	\$1,665	\$2,161	\$958	\$1,521	\$2,044
State and Local Perpupil Expenditures	\$6,449	\$7,760	\$8,315	\$6,522	\$7,866	\$8,477	\$7,036	\$7,977	\$8,463
	School	District	State	School	District	State	School	District	State
Federal Expenditures	OCHOOL	District	Otato	Conoon	District	Otate	CCITOOI	District	Otato
Federal Personnel Expenditures	\$220,611	\$5,051,767	\$608,514,045	\$233,575	\$5,240,337	\$622,312,827	\$220,812	\$5,470,751	\$630,872,733
Federal Non-Personnel Expenditures	\$80,936	\$1,960,500	\$151,320,564	\$74,471	\$1,880,982	\$157,024,285	\$96,837	\$2,068,816	\$152,961,414
Federal Grand Total Expenditures	\$301,547	\$7,012,267	\$759,834,609	\$308,046	\$7,121,319	\$779,337,112	\$317,649	\$7,539,567	\$783,834,148
Federal Personnel Perpupil Expenditures	\$495	\$877	\$1,281	\$510	\$917	\$1,310	\$507	\$972	\$1,324
Federal Non-Personnel Per-pupil Expenditures	\$182	\$340	\$318	\$162	\$329	\$331	\$222	\$368	\$321
Federal Per-pupil Expenditures	\$676	\$1,217	\$1,599	\$672	\$1,246	\$1,641	\$729	\$1,339	\$1,646
	School	District	State	School	District	State	School	District	State
Total Expenditures									
Total Personnel Expenditures	\$2,639,349	\$40,795,278	\$3,569,422,821	\$2,724,728	\$40,668,821	\$3,622,732,026	\$2,869,274	\$41,815,785	\$3,688,558,037
Total Non-Personnel Expenditures	\$536,669	\$10,940,192	\$1,141,563,112	\$572,674	\$11,391,691	\$1,183,584,728	\$514,176	\$10,628,836	\$1,126,684,814



Total Grand Total Expenditures	\$3,176,019	\$51,735,470	\$4,710,985,933	\$3,297,402	\$52,060,512	\$4,806,316,754	\$3,383,450	\$52,444,621	\$4,815,242,851
Total Personnel Perpupil Expenditures	\$5,921	\$7,078	\$7,511	\$5,945	\$7,118	\$7,626	\$6,585	\$7,428	\$7,744
Total Non-Personnel Per-pupil Expenditures	\$1,204	\$1,898	\$2,402	\$1,249	\$1,994	\$2,491	\$1,180	\$1,888	\$2,365
Total Per-pupil Expenditures	\$7,125	\$8,977	\$9,914	\$7,194	\$9,112	\$10,117	\$7,765	\$9,316	\$10,109

^{*} Personnel Expenditures Salaries and Employee Benefits (Object Series 100 and 200)

^{**} Non-Personnel Expenditures = Personnel Expenditures subtracted from Total Expenditures.

		2017-201			2018-201			2019-202	20
	School	District	State	School	District	State	School	District	State
Mills Voted		42.6	38.4		42.6	38.5		42.6	38.8
Average Teacher Salary		\$50,318	\$49,840		\$51,731	\$50,295		\$53,048	\$51,336
Extracurricular Expenditures		\$4,585,507	\$187,202,332		\$4,608,569	\$188,643,761		\$3,991,558	\$201,696,124
Capital Expenditures		\$4,191,955	\$573,071,733		\$11,580,875	\$728,022,446		\$8,533,115	\$728,645,955
Debt Service Expenditures		\$5,089,631	\$294,033,249		\$5,082,321	\$317,051,272		\$4,661,161	\$312,921,645
Free and Redu	ced Meal	S							
Percent of Students Eligible for Free and Reduced Meals	44.4 %	61.2 %	60.2 %	45.2 %	59.4 %	59.6 %	45.5 %	59.6 %	60.2 %
State Free and Reduced- Price Meal Rate††			60.6 %			59.7 %			61.0 %
National Free and Reduced- Price Meal Rate†			57.9 %			56.9 %			57.5 %

[†] Source: FNS National databank.

^{††} State Free and Reduced Meal Rate includes preschool and adult education students.



2019-2020 LEA# 1705032

Rena Elementary School - 1705032

Van Buren School District - 1705000

MODULE: Alternatively Tested

	2017-2018				2018-2019		2019-2020		
	ELA	Math	Science	ELA	Math	Science	ELA	Math	Science
Grade 3	RV	RV	RV	RV	RV	RV	cv	cv	cv
Grade 4	RV	RV	RV	RV	RV	RV	cv	CV	cv
Grade 5	RV	RV	RV	RV	RV	RV	cv	cv	cv

Dynamic Learning Maps assessments were not given in school year 2019-2020 due to the COVID-19 outbreak.



Van Buren School District - 1705000

			2019-2020		
	% Tested	% In Need of Support	% Close	% Ready	% Exceeds
Grade 3 English Language Arts (ELA)					
All	cv	CV	cv	CV	cv
Students with Disabilities	cv	CV	cv	CV	CV
Students without Disabilities	cv	CV	cv	CV	cv
English Learner	cv	CV	cv	cv	cv
Non-English Learner	cv	CV	cv	CV	cv
English Learner Students with Disabilities	cv	CV	cv	CV	cv
English Learner Students without Disabilities	cv	CV	cv	CV	cv
Non-English Learner Students with Disabilities	cv	CV	cv	CV	cv
Non-English Learner Students without Disabilities	cv	CV	cv	CV	cv
Female	CV	CV	CV	cv	CV
Female Students with Disabilities	cv	CV	cv	CV	cv
Female Students without Disabilities	cv	CV	CV	CV	cv
Female English Learner	cv	CV	CV	CV	CV
Female Non-English Learner	cv	CV	CV	CV	cv
Female English Learner with Disabilities	cv	CV	CV	CV	cv
Female English Learner without Disabilities	cv	CV	CV	CV	CV
Female Non-English Learner with Disabilities	cv	CV	CV	CV	CV
Female Non-English Learner without Disabilities	cv	CV	CV	CV	cv
Male	cv	CV	cv	CV	cv
Male Students with Disabilities	cv	CV	CV	CV	cv
Male Students without Disabilities	cv	CV	CV	CV	cv
Male English Learner	cv	CV	cv	CV	cv
Male Non-English Learner	cv	CV	CV	CV	cv
Male English Learner with Disabilities	cv	CV	CV	CV	CV
Male English Learner without Disabilities	cv	CV	CV	CV	cv
Male Non-English Learner with Disabilities	cv	CV	CV	CV	cv
Male Non-English Learner without Disabilities	cv	CV	CV	CV	cv
African-American	cv	CV	CV	CV	CV
African-American Students with Disabilities	cv	CV	CV	CV	cv
African-American Students without Disabilities	CV	CV	CV	CV	CV
African-American English Learner	CV	CV	CV	CV	CV
African-American Non-English Learner	CV	CV	CV	CV	CV
African-American English Learner without Disabilities	CV	CV	CV	CV	CV
African-American Non-English Learner with Disabilities	CV	CV	CV	CV	CV
African-American Non-English Learner without Disabilities	CV	CV	CV	CV	CV
African-American Female	CV	CV	CV	CV	CV
African-American Female with Disabilities	CV	CV	CV	CV	CV
African-American Female without Disabilities	cv	cv	cv	cv	cv

			2019-20	20	
African-American Female Non-English Learner	cv	cv	cv	cv	cv
African-American Female Non-English Learner with Disabilities	cv	CV	cv	cv	cv
African-American Female Non-English Learner without Disabilities	cv	CV	cv	CV	cv
African-American Male	CV	CV	cv	cv	cv
African-American Male without Disabilities	cv	CV	cv	CV	cv
African-American Male English Learner	cv	CV	cv	CV	cv
African-American Male Non-English Learner	CV	CV	cv	cv	cv
African-American Male English Learner without Disabilities	cv	CV	cv	CV	cv
African-American Male Non-English Learner without Disabilities	cv	CV	cv	CV	cv
Hispanic	cv	CV	cv	CV	cv
Hispanic Students with Disabilities	CV	CV	cv	cv	cv
Hispanic Students without Disabilities	CV	CV	cv	cv	cv
Hispanic English Learner	cv	CV	cv	cv	cv
Hispanic Non-English Learner	cv	CV	cv	CV	cv
Hispanic English Learner with Disabilities	CV	cv	CV	cv	cv
Hispanic English Learner without Disabilities	CV	CV	cv	cv	cv
Hispanic Non-English Learner with Disabilities	CV	cv	CV	cv	cv
Hispanic Non-English Learner without Disabilities	CV	CV	cv	cv	cv
Hispanic Female	cv	CV	cv	cv	cv
Hispanic Female with Disabilities	cv	CV	cv	cv	cv
Hispanic Female without Disabilities	CV	cv	cv	cv	cv
Hispanic Female English Learner	CV	cv	CV	cv	cv
Hispanic Female Non-English Learner	CV	cv	CV	cv	cv
Hispanic Female English Learner with Disabilities	CV	cv	CV	cv	cv
Hispanic Female English Learner without Disabilities	CV	cv	CV	cv	cv
Hispanic Female Non-English Learner without Disabilities	CV	CV	cv	CV	cv
Hispanic Male	CV	cv	CV	cv	cv
Hispanic Male with Disabilities	CV	cv	CV	cv	cv
Hispanic Male without Disabilities	CV	cv	CV	cv	cv
Hispanic Male English Learner	CV	CV	cv	CV	cv
Hispanic Male Non-English Learner	CV	cv	CV	cv	cv
Hispanic Male English Learner with Disabilities	CV	cv	CV	cv	cv
Hispanic Male English Learner without Disabilities	CV	cv	CV	cv	cv
Hispanic Male Non-English Learner with Disabilities	CV	CV	cv	cv	cv
Hispanic Male Non-English Learner without Disabilities	cv	CV	cv	cv	cv
Caucasian	cv	cv	CV	CV	cv
Caucasian Students with Disabilities	cv	cv	CV	CV	cv
Caucasian Students without Disabilities	cv	cv	CV	CV	cv
Caucasian Non-English Learner	cv	cv	CV	CV	cv
Caucasian Non-English Learner with Disabilities	CV	CV	cv	cv	cv
Caucasian Non-English Learner without Disabilities	CV	CV	cv	cv	cv
Caucasian Female	cv	cv	CV	CV	cv
Caucasian Female with Disabilities	cv	CV	cv	CV	cv



	2019-2020					
Caucasian Female without Disabilities	cv	cv	cv	cv	cv	
Caucasian Female Non-English Learner	cv	cv	cv	cv	cv	
Caucasian Female Non-English Learner with Disabilities	cv	cv	CV	CV	cv	
Caucasian Female Non-English Learner without Disabilities	cv	cv	CV	CV	CV	
Caucasian Male	cv	cv	cv	cv	CV	
Caucasian Male with Disabilities	cv	cv	CV	CV	CV	
Caucasian Male without Disabilities	cv	cv	CV	CV	CV	
Caucasian Male Non-English Learner	cv	cv	cv	CV	CV	
Caucasian Male Non-English Learner with Disabilities	cv	cv	cv	cv	CV	
Caucasian Male Non-English Learner without Disabilities	CV	cv	CV	CV	CV	



Van Buren School District - 1705000

	2019-2020					
	% Tested	% In Need of Support	% Close	% Ready	% Exceeds	
Grade 3 Mathematics						
All	CV	CV	cv	CV	CV	
Students with Disabilities	CV	CV	cv	CV	CV	
Students without Disabilities	CV	CV	cv	CV	CV	
English Learner	CV	CV	cv	CV	cv	
Non-English Learner	CV	CV	cv	CV	cv	
English Learner Students with Disabilities	CV	CV	cv	CV	CV	
English Learner Students without Disabilities	CV	CV	cv	CV	CV	
Non-English Learner Students with Disabilities	CV	cv	CV	CV	cv	
Non-English Learner Students without Disabilities	CV	cv	CV	CV	cv	
Female	CV	cv	CV	CV	cv	
Female Students with Disabilities	CV	cv	CV	CV	cv	
Female Students without Disabilities	cv	cv	CV	CV	cv	
Female English Learner	cv	cv	CV	CV	cv	
Female Non-English Learner	cv	cv	CV	CV	cv	
Female English Learner with Disabilities	cv	cv	CV	CV	cv	
Female English Learner without Disabilities	cv	cv	CV	CV	cv	
Female Non-English Learner with Disabilities	cv	cv	CV	CV	cv	
Female Non-English Learner without Disabilities	cv	cv	CV	CV	cv	
Male	CV	cv	CV	CV	cv	
Male Students with Disabilities	cv	cv	CV	CV	cv	
Male Students without Disabilities	cv	cv	CV	CV	cv	
Male English Learner	cv	cv	CV	CV	cv	
Male Non-English Learner	cv	cv	CV	CV	cv	
Male English Learner with Disabilities	CV	CV	CV	CV	cv	
Male English Learner without Disabilities	CV	CV	CV	CV	cv	
Male Non-English Learner with Disabilities	CV	CV	CV	CV	cv	
Male Non-English Learner without Disabilities	cv	cv	CV	CV	cv	
African-American	cv	cv	CV	CV	cv	
African-American Students with Disabilities	cv	cv	CV	CV	cv	
African-American Students without Disabilities	cv	cv	CV	CV	cv	
African-American English Learner	cv	cv	CV	CV	cv	
African-American Non-English Learner	CV	CV	CV	CV	cv	
African-American English Learner without Disabilities	cv	cv	CV	CV	cv	
African-American Non-English Learner with Disabilities	cv	cv	CV	CV	cv	
African-American Non-English Learner without Disabilities	cv	cv	cv	CV	cv	
African-American Female	CV	CV	CV	CV	CV	
African-American Female with Disabilities	CV	cv	CV	CV	cv	
African-American Female without Disabilities	cv	cv	cv	CV	cv	

			2019-20	20	
African-American Female Non-English Learner	cv	cv	cv	cv	cv
African-American Female Non-English Learner with Disabilities	cv	CV	cv	cv	cv
African-American Female Non-English Learner without Disabilities	cv	CV	cv	CV	cv
African-American Male	CV	CV	cv	cv	cv
African-American Male without Disabilities	cv	CV	cv	CV	cv
African-American Male English Learner	cv	CV	cv	CV	cv
African-American Male Non-English Learner	CV	CV	cv	CV	cv
African-American Male English Learner without Disabilities	cv	CV	cv	CV	cv
African-American Male Non-English Learner without Disabilities	cv	CV	cv	CV	cv
Hispanic	cv	CV	cv	CV	cv
Hispanic Students with Disabilities	CV	CV	cv	CV	cv
Hispanic Students without Disabilities	CV	CV	cv	CV	cv
Hispanic English Learner	cv	CV	cv	cv	cv
Hispanic Non-English Learner	cv	CV	cv	CV	cv
Hispanic English Learner with Disabilities	CV	cv	CV	cv	cv
Hispanic English Learner without Disabilities	CV	CV	cv	CV	cv
Hispanic Non-English Learner with Disabilities	CV	cv	CV	cv	cv
Hispanic Non-English Learner without Disabilities	CV	CV	cv	cv	cv
Hispanic Female	cv	CV	cv	cv	cv
Hispanic Female with Disabilities	cv	CV	cv	cv	cv
Hispanic Female without Disabilities	CV	cv	cv	cv	cv
Hispanic Female English Learner	CV	cv	CV	cv	cv
Hispanic Female Non-English Learner	CV	cv	CV	cv	cv
Hispanic Female English Learner with Disabilities	CV	cv	CV	cv	cv
Hispanic Female English Learner without Disabilities	CV	cv	CV	cv	cv
Hispanic Female Non-English Learner without Disabilities	CV	CV	cv	CV	cv
Hispanic Male	CV	cv	CV	cv	cv
Hispanic Male with Disabilities	CV	cv	CV	cv	cv
Hispanic Male without Disabilities	CV	cv	CV	cv	cv
Hispanic Male English Learner	CV	CV	cv	CV	cv
Hispanic Male Non-English Learner	CV	cv	CV	cv	cv
Hispanic Male English Learner with Disabilities	CV	cv	CV	cv	cv
Hispanic Male English Learner without Disabilities	CV	cv	CV	cv	cv
Hispanic Male Non-English Learner with Disabilities	CV	CV	cv	cv	cv
Hispanic Male Non-English Learner without Disabilities	cv	CV	cv	cv	cv
Caucasian	cv	cv	CV	CV	cv
Caucasian Students with Disabilities	cv	cv	CV	CV	cv
Caucasian Students without Disabilities	cv	cv	CV	CV	cv
Caucasian Non-English Learner	cv	cv	CV	CV	cv
Caucasian Non-English Learner with Disabilities	CV	CV	cv	cv	cv
Caucasian Non-English Learner without Disabilities	CV	CV	cv	cv	cv
Caucasian Female	cv	cv	CV	CV	cv
Caucasian Female with Disabilities	cv	CV	cv	CV	cv



	2019-2020					
Caucasian Female without Disabilities	cv	cv	cv	cv	cv	
Caucasian Female Non-English Learner	cv	cv	CV	CV	CV	
Caucasian Female Non-English Learner with Disabilities	cv	cv	CV	CV	CV	
Caucasian Female Non-English Learner without Disabilities	cv	cv	CV	CV	CV	
Caucasian Male	cv	cv	CV	CV	CV	
Caucasian Male with Disabilities	cv	cv	CV	CV	cv	
Caucasian Male without Disabilities	cv	cv	CV	CV	CV	
Caucasian Male Non-English Learner	cv	cv	CV	CV	cv	
Caucasian Male Non-English Learner with Disabilities	cv	cv	cv	cv	cv	
Caucasian Male Non-English Learner without Disabilities	cv	cv	CV	CV	cv	



Van Buren School District - 1705000

	2019-2020					
	% Tested	% In Need of Support	% Close	% Ready	% Exceeds	
Grade 3 Science						
All	cv	cv	cv	CV	CV	
Students with Disabilities	cv	CV	CV	CV	CV	
Students without Disabilities	cv	CV	CV	CV	CV	
English Learner	cv	CV	cv	CV	cv	
Non-English Learner	cv	CV	cv	CV	cv	
English Learner Students with Disabilities	cv	CV	cv	CV	cv	
English Learner Students without Disabilities	cv	CV	cv	CV	cv	
Non-English Learner Students with Disabilities	cv	CV	cv	CV	cv	
Non-English Learner Students without Disabilities	cv	cv	cv	CV	CV	
Female	cv	cv	CV	CV	cv	
Female Students with Disabilities	cv	cv	cv	CV	CV	
Female Students without Disabilities	cv	cv	CV	CV	CV	
Female English Learner	cv	cv	CV	CV	CV	
Female Non-English Learner	cv	cv	CV	CV	CV	
Female English Learner with Disabilities	cv	cv	CV	CV	CV	
Female English Learner without Disabilities	cv	CV	CV	CV	CV	
Female Non-English Learner with Disabilities	cv	CV	CV	CV	CV	
Female Non-English Learner without Disabilities	cv	CV	CV	CV	CV	
Male	cv	cv	CV	CV	cv	
Male Students with Disabilities	cv	CV	CV	CV	CV	
Male Students without Disabilities	cv	CV	CV	CV	CV	
Male English Learner	cv	CV	CV	CV	CV	
Male Non-English Learner	cv	CV	CV	CV	CV	
Male English Learner with Disabilities	cv	cv	cv	CV	cv	
Male English Learner without Disabilities	cv	cv	cv	CV	cv	
Male Non-English Learner with Disabilities	cv	CV	CV	CV	CV	
Male Non-English Learner without Disabilities	cv	CV	CV	CV	CV	
African-American	cv	cv	cv	CV	cv	
African-American Students with Disabilities	cv	cv	cv	CV	cv	
African-American Students without Disabilities	CV	CV	cv	CV	CV	
African-American English Learner	CV	CV	cv	CV	CV	
African-American Non-English Learner	cv	cv	cv	CV	CV	
African-American English Learner without Disabilities	cv	cv	CV	CV	CV	
African-American Non-English Learner with Disabilities	cv	cv	CV	CV	CV	
African-American Non-English Learner without Disabilities	CV	CV	cv	CV	CV	
African-American Female	cv	cv	CV	CV	CV	
African-American Female with Disabilities	cv	cv	CV	CV	cv	
African-American Female without Disabilities	cv	cv	cv	cv	cv	

			2019-20)20	
African-American Female Non-English Learner	CV	CV	cv	CV	CV
African-American Female Non-English Learner with Disabilities	cv	CV	CV	CV	cv
African-American Female Non-English Learner without Disabilities	cv	cv	CV	CV	cv
African-American Male	cv	CV	CV	CV	cv
African-American Male without Disabilities	cv	cv	CV	CV	CV
African-American Male English Learner	cv	cv	CV	CV	cv
African-American Male Non-English Learner	cv	cv	CV	CV	cv
African-American Male English Learner without Disabilities	cv	cv	cv	CV	cv
African-American Male Non-English Learner without Disabilities	cv	cv	cv	CV	cv
Hispanic	cv	cv	cv	cv	cv
Hispanic Students with Disabilities	cv	cv	cv	CV	cv
Hispanic Students without Disabilities	cv	cv	cv	cv	cv
Hispanic English Learner	cv	cv	cv	cv	cv
Hispanic Non-English Learner	cv	cv	cv	cv	cv
Hispanic English Learner with Disabilities	cv	cv	CV	CV	cv
Hispanic English Learner without Disabilities	cv	cv	CV	CV	cv
Hispanic Non-English Learner with Disabilities	cv	cv	CV	CV	cv
Hispanic Non-English Learner without Disabilities	cv	cv	CV	CV	cv
Hispanic Female	cv	cv	CV	CV	cv
Hispanic Female with Disabilities	cv	cv	CV	CV	cv
Hispanic Female without Disabilities	cv	cv	CV	CV	cv
Hispanic Female English Learner	cv	cv	CV	CV	CV
Hispanic Female Non-English Learner	cv	cv	CV	CV	cv
Hispanic Female English Learner with Disabilities	cv	cv	CV	CV	CV
Hispanic Female English Learner without Disabilities	cv	cv	CV	CV	cv
Hispanic Female Non-English Learner without Disabilities	cv	cv	cv	cv	cv
Hispanic Male	cv	cv	CV	CV	cv
Hispanic Male with Disabilities	cv	cv	CV	CV	cv
Hispanic Male without Disabilities	cv	cv	cv	cv	cv
Hispanic Male English Learner	cv	cv	cv	cv	cv
Hispanic Male Non-English Learner	cv	cv	cv	CV	cv
Hispanic Male English Learner with Disabilities	cv	cv	cv	cv	cv
Hispanic Male English Learner without Disabilities	cv	cv	cv	cv	cv
Hispanic Male Non-English Learner with Disabilities	cv	cv	cv	cv	cv
Hispanic Male Non-English Learner without Disabilities	cv	cv	CV	CV	cv
Caucasian	cv	cv	cv	cv	cv
Caucasian Students with Disabilities	cv	cv	cv	cv	cv
Caucasian Students without Disabilities	cv	cv	CV	cv	cv
Caucasian Non-English Learner	cv	cv	CV	CV	cv
Caucasian Non-English Learner with Disabilities	cv	cv	CV	CV	cv
Caucasian Non-English Learner without Disabilities	cv	cv	CV	CV	cv
Caucasian Female	cv	CV	CV	CV	cv
Caucasian Female with Disabilities	cv	cv	cv	CV	cv



	2019-2020					
Caucasian Female without Disabilities	cv	cv	cv	cv	cv	
Caucasian Female Non-English Learner	cv	cv	CV	CV	CV	
Caucasian Female Non-English Learner with Disabilities	cv	cv	CV	CV	CV	
Caucasian Female Non-English Learner without Disabilities	cv	cv	CV	CV	CV	
Caucasian Male	cv	cv	cv	CV	cv	
Caucasian Male with Disabilities	cv	cv	CV	CV	cv	
Caucasian Male without Disabilities	cv	cv	CV	CV	cv	
Caucasian Male Non-English Learner	cv	cv	cv	CV	cv	
Caucasian Male Non-English Learner with Disabilities	cv	cv	cv	CV	cv	
Caucasian Male Non-English Learner without Disabilities	cv	cv	CV	CV	cv	



Van Buren School District - 1705000

	2019-2020					
	% Tested	% In Need of Support	% Close	% Ready	% Exceeds	
Grade 4 English Language Arts (ELA)						
All	cv	CV	cv	CV	CV	
Students with Disabilities	cv	CV	cv	CV	CV	
Students without Disabilities	CV	CV	CV	CV	CV	
English Learner	cv	CV	cv	CV	CV	
Non-English Learner	cv	CV	cv	CV	CV	
English Learner Students with Disabilities	cv	CV	cv	CV	CV	
English Learner Students without Disabilities	cv	CV	cv	CV	CV	
Non-English Learner Students with Disabilities	cv	CV	cv	CV	cv	
Non-English Learner Students without Disabilities	cv	CV	cv	CV	cv	
Female	CV	cv	CV	CV	CV	
Female Students with Disabilities	cv	CV	cv	CV	cv	
Female Students without Disabilities	cv	cv	cv	CV	cv	
Female English Learner	cv	cv	cv	CV	cv	
Female Non-English Learner	cv	cv	cv	CV	cv	
Female English Learner with Disabilities	cv	CV	cv	CV	cv	
Female English Learner without Disabilities	cv	cv	cv	CV	cv	
Female Non-English Learner with Disabilities	cv	cv	cv	CV	cv	
Female Non-English Learner without Disabilities	cv	cv	cv	CV	CV	
Male	cv	CV	cv	CV	cv	
Male Students with Disabilities	cv	cv	cv	CV	cv	
Male Students without Disabilities	cv	cv	cv	CV	cv	
Male English Learner	cv	cv	cv	CV	CV	
Male Non-English Learner	cv	cv	cv	CV	cv	
Male English Learner with Disabilities	cv	cv	cv	CV	CV	
Male English Learner without Disabilities	cv	cv	cv	CV	cv	
Male Non-English Learner with Disabilities	cv	cv	cv	CV	cv	
Male Non-English Learner without Disabilities	cv	cv	cv	CV	cv	
African-American	cv	CV	CV	CV	CV	
African-American Students with Disabilities	cv	CV	CV	CV	CV	
African-American Students without Disabilities	cv	CV	CV	CV	CV	
African-American English Learner	cv	cv	cv	CV	cv	
African-American Non-English Learner	CV	CV	CV	cv	cv	
African-American English Learner without Disabilities	CV	CV	CV	cv	cv	
African-American Non-English Learner with Disabilities	CV	CV	cv	CV	CV	
African-American Non-English Learner without Disabilities	CV	CV	cv	CV	CV	
African-American Female	CV	cv	cv	CV	CV	
African-American Female with Disabilities	CV	cv	cv	CV	CV	
African-American Female without Disabilities	cv	cv	cv	cv	cv	

			2019-20)20	
African-American Female Non-English Learner	CV	CV	cv	cv	CV
African-American Female Non-English Learner with Disabilities	cv	CV	CV	CV	cv
African-American Female Non-English Learner without Disabilities	cv	CV	CV	CV	cv
African-American Male	cv	cv	CV	CV	cv
African-American Male without Disabilities	CV	CV	CV	CV	CV
African-American Male English Learner	CV	CV	CV	CV	CV
African-American Male Non-English Learner	cv	CV	CV	CV	cv
African-American Male English Learner without Disabilities	CV	CV	CV	CV	CV
African-American Male Non-English Learner without Disabilities	CV	CV	CV	CV	CV
Hispanic	CV	CV	CV	CV	CV
Hispanic Students with Disabilities	cv	CV	CV	CV	cv
Hispanic Students without Disabilities	cv	CV	CV	CV	cv
Hispanic English Learner	cv	cv	CV	CV	CV
Hispanic Non-English Learner	cv	cv	cv	CV	cv
Hispanic English Learner with Disabilities	cv	CV	CV	cv	cv
Hispanic English Learner without Disabilities	cv	CV	CV	cv	cv
Hispanic Non-English Learner with Disabilities	cv	CV	CV	cv	cv
Hispanic Non-English Learner without Disabilities	cv	CV	CV	cv	cv
Hispanic Female	CV	CV	CV	CV	cv
Hispanic Female with Disabilities	CV	CV	CV	CV	cv
Hispanic Female without Disabilities	CV	CV	CV	CV	cv
Hispanic Female English Learner	cv	CV	CV	CV	cv
Hispanic Female Non-English Learner	CV	CV	CV	CV	cv
Hispanic Female English Learner with Disabilities	CV	CV	CV	CV	cv
Hispanic Female English Learner without Disabilities	cv	CV	CV	cv	cv
Hispanic Female Non-English Learner without Disabilities	cv	CV	CV	cv	cv
Hispanic Male	CV	CV	CV	CV	cv
Hispanic Male with Disabilities	CV	CV	CV	CV	cv
Hispanic Male without Disabilities	CV	CV	CV	CV	cv
Hispanic Male English Learner	CV	CV	CV	CV	cv
Hispanic Male Non-English Learner	cv	cv	CV	CV	CV
Hispanic Male English Learner with Disabilities	cv	cv	CV	CV	CV
Hispanic Male English Learner without Disabilities	cv	cv	CV	CV	CV
Hispanic Male Non-English Learner with Disabilities	cv	CV	CV	CV	cv
Hispanic Male Non-English Learner without Disabilities	CV	cv	cv	CV	cv
Caucasian	CV	CV	CV	CV	cv
Caucasian Students with Disabilities	CV	CV	CV	CV	cv
Caucasian Students without Disabilities	cv	cv	CV	CV	CV
Caucasian Non-English Learner	cv	cv	cv	cv	cv
Caucasian Non-English Learner with Disabilities	cv	cv	cv	cv	cv
Caucasian Non-English Learner without Disabilities	cv	cv	cv	cv	cv
Caucasian Female	cv	cv	cv	cv	cv
	cv	cv	cv		



	2019-2020					
Caucasian Female without Disabilities	cv	cv	CV	cv	cv	
Caucasian Female Non-English Learner	cv	cv	CV	CV	CV	
Caucasian Female Non-English Learner with Disabilities	cv	cv	CV	CV	CV	
Caucasian Female Non-English Learner without Disabilities	cv	cv	CV	CV	CV	
Caucasian Male	cv	cv	cv	CV	cv	
Caucasian Male with Disabilities	cv	cv	CV	CV	cv	
Caucasian Male without Disabilities	cv	cv	CV	CV	cv	
Caucasian Male Non-English Learner	cv	cv	cv	CV	cv	
Caucasian Male Non-English Learner with Disabilities	cv	cv	cv	CV	cv	
Caucasian Male Non-English Learner without Disabilities	cv	cv	CV	CV	cv	



Van Buren School District - 1705000

			2019-2020		
	% Tested	% In Need of Support	% Close	% Ready	% Exceeds
Grade 4 Mathematics					
All	cv	CV	CV	CV	cv
Students with Disabilities	CV	CV	CV	CV	cv
Students without Disabilities	CV	CV	CV	CV	cv
English Learner	cv	CV	CV	CV	cv
Non-English Learner	cv	CV	CV	CV	cv
English Learner Students with Disabilities	cv	CV	CV	CV	cv
English Learner Students without Disabilities	CV	CV	CV	CV	cv
Non-English Learner Students with Disabilities	cv	CV	CV	CV	cv
Non-English Learner Students without Disabilities	cv	CV	CV	CV	cv
Female	cv	CV	CV	CV	cv
Female Students with Disabilities	cv	CV	CV	CV	cv
Female Students without Disabilities	cv	CV	CV	CV	cv
Female English Learner	cv	CV	CV	CV	cv
Female Non-English Learner	cv	CV	CV	CV	cv
Female English Learner with Disabilities	cv	CV	CV	CV	cv
Female English Learner without Disabilities	cv	CV	CV	CV	cv
Female Non-English Learner with Disabilities	cv	CV	CV	CV	cv
Female Non-English Learner without Disabilities	cv	CV	CV	CV	cv
Male	CV	CV	CV	CV	cv
Male Students with Disabilities	cv	CV	CV	CV	cv
Male Students without Disabilities	cv	CV	CV	CV	cv
Male English Learner	cv	CV	CV	CV	cv
Male Non-English Learner	cv	CV	CV	CV	cv
Male English Learner with Disabilities	cv	CV	cv	CV	CV
Male English Learner without Disabilities	cv	CV	cv	CV	CV
Male Non-English Learner with Disabilities	cv	CV	CV	CV	cv
Male Non-English Learner without Disabilities	cv	CV	CV	CV	cv
African-American	cv	CV	cv	CV	CV
African-American Students with Disabilities	cv	CV	CV	CV	cv
African-American Students without Disabilities	cv	CV	CV	CV	cv
African-American English Learner	cv	CV	CV	CV	cv
African-American Non-English Learner	cv	CV	cv	CV	CV
African-American English Learner without Disabilities	cv	CV	CV	CV	cv
African-American Non-English Learner with Disabilities	cv	CV	CV	CV	cv
African-American Non-English Learner without Disabilities	cv	CV	cv	CV	cv
African-American Female	CV	CV	CV	CV	cv
African-American Female with Disabilities	CV	CV	CV	CV	CV
African-American Female without Disabilities	CV	cv	cv	cv	cv

	2019-2020				
African-American Female Non-English Learner	CV	cv	cv	CV	cv
African-American Female Non-English Learner with Disabilities	CV	CV	CV	CV	CV
African-American Female Non-English Learner without Disabilities	CV	CV	cv	CV	CV
African-American Male	cv	CV	CV	cv	CV
African-American Male without Disabilities	CV	CV	CV	CV	CV
African-American Male English Learner	CV	CV	CV	CV	CV
African-American Male Non-English Learner	CV	CV	cv	CV	CV
African-American Male English Learner without Disabilities	CV	CV	CV	CV	CV
African-American Male Non-English Learner without Disabilities	CV	CV	CV	CV	CV
Hispanic	CV	CV	CV	CV	CV
Hispanic Students with Disabilities	CV	CV	CV	CV	CV
Hispanic Students without Disabilities	CV	CV	CV	CV	CV
Hispanic English Learner	CV	CV	CV	CV	CV
Hispanic Non-English Learner	CV	CV	CV	CV	CV
Hispanic English Learner with Disabilities	CV	CV	cv	CV	CV
Hispanic English Learner without Disabilities	CV	CV	cv	CV	CV
Hispanic Non-English Learner with Disabilities	CV	CV	CV	CV	CV
Hispanic Non-English Learner without Disabilities	CV	CV	CV	CV	CV
Hispanic Female	CV	CV	cv	CV	CV
Hispanic Female with Disabilities	CV	CV	CV	CV	CV
Hispanic Female without Disabilities	CV	CV	CV	CV	CV
Hispanic Female English Learner	cv	CV	CV	cv	CV
Hispanic Female Non-English Learner	CV	CV	CV	CV	CV
Hispanic Female English Learner with Disabilities	cv	CV	CV	cv	CV
Hispanic Female English Learner without Disabilities	cv	CV	CV	cv	CV
Hispanic Female Non-English Learner without Disabilities	cv	cv	cv	cv	CV
Hispanic Male	cv	CV	CV	cv	CV
Hispanic Male with Disabilities	cv	CV	CV	cv	CV
Hispanic Male without Disabilities	CV	CV	CV	CV	CV
Hispanic Male English Learner	CV	CV	CV	CV	CV
Hispanic Male Non-English Learner	cv	cv	cv	cv	CV
Hispanic Male English Learner with Disabilities	CV	CV	CV	CV	CV
Hispanic Male English Learner without Disabilities	CV	CV	CV	CV	CV
Hispanic Male Non-English Learner with Disabilities	CV	CV	CV	CV	CV
Hispanic Male Non-English Learner without Disabilities	cv	cv	cv	cv	CV
Caucasian	CV	CV	CV	CV	CV
Caucasian Students with Disabilities	CV	CV	CV	CV	CV
Caucasian Students without Disabilities	CV	CV	CV	CV	CV
Caucasian Non-English Learner	cv	cv	cv	cv	CV
Caucasian Non-English Learner with Disabilities	CV	CV	CV	CV	CV
Caucasian Non-English Learner without Disabilities	cv	CV	CV	cv	CV
Caucasian Female	CV	CV	CV	CV	CV
Caucasian Female with Disabilities	cv	CV	CV	cv	CV



	2019-2020				
Caucasian Female without Disabilities	cv	cv	cv	cv	cv
Caucasian Female Non-English Learner	CV	cv	CV	CV	cv
Caucasian Female Non-English Learner with Disabilities	CV	cv	CV	CV	cv
Caucasian Female Non-English Learner without Disabilities	CV	cv	CV	CV	cv
Caucasian Male	CV	cv	CV	CV	cv
Caucasian Male with Disabilities	CV	cv	CV	CV	cv
Caucasian Male without Disabilities	CV	cv	CV	CV	cv
Caucasian Male Non-English Learner	cv	cv	cv	CV	cv
Caucasian Male Non-English Learner with Disabilities	cv	cv	cv	cv	cv
Caucasian Male Non-English Learner without Disabilities	CV	CV	CV	CV	cv



Van Buren School District - 1705000

		2019-2020				
	% Tested	% In Need of Support	% Close	% Ready	% Exceeds	
Grade 4 Science						
All	cv	CV	cv	CV	cv	
Students with Disabilities	CV	CV	cv	CV	cv	
Students without Disabilities	CV	CV	cv	CV	cv	
English Learner	cv	CV	CV	CV	cv	
Non-English Learner	cv	CV	cv	CV	cv	
English Learner Students with Disabilities	cv	CV	cv	CV	cv	
English Learner Students without Disabilities	cv	CV	cv	CV	cv	
Non-English Learner Students with Disabilities	cv	CV	CV	CV	cv	
Non-English Learner Students without Disabilities	cv	CV	CV	CV	CV	
Female	cv	CV	CV	CV	CV	
Female Students with Disabilities	cv	CV	CV	CV	CV	
Female Students without Disabilities	cv	CV	cv	CV	cv	
Female English Learner	CV	CV	cv	CV	cv	
Female Non-English Learner	cv	CV	cv	CV	cv	
Female English Learner with Disabilities	cv	CV	cv	CV	cv	
Female English Learner without Disabilities	CV	CV	cv	CV	cv	
Female Non-English Learner with Disabilities	cv	CV	cv	CV	cv	
Female Non-English Learner without Disabilities	cv	CV	cv	CV	cv	
Male	cv	CV	cv	CV	cv	
Male Students with Disabilities	CV	CV	cv	CV	cv	
Male Students without Disabilities	cv	CV	cv	CV	cv	
Male English Learner	cv	CV	cv	CV	cv	
Male Non-English Learner	cv	CV	cv	CV	cv	
Male English Learner with Disabilities	CV	CV	cv	CV	cv	
Male English Learner without Disabilities	CV	CV	cv	CV	cv	
Male Non-English Learner with Disabilities	CV	CV	cv	CV	cv	
Male Non-English Learner without Disabilities	CV	CV	cv	CV	cv	
African-American	CV	CV	CV	CV	cv	
African-American Students with Disabilities	CV	CV	CV	CV	cv	
African-American Students without Disabilities	CV	CV	CV	CV	cv	
African-American English Learner	CV	CV	CV	CV	cv	
African-American Non-English Learner	CV	CV	CV	CV	cv	
African-American English Learner without Disabilities	CV	CV	CV	CV	cv	
African-American Non-English Learner with Disabilities	cv	CV	CV	CV	cv	
African-American Non-English Learner without Disabilities	cv	CV	CV	CV	cv	
African-American Female	CV	CV	CV	CV	CV	
African-American Female with Disabilities	cv	CV	CV	CV	cv	
African-American Female without Disabilities	cv	cv	CV	cv	cv	

	2019-2020				
African-American Female Non-English Learner	cv	cv	cv	cv	cv
African-American Female Non-English Learner with Disabilities	cv	CV	cv	cv	cv
African-American Female Non-English Learner without Disabilities	cv	CV	CV	CV	cv
African-American Male	CV	CV	cv	cv	cv
African-American Male without Disabilities	cv	CV	cv	CV	cv
African-American Male English Learner	cv	CV	CV	CV	cv
African-American Male Non-English Learner	cv	CV	cv	CV	cv
African-American Male English Learner without Disabilities	cv	CV	CV	CV	cv
African-American Male Non-English Learner without Disabilities	cv	CV	CV	CV	cv
Hispanic	cv	CV	CV	CV	cv
Hispanic Students with Disabilities	cv	CV	cv	CV	cv
Hispanic Students without Disabilities	cv	CV	cv	CV	cv
Hispanic English Learner	cv	CV	cv	cv	cv
Hispanic Non-English Learner	cv	CV	cv	CV	cv
Hispanic English Learner with Disabilities	cv	CV	cv	CV	cv
Hispanic English Learner without Disabilities	cv	CV	cv	CV	cv
Hispanic Non-English Learner with Disabilities	CV	cv	CV	cv	cv
Hispanic Non-English Learner without Disabilities	CV	CV	cv	cv	cv
Hispanic Female	cv	CV	cv	cv	cv
Hispanic Female with Disabilities	cv	CV	cv	cv	cv
Hispanic Female without Disabilities	CV	cv	CV	cv	cv
Hispanic Female English Learner	CV	cv	CV	cv	cv
Hispanic Female Non-English Learner	CV	cv	CV	cv	cv
Hispanic Female English Learner with Disabilities	CV	cv	CV	cv	cv
Hispanic Female English Learner without Disabilities	CV	cv	CV	cv	cv
Hispanic Female Non-English Learner without Disabilities	cv	CV	cv	CV	cv
Hispanic Male	CV	cv	CV	cv	cv
Hispanic Male with Disabilities	CV	cv	CV	cv	cv
Hispanic Male without Disabilities	CV	cv	CV	cv	cv
Hispanic Male English Learner	cv	CV	cv	CV	cv
Hispanic Male Non-English Learner	CV	cv	CV	cv	cv
Hispanic Male English Learner with Disabilities	CV	cv	CV	cv	cv
Hispanic Male English Learner without Disabilities	CV	cv	CV	cv	cv
Hispanic Male Non-English Learner with Disabilities	CV	CV	CV	cv	CV
Hispanic Male Non-English Learner without Disabilities	CV	cv	cv	cv	CV
Caucasian	CV	cv	CV	cv	CV
Caucasian Students with Disabilities	CV	CV	CV	cv	CV
Caucasian Students without Disabilities	CV	cv	cv	cv	CV
Caucasian Non-English Learner	CV	cv	cv	cv	CV
Caucasian Non-English Learner with Disabilities	CV	cv	cv	cv	CV
Caucasian Non-English Learner without Disabilities	cv	cv	cv	cv	cv
Caucasian Female	cv	CV	CV	cv	cv
Caucasian Female with Disabilities	cv	CV	cv	cv	cv



	2019-2020				
Caucasian Female without Disabilities	cv	cv	cv	cv	cv
Caucasian Female Non-English Learner	cv	cv	CV	CV	CV
Caucasian Female Non-English Learner with Disabilities	cv	cv	CV	CV	CV
Caucasian Female Non-English Learner without Disabilities	cv	cv	CV	CV	CV
Caucasian Male	cv	cv	CV	CV	CV
Caucasian Male with Disabilities	cv	cv	CV	CV	cv
Caucasian Male without Disabilities	cv	cv	CV	CV	cv
Caucasian Male Non-English Learner	cv	cv	CV	CV	CV
Caucasian Male Non-English Learner with Disabilities	cv	cv	cv	cv	cv
Caucasian Male Non-English Learner without Disabilities	cv	cv	CV	CV	cv



Van Buren School District - 1705000

MY SCHOOL INFO SEARCH • COMPARE • INFORM
SEARCH • COMPARE • INFORM

	2019-2020					
	% Tested	% In Need of Support	% Close	% Ready	% Exceeds	
Grade 5 English Language Arts (ELA)						
All	cv	CV	cv	CV	CV	
Students with Disabilities	cv	CV	CV	CV	CV	
Students without Disabilities	cv	CV	cv	CV	CV	
English Learner	cv	CV	cv	CV	cv	
Non-English Learner	cv	CV	cv	CV	cv	
English Learner Students with Disabilities	cv	CV	cv	CV	CV	
English Learner Students without Disabilities	cv	CV	cv	CV	cv	
Non-English Learner Students with Disabilities	cv	CV	cv	CV	cv	
Non-English Learner Students without Disabilities	cv	CV	cv	CV	cv	
Female	CV	CV	cv	CV	CV	
Female Students with Disabilities	cv	CV	cv	CV	cv	
Female Students without Disabilities	cv	CV	cv	CV	cv	
Female English Learner	cv	CV	cv	CV	cv	
Female Non-English Learner	cv	CV	cv	CV	cv	
Female English Learner with Disabilities	cv	CV	cv	CV	cv	
Female English Learner without Disabilities	cv	CV	cv	CV	cv	
Female Non-English Learner with Disabilities	cv	CV	cv	CV	cv	
Female Non-English Learner without Disabilities	cv	CV	cv	CV	cv	
Male	cv	CV	cv	CV	cv	
Male Students with Disabilities	cv	cv	cv	CV	CV	
Male Students without Disabilities	cv	CV	cv	CV	cv	
Male English Learner	cv	CV	cv	CV	cv	
Male Non-English Learner	cv	CV	cv	CV	cv	
Male English Learner with Disabilities	cv	cv	cv	CV	CV	
Male English Learner without Disabilities	cv	cv	cv	CV	CV	
Male Non-English Learner with Disabilities	cv	CV	cv	CV	cv	
Male Non-English Learner without Disabilities	cv	CV	cv	CV	cv	
African-American	cv	cv	cv	CV	cv	
African-American Students with Disabilities	cv	cv	cv	CV	cv	
African-American Students without Disabilities	cv	cv	cv	CV	cv	
African-American English Learner	cv	cv	cv	CV	cv	
African-American Non-English Learner	cv	cv	CV	CV	CV	
African-American English Learner without Disabilities	cv	cv	CV	CV	CV	
African-American Non-English Learner with Disabilities	cv	cv	CV	CV	CV	
African-American Non-English Learner without Disabilities	CV	CV	cv	CV	CV	
African-American Female	cv	CV	cv	CV	CV	
African-American Female with Disabilities	cv	cv	CV	CV	CV	
African-American Female without Disabilities	cv	cv	cv	cv	cv	

African-American Female Non-English Learner African-American Female Non-English Learner with Disabilities	CV				
•		CV	cv	CV	cv
Amedi-American i emale Non-English Learner with Disabilities	cv	cv	cv	cv	cv
African-American Female Non-English Learner without	CV	cv	CV	CV	CV
Disabilities	CV	CV	CV	CV	CV
African-American Male	cv	CV	cv	cv	cv
African-American Male without Disabilities	CV	CV	CV	CV	cv
African-American Male English Learner	CV	CV	cv	cv	cv
African-American Male Non-English Learner	CV	CV	cv	cv	cv
African-American Male English Learner without Disabilities	CV	CV	cv	cv	cv
African-American Male Non-English Learner without Disabilities	CV	CV	cv	cv	cv
Hispanic	CV	CV	cv	cv	cv
Hispanic Students with Disabilities	CV	CV	CV	cv	cv
Hispanic Students without Disabilities	CV	CV	CV	cv	cv
Hispanic English Learner	CV	CV	cv	cv	cv
Hispanic Non-English Learner	CV	CV	cv	cv	cv
Hispanic English Learner with Disabilities	CV	cv	CV	cv	cv
Hispanic English Learner without Disabilities	cv	cv	cv	cv	cv
Hispanic Non-English Learner with Disabilities	cv	cv	cv	cv	cv
Hispanic Non-English Learner without Disabilities	cv	cv	cv	cv	cv
Hispanic Female	cv	CV	cv	cv	cv
Hispanic Female with Disabilities	cv	CV	cv	cv	cv
Hispanic Female without Disabilities	cv	cv	cv	cv	cv
Hispanic Female English Learner	cv	cv	cv	cv	cv
Hispanic Female Non-English Learner	cv	cv	cv	cv	cv
Hispanic Female English Learner with Disabilities	cv	CV	cv	cv	cv
Hispanic Female English Learner without Disabilities	cv	CV	cv	cv	cv
Hispanic Female Non-English Learner without Disabilities	cv	CV	cv	cv	cv
Hispanic Male	CV	CV	cv	cv	cv
Hispanic Male with Disabilities	CV	CV	cv	cv	cv
Hispanic Male without Disabilities	CV	CV	cv	cv	cv
Hispanic Male English Learner	CV	CV	cv	cv	cv
Hispanic Male Non-English Learner	CV	cv	CV	CV	cv
Hispanic Male English Learner with Disabilities	cv	cv	cv	cv	cv
Hispanic Male English Learner without Disabilities	CV	cv	CV	CV	cv
Hispanic Male Non-English Learner with Disabilities	cv	cv	CV	cv	cv
Hispanic Male Non-English Learner without Disabilities	cv	CV	cv	cv	cv
Caucasian	cv	cv	CV	cv	cv
Caucasian Students with Disabilities	cv	cv	CV	cv	cv
Caucasian Students without Disabilities	cv	cv	cv	cv	cv
Caucasian Non-English Learner	cv	cv	cv	cv	cv
Caucasian Non-English Learner with Disabilities	CV	cv	cv	cv	cv
Caucasian Non-English Learner without Disabilities	CV	cv	cv	cv	cv
Caucasian Female	CV	CV	cv	cv	cv
Caucasian Female with Disabilities	CV	CV	CV	CV	CV



	2019-2020				
Caucasian Female without Disabilities	cv	cv	cv	cv	cv
Caucasian Female Non-English Learner	cv	cv	CV	CV	CV
Caucasian Female Non-English Learner with Disabilities	cv	cv	CV	CV	CV
Caucasian Female Non-English Learner without Disabilities	cv	cv	CV	CV	CV
Caucasian Male	cv	cv	CV	CV	CV
Caucasian Male with Disabilities	cv	cv	CV	CV	cv
Caucasian Male without Disabilities	cv	cv	CV	CV	cv
Caucasian Male Non-English Learner	cv	cv	cv	CV	CV
Caucasian Male Non-English Learner with Disabilities	cv	cv	cv	cv	cv
Caucasian Male Non-English Learner without Disabilities	cv	cv	CV	CV	cv



Van Buren School District - 1705000

			2019-2020		
	% Tested	% In Need of Support	% Close	% Ready	% Exceeds
Grade 5 Mathematics					
All	cv	CV	cv	CV	CV
Students with Disabilities	cv	CV	cv	CV	CV
Students without Disabilities	cv	CV	CV	CV	CV
English Learner	cv	CV	cv	CV	CV
Non-English Learner	cv	CV	cv	CV	CV
English Learner Students with Disabilities	cv	CV	cv	CV	CV
English Learner Students without Disabilities	cv	CV	cv	CV	CV
Non-English Learner Students with Disabilities	cv	CV	cv	CV	CV
Non-English Learner Students without Disabilities	cv	CV	cv	CV	CV
Female	cv	CV	CV	CV	CV
Female Students with Disabilities	cv	CV	cv	CV	CV
Female Students without Disabilities	cv	CV	cv	CV	CV
Female English Learner	cv	CV	cv	CV	CV
Female Non-English Learner	cv	CV	cv	CV	CV
Female English Learner with Disabilities	cv	CV	cv	CV	CV
Female English Learner without Disabilities	cv	CV	cv	CV	CV
Female Non-English Learner with Disabilities	cv	CV	cv	CV	CV
Female Non-English Learner without Disabilities	cv	CV	cv	CV	CV
Male	cv	CV	cv	CV	CV
Male Students with Disabilities	cv	CV	cv	CV	CV
Male Students without Disabilities	cv	CV	cv	CV	CV
Male English Learner	cv	CV	cv	CV	CV
Male Non-English Learner	cv	CV	cv	CV	CV
Male English Learner with Disabilities	cv	CV	cv	CV	CV
Male English Learner without Disabilities	cv	CV	cv	CV	CV
Male Non-English Learner with Disabilities	cv	CV	cv	CV	CV
Male Non-English Learner without Disabilities	cv	CV	cv	CV	CV
African-American	cv	CV	CV	CV	CV
African-American Students with Disabilities	cv	CV	CV	CV	CV
African-American Students without Disabilities	cv	CV	CV	CV	CV
African-American English Learner	cv	CV	cv	CV	CV
African-American Non-English Learner	cv	CV	cv	cv	CV
African-American English Learner without Disabilities	CV	CV	cv	cv	CV
African-American Non-English Learner with Disabilities	CV	CV	cv	cv	CV
African-American Non-English Learner without Disabilities	CV	CV	cv	cv	CV
African-American Female	CV	CV	cv	CV	CV
African-American Female with Disabilities	CV	CV	cv	CV	CV
African-American Female without Disabilities	CV	CV	cv	cv	CV

	2019-2020				
African-American Female Non-English Learner	cv	cv	cv	cv	cv
African-American Female Non-English Learner with Disabilities	cv	CV	cv	cv	cv
African-American Female Non-English Learner without Disabilities	cv	CV	cv	CV	cv
African-American Male	CV	CV	cv	cv	cv
African-American Male without Disabilities	cv	CV	cv	CV	cv
African-American Male English Learner	cv	CV	CV	CV	cv
African-American Male Non-English Learner	cv	CV	cv	CV	cv
African-American Male English Learner without Disabilities	cv	CV	CV	CV	cv
African-American Male Non-English Learner without Disabilities	cv	CV	CV	CV	cv
Hispanic	cv	CV	CV	CV	cv
Hispanic Students with Disabilities	cv	CV	cv	CV	cv
Hispanic Students without Disabilities	cv	CV	cv	CV	cv
Hispanic English Learner	cv	CV	CV	CV	cv
Hispanic Non-English Learner	cv	CV	cv	CV	cv
Hispanic English Learner with Disabilities	CV	cv	CV	cv	cv
Hispanic English Learner without Disabilities	cv	CV	cv	CV	cv
Hispanic Non-English Learner with Disabilities	CV	cv	CV	cv	cv
Hispanic Non-English Learner without Disabilities	CV	CV	cv	cv	cv
Hispanic Female	cv	CV	cv	cv	cv
Hispanic Female with Disabilities	cv	CV	cv	cv	cv
Hispanic Female without Disabilities	CV	cv	CV	cv	cv
Hispanic Female English Learner	CV	cv	CV	cv	cv
Hispanic Female Non-English Learner	CV	cv	CV	cv	cv
Hispanic Female English Learner with Disabilities	CV	cv	CV	cv	cv
Hispanic Female English Learner without Disabilities	cv	CV	cv	CV	cv
Hispanic Female Non-English Learner without Disabilities	cv	CV	cv	CV	cv
Hispanic Male	CV	cv	CV	cv	cv
Hispanic Male with Disabilities	cv	CV	cv	CV	cv
Hispanic Male without Disabilities	cv	CV	cv	CV	cv
Hispanic Male English Learner	cv	CV	cv	CV	cv
Hispanic Male Non-English Learner	CV	cv	CV	cv	cv
Hispanic Male English Learner with Disabilities	CV	cv	CV	cv	cv
Hispanic Male English Learner without Disabilities	CV	cv	CV	cv	cv
Hispanic Male Non-English Learner with Disabilities	CV	CV	CV	cv	CV
Hispanic Male Non-English Learner without Disabilities	cv	CV	cv	cv	cv
Caucasian	CV	cv	CV	cv	CV
Caucasian Students with Disabilities	CV	CV	CV	cv	CV
Caucasian Students without Disabilities	CV	CV	cv	cv	cv
Caucasian Non-English Learner	CV	cv	cv	cv	CV
Caucasian Non-English Learner with Disabilities	CV	cv	cv	cv	CV
Caucasian Non-English Learner without Disabilities	CV	cv	cv	cv	CV
Caucasian Female	cv	CV	CV	cv	cv
Caucasian Female with Disabilities	cv	CV	CV	cv	cv



	2019-2020					
Caucasian Female without Disabilities	cv	cv	cv	CV	cv	
Caucasian Female Non-English Learner	cv	cv	CV	CV	CV	
Caucasian Female Non-English Learner with Disabilities	cv	cv	CV	CV	CV	
Caucasian Female Non-English Learner without Disabilities	cv	cv	CV	CV	CV	
Caucasian Male	cv	cv	CV	CV	CV	
Caucasian Male with Disabilities	cv	cv	CV	CV	cv	
Caucasian Male without Disabilities	cv	cv	CV	CV	CV	
Caucasian Male Non-English Learner	cv	cv	CV	CV	cv	
Caucasian Male Non-English Learner with Disabilities	cv	cv	cv	cv	cv	
Caucasian Male Non-English Learner without Disabilities	cv	cv	CV	CV	cv	



Van Buren School District - 1705000

MODULE: Crosstab - ACT Aspire

			2019-2020		
	% Tested	% In Need of Support	% Close	% Ready	% Exceeds
Grade 5 Science					
All	cv	CV	cv	CV	CV
Students with Disabilities	cv	cv	cv	CV	CV
Students without Disabilities	cv	CV	CV	CV	CV
English Learner	cv	cv	cv	cv	CV
Non-English Learner	cv	CV	CV	CV	CV
English Learner Students with Disabilities	cv	CV	CV	CV	CV
English Learner Students without Disabilities	cv	CV	CV	CV	CV
Non-English Learner Students with Disabilities	cv	cv	cv	CV	CV
Non-English Learner Students without Disabilities	cv	cv	cv	CV	CV
Female	CV	CV	cv	CV	cv
Female Students with Disabilities	CV	CV	cv	CV	cv
Female Students without Disabilities	cv	CV	cv	CV	CV
Female English Learner	cv	CV	cv	CV	CV
Female Non-English Learner	CV	CV	cv	CV	cv
Female English Learner with Disabilities	CV	CV	cv	CV	cv
Female English Learner without Disabilities	cv	CV	cv	CV	CV
Female Non-English Learner with Disabilities	cv	CV	cv	CV	CV
Female Non-English Learner without Disabilities	CV	CV	cv	CV	cv
Male	CV	CV	cv	CV	cv
Male Students with Disabilities	CV	CV	cv	CV	cv
Male Students without Disabilities	cv	CV	cv	CV	CV
Male English Learner	CV	CV	cv	CV	cv
Male Non-English Learner	CV	CV	cv	CV	cv
Male English Learner with Disabilities	CV	CV	cv	CV	cv
Male English Learner without Disabilities	CV	CV	cv	CV	cv
Male Non-English Learner with Disabilities	CV	CV	cv	CV	cv
Male Non-English Learner without Disabilities	cv	CV	cv	CV	CV
African-American	CV	CV	cv	CV	cv
African-American Students with Disabilities	cv	CV	cv	CV	CV
African-American Students without Disabilities	cv	cv	CV	CV	CV
African-American English Learner	cv	cv	CV	CV	CV
African-American Non-English Learner	cv	CV	CV	CV	CV
African-American English Learner without Disabilities	cv	CV	CV	CV	CV
African-American Non-English Learner with Disabilities	cv	CV	CV	CV	CV
African-American Non-English Learner without Disabilities	cv	CV	cv	CV	CV
African-American Female	cv	CV	CV	CV	CV
African-American Female with Disabilities	CV	CV	CV	CV	CV
African-American Female without Disabilities	cv	CV	cv	CV	cv

Page 76

	2019-2020				
African-American Female Non-English Learner	cv	cv	cv	cv	cv
African-American Female Non-English Learner with Disabilities	cv	CV	cv	cv	cv
African-American Female Non-English Learner without Disabilities	cv	CV	cv	CV	cv
African-American Male	CV	CV	cv	cv	cv
African-American Male without Disabilities	cv	CV	cv	CV	cv
African-American Male English Learner	cv	CV	cv	CV	cv
African-American Male Non-English Learner	CV	CV	cv	cv	cv
African-American Male English Learner without Disabilities	cv	CV	cv	CV	cv
African-American Male Non-English Learner without Disabilities	cv	CV	cv	CV	cv
Hispanic	cv	CV	cv	CV	cv
Hispanic Students with Disabilities	CV	CV	cv	cv	cv
Hispanic Students without Disabilities	CV	CV	cv	cv	cv
Hispanic English Learner	cv	CV	cv	cv	cv
Hispanic Non-English Learner	cv	CV	cv	CV	cv
Hispanic English Learner with Disabilities	CV	cv	CV	cv	cv
Hispanic English Learner without Disabilities	CV	CV	cv	cv	cv
Hispanic Non-English Learner with Disabilities	CV	cv	CV	cv	cv
Hispanic Non-English Learner without Disabilities	CV	CV	cv	cv	cv
Hispanic Female	cv	CV	cv	cv	cv
Hispanic Female with Disabilities	cv	CV	cv	cv	cv
Hispanic Female without Disabilities	CV	cv	cv	cv	cv
Hispanic Female English Learner	CV	cv	CV	cv	cv
Hispanic Female Non-English Learner	CV	cv	CV	cv	cv
Hispanic Female English Learner with Disabilities	CV	cv	CV	cv	cv
Hispanic Female English Learner without Disabilities	CV	cv	CV	cv	cv
Hispanic Female Non-English Learner without Disabilities	CV	CV	cv	cv	cv
Hispanic Male	CV	cv	CV	cv	cv
Hispanic Male with Disabilities	CV	cv	CV	cv	cv
Hispanic Male without Disabilities	CV	cv	CV	cv	cv
Hispanic Male English Learner	CV	CV	cv	cv	cv
Hispanic Male Non-English Learner	CV	cv	CV	cv	cv
Hispanic Male English Learner with Disabilities	CV	cv	CV	cv	cv
Hispanic Male English Learner without Disabilities	CV	cv	CV	cv	cv
Hispanic Male Non-English Learner with Disabilities	CV	CV	cv	cv	cv
Hispanic Male Non-English Learner without Disabilities	cv	CV	cv	cv	cv
Caucasian	cv	cv	CV	CV	cv
Caucasian Students with Disabilities	cv	cv	CV	CV	cv
Caucasian Students without Disabilities	cv	cv	CV	CV	cv
Caucasian Non-English Learner	cv	cv	CV	CV	cv
Caucasian Non-English Learner with Disabilities	CV	CV	cv	cv	cv
Caucasian Non-English Learner without Disabilities	CV	CV	cv	CV	cv
Caucasian Female	cv	cv	CV	CV	cv
Caucasian Female with Disabilities	cv	CV	cv	CV	cv



	2019-2020					
Caucasian Female without Disabilities	cv	cv	cv	cv	cv	
Caucasian Female Non-English Learner	CV	cv	CV	CV	cv	
Caucasian Female Non-English Learner with Disabilities	CV	cv	CV	CV	cv	
Caucasian Female Non-English Learner without Disabilities	CV	cv	CV	CV	CV	
Caucasian Male	CV	cv	CV	CV	CV	
Caucasian Male with Disabilities	CV	cv	CV	CV	cv	
Caucasian Male without Disabilities	CV	cv	CV	CV	CV	
Caucasian Male Non-English Learner	CV	CV	cv	CV	cv	
Caucasian Male Non-English Learner with Disabilities	CV	CV	cv	CV	cv	
Caucasian Male Non-English Learner without Disabilities	CV	cv	CV	CV	cv	



Van Buren School District - 1705000

	2019-2020					
	% Tested	% In Need of Support	% Close	% Ready	% Exceeds	
All Grades English Language Arts (ELA)						
All	cv	CV	cv	CV	cv	
Students with Disabilities	cv	CV	cv	CV	CV	
Students without Disabilities	cv	CV	cv	CV	CV	
English Learner	cv	CV	cv	CV	CV	
Non-English Learner	cv	CV	cv	CV	CV	
English Learner Students with Disabilities	cv	CV	cv	CV	CV	
English Learner Students without Disabilities	cv	CV	cv	CV	CV	
Non-English Learner Students with Disabilities	cv	CV	cv	CV	CV	
Non-English Learner Students without Disabilities	cv	CV	cv	CV	CV	
Female	CV	CV	CV	CV	cv	
Female Students with Disabilities	CV	CV	CV	CV	CV	
Female Students without Disabilities	cv	CV	cv	CV	CV	
Female English Learner	cv	CV	cv	CV	CV	
Female Non-English Learner	cv	CV	cv	CV	cv	
Female English Learner with Disabilities	cv	CV	cv	CV	cv	
Female English Learner without Disabilities	cv	CV	cv	CV	CV	
Female Non-English Learner with Disabilities	cv	CV	cv	CV	CV	
Female Non-English Learner without Disabilities	cv	CV	cv	CV	CV	
Male	cv	CV	cv	CV	cv	
Male Students with Disabilities	cv	CV	cv	CV	CV	
Male Students without Disabilities	cv	CV	cv	CV	CV	
Male English Learner	cv	CV	cv	CV	cv	
Male Non-English Learner	cv	CV	cv	CV	cv	
Male English Learner with Disabilities	cv	CV	cv	CV	CV	
Male English Learner without Disabilities	cv	CV	cv	CV	CV	
Male Non-English Learner with Disabilities	cv	CV	cv	CV	cv	
Male Non-English Learner without Disabilities	cv	CV	cv	CV	CV	
African-American	cv	CV	cv	CV	CV	
African-American Students with Disabilities	cv	CV	cv	CV	CV	
African-American Students without Disabilities	cv	CV	CV	CV	CV	
African-American English Learner	cv	CV	cv	CV	CV	
African-American Non-English Learner	CV	CV	cv	CV	CV	
African-American English Learner without Disabilities	CV	CV	CV	CV	CV	
African-American Non-English Learner with Disabilities	CV	CV	CV	CV	CV	
African-American Non-English Learner without Disabilities	CV	CV	cv	CV	CV	
African-American Female	CV	CV	CV	cv	cv	
African-American Female with Disabilities	CV	CV	CV	cv	cv	
African-American Female without Disabilities	cv	cv	cv	cv	cv	

	2019-2020				
African-American Female Non-English Learner	cv	CV	cv	CV	CV
African-American Female Non-English Learner with Disabilities	cv	CV	CV	CV	cv
African-American Female Non-English Learner without Disabilities	cv	cv	CV	CV	cv
African-American Male	CV	CV	CV	CV	cv
African-American Male without Disabilities	cv	CV	CV	CV	CV
African-American Male English Learner	cv	cv	CV	CV	CV
African-American Male Non-English Learner	cv	cv	CV	CV	cv
African-American Male English Learner without Disabilities	cv	cv	CV	CV	CV
African-American Male Non-English Learner without Disabilities	cv	cv	CV	CV	CV
Hispanic	cv	cv	CV	CV	CV
Hispanic Students with Disabilities	cv	cv	CV	CV	cv
Hispanic Students without Disabilities	cv	cv	CV	CV	cv
Hispanic English Learner	cv	cv	CV	CV	cv
Hispanic Non-English Learner	cv	CV	CV	CV	CV
Hispanic English Learner with Disabilities	CV	cv	cv	cv	cv
Hispanic English Learner without Disabilities	CV	cv	cv	cv	cv
Hispanic Non-English Learner with Disabilities	CV	cv	cv	cv	cv
Hispanic Non-English Learner without Disabilities	CV	cv	cv	cv	cv
Hispanic Female	CV	cv	cv	cv	CV
Hispanic Female with Disabilities	cv	cv	cv	CV	cv
Hispanic Female without Disabilities	CV	cv	cv	cv	CV
Hispanic Female English Learner	CV	cv	cv	cv	cv
Hispanic Female Non-English Learner	CV	cv	cv	cv	cv
Hispanic Female English Learner with Disabilities	CV	cv	cv	cv	cv
Hispanic Female English Learner without Disabilities	CV	cv	cv	cv	cv
Hispanic Female Non-English Learner without Disabilities	cv	cv	CV	CV	cv
Hispanic Male	CV	cv	cv	cv	cv
Hispanic Male with Disabilities	CV	cv	cv	cv	cv
Hispanic Male without Disabilities	CV	cv	cv	cv	cv
Hispanic Male English Learner	cv	cv	CV	CV	cv
Hispanic Male Non-English Learner	CV	cv	cv	cv	cv
Hispanic Male English Learner with Disabilities	CV	cv	cv	cv	cv
Hispanic Male English Learner without Disabilities	CV	cv	cv	cv	cv
Hispanic Male Non-English Learner with Disabilities	CV	cv	cv	cv	cv
Hispanic Male Non-English Learner without Disabilities	cv	CV	cv	CV	CV
Caucasian	cv	cv	cv	cv	CV
Caucasian Students with Disabilities	cv	cv	cv	cv	CV
Caucasian Students without Disabilities	cv	CV	cv	CV	CV
Caucasian Non-English Learner	cv	CV	cv	CV	CV
Caucasian Non-English Learner with Disabilities	cv	CV	cv	CV	CV
Caucasian Non-English Learner without Disabilities	cv	CV	cv	cv	cv
Caucasian Female	cv	cv	CV	cv	cv
Caucasian Female with Disabilities	cv	cv	CV	CV	CV



	2019-2020					
Caucasian Female without Disabilities	cv	cv	cv	cv	cv	
Caucasian Female Non-English Learner	cv	cv	cv	cv	cv	
Caucasian Female Non-English Learner with Disabilities	cv	cv	CV	CV	cv	
Caucasian Female Non-English Learner without Disabilities	cv	cv	CV	CV	CV	
Caucasian Male	cv	cv	cv	cv	CV	
Caucasian Male with Disabilities	cv	cv	CV	CV	CV	
Caucasian Male without Disabilities	cv	cv	CV	CV	CV	
Caucasian Male Non-English Learner	cv	cv	cv	CV	CV	
Caucasian Male Non-English Learner with Disabilities	cv	cv	cv	cv	CV	
Caucasian Male Non-English Learner without Disabilities	cv	cv	CV	CV	CV	



Van Buren School District - 1705000

			2019-2020		
	% Tested	% In Need of Support	% Close	% Ready	% Exceeds
All Grades Mathematics					
All	cv	CV	cv	CV	CV
Students with Disabilities	cv	CV	cv	CV	CV
Students without Disabilities	cv	CV	cv	CV	cv
English Learner	cv	CV	cv	CV	CV
Non-English Learner	cv	CV	cv	CV	CV
English Learner Students with Disabilities	cv	CV	cv	CV	cv
English Learner Students without Disabilities	cv	CV	cv	CV	CV
Non-English Learner Students with Disabilities	cv	CV	cv	CV	CV
Non-English Learner Students without Disabilities	CV	CV	CV	CV	CV
Female	CV	CV	CV	CV	CV
Female Students with Disabilities	CV	CV	CV	CV	CV
Female Students without Disabilities	cv	CV	cv	CV	CV
Female English Learner	cv	CV	cv	CV	CV
Female Non-English Learner	cv	CV	cv	CV	CV
Female English Learner with Disabilities	cv	CV	cv	CV	CV
Female English Learner without Disabilities	cv	CV	cv	CV	CV
Female Non-English Learner with Disabilities	cv	CV	cv	CV	CV
Female Non-English Learner without Disabilities	cv	CV	cv	CV	CV
Male	cv	CV	cv	CV	CV
Male Students with Disabilities	cv	CV	cv	CV	CV
Male Students without Disabilities	cv	CV	cv	CV	CV
Male English Learner	cv	CV	cv	CV	CV
Male Non-English Learner	cv	CV	cv	CV	CV
Male English Learner with Disabilities	cv	CV	cv	CV	CV
Male English Learner without Disabilities	cv	CV	cv	CV	CV
Male Non-English Learner with Disabilities	cv	CV	cv	CV	CV
Male Non-English Learner without Disabilities	cv	CV	cv	CV	CV
African-American	cv	CV	CV	CV	CV
African-American Students with Disabilities	cv	CV	cv	CV	CV
African-American Students without Disabilities	CV	CV	cv	CV	CV
African-American English Learner	CV	CV	CV	CV	CV
African-American Non-English Learner	CV	CV	CV	CV	CV
African-American English Learner without Disabilities	CV	CV	CV	CV	CV
African-American Non-English Learner with Disabilities	CV	CV	cv	CV	CV
African-American Non-English Learner without Disabilities	CV	CV	CV	CV	CV
African-American Female	CV	CV	CV	CV	CV
African-American Female with Disabilities	CV	CV	cv	CV	CV
African-American Female without Disabilities	cv	cv	cv	cv	cv

	2019-2020				
African-American Female Non-English Learner	cv	CV	cv	cv	CV
African-American Female Non-English Learner with Disabilities	cv	CV	CV	CV	cv
African-American Female Non-English Learner without Disabilities	cv	cv	CV	CV	cv
African-American Male	CV	CV	CV	cv	cv
African-American Male without Disabilities	cv	CV	CV	CV	CV
African-American Male English Learner	cv	cv	CV	CV	CV
African-American Male Non-English Learner	cv	cv	CV	CV	CV
African-American Male English Learner without Disabilities	cv	cv	CV	CV	CV
African-American Male Non-English Learner without Disabilities	cv	cv	CV	CV	CV
Hispanic	cv	cv	CV	CV	CV
Hispanic Students with Disabilities	cv	cv	CV	CV	CV
Hispanic Students without Disabilities	cv	cv	CV	CV	CV
Hispanic English Learner	cv	cv	CV	cv	cv
Hispanic Non-English Learner	cv	CV	CV	CV	CV
Hispanic English Learner with Disabilities	CV	cv	cv	cv	cv
Hispanic English Learner without Disabilities	CV	cv	cv	cv	cv
Hispanic Non-English Learner with Disabilities	CV	cv	cv	cv	cv
Hispanic Non-English Learner without Disabilities	CV	cv	cv	cv	cv
Hispanic Female	CV	cv	cv	cv	cv
Hispanic Female with Disabilities	cv	cv	cv	cv	CV
Hispanic Female without Disabilities	CV	cv	cv	cv	cv
Hispanic Female English Learner	CV	cv	cv	cv	cv
Hispanic Female Non-English Learner	CV	cv	cv	cv	cv
Hispanic Female English Learner with Disabilities	CV	cv	cv	cv	cv
Hispanic Female English Learner without Disabilities	CV	cv	cv	cv	cv
Hispanic Female Non-English Learner without Disabilities	cv	cv	CV	CV	CV
Hispanic Male	CV	cv	cv	cv	cv
Hispanic Male with Disabilities	CV	cv	cv	cv	cv
Hispanic Male without Disabilities	CV	cv	cv	cv	cv
Hispanic Male English Learner	cv	cv	CV	CV	CV
Hispanic Male Non-English Learner	CV	cv	cv	cv	cv
Hispanic Male English Learner with Disabilities	CV	cv	cv	cv	cv
Hispanic Male English Learner without Disabilities	CV	cv	cv	cv	cv
Hispanic Male Non-English Learner with Disabilities	CV	cv	cv	cv	cv
Hispanic Male Non-English Learner without Disabilities	cv	cv	cv	cv	CV
Caucasian	cv	cv	cv	cv	cv
Caucasian Students with Disabilities	cv	cv	cv	cv	cv
Caucasian Students without Disabilities	cv	CV	cv	cv	CV
Caucasian Non-English Learner	cv	CV	cv	cv	CV
Caucasian Non-English Learner with Disabilities	cv	CV	cv	cv	CV
Caucasian Non-English Learner without Disabilities	cv	CV	cv	cv	cv
Caucasian Female	cv	cv	CV	cv	cv
Caucasian Female with Disabilities	cv	cv	CV	cv	CV



	2019-2020					
Caucasian Female without Disabilities	cv	cv	cv	cv	cv	
Caucasian Female Non-English Learner	cv	cv	cv	cv	cv	
Caucasian Female Non-English Learner with Disabilities	cv	cv	CV	cv	cv	
Caucasian Female Non-English Learner without Disabilities	cv	cv	CV	cv	CV	
Caucasian Male	cv	cv	cv	CV	CV	
Caucasian Male with Disabilities	cv	cv	CV	cv	CV	
Caucasian Male without Disabilities	cv	cv	CV	cv	CV	
Caucasian Male Non-English Learner	cv	cv	cv	CV	CV	
Caucasian Male Non-English Learner with Disabilities	cv	cv	cv	CV	CV	
Caucasian Male Non-English Learner without Disabilities	cv	cv	CV	cv	CV	



Van Buren School District - 1705000

			2019-2020		
	% Tested	% In Need of Support	% Close	% Ready	% Exceeds
All Grades Science					
All	cv	cv	cv	CV	CV
Students with Disabilities	cv	CV	CV	CV	cv
Students without Disabilities	cv	CV	CV	CV	cv
English Learner	CV	CV	cv	CV	cv
Non-English Learner	CV	CV	cv	CV	cv
English Learner Students with Disabilities	cv	CV	cv	CV	cv
English Learner Students without Disabilities	cv	CV	cv	CV	cv
Non-English Learner Students with Disabilities	cv	CV	cv	CV	cv
Non-English Learner Students without Disabilities	CV	CV	cv	CV	cv
Female	cv	CV	CV	CV	cv
Female Students with Disabilities	cv	CV	CV	CV	cv
Female Students without Disabilities	cv	CV	cv	CV	cv
Female English Learner	cv	CV	cv	CV	cv
Female Non-English Learner	cv	CV	cv	CV	cv
Female English Learner with Disabilities	CV	CV	cv	CV	cv
Female English Learner without Disabilities	cv	CV	cv	CV	cv
Female Non-English Learner with Disabilities	cv	CV	cv	CV	cv
Female Non-English Learner without Disabilities	cv	CV	cv	CV	cv
Male	CV	CV	cv	CV	cv
Male Students with Disabilities	cv	CV	cv	CV	cv
Male Students without Disabilities	cv	CV	cv	CV	cv
Male English Learner	cv	CV	cv	CV	cv
Male Non-English Learner	cv	CV	cv	CV	cv
Male English Learner with Disabilities	cv	CV	cv	CV	cv
Male English Learner without Disabilities	cv	CV	cv	CV	cv
Male Non-English Learner with Disabilities	cv	CV	CV	CV	cv
Male Non-English Learner without Disabilities	cv	CV	cv	CV	cv
African-American	cv	CV	CV	CV	cv
African-American Students with Disabilities	CV	CV	cv	CV	CV
African-American Students without Disabilities	cv	cv	CV	CV	cv
African-American English Learner	cv	cv	CV	CV	cv
African-American Non-English Learner	cv	CV	CV	CV	cv
African-American English Learner without Disabilities	cv	CV	CV	CV	cv
African-American Non-English Learner with Disabilities	cv	CV	cv	CV	cv
African-American Non-English Learner without Disabilities	cv	CV	CV	CV	cv
African-American Female	cv	CV	CV	CV	cv
African-American Female with Disabilities	cv	CV	CV	CV	cv
African-American Female without Disabilities	cv	cv	cv	cv	cv

			2019-20)20	
African-American Female Non-English Learner	CV	CV	cv	cv	CV
African-American Female Non-English Learner with Disabilities	cv	CV	CV	CV	cv
African-American Female Non-English Learner without Disabilities	cv	CV	CV	CV	cv
African-American Male	cv	cv	CV	CV	cv
African-American Male without Disabilities	CV	CV	CV	CV	CV
African-American Male English Learner	CV	CV	CV	CV	CV
African-American Male Non-English Learner	cv	CV	CV	CV	cv
African-American Male English Learner without Disabilities	CV	CV	CV	CV	CV
African-American Male Non-English Learner without Disabilities	CV	CV	CV	CV	CV
Hispanic	CV	CV	CV	CV	CV
Hispanic Students with Disabilities	cv	CV	CV	CV	cv
Hispanic Students without Disabilities	cv	CV	CV	CV	cv
Hispanic English Learner	cv	cv	CV	CV	CV
Hispanic Non-English Learner	cv	cv	cv	CV	cv
Hispanic English Learner with Disabilities	cv	CV	CV	cv	cv
Hispanic English Learner without Disabilities	cv	CV	CV	cv	cv
Hispanic Non-English Learner with Disabilities	cv	CV	CV	cv	cv
Hispanic Non-English Learner without Disabilities	cv	CV	CV	cv	cv
Hispanic Female	CV	CV	CV	CV	cv
Hispanic Female with Disabilities	CV	CV	CV	CV	cv
Hispanic Female without Disabilities	CV	CV	CV	CV	cv
Hispanic Female English Learner	cv	CV	CV	CV	cv
Hispanic Female Non-English Learner	CV	CV	CV	CV	cv
Hispanic Female English Learner with Disabilities	CV	CV	CV	CV	cv
Hispanic Female English Learner without Disabilities	cv	CV	CV	cv	cv
Hispanic Female Non-English Learner without Disabilities	cv	CV	CV	cv	cv
Hispanic Male	CV	CV	CV	CV	cv
Hispanic Male with Disabilities	CV	CV	CV	CV	cv
Hispanic Male without Disabilities	CV	CV	CV	CV	cv
Hispanic Male English Learner	CV	CV	CV	CV	cv
Hispanic Male Non-English Learner	cv	cv	CV	CV	CV
Hispanic Male English Learner with Disabilities	cv	cv	CV	CV	CV
Hispanic Male English Learner without Disabilities	cv	cv	CV	CV	CV
Hispanic Male Non-English Learner with Disabilities	cv	CV	CV	CV	cv
Hispanic Male Non-English Learner without Disabilities	CV	cv	cv	CV	cv
Caucasian	CV	CV	CV	CV	cv
Caucasian Students with Disabilities	CV	CV	CV	CV	cv
Caucasian Students without Disabilities	cv	cv	CV	CV	CV
Caucasian Non-English Learner	cv	cv	cv	cv	cv
Caucasian Non-English Learner with Disabilities	cv	cv	cv	cv	cv
Caucasian Non-English Learner without Disabilities	cv	cv	cv	cv	cv
Caucasian Female	cv	cv	cv	cv	cv
	cv	cv	cv		



			2019-20)20	
Caucasian Female without Disabilities	cv	cv	cv	cv	cv
Caucasian Female Non-English Learner	cv	cv	cv	cv	cv
Caucasian Female Non-English Learner with Disabilities	cv	cv	CV	cv	cv
Caucasian Female Non-English Learner without Disabilities	cv	cv	CV	cv	CV
Caucasian Male	cv	cv	cv	CV	CV
Caucasian Male with Disabilities	cv	cv	CV	cv	CV
Caucasian Male without Disabilities	cv	cv	CV	cv	CV
Caucasian Male Non-English Learner	cv	cv	cv	CV	CV
Caucasian Male Non-English Learner with Disabilities	cv	cv	cv	CV	CV
Caucasian Male Non-English Learner without Disabilities	cv	cv	CV	cv	CV



2019-2020 LEA# 1705032

Rena Elementary School - 1705032

Van Buren School District - 1705000

MODULE: Crosstab - Graduation Rates

	2019-2020
Four Year Graduation Rates	
Four Year Graduation Rates are not available.	



2019-2020 LEA# 1705032

Rena Elementary School - 1705032

Van Buren School District - 1705000

MODULE: Crosstab - Graduation Rates

	2019-2020
Five Year Graduation Rates	
Five Year Graduation Rates are not available.	



Van Buren School District - 1705000

MODULE: Crosstab - Growth

SEARCH • COMPARE • INFORM

			201	9-2020		
	Mean Math VAS	Mean ELA VAS	Mean Content VAS	Mean Science VAS	Mean ELP VAS	Mean Content w/ELP VAS
Grade 1						
All	cv	cv	cv	CV	cv	CV
Students with Disabilities	cv	cv	cv	CV	cv	CV
Students without Disabilities	cv	cv	cv	CV	cv	CV
English Learner	cv	cv	cv	CV	cv	CV
Non-English Learner	cv	CV	cv	CV	cv	CV
English Learner Students with Disabilities	cv	CV	cv	CV	cv	CV
English Learner Students without Disabilities	cv	CV	cv	CV	cv	CV
Non-English Learner Students with Disabilities	cv	CV	cv	CV	cv	CV
Non-English Learner Students without Disabilities	cv	CV	cv	CV	CV	CV
Female	cv	CV	cv	CV	cv	CV
Female Students with Disabilities	cv	CV	cv	CV	cv	CV
Female Students without Disabilities	cv	CV	cv	CV	cv	CV
Female English Learner	cv	CV	cv	CV	CV	CV
Female Non-English Learner	cv	CV	cv	CV	cv	CV
Female English Learner with Disabilities	cv	CV	cv	CV	cv	CV
Female English Learner without Disabilities	cv	CV	cv	CV	cv	CV
Female Non-English Learner with Disabilities	cv	CV	cv	CV	CV	CV
Female Non-English Learner without Disabilities	cv	CV	cv	CV	cv	CV
Male	cv	CV	cv	CV	cv	cv
Male Students with Disabilities	cv	CV	cv	CV	cv	CV
Male Students without Disabilities	cv	CV	cv	CV	CV	CV
Male English Learner	cv	CV	cv	CV	CV	CV
Male Non-English Learner	cv	CV	cv	CV	cv	CV
Male English Learner with Disabilities	cv	CV	cv	CV	cv	CV
Male English Learner without Disabilities	cv	CV	cv	CV	cv	cv
Male Non-English Learner with Disabilities	cv	CV	cv	CV	cv	CV
Male Non-English Learner without Disabilities	cv	CV	cv	CV	cv	CV
African-American	cv	cv	cv	CV	cv	CV
African-American Students with Disabilities	cv	CV	cv	CV	cv	CV
African-American Students without Disabilities	CV	CV	cv	cv	cv	CV
African-American English Learner	CV	CV	CV	cv	cv	CV
African-American Non-English Learner	CV	CV	cv	cv	cv	CV
African-American English Learner without Disabilities	CV	CV	CV	cv	cv	CV
African-American Non-English Learner with Disabilities	CV	CV	cv	cv	cv	CV
African-American Non-English Learner without Disabilities	cv	cv	CV	cv	cv	cv
African-American Female	cv	cv	cv	cv	cv	CV
African-American Female with Disabilities	cv	cv	cv	cv	cv	CV

			201	9-2020		
African-American Female without Disabilities	cv	cv	cv	cv	cv	cv
African-American Female Non-English Learner	cv	cv	cv	CV	cv	CV
African-American Female Non-English Learner with Disabilities	CV	CV	cv	CV	cv	CV
African-American Female Non-English Learner without Disabilities	cv	cv	cv	CV	cv	CV
African-American Male	cv	cv	cv	CV	cv	CV
African-American Male without Disabilities	CV	CV	cv	CV	cv	CV
African-American Male English Learner	cv	cv	cv	CV	cv	CV
African-American Male Non-English Learner	cv	CV	cv	CV	cv	CV
African-American Male English Learner without Disabilities	cv	CV	cv	CV	cv	CV
African-American Male Non-English Learner without Disabilities	cv	cv	cv	CV	cv	CV
Hispanic	cv	CV	cv	cv	cv	CV
Hispanic Students with Disabilities	cv	CV	cv	cv	cv	CV
Hispanic Students without Disabilities	CV	CV	CV	CV	CV	cv
Hispanic English Learner	cv	cv	cv	CV	cv	CV
Hispanic Non-English Learner	cv	cv	cv	CV	cv	CV
Hispanic English Learner with Disabilities	cv	cv	cv	CV	cv	CV
Hispanic English Learner without Disabilities	cv	cv	cv	CV	cv	CV
Hispanic Non-English Learner without Disabilities	CV	CV	cv	CV	cv	CV
Hispanic Female	cv	cv	cv	CV	cv	CV
Hispanic Female with Disabilities	cv	CV	cv	CV	cv	CV
Hispanic Female without Disabilities	cv	cv	cv	CV	cv	cv
Hispanic Female English Learner	cv	CV	cv	CV	cv	CV
Hispanic Female Non-English Learner	cv	CV	cv	cv	cv	CV
Hispanic Female English Learner with Disabilities	cv	CV	cv	cv	cv	CV
Hispanic Female English Learner without Disabilities	cv	cv	cv	cv	cv	cv
Hispanic Female Non-English Learner without Disabilities	cv	CV	cv	cv	cv	CV
Hispanic Male	CV	CV	CV	CV	CV	cv
Hispanic Male with Disabilities	CV	cv	cv	CV	cv	CV
Hispanic Male without Disabilities	cv	CV	cv	cv	cv	CV
Hispanic Male English Learner	cv	CV	cv	cv	cv	CV
Hispanic Male Non-English Learner	CV	CV	CV	CV	CV	cv
Hispanic Male English Learner with Disabilities	CV	cv	cv	CV	cv	CV
Hispanic Male English Learner without Disabilities	CV	CV	CV	CV	CV	cv
Hispanic Male Non-English Learner without Disabilities	CV	CV	CV	CV	cv	CV
Caucasian	CV	CV	CV	CV	CV	cv
Caucasian Students with Disabilities	CV	CV	CV	CV	CV	cv
Caucasian Students without Disabilities	CV	CV	CV	CV	CV	cv
Caucasian Non-English Learner	CV	cv	CV	CV	cv	CV
Caucasian Non-English Learner with Disabilities	CV	cv	CV	CV	cv	CV
Caucasian Non-English Learner without Disabilities	CV	cv	CV	CV	cv	CV
Caucasian Female	cv	CV	cv	CV	cv	CV
Caucasian Female with Disabilities	CV	CV	cv	cv	cv	CV
Caucasian Female without Disabilities	CV	cv	CV	CV	cv	CV
Caucasian Female Non-English Learner	CV	cv	cv	CV	cv	CV



			2019	9-2020		
Caucasian Female Non-English Learner with Disabilities	cv	cv	cv	cv	cv	cv
Caucasian Female Non-English Learner without Disabilities	cv	CV	cv	cv	cv	cv
Caucasian Male	cv	CV	cv	cv	cv	cv
Caucasian Male with Disabilities	cv	CV	cv	cv	cv	cv
Caucasian Male without Disabilities	cv	cv	cv	cv	cv	CV
Caucasian Male Non-English Learner	cv	cv	cv	cv	cv	CV
Caucasian Male Non-English Learner with Disabilities	cv	cv	cv	cv	cv	CV
Caucasian Male Non-English Learner without Disabilities	cv	cv	cv	cv	cv	CV
	Mean Math VAS	Mean ELA VAS	Mean Content VAS	Mean Science VAS	Mean ELP VAS	Mean Content w/ELP VAS
Grade 2						
All	cv	cv	cv	cv	cv	CV
Students with Disabilities	cv	cv	cv	cv	cv	CV
Students without Disabilities	cv	CV	CV	CV	CV	CV
English Learner	CV	CV	CV	CV	CV	cv
Non-English Learner	CV	CV	CV	CV	CV	CV
English Learner Students with Disabilities	cv	CV	cv	cv	cv	cv
English Learner Students without Disabilities	cv	cv	cv	cv	cv	CV
Non-English Learner Students with Disabilities	cv	CV	cv	cv	cv	cv
Non-English Learner Students without Disabilities	cv	CV	cv	CV	cv	cv
Female	CV	CV	CV	CV	CV	CV
Female Students with Disabilities	cv	CV	cv	cv	cv	CV
Female Students without Disabilities	cv	CV	cv	cv	cv	cv
Female English Learner	cv	CV	cv	CV	cv	cv
Female Non-English Learner	CV	CV	CV	CV	CV	CV
Female English Learner with Disabilities	CV	CV	CV	CV	CV	CV
Female English Learner without Disabilities	CV	CV	CV	CV	CV	CV
Female Non-English Learner with Disabilities	CV	CV	CV	CV	CV	cv
Female Non-English Learner without Disabilities	CV	CV	CV	CV	CV	CV
Male	CV	CV	CV	CV	CV	CV
Male Students with Disabilities	CV	CV	CV	CV	CV	cv
Male Students without Disabilities	cv	CV	CV	CV	cv	CV
Male English Learner	CV	CV	CV	CV	CV	CV
Male Non-English Learner	CV	CV	CV	CV	CV	CV
Male English Learner with Disabilities	cv	cv	cv	cv	cv	cv
Male English Learner without Disabilities	cv	cv	cv	cv	cv	CV
Male Non-English Learner with Disabilities	cv	cv	cv	cv	cv	CV
Male Non-English Learner without Disabilities	cv	cv	cv	cv	cv	CV
African-American	cv	cv	cv	cv	cv	CV
African-American Students with Disabilities	cv	cv	cv	cv	cv	CV
African-American Students without Disabilities	cv	cv	cv	cv	cv	CV
African-American English Learner	cv	cv	cv	cv	cv	CV
African-American Non-English Learner	CV	cv	CV	CV	CV	CV

Milloran-American English Learner without Disabilities							
Artican-American Non-English Leamer without Disabilities					019-2020		
Artican-American Non-English Learner without Disabilities	African-American English Learner without Disabilities	cv	cv	CV	CV	CV	cv
Abtoan-American Female with Disabilities CV C	African-American Non-English Learner with Disabilities	cv	cv	cv	CV	CV	cv
Aftican-American Female with Disabilities	African-American Non-English Learner without Disabilities	cv	cv	CV	CV	CV	cv
Altican-American Female without Disabilities	African-American Female	cv	cv	cv	CV	CV	cv
African-American Female Non-English Learner with Disabilities	African-American Female with Disabilities	cv	cv	CV	CV	CV	cv
Artican-American Female Non-English Learner without Disabilities	African-American Female without Disabilities	cv	cv	cv	CV	CV	cv
African-American Female Non-English Learner without Disabilities	African-American Female Non-English Learner	cv	cv	CV	CV	CV	CV
African-American Male without Disabilities	African-American Female Non-English Learner with Disabilities	cv	cv	cv	cv	cv	cv
Affician-American Male Without Disabilities CV	African-American Female Non-English Learner without Disabilities	cv	cv	cv	cv	cv	cv
Affican-American Male Ronis-English Learner CV	African-American Male	cv	cv	cv	cv	CV	cv
Affican-American Male English Learner without Disabilities CV CV	African-American Male without Disabilities	cv	cv	cv	cv	cv	cv
African-American Male English Learner without Disabilities CV CV	African-American Male English Learner	cv	cv	cv	cv	cv	cv
Affican-American Male Non-English Learner without Disabilities CV CV<	African-American Male Non-English Learner	cv	cv	cv	cv	cv	cv
Hispanic Students with Disabilities	African-American Male English Learner without Disabilities	cv	cv	cv	cv	CV	cv
Hispanic Students with Disabilities CV	African-American Male Non-English Learner without Disabilities	cv	cv	cv	cv	CV	cv
Hispanic Students without Disabilities CV	Hispanic	cv	cv	cv	cv	cv	cv
Hispanic English Learner CV	Hispanic Students with Disabilities	cv	cv	cv	cv	cv	cv
Hispanic Non-English Learner with Disabilities CV	Hispanic Students without Disabilities	cv	cv	cv	cv	CV	cv
Hispanic English Learner with Disabilities CV	Hispanic English Learner	cv	cv	cv	cv	CV	cv
Hispanic English Learner without Disabilities CV	Hispanic Non-English Learner	cv	cv	cv	cv	CV	cv
Hispanic Non-English Learner without Disabilities CV	Hispanic English Learner with Disabilities	cv	cv	cv	CV	CV	cv
Hispanic Female CV	Hispanic English Learner without Disabilities	cv	cv	cv	cv	CV	cv
Hispanic Female with Disabilities CV	Hispanic Non-English Learner without Disabilities	cv	cv	cv	cv	cv	cv
Hispanic Female without Disabilities CV	Hispanic Female	cv	cv	cv	cv	cv	cv
Hispanic Female English Learner CV	Hispanic Female with Disabilities	cv	cv	cv	cv	cv	cv
Hispanic Female Non-English Learner CV	Hispanic Female without Disabilities	cv	cv	cv	cv	cv	cv
Hispanic Female English Learner with Disabilities CV C	Hispanic Female English Learner	CV	CV	cv	cv	CV	CV
Hispanic Female English Learner without Disabilities CV C	Hispanic Female Non-English Learner	cv	cv	CV	CV	CV	CV
Hispanic Female Non-English Learner without Disabilities CV C	Hispanic Female English Learner with Disabilities	cv	cv	cv	cv	cv	cv
Hispanic Male CV CV CV CV CV CV CV Hispanic Male with Disabilities CV CV CV CV CV CV CV CV Hispanic Male without Disabilities CV CV CV CV CV CV CV CV CV Hispanic Male English Learner CV Hispanic Male Non-English Learner CV Hispanic Male English Learner with Disabilities CV Hispanic Male English Learner with Disabilities CV Hispanic Male English Learner without Disabilities CV CV CV CV CV CV CV CV CV Hispanic Male English Learner without Disabilities CV CV CV CV CV CV CV CV CV Hispanic Male Non-English Learner without Disabilities CV C	Hispanic Female English Learner without Disabilities	cv	cv	cv	cv	cv	cv
Hispanic Male with Disabilities CV	Hispanic Female Non-English Learner without Disabilities	CV	CV	cv	cv	CV	CV
Hispanic Male without Disabilities CV C	Hispanic Male	cv	cv	CV	CV	CV	cv
Hispanic Male English Learner CV	Hispanic Male with Disabilities	CV	CV	cv	cv	CV	CV
Hispanic Male Non-English Learner CV	Hispanic Male without Disabilities	CV	CV	CV	CV	CV	CV
Hispanic Male English Learner with Disabilities CV C	Hispanic Male English Learner	CV	CV	CV	CV	CV	CV
Hispanic Male English Learner without Disabilities CV CV CV CV CV CV CV Hispanic Male Non-English Learner without Disabilities CV CV CV CV CV CV CV Caucasian CV CV CV CV CV CV CV CAucasian Students with Disabilities CV CV CV CV CV CV CV CV CAucasian Students without Disabilities CV CAucasian Students without Disabilities CV C	Hispanic Male Non-English Learner	CV	CV	CV	CV	CV	CV
Hispanic Male Non-English Learner without Disabilities CV	Hispanic Male English Learner with Disabilities	CV	CV	cv	CV	CV	CV
CaucasianCVCVCVCVCVCaucasian Students with DisabilitiesCVCVCVCVCVCaucasian Students without DisabilitiesCVCVCVCVCVCVCaucasian Non-English LearnerCVCVCVCVCVCV	Hispanic Male English Learner without Disabilities	CV	cv	CV	CV	CV	CV
Caucasian Students with Disabilities CV	Hispanic Male Non-English Learner without Disabilities	CV	CV	CV	CV	CV	CV
Caucasian Students without Disabilities CV	Caucasian	cv	cv	cv	cv	cv	cv
Caucasian Non-English Learner CV CV CV CV CV CV	Caucasian Students with Disabilities	cv	cv	cv	cv	cv	cv
	Caucasian Students without Disabilities	cv	cv	cv	cv	cv	cv
Caucasian Non-English Learner with Disabilities CV CV CV CV CV CV	Caucasian Non-English Learner	CV	CV	cv	CV	CV	CV
Constitution English Estatistics That Production	Caucasian Non-English Learner with Disabilities	cv	cv	cv	CV	cv	cv

			201	9-2020		
Caucasian Non-English Learner without Disabilities	cv	CV	cv	cv	cv	cv
Caucasian Female	cv	CV	CV	CV	CV	CV
Caucasian Female with Disabilities	cv	CV	CV	CV	CV	CV
Caucasian Female without Disabilities	cv	cv	CV	cv	CV	CV
Caucasian Female Non-English Learner	cv	CV	CV	cv	cv	CV
Caucasian Female Non-English Learner with Disabilities	cv	CV	CV	cv	cv	CV
Caucasian Female Non-English Learner without Disabilities	cv	cv	cv	cv	CV	CV
Caucasian Male	cv	CV	cv	CV	CV	cv
Caucasian Male with Disabilities	cv	CV	cv	CV	CV	CV
Caucasian Male without Disabilities	cv	cv	cv	CV	CV	CV
Caucasian Male Non-English Learner	cv	cv	CV	cv	cv	CV
Caucasian Male Non-English Learner with Disabilities	cv	CV	cv	CV	CV	CV
Caucasian Male Non-English Learner without Disabilities	cv	CV	cv	cv	cv	cv
	Mean Math VAS	n Mean ELA VAS	Mean Content VAS	Mean Science VAS	Mean ELP VAS	Mean Content w/ELP VAS
Grade 3						
All	cv	CV	CV	CV	CV	CV
Students with Disabilities	cv	cv	CV	CV	CV	CV
Students without Disabilities	cv	cv	CV	CV	CV	CV
English Learner	cv	CV	CV	CV	CV	CV
Non-English Learner	cv	CV	CV	cv	cv	CV
English Learner Students with Disabilities	cv	CV	CV	cv	cv	CV
English Learner Students without Disabilities	cv	CV	CV	CV	CV	CV
Non-English Learner Students with Disabilities	cv	CV	CV	CV	CV	CV
Non-English Learner Students without Disabilities	cv	cv	CV	CV	CV	CV
Female	cv	CV	CV	cv	cv	CV
Female Students with Disabilities	cv	CV	CV	CV	CV	CV
Female Students without Disabilities	CV	CV	CV	CV	CV	CV
Female English Learner	CV	CV	CV	CV	CV	CV
Female Non-English Learner	CV	CV	CV	CV	CV	CV
Female English Learner with Disabilities	CV	CV	CV	CV	CV	CV
Female English Learner without Disabilities	cv	CV	CV	cv	CV	cv
Female Non-English Learner with Disabilities	cv	CV	CV	CV	CV	CV
Female Non-English Learner without Disabilities	CV	CV	CV	CV	CV	CV
Male	cv	CV	CV	CV	CV	CV
Male Students with Disabilities	cv	CV	cv	cv	CV	CV
Male Students without Disabilities	cv	CV	CV	CV	CV	CV
Male English Learner	cv	CV	cv	cv	CV	CV
Male Non-English Learner	cv	CV	CV	CV	CV	CV
Male English Learner with Disabilities	cv	CV	cv	cv	CV	CV
Male English Learner without Disabilities	cv	CV	cv	cv	CV	CV
Male Non-English Learner with Disabilities	cv	CV	CV	CV	CV	CV
Mala Nas Fastiah Laggas without Disabilities	01/	01/	01/	01/	01/	01/

CV

CV

Male Non-English Learner without Disabilities

	r					
				2019-2020		
African-American	cv	cv	cv	cv	cv	cv
African-American Students with Disabilities	cv	cv	cv	cv	cv	cv
African-American Students without Disabilities	cv	cv	cv	cv	cv	cv
African-American English Learner	cv	cv	cv	cv	cv	cv
African-American Non-English Learner	cv	cv	cv	cv	cv	cv
African-American English Learner without Disabilities	cv	cv	cv	cv	cv	cv
African-American Non-English Learner with Disabilities	cv	cv	cv	cv	cv	cv
African-American Non-English Learner without Disabilities	cv	cv	cv	cv	cv	cv
African-American Female	cv	cv	cv	cv	cv	cv
African-American Female with Disabilities	cv	cv	cv	cv	cv	cv
African-American Female without Disabilities	cv	cv	cv	cv	cv	cv
African-American Female Non-English Learner	cv	cv	cv	cv	cv	cv
African-American Female Non-English Learner with Disabilities	cv	cv	cv	cv	cv	cv
African-American Female Non-English Learner without Disabilities	cv	cv	cv	cv	cv	cv
African-American Male	cv	cv	cv	cv	cv	cv
African-American Male without Disabilities	cv	cv	cv	cv	cv	cv
African-American Male English Learner	cv	cv	cv	cv	cv	cv
African-American Male Non-English Learner	cv	CV	cv	cv	CV	cv
African-American Male English Learner without Disabilities	cv	CV	cv	cv	CV	cv
African-American Male Non-English Learner without Disabilities	cv	CV	cv	cv	CV	cv
Hispanic	cv	cv	cv	cv	cv	cv
Hispanic Students with Disabilities	cv	CV	cv	cv	CV	cv
Hispanic Students without Disabilities	cv	cv	cv	cv	cv	cv
Hispanic English Learner	cv	cv	cv	cv	cv	cv
Hispanic Non-English Learner	cv	cv	cv	cv	cv	cv
Hispanic English Learner with Disabilities	cv	CV	cv	cv	CV	cv
Hispanic English Learner without Disabilities	cv	CV	cv	cv	CV	cv
Hispanic Non-English Learner without Disabilities	cv	cv	cv	cv	cv	cv
Hispanic Female	cv	CV	cv	cv	cv	cv
Hispanic Female with Disabilities	cv	CV	cv	cv	CV	cv
Hispanic Female without Disabilities	cv	cv	cv	cv	cv	cv
Hispanic Female English Learner	cv	CV	cv	cv	cv	cv
Hispanic Female Non-English Learner	cv	cv	cv	cv	cv	cv
Hispanic Female English Learner with Disabilities	cv	cv	cv	cv	cv	cv
Hispanic Female English Learner without Disabilities	cv	CV	cv	cv	cv	cv
Hispanic Female Non-English Learner without Disabilities	cv	CV	cv	cv	CV	cv
Hispanic Male	cv	cv	cv	cv	cv	cv
Hispanic Male with Disabilities	cv	cv	cv	cv	cv	cv
Hispanic Male without Disabilities	cv	cv	cv	cv	cv	cv
Hispanic Male English Learner	cv	cv	cv	cv	cv	cv
Hispanic Male Non-English Learner	cv	cv	cv	cv	cv	cv
Hispanic Male English Learner with Disabilities	cv	cv	cv	cv	cv	cv
Hispanic Male English Learner without Disabilities	cv	cv	cv	cv	cv	cv
Hispanic Male Non-English Learner without Disabilities	CV	CV	CV	CV	CV	cv
			-•			

			2019	-2020		
Caucasian	cv	cv	cv	cv	CV	cv
Caucasian Students with Disabilities	cv	CV	cv	cv	cv	CV
Caucasian Students without Disabilities	cv	CV	cv	cv	cv	CV
Caucasian Non-English Learner	cv	CV	cv	cv	cv	CV
Caucasian Non-English Learner with Disabilities	cv	cv	cv	cv	cv	CV
Caucasian Non-English Learner without Disabilities	cv	cv	cv	cv	cv	CV
Caucasian Female	cv	cv	CV	cv	CV	CV
Caucasian Female with Disabilities	cv	CV	cv	CV	cv	CV
Caucasian Female without Disabilities	cv	CV	cv	cv	cv	CV
Caucasian Female Non-English Learner	cv	CV	cv	CV	cv	CV
Caucasian Female Non-English Learner with Disabilities	cv	CV	cv	CV	cv	CV
Caucasian Female Non-English Learner without Disabilities	cv	CV	cv	CV	cv	CV
Caucasian Male	cv	CV	cv	cv	cv	CV
Caucasian Male with Disabilities	cv	cv	cv	cv	cv	cv
Caucasian Male without Disabilities	cv	CV	cv	cv	cv	CV
Caucasian Male Non-English Learner	cv	CV	cv	cv	cv	CV
Caucasian Male Non-English Learner with Disabilities	cv	CV	cv	cv	cv	CV
Caucasian Male Non-English Learner without Disabilities	cv	cv	CV	cv	CV	CV
	Mean Math VAS	Mean ELA VAS	Mean Content VAS	Mean Science VAS	Mean ELP VAS	Mean Content w/ELP VAS
Grade 4						
All	cv	cv	CV	CV	cv	cv
Students with Disabilities	cv	CV	cv	CV	cv	CV
Students without Disabilities	cv		0 17	cv		cv
English Learner	0.0	CV	CV	CV	CV	0.0
Non-English Learner	CV	CV	cv	cv	cv	CV
English Learner Students with Disabilities						
Ligion Loamor Ottadorito With Diodoliitoo	CV	CV	cv	cv	cv	cv
English Learner Students with Disabilities	cv cv	CV CV	cv	cv cv	cv cv	cv cv
•	cv cv	cv cv	cv cv	cv cv	cv cv	cv cv
English Learner Students without Disabilities	cv cv cv	cv cv cv	cv cv cv	cv cv cv	cv cv cv	cv cv cv
English Learner Students without Disabilities Non-English Learner Students with Disabilities	cv cv cv cv	cv cv cv cv	cv cv cv cv	cv cv cv cv	cv cv cv cv	cv cv cv cv
English Learner Students without Disabilities Non-English Learner Students with Disabilities Non-English Learner Students without Disabilities	cv cv cv cv	cv cv cv cv	cv cv cv cv	cv cv cv cv	cv cv cv cv	cv cv cv cv
English Learner Students without Disabilities Non-English Learner Students with Disabilities Non-English Learner Students without Disabilities Female	cv cv cv cv cv	cv cv cv cv cv	cv cv cv cv cv	cv cv cv cv cv	cv cv cv cv cv	cv cv cv cv cv
English Learner Students without Disabilities Non-English Learner Students with Disabilities Non-English Learner Students without Disabilities Female Female Students with Disabilities	cv cv cv cv cv	cv cv cv cv cv cv	CV CV CV CV CV CV	cv cv cv cv cv	cv cv cv cv cv	cv cv cv cv cv cv
English Learner Students without Disabilities Non-English Learner Students with Disabilities Non-English Learner Students without Disabilities Female Female Students with Disabilities Female Students without Disabilities	cv cv cv cv cv cv	cv cv cv cv cv cv	CV CV CV CV CV CV CV	CV CV CV CV CV CV CV	CV CV CV CV CV CV CV	cv cv cv cv cv cv
English Learner Students without Disabilities Non-English Learner Students with Disabilities Non-English Learner Students without Disabilities Female Female Students with Disabilities Female Students without Disabilities Female English Learner	cv cv cv cv cv cv	CV	CV	CV	CV	cv cv cv cv cv cv cv
English Learner Students without Disabilities Non-English Learner Students with Disabilities Non-English Learner Students without Disabilities Female Female Students with Disabilities Female Students without Disabilities Female English Learner Female Non-English Learner	cv cv cv cv cv cv cv cv cv	CV	CV	CV	CV	cv cv cv cv cv cv cv
English Learner Students without Disabilities Non-English Learner Students with Disabilities Non-English Learner Students without Disabilities Female Female Students with Disabilities Female Students without Disabilities Female English Learner Female Non-English Learner Female English Learner with Disabilities	CV	CV	CV	CV	CV	cv cv cv cv cv cv cv cv
English Learner Students without Disabilities Non-English Learner Students with Disabilities Non-English Learner Students without Disabilities Female Female Students with Disabilities Female Students without Disabilities Female English Learner Female Ron-English Learner Female English Learner with Disabilities Female English Learner with Disabilities	CV	CV	CV	CV	CV	cv cv cv cv cv cv cv cv
English Learner Students with Disabilities Non-English Learner Students with Disabilities Non-English Learner Students without Disabilities Female Female Students with Disabilities Female Students without Disabilities Female English Learner Female English Learner Female English Learner with Disabilities Female English Learner without Disabilities Female English Learner without Disabilities Female English Learner without Disabilities	CV C	CV	CV	CV	CV	CV C
English Learner Students without Disabilities Non-English Learner Students with Disabilities Non-English Learner Students without Disabilities Female Female Students with Disabilities Female Students without Disabilities Female English Learner Female English Learner Female Ron-English Learner with Disabilities Female English Learner with Disabilities Female English Learner without Disabilities Female Non-English Learner with Disabilities Female Non-English Learner with Disabilities	CV C	CV	CV	CV	CV	CV C
English Learner Students without Disabilities Non-English Learner Students with Disabilities Non-English Learner Students without Disabilities Female Female Students with Disabilities Female Students without Disabilities Female English Learner Female English Learner Female English Learner with Disabilities Female English Learner with Disabilities Female English Learner without Disabilities Female Non-English Learner with Disabilities Female Non-English Learner without Disabilities Female Non-English Learner without Disabilities Male	CV C	CV	CV	CY CV CV	CV	CV C

Maile Forglish Learner with Disabilities							
Male English Learner with Disabilities				2	2019-2020		
Male English Learner with Disabilities CV	Male Non-English Learner	cv	cv	cv	cv	cv	cv
Male Non-English Learner with Disabilities CV CV<	Male English Learner with Disabilities	cv	cv	cv	cv	cv	cv
Male Non-English Learner without Disabilities	Male English Learner without Disabilities	cv	cv	cv	cv	cv	cv
African-American Sudertis with Disabilities	Male Non-English Learner with Disabilities	cv	CV	CV	CV	CV	cv
Artican-American Students with Disabilities	Male Non-English Learner without Disabilities	cv	CV	CV	CV	CV	cv
Affician-American Students without Disabilities CY CY <t< td=""><td>African-American</td><td>cv</td><td>cv</td><td>cv</td><td>cv</td><td>cv</td><td>cv</td></t<>	African-American	cv	cv	cv	cv	cv	cv
Artican-American English Learner (African-American Students with Disabilities	cv	cv	cv	cv	cv	cv
Artican-American Kon-English Learner without Disabilities	African-American Students without Disabilities	cv	CV	CV	CV	CV	cv
Artican-American English Learner without Disabilities	African-American English Learner	cv	CV	CV	CV	CV	cv
Affican-American Non-English Learner without Disabilities CV	African-American Non-English Learner	cv	cv	cv	cv	cv	cv
Affican-American Non-English Learner without Disabilities CV	African-American English Learner without Disabilities	cv	cv	cv	cv	cv	cv
African-American Female CV C	African-American Non-English Learner with Disabilities	cv	cv	cv	cv	cv	cv
Affican-American Female with Disabilities CV CV </td <td>African-American Non-English Learner without Disabilities</td> <td>cv</td> <td>cv</td> <td>cv</td> <td>cv</td> <td>cv</td> <td>cv</td>	African-American Non-English Learner without Disabilities	cv	cv	cv	cv	cv	cv
Affician-American Female without Disabilities CV	African-American Female	cv	cv	cv	cv	cv	cv
Affician-American Female Non-English Learner with Disabilities CV CV<	African-American Female with Disabilities	cv	cv	cv	cv	cv	cv
Affican-American Female Non-English Learner with Disabilities CV CV </td <td>African-American Female without Disabilities</td> <td>cv</td> <td>cv</td> <td>cv</td> <td>cv</td> <td>cv</td> <td>cv</td>	African-American Female without Disabilities	cv	cv	cv	cv	cv	cv
African-American Female Non-English Learner without Disabilities CV C	African-American Female Non-English Learner	cv	cv	cv	cv	cv	cv
African-American Male African-American Male without Disabilities CV C	African-American Female Non-English Learner with Disabilities	cv	cv	cv	cv	cv	cv
Affician-American Male without Disabilities CV	African-American Female Non-English Learner without Disabilities	cv	cv	cv	cv	cv	cv
Affician-American Male English Learner CV	African-American Male	cv	cv	cv	cv	cv	cv
Affician-American Male Non-English Learner without Disabilities CV	African-American Male without Disabilities	cv	cv	cv	cv	cv	cv
African-American Male English Learner without Disabilities CV	African-American Male English Learner	cv	cv	cv	cv	cv	cv
African-American Male Non-English Learner without Disabilities CV CV<	African-American Male Non-English Learner	cv	cv	cv	cv	cv	cv
Hispanic CV	African-American Male English Learner without Disabilities	cv	cv	cv	cv	cv	cv
Hispanic Students with Disabilities CV	African-American Male Non-English Learner without Disabilities	cv	cv	cv	cv	cv	cv
Hispanic Students without Disabilities CV	Hispanic	cv	cv	cv	cv	cv	cv
Hispanic English Learner CV	Hispanic Students with Disabilities	cv	cv	cv	cv	cv	cv
Hispanic Non-English Learner CV	Hispanic Students without Disabilities	cv	cv	cv	CV	CV	cv
Hispanic English Learner with Disabilities CV C	Hispanic English Learner	cv	cv	cv	cv	cv	cv
Hispanic English Learner without Disabilities CV C	Hispanic Non-English Learner	cv	cv	cv	cv	cv	cv
Hispanic Non-English Learner without Disabilities CV C	Hispanic English Learner with Disabilities	cv	cv	CV	CV	CV	cv
Hispanic Female CV CV CV CV CV CV Hispanic Female with Disabilities CV CV CV CV CV CV CV Hispanic Female without Disabilities CV CV CV CV CV CV CV Hispanic Female English Learner CV CV CV CV CV CV CV CV Hispanic Female English Learner without Disabilities CV CV CV CV CV CV CV CV Hispanic Female English Learner without Disabilities CV CV CV CV CV CV CV CV Hispanic Female English Learner without Disabilities CV CV CV CV CV CV CV CV Hispanic Female English Learner without Disabilities CV CV CV CV CV CV CV CV Hispanic Female Non-English Learner without Disabilities CV C	Hispanic English Learner without Disabilities	cv	cv	cv	CV	CV	cv
Hispanic Female with Disabilities CV	Hispanic Non-English Learner without Disabilities	cv	CV	CV	CV	CV	cv
Hispanic Female without Disabilities CV CV CV CV CV CV CV Hispanic Female English Learner CV CV CV CV CV CV CV Hispanic Female English Learner CV CV CV CV CV CV CV Hispanic Female Non-English Learner with Disabilities CV CV CV CV CV CV CV Hispanic Female English Learner without Disabilities CV CV CV CV CV CV CV Hispanic Female English Learner without Disabilities CV CV CV CV CV CV CV Hispanic Female Non-English Learner without Disabilities CV CV CV CV CV CV CV CV Hispanic Male CV C	Hispanic Female	cv	cv	CV	CV	CV	cv
Hispanic Female English Learner CV CV CV CV CV CV CV Hispanic Female Non-English Learner CV CV CV CV CV CV CV Hispanic Female English Learner with Disabilities CV CV CV CV CV CV CV Hispanic Female English Learner without Disabilities CV CV CV CV CV CV CV Hispanic Female Non-English Learner without Disabilities CV CV CV CV CV CV CV Hispanic Female Non-English Learner without Disabilities CV CV CV CV CV CV CV CV Hispanic Male CV C	Hispanic Female with Disabilities	cv	cv	CV	CV	CV	cv
Hispanic Female Non-English Learner with Disabilities CV C	Hispanic Female without Disabilities	cv	cv	cv	CV	CV	cv
Hispanic Female English Learner with Disabilities CV	Hispanic Female English Learner	cv	cv	cv	cv	cv	cv
Hispanic Female English Learner without Disabilities CV CV CV CV CV CV CV CV CV C	Hispanic Female Non-English Learner	cv	cv	cv	cv	cv	cv
Hispanic Female Non-English Learner without Disabilities CV	Hispanic Female English Learner with Disabilities	CV	cv	CV	CV	CV	cv
Hispanic Male CV	Hispanic Female English Learner without Disabilities	cv	cv	CV	CV	CV	cv
Hispanic Male with Disabilities CV CV CV CV CV CV	Hispanic Female Non-English Learner without Disabilities	cv	cv	cv	cv	cv	cv
The second secon	Hispanic Male	cv	cv	cv	cv	cv	cv
Hispanic Male without Disabilities CV CV CV CV CV CV CV	Hispanic Male with Disabilities	cv	cv	cv	cv	cv	cv
	Hispanic Male without Disabilities	cv	cv	cv	cv	cv	cv

			2019	9-2020		
Hispanic Male English Learner	cv	cv	cv	cv	CV	cv
Hispanic Male Non-English Learner	CV	CV	CV	CV	CV	CV
Hispanic Male English Learner with Disabilities	CV	cv	cv	cv	cv	CV
Hispanic Male English Learner without Disabilities	CV	cv	cv	cv	cv	CV
Hispanic Male Non-English Learner without Disabilities	CV	cv	CV	CV	CV	CV
Caucasian	CV	cv	CV	CV	CV	CV
Caucasian Students with Disabilities	CV	CV	cv	cv	cv	CV
Caucasian Students without Disabilities	CV	CV	CV	CV	CV	cv
Caucasian Non-English Learner	CV	cv	CV	CV	CV	CV
Caucasian Non-English Learner with Disabilities	CV	cv	cv	CV	CV	CV
Caucasian Non-English Learner without Disabilities	CV	cv	cv	cv	CV	CV
Caucasian Female	CV	CV	CV	CV	CV	CV
Caucasian Female with Disabilities	CV	CV	CV	CV	CV	CV
Caucasian Female without Disabilities	CV	CV	CV	CV	CV	CV
Caucasian Female Non-English Learner	CV	CV	CV	CV	CV	cv
Caucasian Female Non-English Learner with Disabilities	CV	CV	CV	CV	CV	CV
Caucasian Female Non-English Learner without Disabilities	CV	cv	cv	cv	CV	CV
Caucasian Male	CV	cv	cv	cv	CV	CV
Caucasian Male with Disabilities	CV	CV	CV	CV	CV	cv
Caucasian Male without Disabilities	CV	CV	CV	CV	CV	cv
Caucasian Male Non-English Learner	CV	cv	cv	cv	CV	CV
Caucasian Male Non-English Learner with Disabilities	CV	CV	CV	CV	CV	CV
Caucasian Male Non-English Learner with Disabilities	CV	CV	CV	CV	CV	CV
Caucasian Male Non-English Learner with Disabilities Caucasian Male Non-English Learner without Disabilities	cv	cv	cv	cv	CV	CV
	CV Mean Math	CV Mean ELA	CV Mean Content	CV Mean Science	CV Mean ELP	CV Mean Content
Caucasian Male Non-English Learner without Disabilities	CV Mean Math	CV Mean ELA	CV Mean Content	CV Mean Science	CV Mean ELP	CV Mean Content
Caucasian Male Non-English Learner without Disabilities Grade 5	CV Mean Math VAS	CV Mean ELA VAS	Mean Content VAS	Mean Science VAS	CV Mean ELP VAS	Mean Content w/ELP VAS
Caucasian Male Non-English Learner without Disabilities Grade 5 All	CV Mean Math VAS CV	CV Mean ELA VAS CV	Mean Content VAS	Mean Science VAS	CV Mean ELP VAS CV	Mean Content w/ELP VAS
Caucasian Male Non-English Learner without Disabilities Grade 5 All Students with Disabilities	CV Mean Math VAS CV CV	CV Mean ELA VAS CV CV	Mean Content VAS	Mean Science VAS	CV Mean ELP VAS CV CV	Mean Content w/ELP VAS
Caucasian Male Non-English Learner without Disabilities Grade 5 All Students with Disabilities Students without Disabilities	CV Mean Math VAS CV CV CV	CV Mean ELA VAS CV CV CV	CV Mean Content VAS CV CV CV	CV Mean Science VAS CV CV	CV Mean ELP VAS CV CV CV	CV Mean Content w/ELP VAS CV CV
Caucasian Male Non-English Learner without Disabilities Grade 5 All Students with Disabilities Students without Disabilities English Learner	CV Mean Math VAS CV CV CV CV	CV Mean ELA VAS CV CV CV CV	CV Mean Content VAS CV CV CV	CV Mean Science VAS CV CV CV	CV Mean ELP VAS CV CV CV CV	CV Mean Content w/ELP VAS CV CV CV
Caucasian Male Non-English Learner without Disabilities Grade 5 All Students with Disabilities Students without Disabilities English Learner Non-English Learner	CV Mean Math VAS CV CV CV CV CV	CV Mean ELA VAS CV CV CV CV CV	CV Mean Content VAS CV CV CV CV CV	CV Mean Science VAS CV CV CV CV	CV Mean ELP VAS CV CV CV CV CV	CV Mean Content w/ELP VAS CV CV CV CV
Caucasian Male Non-English Learner without Disabilities Grade 5 All Students with Disabilities Students without Disabilities English Learner Non-English Learner English Learner Students with Disabilities	CV Mean Math VAS CV CV CV CV CV CV	CV Mean ELA VAS CV CV CV CV CV CV	CV Mean Content VAS CV CV CV CV CV CV	CV Mean Science VAS CV CV CV CV CV CV	CV Mean ELP VAS CV CV CV CV CV CV	CV Mean Content w/ELP VAS CV CV CV CV CV CV
Caucasian Male Non-English Learner without Disabilities Grade 5 All Students with Disabilities Students without Disabilities English Learner Non-English Learner English Learner Students with Disabilities English Learner Students with Disabilities English Learner Students without Disabilities	CV Mean Math VAS CV CV CV CV CV CV CV	CV Mean ELA VAS CV CV CV CV CV CV CV	CV Mean Content VAS CV CV CV CV CV CV CV	CV Mean Science VAS CV CV CV CV CV CV CV	CV Mean ELP VAS CV CV CV CV CV CV CV	CV Mean Content w/ELP VAS CV CV CV CV CV CV CV
Caucasian Male Non-English Learner without Disabilities Grade 5 All Students with Disabilities Students without Disabilities English Learner Non-English Learner English Learner Students with Disabilities English Learner Students without Disabilities Non-English Learner Students with Disabilities Non-English Learner Students with Disabilities	CV Mean Math VAS CV CV CV CV CV CV CV CV	CV Mean ELA VAS CV CV CV CV CV CV CV CV	CV Mean Content VAS CV CV CV CV CV CV CV CV	CV Mean Science VAS CV CV CV CV CV CV CV CV	CV Mean ELP VAS CV CV CV CV CV CV CV	CV Mean Content w/ELP VAS CV CV CV CV CV CV CV CV
Caucasian Male Non-English Learner without Disabilities Grade 5 All Students with Disabilities Students without Disabilities English Learner Non-English Learner Students with Disabilities English Learner Students with Disabilities English Learner Students without Disabilities Non-English Learner Students with Disabilities Non-English Learner Students with Disabilities Non-English Learner Students without Disabilities	CV Mean Math VAS CV CV CV CV CV CV CV CV CV	CV Mean ELA VAS CV	CV Mean Content VAS CV	CV Mean Science VAS CV	CV Mean ELP VAS CV	CV Mean Content w/ELP VAS CV
Caucasian Male Non-English Learner without Disabilities Grade 5 All Students with Disabilities Students without Disabilities English Learner Non-English Learner Students with Disabilities English Learner Students with Disabilities English Learner Students with Disabilities Non-English Learner Students without Disabilities Non-English Learner Students with Disabilities Non-English Learner Students without Disabilities Female	CV Mean Math VAS CV	CV Mean ELA VAS CV	CV Mean Content VAS CV	CV Mean Science VAS CV	CV Mean ELP VAS CV	CV Mean Content w/ELP VAS CV
Caucasian Male Non-English Learner without Disabilities Grade 5 All Students with Disabilities Students without Disabilities English Learner Non-English Learner English Learner Students with Disabilities English Learner Students with Disabilities Non-English Learner Students without Disabilities Non-English Learner Students with Disabilities Non-English Learner Students with Disabilities Female Students with Disabilities	CV Mean Math VAS CV	CV Mean ELA VAS CV	CV Mean Content VAS CV	CV Mean Science VAS CV	CV Mean ELP VAS CV	CV Mean Content w/ELP VAS CV
Caucasian Male Non-English Learner without Disabilities Grade 5 All Students with Disabilities Students without Disabilities English Learner Non-English Learner English Learner Students with Disabilities English Learner Students with Disabilities Non-English Learner Students with Disabilities Non-English Learner Students without Disabilities Non-English Learner Students without Disabilities Female Female Students with Disabilities Female Students without Disabilities	CV Mean Math VAS CV	CV Mean ELA VAS CV	CV Mean Content VAS CV	CV Mean Science VAS CV	CV Mean ELP VAS CV	CV Mean Content w/ELP VAS CV
Caucasian Male Non-English Learner without Disabilities Grade 5 All Students with Disabilities Students without Disabilities English Learner Non-English Learner English Learner Students with Disabilities English Learner Students without Disabilities Non-English Learner Students without Disabilities Non-English Learner Students without Disabilities Non-English Learner Students without Disabilities Female Female Students with Disabilities Female Students without Disabilities Female English Learner	CV Mean Math VAS CV	CV Mean ELA VAS CV	CV Mean Content VAS CV	CV Mean Science VAS CV	CV Mean ELP VAS CV	CV Mean Content w/ELP VAS CV
Caucasian Male Non-English Learner without Disabilities Grade 5 All Students with Disabilities Students without Disabilities English Learner Non-English Learner English Learner Students with Disabilities English Learner Students without Disabilities Non-English Learner Students without Disabilities Non-English Learner Students without Disabilities Non-English Learner Students without Disabilities Female Female Students with Disabilities Female Students without Disabilities Female English Learner Female Non-English Learner	CV Mean Math VAS CV	CV Mean ELA VAS CV	CV Mean Content VAS CV CV CV CV CV CV CV CV CV C	CV Mean Science VAS CV	CV Mean ELP VAS CV	CV Mean Content w/ELP VAS CV

Female Non-English Learner without Disabilities							
Male Students with Disabilities					2019-2020		
Make Students with Disabilities CV	Female Non-English Learner without Disabilities	CV	cv	cv	cv	cv	cv
Male English Learner CV CV <td>Male</td> <td>cv</td> <td>cv</td> <td>cv</td> <td>cv</td> <td>cv</td> <td>cv</td>	Male	cv	cv	cv	cv	cv	cv
Male Royleh Learner CV CV <td>Male Students with Disabilities</td> <td>cv</td> <td>cv</td> <td>cv</td> <td>cv</td> <td>cv</td> <td>cv</td>	Male Students with Disabilities	cv	cv	cv	cv	cv	cv
Male Ron-English Learner with Disabilities CV CV<	Male Students without Disabilities	cv	cv	cv	cv	cv	cv
Male English Learner without Disabilities CV CV </td <td>Male English Learner</td> <td>cv</td> <td>cv</td> <td>cv</td> <td>cv</td> <td>cv</td> <td>cv</td>	Male English Learner	cv	cv	cv	cv	cv	cv
Male Regilah Learner with Un Disabilities CV CV </td <td>Male Non-English Learner</td> <td>cv</td> <td>cv</td> <td>cv</td> <td>cv</td> <td>cv</td> <td>cv</td>	Male Non-English Learner	cv	cv	cv	cv	cv	cv
Male Non-English Learner without Disabilities CY	Male English Learner with Disabilities	cv	cv	cv	cv	cv	cv
Male Non-English Learner without Disabilities CV	Male English Learner without Disabilities	cv	cv	cv	cv	cv	cv
African-American Students with Disabilities	Male Non-English Learner with Disabilities	cv	cv	CV	CV	cv	cv
Affican-American Students with Disabilities CV	Male Non-English Learner without Disabilities	cv	cv	CV	CV	cv	cv
Affican-American Students without Disabilities CV CV <th< td=""><td>African-American</td><td>cv</td><td>cv</td><td>CV</td><td>CV</td><td>cv</td><td>cv</td></th<>	African-American	cv	cv	CV	CV	cv	cv
Affican-American English Learner CV	African-American Students with Disabilities	cv	cv	CV	CV	cv	cv
African-American Non-English Learner without Disabilities	African-American Students without Disabilities	cv	cv	CV	CV	cv	cv
Affican-American English Learner without Disabilities CV	African-American English Learner	cv	cv	cv	cv	cv	cv
African-American Non-English Learner with Disabilities CV	African-American Non-English Learner	cv	cv	cv	cv	cv	cv
African-American Non-English Learner without Disabilities CV	African-American English Learner without Disabilities	cv	cv	cv	cv	cv	cv
Affician-American Female CV C	African-American Non-English Learner with Disabilities	cv	cv	cv	cv	cv	cv
Affician-American Female with Disabilities CV CV<	African-American Non-English Learner without Disabilities	cv	cv	cv	cv	cv	cv
African-American Female without Disabilities CV C	African-American Female	cv	cv	cv	cv	cv	cv
African-American Female Non-English Learner CV	African-American Female with Disabilities	cv	cv	cv	cv	cv	cv
African-American Female Non-English Learner with Disabilities CV CV </td <td>African-American Female without Disabilities</td> <td>cv</td> <td>cv</td> <td>cv</td> <td>cv</td> <td>cv</td> <td>cv</td>	African-American Female without Disabilities	cv	cv	cv	cv	cv	cv
African-American Female Non-English Learner without Disabilities CV C	African-American Female Non-English Learner	cv	cv	cv	cv	cv	cv
African-American Male CV CV </td <td>African-American Female Non-English Learner with Disabilities</td> <td>cv</td> <td>cv</td> <td>cv</td> <td>cv</td> <td>cv</td> <td>cv</td>	African-American Female Non-English Learner with Disabilities	cv	cv	cv	cv	cv	cv
African-American Male without Disabilities CV C	African-American Female Non-English Learner without Disabilities	cv	CV	CV	CV	CV	cv
African-American Male English Learner CV	African-American Male	cv	cv	cv	cv	cv	cv
African-American Male Non-English Learner without Disabilities CV CV<	African-American Male without Disabilities	cv	cv	CV	CV	cv	cv
African-American Male English Learner without Disabilities CV C	African-American Male English Learner	cv	cv	CV	CV	cv	cv
African-American Male Non-English Learner without Disabilities CV C	African-American Male Non-English Learner	cv	CV	cv	CV	CV	cv
Hispanic CV <	African-American Male English Learner without Disabilities	cv	cv	cv	cv	cv	cv
Hispanic Students with Disabilities CV CV CV CV CV CV CV Hispanic Students without Disabilities CV CV CV CV CV CV CV CV Hispanic English Learner CV CV CV CV CV CV CV CV CV Hispanic English Learner CV CV CV CV CV CV CV CV CV Hispanic English Learner with Disabilities CV CV CV CV CV CV CV CV Hispanic English Learner without Disabilities CV CV CV CV CV CV CV CV Hispanic English Learner without Disabilities CV CV CV CV CV CV CV CV Hispanic Female CV CV CV CV CV CV CV CV Hispanic Female without Disabilities CV CV CV CV CV CV CV CV Hispanic Female with Disabilities CV CV CV CV CV CV CV CV Hispanic Female with Disabilities CV CV CV CV CV CV CV CV Hispanic Female with Disabilities CV Hispanic Female with Disabilities CV C	African-American Male Non-English Learner without Disabilities	cv	cv	cv	cv	cv	cv
Hispanic Students without Disabilities CV	Hispanic	cv	cv	CV	CV	cv	cv
Hispanic English Learner CV C	Hispanic Students with Disabilities	cv	cv	CV	CV	cv	cv
Hispanic Non-English Learner CV <	Hispanic Students without Disabilities	cv	cv	cv	cv	cv	cv
Hispanic English Learner with Disabilities CV	Hispanic English Learner	cv	cv	cv	cv	cv	cv
Hispanic English Learner without Disabilities CV CV CV CV CV CV Hispanic Non-English Learner without Disabilities CV CV CV CV CV CV Hispanic Female CV Hispanic Female with Disabilities CV CV CV CV CV CV CV CV CV Hispanic Female without Disabilities CV C	Hispanic Non-English Learner	cv	cv	cv	cv	cv	cv
Hispanic Non-English Learner without Disabilities CV	Hispanic English Learner with Disabilities	cv	cv	CV	CV	cv	cv
Hispanic Female CV	Hispanic English Learner without Disabilities	cv	cv	cv	cv	cv	cv
Hispanic Female with Disabilities CV	Hispanic Non-English Learner without Disabilities	CV	cv	cv	cv	cv	cv
Hispanic Female without Disabilities CV	Hispanic Female	CV	cv	cv	cv	cv	cv
Hispanic Female English Learner CV CV CV CV CV CV	Hispanic Female with Disabilities	cv	cv	cv	cv	cv	cv
· · · · · · · · · · · · · · · · · · ·	Hispanic Female without Disabilities	cv	cv	cv	cv	cv	cv
Hispanic Female Non-English Learner CV CV CV CV CV CV CV	Hispanic Female English Learner	cv	cv	cv	cv	cv	cv
	Hispanic Female Non-English Learner	cv	cv	cv	cv	cv	cv
Hispanic Female English Learner with Disabilities CV CV CV CV CV CV	Hispanic Female English Learner with Disabilities	cv	cv	cv	cv	cv	cv

	,					
			201	9-2020		
Hispanic Female English Learner without Disabilities	cv	cv	cv	cv	cv	CV
Hispanic Female Non-English Learner without Disabilities	cv	cv	cv	CV	CV	cv
Hispanic Male	cv	CV	cv	CV	CV	CV
Hispanic Male with Disabilities	cv	CV	cv	cv	cv	CV
Hispanic Male without Disabilities	cv	cv	cv	cv	cv	cv
Hispanic Male English Learner	cv	CV	cv	cv	cv	CV
Hispanic Male Non-English Learner	cv	cv	cv	cv	cv	cv
Hispanic Male English Learner with Disabilities	cv	cv	cv	cv	cv	cv
Hispanic Male English Learner without Disabilities	cv	cv	cv	cv	cv	cv
Hispanic Male Non-English Learner without Disabilities	cv	cv	cv	cv	cv	cv
Caucasian	cv	cv	cv	cv	cv	cv
Caucasian Students with Disabilities	cv	cv	cv	cv	cv	cv
Caucasian Students without Disabilities	cv	cv	cv	cv	cv	CV
Caucasian Non-English Learner	cv	cv	CV	cv	cv	CV
Caucasian Non-English Learner with Disabilities	cv	cv	CV	cv	cv	CV
Caucasian Non-English Learner without Disabilities	cv	cv	cv	cv	cv	cv
Caucasian Female	cv	cv	cv	cv	cv	cv
Caucasian Female with Disabilities	cv	cv	cv	cv	cv	cv
Caucasian Female without Disabilities	cv	cv	cv	cv	cv	cv
Caucasian Female Non-English Learner	cv	cv	cv	cv	cv	cv
Caucasian Female Non-English Learner with Disabilities	cv	cv	cv	cv	cv	cv
Caucasian Female Non-English Learner without Disabilities	cv	cv	cv	cv	cv	cv
Caucasian Male	cv	cv	cv	CV	CV	cv
Caucasian Male with Disabilities	cv	cv	cv	CV	cv	CV
Caucasian Male without Disabilities						
Cadadalar Maio Maiott Biodomaco	CV	cv	CV	cv	CV	CV
Caucasian Male Non-English Learner	CV	cv	cv	cv	cv cv	cv
Caucasian Male Non-English Learner	cv	cv	cv	cv	cv	cv
Caucasian Male Non-English Learner Caucasian Male Non-English Learner with Disabilities	cv cv	cv cv	cv	cv	cv	cv cv
Caucasian Male Non-English Learner Caucasian Male Non-English Learner with Disabilities	CV CV CV Mean Math	CV CV CV Mean ELA	CV CV CV Mean Content	CV CV CV Mean Science	CV CV CV Mean ELP	CV CV CV Mean Content
Caucasian Male Non-English Learner Caucasian Male Non-English Learner with Disabilities Caucasian Male Non-English Learner without Disabilities	CV CV CV Mean Math	CV CV CV Mean ELA	CV CV CV Mean Content	CV CV CV Mean Science	CV CV CV Mean ELP	CV CV CV Mean Content
Caucasian Male Non-English Learner Caucasian Male Non-English Learner with Disabilities Caucasian Male Non-English Learner without Disabilities All Grades	CV CV CV Mean Math VAS	CV CV CV Mean ELA VAS	CV CV CV Mean Content VAS	CV CV CV Mean Science VAS	CV CV CV Mean ELP VAS	CV CV CV Mean Content w/ELP VAS
Caucasian Male Non-English Learner Caucasian Male Non-English Learner with Disabilities Caucasian Male Non-English Learner without Disabilities All Grades All	CV CV CV Mean Math VAS	CV CV Mean ELA VAS CV	CV CV Mean Content VAS CV	CV CV Mean Science VAS CV	CV CV CV Mean ELP VAS	CV CV Mean Content w/ELP VAS
Caucasian Male Non-English Learner Caucasian Male Non-English Learner with Disabilities Caucasian Male Non-English Learner without Disabilities All Grades All Students with Disabilities	CV CV CV Mean Math VAS CV CV	CV CV Mean ELA VAS CV CV	CV CV Mean Content VAS CV	CV CV Mean Science VAS CV	CV CV Mean ELP VAS CV	CV CV Mean Content w/ELP VAS CV
Caucasian Male Non-English Learner Caucasian Male Non-English Learner with Disabilities Caucasian Male Non-English Learner without Disabilities All Grades All Students with Disabilities Students without Disabilities	CV CV CV Mean Math VAS CV CV CV	CV CV Mean ELA VAS CV CV CV	CV CV Mean Content VAS CV CV	CV CV Mean Science VAS CV CV	CV CV Mean ELP VAS CV CV CV	CV CV Mean Content w/ELP VAS CV CV
Caucasian Male Non-English Learner Caucasian Male Non-English Learner with Disabilities Caucasian Male Non-English Learner without Disabilities All Grades All Students with Disabilities Students without Disabilities English Learner	CV CV CV Mean Math VAS CV CV CV	CV CV Mean ELA VAS CV CV CV	CV CV Mean Content VAS CV CV CV	CV CV Mean Science VAS CV CV CV	CV CV Mean ELP VAS CV CV CV CV	CV CV Mean Content w/ELP VAS CV CV CV
Caucasian Male Non-English Learner Caucasian Male Non-English Learner with Disabilities Caucasian Male Non-English Learner without Disabilities All Grades All Students with Disabilities Students without Disabilities English Learner Non-English Learner	CV CV CV Mean Math VAS CV CV CV CV CV	CV CV Mean ELA VAS CV CV CV CV	CV CV Mean Content VAS CV CV CV CV	CV CV Mean Science VAS CV CV CV CV	CV CV Mean ELP VAS CV CV CV CV	CV CV Mean Content w/ELP VAS CV CV CV CV
Caucasian Male Non-English Learner Caucasian Male Non-English Learner with Disabilities Caucasian Male Non-English Learner without Disabilities All Grades All Students with Disabilities Students without Disabilities English Learner Non-English Learner English Learner English Learner Students with Disabilities	CV CV Mean Math VAS CV CV CV CV CV CV	CV CV Mean ELA VAS CV CV CV CV CV CV	CV CV Mean Content VAS CV CV CV CV CV	CV CV Mean Science VAS CV CV CV CV CV	CV CV Mean ELP VAS CV CV CV CV CV	CV CV Mean Content w/ELP VAS CV CV CV CV CV
Caucasian Male Non-English Learner Caucasian Male Non-English Learner with Disabilities Caucasian Male Non-English Learner without Disabilities All Grades All Students with Disabilities Students without Disabilities English Learner Non-English Learner English Learner Students with Disabilities English Learner Students without Disabilities English Learner Students without Disabilities	CV CV Mean Math VAS CV CV CV CV CV CV CV	CV CV Mean ELA VAS CV CV CV CV CV CV CV	CV CV Mean Content VAS CV CV CV CV CV CV CV	CV CV Mean Science VAS CV CV CV CV CV CV	CV CV Mean ELP VAS CV CV CV CV CV CV	CV CV Mean Content w/ELP VAS CV CV CV CV CV CV
Caucasian Male Non-English Learner Caucasian Male Non-English Learner with Disabilities Caucasian Male Non-English Learner without Disabilities All Grades All Students with Disabilities Students without Disabilities English Learner Non-English Learner English Learner Students with Disabilities English Learner Students without Disabilities English Learner Students without Disabilities Non-English Learner Students with Disabilities Non-English Learner Students with Disabilities	CV CV CV Mean Math VAS CV	CV CV Mean ELA VAS CV CV CV CV CV CV CV CV	CV CV Mean Content VAS CV CV CV CV CV CV CV CV CV	CV CV Mean Science VAS CV CV CV CV CV CV CV CV	CV CV Mean ELP VAS CV CV CV CV CV CV CV CV	CV CV Mean Content w/ELP VAS CV CV CV CV CV CV CV CV
Caucasian Male Non-English Learner With Disabilities Caucasian Male Non-English Learner without Disabilities All Grades All Students with Disabilities Students without Disabilities English Learner Non-English Learner English Learner Students with Disabilities English Learner Students without Disabilities English Learner Students with Disabilities Non-English Learner Students with Disabilities	CV CV CV Mean Math VAS CV	CV CV Mean ELA VAS CV	CV CV Mean Content VAS CV	CV CV Mean Science VAS CV	CV CV Mean ELP VAS CV	CV CV Mean Content w/ELP VAS CV

				2019-2020		
Female English Learner	cv	cv	cv	cv	cv	CV
Female Non-English Learner	CV	cv	CV	cv	cv	CV
Female English Learner with Disabilities	CV	CV	CV	CV	cv	CV
Female English Learner without Disabilities	CV	cv	cv	cv	cv	CV
Female Non-English Learner with Disabilities	CV	CV	CV	CV	CV	CV
Female Non-English Learner without Disabilities	CV	CV	CV	CV	CV	CV
Male	CV	CV	CV	CV	cv	CV
Male Students with Disabilities	CV	CV	CV	CV	CV	CV
Male Students without Disabilities	CV	CV	CV	CV	CV	CV
Male English Learner	CV	CV	CV	cv	cv	CV
Male Non-English Learner	cv	cv	cv	cv	cv	CV
Male English Learner with Disabilities	cv	cv	cv	cv	cv	CV
Male English Learner without Disabilities	cv	cv	cv	cv	cv	cv
Male Non-English Learner with Disabilities	cv	cv	cv	cv	cv	CV
Male Non-English Learner without Disabilities	CV	cv	cv	cv	cv	CV
African-American	CV	cv	CV	CV	cv	CV
	CV	CV	CV	CV	CV	CV
African-American Students with Disabilities						
African-American Students without Disabilities	CV	cv	cv	cv	CV	CV
African-American English Learner	CV	cv	CV	CV	CV	CV
African-American Non-English Learner	CV	cv	cv	CV	CV	CV
African-American English Learner without Disabilities	CV	CV	cv	cv	CV	CV
African-American Non-English Learner with Disabilities	CV	cv	cv	cv	cv	CV
African-American Non-English Learner without Disabilities	CV	cv	cv	cv	CV	CV
African-American Female	CV	CV	CV	cv	CV	CV
African-American Female with Disabilities	CV	CV	CV	CV	CV	cv
African-American Female without Disabilities	cv	cv	cv	cv	cv	cv
African-American Female Non-English Learner	cv	cv	cv	cv	CV	cv
African-American Female Non-English Learner with Disabilities	cv	cv	cv	cv	cv	cv
African-American Female Non-English Learner without Disabilities	cv	cv	cv	cv	CV	cv
African-American Male	CV	CV	CV	CV	CV	cv
African-American Male without Disabilities	CV	CV	CV	CV	CV	cv
African-American Male English Learner	CV	CV	CV	CV	CV	cv
African-American Male Non-English Learner	cv	CV	CV	CV	CV	cv
African-American Male English Learner without Disabilities	cv	CV	CV	CV	CV	cv
African-American Male Non-English Learner without Disabilities	cv	cv	cv	cv	CV	cv
Hispanic	cv	cv	cv	cv	CV	cv
dispanic Students with Disabilities	cv	cv	cv	cv	CV	CV
Hispanic Students without Disabilities	CV	cv	cv	cv	cv	cv
Hispanic English Learner	CV	cv	cv	cv	cv	cv
dispanic Non-English Learner	cv	cv	cv	cv	cv	cv
Hispanic English Learner with Disabilities	cv	cv	cv	cv	cv	CV
dispanic English Learner without Disabilities	cv	cv	cv	cv	cv	CV
Hispanic Non-English Learner without Disabilities	cv	cv	cv	cv	CV	CV
Hispanic Female	CV	cv	cv	cv	cv	cv

				2019-2020		
Hispanic Female with Disabilities	cv	cv	cv	cv	cv	cv
Hispanic Female without Disabilities	cv	cv	cv	CV	CV	cv
Hispanic Female English Learner	cv	cv	cv	CV	CV	cv
Hispanic Female Non-English Learner	cv	cv	cv	CV	CV	cv
Hispanic Female English Learner with Disabilities	cv	cv	cv	CV	CV	cv
Hispanic Female English Learner without Disabilities	cv	cv	cv	cv	cv	cv
Hispanic Female Non-English Learner without Disabilities	cv	cv	cv	CV	CV	cv
Hispanic Male	cv	cv	cv	CV	CV	cv
Hispanic Male with Disabilities	cv	cv	CV	CV	cv	cv
Hispanic Male without Disabilities	cv	cv	cv	CV	CV	cv
Hispanic Male English Learner	cv	cv	cv	CV	CV	cv
Hispanic Male Non-English Learner	cv	cv	cv	cv	cv	cv
Hispanic Male English Learner with Disabilities	cv	cv	cv	CV	CV	cv
Hispanic Male English Learner without Disabilities	cv	cv	cv	cv	cv	cv
Hispanic Male Non-English Learner without Disabilities	cv	cv	cv	cv	cv	cv
Caucasian	cv	cv	cv	cv	cv	cv
Caucasian Students with Disabilities	cv	cv	cv	cv	cv	cv
Caucasian Students without Disabilities	cv	cv	cv	cv	cv	cv
Caucasian Non-English Learner	cv	cv	cv	cv	cv	cv
Caucasian Non-English Learner with Disabilities	cv	cv	cv	CV	CV	cv
Caucasian Non-English Learner without Disabilities	cv	cv	cv	cv	cv	cv
Caucasian Female	cv	cv	cv	cv	cv	cv
Caucasian Female with Disabilities	cv	cv	cv	cv	cv	cv
Caucasian Female without Disabilities	cv	cv	cv	CV	CV	cv
Caucasian Female Non-English Learner	cv	cv	cv	cv	cv	cv
Caucasian Female Non-English Learner with Disabilities	cv	cv	cv	cv	cv	cv
Caucasian Female Non-English Learner without Disabilities	cv	cv	cv	cv	cv	CV
Caucasian Male	cv	cv	cv	CV	cv	CV
Caucasian Male with Disabilities	cv	cv	cv	cv	cv	CV
Caucasian Male without Disabilities	cv	cv	cv	cv	cv	CV
Caucasian Male Non-English Learner	cv	cv	cv	cv	cv	CV
Caucasian Male Non-English Learner with Disabilities	cv	cv	cv	cv	cv	CV
Caucasian Male Non-English Learner without Disabilities	cv	cv	cv	cv	cv	CV

