

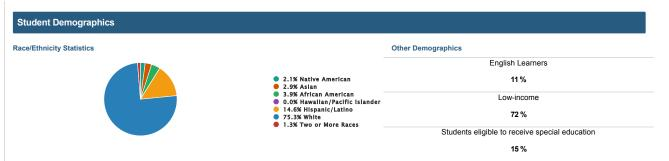


#### James R. Tate Elem. School

School Report Card 2019-2020 406 Catcher Rd | Van Buren, AR 72956 479-471-0000

**School Characteristics** Enrollment 384 17 Avg. Class Size 12 Avg. years teaching Experience Per pupil spending · District avg. \$9.316 \$10,109 State avg. School Letter Grade N/A Overall Score N/A





Due to COVID-19, Arkansas did not have a statewide summative assessment in 2019-2020, therefore School Letter Grade could not be calculated.

## The Purpose of the Report Card

The Report Card is a comprehensive report of state and federal accountability and additional reporting requirements. The Report Card is comprised of the School Report Card (state and federal reporting), ESSA School Index (federal accountability), Discipline Act 1015 of 2017 (state reporting), and Waivers. All stakeholders have access to aggregate data, data disaggregated by subgroups and grade levels (where applicable), and comparisons of schools, district, and state. The ESSA law in Section 1111(h)(1)(C)(i) requires states to report, "A clear and concise description of the State's accountability system. The State Accountability System empowers the State and public school districts to assess the effectiveness of student-focused education using multiple factors, measures, and indicators of student achievement and school quality, rather than relying solely on an annual statewide assessment. Stakeholders are encouraged to examine the Report Card and engage in communication with local schools and district.

## Overview of the State's accountability system under Title I

Arkansas' ESSA plan was approved January 18, 2018. In this plan, Arkansas utilizes a summative (one final score) accountability system based on the following indicators: weighted achievement, value-added growth and English learner progress toward English language proficiency, cohort graduation rates, and school quality and student success. Arkansas's system is known as the ESSA School Index. As per stakeholder request, the indicators are weighted as noted in https://dese.ade.arkansas.gov/Files/20201126143234\_What\_is\_the\_ESSA\_School\_Index.pdf (https://dese.ade.arkansas.gov/Files/20201126143234\_What is the ESSA School Index.pdf) The full ESSA School Index report for each school is located in Report Card - ESSA School Index.

#### Reporting the N-Size and Subgroup Membership

The ESSA law in Section 1111(h)(1)(C)(i)(l); seeks to determine how many students must be in a group for the data to be used for accountability. Arkansas uses an n size of 15 students to identify student subgroups. This means a school must have a minimum of 15 students in a subgroup to be held accountable for that subgroup. Arkansas reports on six subgroups of students including Black/African American, Hispanic/Latino, White, English Learners, Low-Income, and Special Education as required under federal requirements of Every Student Succeeds Act (ESSA). Arkansas will also report on additional subgroups of students including Gifted and Talented, Military Dependents, Foster, Homeless, and former English Learners in the School Report Card. The ESSA School Index identifies scores for each of the six subgroups of students are available under the School Rating tab (Accountability at-a-Glance Report) and on the ESSA School Index Report under the Reports tab.

Arkansas is committed to student privacy therefore n size of 10 is used for reporting. "N<10" is shown instead of a value if there are fewer than ten students in a subgroup. "RV" is Restricted Value. "RV" is used instead of a value so that information identifiable for individual students will not be shown.

#### How does the state differentiate to support public schools?

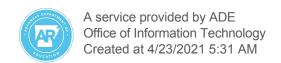
Arkansas is committed to supporting local education agencies to ensure all students are college, career and community ready. Arkansas's approved ESSA plan explains that in addition to supporting all districts and schools, the state will also differentiate support to schools in need of comprehensive support and improvement and schools in need of targeted support and improvement.

## Arkansas offers support to schools that are in need of support for consistently underperforming subgroups.

The ESSA law in Section 1111 (h)(1)(C)(i)(IV)(cc) requires states to define consistently underperforming subgroup, as any subgroup, pursuant to ESEA Section 1111(C)(3), in any school that scores at or below the bottom one percent in each of the three prior years. Effective 2018-2019 and annually thereafter, Arkansas will identify schools with one or more subgroups that meet the above definition of consistently underperforming for Targeted Support and Improvement. In addition, ADE provides a statistical report annually that is posted on the Informational Documents webpage under the column Business Rules and Statistics on the ADE website at https://dese.ade.arkansas.gov/Offices/public-school-accountability/every-student-succeeds-act-essa/-informational-documents (https://dese.ade.arkansas.gov/Offices/public-school-accountability/every-student-succeeds-act-essa/-informational-documents).

#### Arkansas Identifies schools in need of comprehensive support and improvement (CSI).

The ESSA law in Section 1111 (h)(1)(C)(i)(IV)(dd) requires states to identify schools for comprehensive support and Improvement (CSI). (1) All schools will be assigned to one of three grade spans based on each school's grade configuration. (2) Schools receiving Title I, Part A funds will be ranked by ESSA School Index score within their respective grade span. (3) Schools receiving Title I, Part A funds will be SSA School Index scores at or below the ESSA School Index score of the lowest five percent in each grade span will be identified as in need of comprehensive support and improvement. (4) Arkansas will identify schools in need of comprehensive support and improvement in 2018-2019 and every three years thereafter.





# Arkansas Identified schools can exit from comprehensive support and improvement.

Section 1111 (h)(1)(C)(i)(VI) of the ESSA Law examines how identified schools can exit from comprehensive support and improvement to demonstrate continued progress by exhibiting an upward trend on the ESSA School Index for two or more years and meet or exceed the ESSA School Index score that initially led to identification (the 5% cut score). High schools will be exited from comprehensive support and improvement services after three years if the schools' four-year Adjusted Cohort Graduation Rate is greater than 66.667 percent.

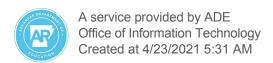
## Arkansas schools that have been identified as additional targeted support schools can exit.

Beginning in 2018-2019 (and every three years thereafter), schools will be identified in need of additional targeted support. Arkansas's exit criteria requires the school to demonstrate continued progress by exhibiting an upward trend on the ESSA School Index for two or more years for each identified subgroup of students and meet or exceed the ESSA School Index score that initially led to identification (the 5% cut score).



James R. Tate Elem. School - 1705029

MODULE: Acr	ilevement																			
										2018-201							2019-202			
	% Tested 2019-2020	In Need of Support	Close	Ready	Exceeding	Ready or Exceeding	In Need of Support	Close	Ready	Exceeding	Ready or Exceeding	District Avg Ready or Exceeding	State Avg Ready or Exceeding	In Need of Support	Close	Ready	Exceeding	Ready or Exceeding	District Avg Ready or Exceeding	State Avg Ready or Exceeding
All Grades All	Students	Reading																		
All Students Percentage of Students	cv						39.79	28.80	17.80	13.61	31.41		41.27	cv	cv	cv	cv	cv		cv
3rd Grade Eng	lish Lang	uage Arts (I	ELA)																	
All Students Percentage of Students	cv	50.00	RV	RV	18.75	31.25	58.82	16.18	RV	RV	25.00	37.29	41.00	cv	CV	cv	cv	cv		cv
All Students Num Students	ber of	32	RV	RV	12	20	40	11	RV	RV	17			cv	cv	cv	CV	cv		
African American	cv	N<10	N<10	N<10	N<10	N<10	N<10	N<10	N<10	N<10	N<10	41.67	23.40	cv	cv	cv	cv	cv		cv
Hispanic	cv	RV	RV	9.09	36.36	45.45	N<10	N<10	N<10	N<10	N<10	27.63	34.25	cv	CV	cv	CV	cv		cv
Caucasian	CV	53.19	RV	RV	17.02	27.66	53.85	RV	RV	15.38	30.77	38.65	48.23	CV	CV	CV	CV	CV		CV
Economically Disadvantaged	cv	55.56	RV	RV	17.78	28.89	63.83	RV	RV	8.51	23.40	30.07	32.57	cv	cv	cv	CV	CV		cv
Non- Economically Disadvantaged	cv	RV	RV	15.79	21.05	36.84	47.62	RV	RV	19.05	28.57	50.60	59.50	cv	cv	CV	cv	CV		cv
Students with Disabilities	cv	N<10	N<10	N<10	N<10	N<10	RV	RV	5.88	<5%	5.88	14.61	14.51	cv	cv	cv	CV	CV		cv
Students without Disabilities	cv	44.83	RV	RV	20.69	34.48	50.98	RV	RV	15.69	31.37	42.56	45.59	cv	cv	cv	cv	CV		cv
Students with the assessment: Nur	-	-	e disabilities	who take an	alternate	RV (RV %)							RV (RV %)							CV (CV %)
Current English Learners (EL)	cv	N<10	N<10	N<10	N<10	N<10	N<10	N<10	N<10	N<10	N<10	22.64	33.45	cv	cv	cv	CV	CV		CV
Non-English Learners (includes Former EL Monitored 1-4 years)	cv	51.79	19.64	RV	RV	28.57	58.33	RV	RV	13.33	26.67	39.14	42.09	cv	cv	cv	cv	CV		cv
Former English Learner (Monitored 1-4 years)	cv											28.57		cv	cv	cv	cv	cv		cv
Recently Arrived Indicators: Numb		rners (RAEL)	Excluded fr	om Accounta	ability	RV (RV %)							RV (RV %)							( %)
Homeless	cv											0.00		cv	CV	cv	CV	cv		cv
Children in Foster Care	cv	N<10	N<10	N<10	N<10	N<10						0.00		cv	cv	cv	CV	CV		cv



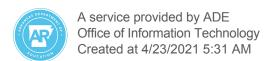


				2017-201	18					2018-201	9						2019-202	)		
	% Tested 2019-2020	In Need of Support	Close	Ready	Exceeding	Ready or Exceeding	In Need of Support	Close	Ready	Exceeding	Ready or Exceeding	District Avg Ready or Exceeding	State Avg Ready or Exceeding	In Need of Support	Close	Ready	Exceeding	Ready or Exceeding	District Avg Ready or Exceeding	State Avg Ready or Exceeding
Children with Parent that is Military Connected	cv											50.00		cv	cv	cv	cv	cv		cv
Gifted and Talented	cv	N<10	N<10	N<10	N<10	N<10	N<10	N<10	N<10	N<10	N<10	91.43	88.38	cv	cv	CV	CV	CV		CV
Female Students	cv	51.72	RV	RV	10.34	20.69	50.00	RV	RV	15.00	32.50	40.93	46.06	cv	cv	CV	CV	CV		CV
Male Students	CV	48.57	RV	RV	25.71	40.00	RV	RV	7.14	7.14	14.29	32.86	36.21	cv	cv	CV	CV	CV		cv
Migrant	cv						N<10	N<10	N<10	N<10	N<10	100.00	24.17	cv	cv	cv	CV	cv		cv



Van Buren School District - 1705000 James R. Tate Elem. School - 1705029

MODULE: Ac	hievement																			
				2017-201						2018-201							2019-202			
	% Tested 2019-2020	In Need of Support	Close	Ready	Exceeding	Ready or Exceeding	In Need of Support	Close	Ready	Exceeding	Ready or Exceeding	District Avg Ready or Exceeding	State Avg Ready or Exceeding	In Need of Support	Close	Ready	Exceeding	Ready or Exceeding	District Avg Ready or Exceeding	State Avg Ready or Exceeding
3rd Grade Ma																				
All Students Percentage of Students	CV	21.88	26.56	29.69	21.88	51.56	27.94	RV	36.76	RV	47.06	59.11	61.47	cv	cv	cv	cv	cv		cv
All Students Nur Students	mber of	14	17	19	14	33	19	RV	25	RV	32			cv	cv	CV	CV	CV		
African American	cv	N<10	N<10	N<10	N<10	N<10	N<10	N<10	N<10	N<10	N<10	66.67	42.53	CV	cv	CV	CV	cv		CV
Hispanic	cv	RV	RV	27.27	27.27	54.55	N<10	N<10	N<10	N<10	N<10	46.05	54.19	CV	CV	CV	cv	cv		CV
Caucasian	cv	21.28	25.53	31.91	21.28	53.19	28.85	RV	34.62	RV	48.08	60.43	69.28	cv	CV	CV	CV	cv		CV
Economically Disadvantaged	CV	26.67	35.56	RV	RV	37.78	36.17	RV	36.17	RV	42.55	50.33	53.69	CV	cv	CV	CV	CV		CV
Non- Economically Disadvantaged	cv	RV	RV	52.63	31.58	84.21	RV	RV	38.10	19.05	57.14	75.30	78.53	cv	cv	cv	CV	cv		cv
Students with Disabilities	cv	N<10	N<10	N<10	N<10	N<10	RV	RV	11.76	5.88	17.65	25.84	24.28	cv	cv	CV	CV	CV		CV
Students without Disabilities	CV	18.97	24.14	32.76	24.14	56.90	RV	25.49	45.10	RV	56.86	66.84	67.92	cv	cv	cv	cv	cv		cv
Students with th assessment: Nu	-	-	e disabilities	who take ar	alternate	RV (RV %)							RV (RV %)							CV (CV %)
Current English Learners (EL)	CV	N<10	N<10	N<10	N<10	N<10	N<10	N<10	N<10	N<10	N<10	49.06	53.06	cv	cv	cv	cv	cv		cv
Non-English Learners (includes Former EL Monitored 1-4 years)	cv	21.43	26.79	28.57	23.21	51.79	30.00	RV	35.00	RV	46.67	60.38	62.68	cv	cv	CV	CV	CV		cv
Former English Learner (Monitored 1-4 years)	cv											42.86		cv	cv	cv	cv	cv		cv
Recently Arrived Indicators: Numl	-		Excluded fr	om Accounta	ability	RV (RV %)							RV (RV %)							( %)
Homeless	cv											33.33		cv	cv	cv	cv	cv		cv
Children in Foster Care	cv	N<10	N<10	N<10	N<10	N<10						0.00		cv	cv	CV	CV	cv		CV
Children with Parent that is Military Connected	cv											66.67		cv	cv	cv	CV	cv		cv





				2017-201	8					2018-201	9						2019-202	0		
	% Tested 2019-2020	In Need of Support	Close	Ready	Exceeding	Ready or Exceeding	In Need of Support	Close	Ready	Exceeding	Ready or Exceeding	District Avg Ready or Exceeding	State Avg Ready or Exceeding	In Need of Support	Close	Ready	Exceeding	Ready or Exceeding	District Avg Ready or Exceeding	State Avg Ready or Exceeding
Gifted and Talented	cv	N<10	N<10	N<10	N<10	N<10	N<10	N<10	N<10	N<10	N<10	97.14	96.56	cv	cv	cv	cv	cv		cv
Female Students	cv	RV	RV	27.59	17.24	44.83	30.00	RV	40.00	RV	52.50	60.23	62.75	cv	cv	cv	cv	cv		cv
Male Students	cv	RV	RV	31.43	25.71	57.14	RV	35.71	RV	7.14	39.29	57.75	60.26	cv	cv	cv	cv	cv		cv
Migrant	CV						N<10	N<10	N<10	N<10	N<10	100.00	44.70	cv	cv	CV	CV	CV		cv



James R. Tate Elem. School - 1705029

				2017-201	18					2018-201	)						2019-202	0		
3rd Grade Sci	% Tested 2019-2020	In Need of Support	Close	Ready	Exceeding	Ready or Exceeding	In Need of Support	Close	Ready	Exceeding	Ready or Exceeding	District Avg Ready or Exceeding	State Avg Ready or Exceeding	In Need of Support	Close	Ready	Exceeding	Ready or Exceeding	District Avg Ready or Exceeding	State Avg Ready or Exceeding
		10.11	D) /	RV	20.31	34.38	57.35	DV.	RV	16.18	27.94	34.04	39.11	cv	CV	cv	cv	CV		cv
All Students Percentage of Students	CV	48.44	RV	RV	20.31	34.38	57.35	RV	RV	10.18	27.94	34.04	39.11	CV	CV	CV	CV	CV		CV
All Students Nun Students	nber of	31	RV	RV	13	22	39	RV	RV	11	19			cv	cv	CV	CV	CV		
African American	CV	N<10	N<10	N<10	N<10	N<10	N<10	N<10	N<10	N<10	N<10	33.33	18.73	cv	cv	cv	CV	CV		CV
Hispanic	cv	RV	RV	<5%	45.45	45.45	N<10	N<10	N<10	N<10	N<10	19.48	29.68	cv	cv	cv	CV	cv		cv
Caucasian	cv	44.68	21.28	RV	RV	34.04	51.92	RV	RV	19.23	32.69	36.20	48.17	cv	cv	cv	cv	CV		CV
Economically Disadvantaged	cv	60.00	RV	RV	17.78	26.67	65.96	RV	RV	14.89	21.28	25.16	30.43	cv	cv	cv	cv	CV		cv
Non- Economically Disadvantaged	CV	RV	RV	26.32	26.32	52.63	RV	RV	23.81	19.05	42.86	50.30	58.17	cv	cv	cv	cv	cv		cv
Students with Disabilities	CV	N<10	N<10	N<10	N<10	N<10	RV	RV	<5%	5.88	5.88	11.24	14.16	cv	cv	cv	cv	CV		cv
Students without Disabilities	cv	43.10	RV	RV	22.41	37.93	47.06	RV	RV	19.61	35.29	39.32	43.44	cv	cv	cv	cv	cv		cv
Students with the assessment: Nur			disabilities	who take ar	alternate	RV (RV %)							RV (RV %)							CV (CV %)
Current English Learners (EL)	CV	N<10	N<10	N<10	N<10	N<10	N<10	N<10	N<10	N<10	N<10	18.87	28.20	cv	cv	cv	cv	cv		cv
Non-English Learners (includes Former EL Monitored 1-4 years)	cv	46.43	19.64	RV	RV	33.93	55.00	RV	RV	16.67	30.00	35.95	40.69	cv	cv	cv	cv	cv		cv
Former English Learner (Monitored 1-4 years)	cv											28.57		cv	cv	CV	cv	cv		cv
Recently Arrived Indicators: Numb	•	rners (RAEL)	Excluded fr	om Accounta	ability	RV (RV %)							RV (RV %)							( %)
Homeless	cv											0.00		cv	cv	cv	cv	cv		CV
Children in Foster Care	cv	N<10	N<10	N<10	N<10	N<10						0.00		cv	cv	cv	CV	cv		cv
Children with Parent that is Military Connected	cv											50.00		cv	cv	cv	cv	cv		cv



				2017-201	8					2018-201	9						2019-202	0		
	% Tested 2019-2020	In Need of Support	Close	Ready	Exceeding	Ready or Exceeding	In Need of Support	Close	Ready	Exceeding	Ready or Exceeding	District Avg Ready or Exceeding	State Avg Ready or Exceeding	In Need of Support	Close	Ready	Exceeding	Ready or Exceeding	District Avg Ready or Exceeding	State Avg Ready or Exceeding
Gifted and Talented	cv	N<10	N<10	N<10	N<10	N<10	N<10	N<10	N<10	N<10	N<10	94.29	87.58	cv	cv	cv	cv	cv		cv
Female Students	cv	55.17	RV	RV	10.34	31.03	50.00	RV	RV	15.00	30.00	33.08	38.62	cv	cv	cv	cv	cv		CV
Male Students	cv	42.86	RV	RV	28.57	37.14	RV	RV	7.14	17.86	25.00	35.21	39.57	cv	CV	cv	cv	cv		cv
Migrant	CV						N<10	N<10	N<10	N<10	N<10	0.00	22.85	cv	cv	CV	CV	CV		CV



Van Buren School District - 1705000

James R. Tate Elem. School - 1705029

MODULE: Ac	hievement											<u> </u>								
				2017-201						2018-201							2019-202	0		
	% Tested 2019-2020	In Need of Support	Close	Ready	Exceeding	Ready or Exceeding	In Need of Support	Close	Ready	Exceeding	Ready or Exceeding	District Avg Ready or Exceeding	State Avg Ready or Exceeding	In Need of Support	Close	Ready	Exceeding	Ready or Exceeding	District Avg Ready or Exceeding	State Avg Ready or Exceeding
4th Grade En																				
All Students Percentage of Students	CV	46.03	23.81	RV	RV	30.16	42.19	18.75	23.44	15.63	39.06	42.77	44.98	cv	cv	CV	cv	cv		cv
All Students Nur Students	mber of	29	15	RV	RV	19	27	12	15	10	25			cv	cv	cv	cv	cv		
African American	CV	N<10	N<10	N<10	N<10	N<10	N<10	N<10	N<10	N<10	N<10	50.00	27.02	CV	cv	CV	cv	cv		CV
Hispanic	cv	N<10	N<10	N<10	N<10	N<10	RV	RV	18.18	27.27	45.45	33.70	36.26	cv	CV	CV	CV	cv		CV
Caucasian	CV	38.10	28.57	RV	RV	33.33	40.43	RV	23.40	RV	38.30	44.25	52.79	CV	CV	CV	CV	CV		CV
Economically Disadvantaged	CV	50.00	28.00	RV	RV	22.00	54.55	RV	RV	11.36	29.55	34.74	35.92	cv	CV	CV	CV	CV		CV
Non- Economically Disadvantaged	CV	RV	RV	30.77	30.77	61.54	RV	RV	35.00	25.00	60.00	56.82	64.30	cv	CV	CV	cv	CV		CV
Students with Disabilities	cv	N<10	N<10	N<10	N<10	N<10	N<10	N<10	N<10	N<10	N<10	10.14	13.41	CV	cv	CV	CV	CV		CV
Students without Disabilities	cv	45.00	23.33	RV	RV	31.67	35.09	21.05	26.32	17.54	43.86	48.19	50.44	cv	cv	cv	CV	cv		cv
Students with the assessment: Nu	•		e disabilities	who take ar	alternate	RV (RV %)							RV (RV %)							CV (CV %)
Current English Learners (EL)	cv	RV	RV	20.00	<5%	20.00	N<10	N<10	N<10	N<10	N<10	32.89	33.78	cv	cv	CV	cv	cv		cv
Non-English Learners (includes Former EL Monitored 1-4 years)	cv	45.28	22.64	RV	RV	32.08	41.82	RV	23.64	RV	38.18	44.61	46.57	CV	cv	CV	cv	CV		cv
Former English Learner (Monitored 1-4 years)	cv											76.92		cv	cv	CV	cv	CV		cv
Recently Arrived Indicators: Num	-		Excluded fr	om Accounta	ability	RV (RV %)							RV (RV %)							( %)
Homeless	cv						N<10	N<10	N<10	N<10	N<10	8.33	30.47	CV	CV	CV	CV	CV		CV
Children in Foster Care	cv											0.00		CV	cv	CV	cv	cv		CV
Children with Parent that is Military Connected	CV											80.00		cv	cv	cv	cv	cv		cv



				2017-201	18					2018-201	9						2019-202	0		
	% Tested 2019-2020	In Need of Support	Close	Ready	Exceeding	Ready or Exceeding	In Need of Support	Close	Ready	Exceeding	Ready or Exceeding	District Avg Ready or Exceeding	State Avg Ready or Exceeding	In Need of Support	Close	Ready	Exceeding	Ready or Exceeding	District Avg Ready or Exceeding	State Avg Ready or Exceeding
Gifted and Talented	cv	N<10	N<10	N<10	N<10	N<10	N<10	N<10	N<10	N<10	N<10	87.50	91.19	cv	cv	cv	cv	cv		cv
Female Students	cv	42.42	RV	RV	21.21	42.42	46.67	RV	RV	20.00	33.33	45.26	50.06	cv	cv	cv	cv	cv		cv
Male Students	cv	50.00	33.33	RV	RV	16.67	38.24	RV	32.35	RV	44.12	40.48	40.24	cv	cv	cv	cv	cv		cv
Migrant	cv											18.18		cv	cv	CV	CV	CV		cv



Van Buren School District - 1705000

James R. Tate Elem. School - 1705029

MODULE: Ac	hievement																			
				2017-201						2018-201							2019-202	0		
	% Tested 2019-2020	In Need of Support	Close	Ready	Exceeding	Ready or Exceeding	In Need of Support	Close	Ready	Exceeding	Ready or Exceeding	District Avg Ready or Exceeding	State Avg Ready or Exceeding	In Need of Support	Close	Ready	Exceeding	Ready or Exceeding	District Avg Ready or Exceeding	State Avg Ready or Exceeding
4th Grade Ma																				
All Students Percentage of Students	CV	RV	47.62	36.51	RV	42.86	RV	39.06	37.50	RV	46.88	53.51	53.37	cv	cv	cv	cv	cv		cv
All Students Nur Students	mber of	RV	30	23	RV	27	RV	25	24	RV	30			cv	cv	cv	cv	cv		
African American	CV	N<10	N<10	N<10	N<10	N<10	N<10	N<10	N<10	N<10	N<10	40.00	30.31	cv	cv	cv	cv	cv		CV
Hispanic	CV	N<10	N<10	N<10	N<10	N<10	RV	RV	45.45	9.09	54.55	51.09	50.45	cv	CV	CV	cv	CV		CV
Caucasian	cv	RV	45.24	40.48	RV	47.62	RV	40.43	38.30	RV	48.94	54.87	61.45	cv	CV	CV	CV	CV		CV
Economically Disadvantaged	CV	RV	50.00	38.00	RV	40.00	RV	47.73	27.27	RV	34.09	45.13	45.01	cv	cv	CV	CV	cv		CV
Non- Economically Disadvantaged	CV	RV	RV	30.77	23.08	53.85	RV	RV	60.00	15.00	75.00	68.18	71.21	cv	cv	cv	CV	cv		cv
Students with Disabilities	CV	N<10	N<10	N<10	N<10	N<10	N<10	N<10	N<10	N<10	N<10	18.84	20.00	cv	cv	CV	cv	CV		CV
Students without Disabilities	cv	RV	46.67	38.33	RV	45.00	RV	38.60	42.11	RV	52.63	59.28	59.15	cv	cv	cv	cv	cv		cv
Students with the assessment: Nu	-	-	e disabilities	who take ar	alternate	RV (RV %)							RV (RV %)							CV (CV %)
Current English Learners (EL)	cv	RV	RV	30.00	10.00	40.00	N<10	N<10	N<10	N<10	N<10	51.32	49.98	cv	cv	cv	cv	CV		cv
Non-English Learners (includes Former EL Monitored 1-4 years)	cv	RV	45.28	37.74	RV	43.40	RV	41.82	36.36	RV	45.45	53.92	53.85	cv	cv	CV	cv	CV		cv
Former English Learner (Monitored 1-4 years)	cv											84.62		cv	cv	cv	cv	cv		cv
Recently Arrived Indicators: Number	-		Excluded fr	om Accounta	ability	RV (RV %)							RV (RV %)							( %)
Homeless	CV						N<10	N<10	N<10	N<10	N<10	25.00	37.75	cv	CV	CV	cv	CV		CV
Children in Foster Care	CV											0.00		cv	cv	CV	cv	CV		CV
Children with Parent that is Military Connected	cv											100.00		cv	cv	cv	cv	cv		cv

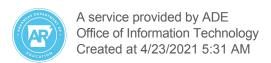


				2017-201	18					2018-201	9						2019-202	0		
	% Tested 2019-2020	In Need of Support	Close	Ready	Exceeding	Ready or Exceeding	In Need of Support	Close	Ready	Exceeding	Ready or Exceeding	District Avg Ready or Exceeding	State Avg Ready or Exceeding	In Need of Support	Close	Ready	Exceeding	Ready or Exceeding	District Avg Ready or Exceeding	State Avg Ready or Exceeding
Gifted and Talented	cv	N<10	N<10	N<10	N<10	N<10	N<10	N<10	N<10	N<10	N<10	96.88	92.26	cv	cv	cv	cv	cv		cv
Female Students	cv	RV	42.42	42.42	RV	51.52	RV	53.33	RV	<5%	33.33	55.60	53.08	cv	cv	cv	cv	cv		CV
Male Students	cv	RV	53.33	RV	<5%	33.33	RV	RV	44.12	14.71	58.82	51.59	53.64	cv	CV	cv	cv	cv		cv
Migrant	CV											54.55		cv	cv	CV	CV	CV		CV



James R. Tate Elem. School - 1705029

				2017-201	18					2018-201	9						2019-202	0 .		
	% Tested 2019-2020	In Need of Support	Close	Ready	Exceeding	Ready or Exceeding	In Need of Support	Close	Ready	Exceeding	Ready or Exceeding	District Avg Ready or Exceeding	State Avg Ready or Exceeding	In Need of Support	Close	Ready	Exceeding	Ready or Exceeding	District Avg Ready or Exceeding	State Avg Ready or Exceeding
4th Grade Sci	ence																			
All Students Percentage of Students	cv	42.86	36.51	RV	RV	20.63	35.94	28.13	17.19	18.75	35.94	39.67	41.97	cv	cv	CV	CV	CV		CV
All Students Num Students	nber of	27	23	RV	RV	13	23	18	11	12	23			cv	cv	CV	CV	CV		
African American	cv	N<10	N<10	N<10	N<10	N<10	N<10	N<10	N<10	N<10	N<10	30.00	21.29	cv	cv	CV	CV	CV		CV
Hispanic	cv	N<10	N<10	N<10	N<10	N<10	RV	RV	9.09	27.27	36.36	33.70	33.93	cv	cv	CV	CV	cv		cv
Caucasian	cv	33.33	42.86	RV	RV	23.81	31.91	29.79	RV	RV	38.30	42.18	50.74	cv	cv	CV	CV	CV		CV
Economically Disadvantaged	CV	46.00	38.00	RV	RV	16.00	43.18	27.27	RV	RV	29.55	31.82	33.20	cv	cv	cv	CV	CV		CV
Non- Economically Disadvantaged	cv	RV	RV	15.38	23.08	38.46	RV	RV	25.00	25.00	50.00	53.41	60.68	cv	cv	cv	cv	cv		cv
Students with Disabilities	CV	N<10	N<10	N<10	N<10	N<10	N<10	N<10	N<10	N<10	N<10	11.59	13.55	cv	cv	CV	CV	CV		CV
Students without Disabilities	cv	40.00	38.33	RV	RV	21.67	31.58	28.07	19.30	21.05	40.35	44.34	46.89	cv	cv	CV	CV	cv		cv
Students with the assessment: Nur	-	-	disabilities	who take ar	alternate	RV (RV %)							RV (RV %)							CV (CV %)
Current English Learners (EL)	CV	RV	RV	20.00	<5%	20.00	N<10	N<10	N<10	N<10	N<10	31.58	31.32	cv	cv	CV	cv	CV		CV
Non-English Learners (includes Former EL Monitored 1-4 years)	cv	39.62	39.62	RV	RV	20.75	34.55	27.27	20.00	18.18	38.18	41.18	43.48	cv	cv	cv	cv	cv		cv
Former English Learner (Monitored 1-4 years)	cv											84.62		cv	cv	cv	cv	cv		cv
Recently Arrived Indicators: Numb	-	rners (RAEL) I	Excluded fr	om Accounta	ability	RV (RV %)							RV (RV %)							( %)
Homeless	cv						N<10	N<10	N<10	N<10	N<10	8.33	29.28	cv	cv	cv	CV	cv		CV
Children in Foster Care	cv											0.00		cv	cv	CV	CV	cv		CV
Children with Parent that is Military Connected	cv											60.00		cv	cv	cv	cv	cv		cv





				2017-201	18					2018-201	9						2019-202	0		
	% Tested 2019-2020	In Need of Support	Close	Ready	Exceeding	Ready or Exceeding	In Need of Support	Close	Ready	Exceeding	Ready or Exceeding	District Avg Ready or Exceeding	State Avg Ready or Exceeding	In Need of Support	Close	Ready	Exceeding	Ready or Exceeding	District Avg Ready or Exceeding	State Avg Ready or Exceeding
Gifted and Talented	cv	N<10	N<10	N<10	N<10	N<10	N<10	N<10	N<10	N<10	N<10	100.00	88.18	cv	cv	cv	cv	cv		cv
Female Students	cv	36.36	42.42	RV	RV	21.21	40.00	33.33	RV	RV	26.67	39.66	41.26	cv	cv	cv	cv	cv		cv
Male Students	cv	50.00	RV	RV	<5%	20.00	32.35	RV	RV	23.53	44.12	39.68	42.63	cv	CV	cv	cv	cv		CV
Migrant	CV											27.27		cv	cv	CV	CV	CV		CV



Van Buren School District - 1705000 James R. Tate Elem. School - 1705029

MODULE: Ac	hievement																			
										2018-201							2019-202			
	% Tested 2019-2020	In Need of Support	Close	Ready	Exceeding	Ready or Exceeding	In Need of Support	Close	Ready	Exceeding	Ready or Exceeding	District Avg Ready or Exceeding	State Avg Ready or Exceeding	In Need of Support	Close	Ready	Exceeding	Ready or Exceeding	District Avg Ready or Exceeding	State Avg Ready or Exceeding
5th Grade En																				
All Students Percentage of Students	CV	38.89	25.00	20.83	15.28	36.11	45.76	23.73	RV	RV	30.51	43.91	44.42	cv	cv	CV	cv	cv		cv
All Students Nur Students	mber of	28	18	15	11	26	27	14	RV	RV	18			cv	cv	cv	CV	cv		
African American	CV	N<10	N<10	N<10	N<10	N<10	N<10	N<10	N<10	N<10	N<10	28.57	24.65	cv	cv	CV	CV	cv		CV
Hispanic	cv	RV	RV	13.33	13.33	26.67	RV	RV	20.00	<5%	20.00	38.46	38.79	cv	cv	cv	cv	CV		cv
Caucasian	cv	37.25	25.49	RV	RV	37.25	42.50	25.00	RV	RV	32.50	44.69	52.14	CV	cv	cv	CV	CV		cv
Economically Disadvantaged	cv	38.46	30.77	RV	RV	30.77	53.66	31.71	RV	RV	14.63	34.90	34.87	CV	cv	cv	CV	CV		CV
Non- Economically Disadvantaged	CV	RV	RV	35.00	15.00	50.00	RV	RV	22.22	44.44	66.67	60.49	64.36	CV	cv	CV	cv	CV		CV
Students with Disabilities	CV	RV	RV	9.09	<5%	9.09	N<10	N<10	N<10	N<10	N<10	3.33	11.12	cv	cv	CV	CV	CV		cv
Students without Disabilities	cv	31.15	27.87	22.95	18.03	40.98	44.83	24.14	RV	RV	31.03	50.00	49.74	cv	cv	cv	CV	cv		CV
Students with th assessment: Nu	•	•	disabilities	who take ar	n alternate	RV (RV %)							RV (RV %)							CV (CV %)
Current English Learners (EL)	cv	RV	RV	16.67	<5%	16.67	RV	RV	20.00	<5%	20.00	44.44	35.87	cv	cv	cv	cv	cv		CV
Non-English Learners (includes Former EL Monitored 1-4 years)	CV	35.00	25.00	21.67	18.33	40.00	46.94	RV	RV	22.45	32.65	43.83	45.53	CV	cv	CV	cv	CV		cv
Former English Learner (Monitored 1-4 years)	cv											92.31		cv	cv	cv	cv	cv		cv
Recently Arrived Indicators: Numl	-		Excluded fr	om Accounta	ability	RV (RV %)							RV (RV %)							( %)
Homeless	cv	N<10	N<10	N<10	N<10	N<10						40.00		cv	cv	cv	cv	cv		cv
Children in Foster Care	CV											0.00		cv	cv	CV	CV	cv		cv
Children with Parent that is Military Connected	cv													cv	cv	cv	cv	cv		cv

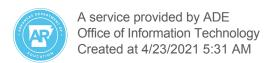


				2017-201	8					2018-201	9						2019-202	0		
	% Tested 2019-2020	In Need of Support	Close	Ready	Exceeding	Ready or Exceeding	In Need of Support	Close	Ready	Exceeding	Ready or Exceeding	District Avg Ready or Exceeding	State Avg Ready or Exceeding	In Need of Support	Close	Ready	Exceeding	Ready or Exceeding	District Avg Ready or Exceeding	State Avg Ready or Exceeding
Gifted and Talented	cv	N<10	N<10	N<10	N<10	N<10	N<10	N<10	N<10	N<10	N<10	91.43	89.86	cv	cv	cv	cv	cv		cv
Female Students	cv	30.95	RV	28.57	RV	42.86	38.24	RV	RV	26.47	41.18	52.17	50.99	cv	cv	cv	cv	cv		cv
Male Students	cv	50.00	RV	RV	16.67	26.67	56.00	RV	RV	8.00	16.00	35.65	38.12	cv	CV	cv	cv	cv		cv
Migrant	cv	N<10	N<10	N<10	N<10	N<10	N<10	N<10	N<10	N<10	N<10	37.50	23.40	cv	cv	CV	CV	CV		CV



James R. Tate Elem. School - 1705029

				2017-201	18					2018-201	a .						2019-202	0 -		
				2017-201						2016-201							2019-202			
	% Tested 2019-2020	In Need of Support	Close	Ready	Exceeding	Ready or Exceeding	In Need of Support	Close	Ready	Exceeding	Ready or Exceeding	District Avg Ready or Exceeding	State Avg Ready or Exceeding	In Need of Support	Close	Ready	Exceeding	Ready or Exceeding	District Avg Ready or Exceeding	State Avg Ready or Exceeding
5th Grade Mat																				
All Students Percentage of Students	cv	RV	37.50	48.61	RV	59.72	RV	45.76	38.98	RV	45.76	55.00	48.82	cv	CV	cv	cv	cv		cv
All Students Num Students	nber of	RV	27	35	RV	43	RV	27	23	RV	27			cv	cv	cv	cv	CV		
African American	cv	N<10	N<10	N<10	N<10	N<10	N<10	N<10	N<10	N<10	N<10	35.71	25.89	cv	cv	cv	cv	cv		CV
Hispanic	cv	RV	RV	40.00	20.00	60.00	RV	RV	20.00	<5%	20.00	49.45	44.97	cv	cv	cv	CV	cv		CV
Caucasian	cv	RV	37.25	52.94	RV	60.78	RV	42.50	47.50	RV	55.00	56.59	57.29	cv	CV	cv	cv	cv		CV
Economically Disadvantaged	cv	RV	40.38	46.15	RV	57.69	RV	51.22	34.15	RV	36.59	48.32	39.40	cv	cv	cv	CV	cv		CV
Non- Economically Disadvantaged	cv	RV	RV	55.00	10.00	65.00	RV	RV	50.00	16.67	66.67	67.28	68.49	cv	cv	cv	cv	cv		cv
Students with Disabilities	cv	RV	RV	<5%	<5%	<5%	N<10	N<10	N<10	N<10	N<10	5.00	12.66	cv	cv	cv	cv	CV		CV
Students without Disabilities	cv	RV	27.87	57.38	RV	70.49	RV	44.83	39.66	RV	46.55	62.50	54.60	cv	cv	cv	cv	cv		CV
Students with the assessment: Nur	-	-	disabilities	who take ar	n alternate	RV (RV %)							RV (RV %)							CV (CV %)
Current English Learners (EL)	cv	RV	RV	41.67	16.67	58.33	RV	RV	10.00	10.00	20.00	53.97	42.92	cv	cv	cv	cv	cv		CV
Non-English Learners (includes Former EL Monitored 1-4 years)	cv	RV	36.67	50.00	RV	60.00	RV	40.82	44.90	RV	51.02	55.16	49.58	cv	cv	cv	cv	CV		CV
Former English Learner (Monitored 1-4 years)	cv											84.62		cv	cv	CV	cv	cv		cv
Recently Arrived Indicators: Numb	-	rners (RAEL)	Excluded fr	om Accounta	ability	RV (RV %)							RV (RV %)							( %)
Homeless	cv	N<10	N<10	N<10	N<10	N<10						60.00		cv	cv	cv	cv	cv		CV
Children in Foster Care	cv											0.00		cv	cv	cv	cv	cv		cv
Children with Parent that is Military Connected	cv													cv	cv	cv	cv	cv		cv



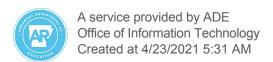


				2017-201	8					2018-201	9						2019-2020	0		
	% Tested 2019-2020	In Need of Support	Close	Ready	Exceeding	Ready or Exceeding	In Need of Support	Close	Ready	Exceeding	Ready or Exceeding	District Avg Ready or Exceeding	State Avg Ready or Exceeding	In Need of Support	Close	Ready	Exceeding	Ready or Exceeding	District Avg Ready or Exceeding	State Avg Ready or Exceeding
Gifted and Talented	cv	N<10	N<10	N<10	N<10	N<10	N<10	N<10	N<10	N<10	N<10	100.00	89.56	cv	cv	cv	CV	CV		cv
Female Students	cv	RV	28.57	57.14	RV	66.67	RV	44.12	41.18	RV	47.06	53.04	49.75	cv	cv	cv	CV	cv		CV
Male Students	cv	RV	50.00	36.67	RV	50.00	RV	48.00	RV	8.00	44.00	56.96	47.92	cv	CV	cv	cv	CV		cv
Migrant	CV	N<10	N<10	N<10	N<10	N<10	N<10	N<10	N<10	N<10	N<10	37.50	35.82	cv	cv	CV	CV	CV		CV



James R. Tate Elem. School - 1705029

				2017-201	18					2018-201	a						2019-202	0 -		
				2017-201	10					2010-201							2019-202	•		
	% Tested 2019-2020	In Need of Support	Close	Ready	Exceeding	Ready or Exceeding	In Need of Support	Close	Ready	Exceeding	Ready or Exceeding	District Avg Ready or Exceeding	State Avg Ready or Exceeding	In Need of Support	Close	Ready	Exceeding	Ready or Exceeding	District Avg Ready or Exceeding	State Avg Ready or Exceeding
5th Grade Sci														1 .						
All Students Percentage of Students	CV	37.50	RV	31.94	RV	38.89	40.68	35.59	RV	RV	23.73	40.43	40.46	cv	CV	CV	cv	cv		cv
All Students Num Students	nber of	27	RV	23	RV	28	24	21	RV	RV	14			cv	cv	cv	CV	cv		
African American	CV	N<10	N<10	N<10	N<10	N<10	N<10	N<10	N<10	N<10	N<10	28.57	17.58	cv	cv	cv	cv	CV		CV
Hispanic	CV	RV	RV	26.67	6.67	33.33	RV	RV	20.00	<5%	20.00	32.97	33.35	CV	CV	cv	cv	CV		CV
Caucasian	cv	35.29	RV	37.25	RV	45.10	40.00	35.00	RV	RV	25.00	42.44	49.72	cv	CV	cv	cv	cv		CV
Economically Disadvantaged	CV	40.38	RV	34.62	RV	42.31	43.90	48.78	RV	RV	7.32	30.87	30.93	cv	cv	cv	CV	cv		CV
Non- Economically Disadvantaged	cv	RV	RV	25.00	5.00	30.00	RV	RV	33.33	27.78	61.11	58.02	60.36	cv	cv	cv	cv	cv		cv
Students with Disabilities	CV	RV	RV	9.09	<5%	9.09	N<10	N<10	N<10	N<10	N<10	5.00	12.09	cv	cv	cv	cv	CV		CV
Students without Disabilities	CV	34.43	RV	36.07	RV	44.26	41.38	34.48	RV	RV	24.14	45.75	44.99	cv	CV	CV	cv	cv		CV
Students with the assessment: Nur	-	-	disabilities	who take ar	n alternate	RV (RV %)							RV (RV %)							CV (CV %)
Current English Learners (EL)	CV	RV	RV	16.67	<5%	16.67	RV	RV	10.00	10.00	20.00	33.33	30.39	cv	cv	cv	cv	cv		CV
Non-English Learners (includes Former EL Monitored 1-4 years)	cv	33.33	RV	35.00	RV	43.33	44.90	30.61	RV	RV	24.49	41.56	41.77	cv	cv	cv	cv	cv		cv
Former English Learner (Monitored 1-4 years)	cv											84.62		cv	CV	cv	cv	cv		cv
Recently Arrived Indicators: Numb	-		Excluded fr	om Accounta	ability	RV (RV %)							RV (RV %)							( %)
Homeless	cv	N<10	N<10	N<10	N<10	N<10						40.00		cv	cv	cv	cv	cv		CV
Children in Foster Care	CV											0.00		CV	cv	CV	cv	cv		CV
Children with Parent that is Military Connected	cv													cv	cv	cv	cv	cv		cv





				2017-201	18					2018-201	9						2019-202	0		
	% Tested 2019-2020	In Need of Support	Close	Ready	Exceeding	Ready or Exceeding	In Need of Support	Close	Ready	Exceeding	Ready or Exceeding	District Avg Ready or Exceeding	State Avg Ready or Exceeding	In Need of Support	Close	Ready	Exceeding	Ready or Exceeding	District Avg Ready or Exceeding	State Avg Ready or Exceeding
Gifted and Talented	cv	N<10	N<10	N<10	N<10	N<10	N<10	N<10	N<10	N<10	N<10	91.43	86.11	cv	cv	cv	cv	cv		cv
Female Students	cv	42.86	RV	33.33	RV	35.71	41.18	29.41	RV	RV	29.41	38.26	39.93	cv	cv	cv	cv	cv		CV
Male Students	cv	RV	RV	30.00	13.33	43.33	40.00	44.00	RV	RV	16.00	42.61	40.96	cv	CV	cv	cv	cv		cv
Migrant	CV	N<10	N<10	N<10	N<10	N<10	N<10	N<10	N<10	N<10	N<10	25.00	22.26	CV	cv	CV	CV	CV		CV



James R. Tate Elem. School - 1705029

#### MODULE: Growth

															2019-2			
	English Language Arts (ELA)	Math	Average ELA + Math (Content)	Science	ELP*	Content** with ELP	English Language Arts (ELA)	Math	Average ELA + Math (Content)	Science	ELP*	Content** with ELP	English Language Arts (ELA)	Math	Average ELA + Math (Content)	Science	ELP*	Content** with ELP
Grade 1																		
All Students	N/A	N/A	N/A	N/A	N<10	N/A	N/A	N/A	N/A	N/A	N<10	N/A	N/A	N/A	N/A	N/A	cv	N/A
African-American	N/A	N/A	N/A	N/A		N/A	N/A	N/A	N/A	N/A		N/A	N/A	N/A	N/A	N/A	cv	N/A
Hispanic	N/A	N/A	N/A	N/A	N<10	N/A	N/A	N/A	N/A	N/A	N<10	N/A	N/A	N/A	N/A	N/A	cv	N/A
Caucasian	N/A	N/A	N/A	N/A		N/A	N/A	N/A	N/A	N/A		N/A	N/A	N/A	N/A	N/A	cv	N/A
Economically Disadvantaged	N/A	N/A	N/A	N/A	N<10	N/A	N/A	N/A	N/A	N/A	N<10	N/A	N/A	N/A	N/A	N/A	cv	N/A
Non-Economically Disadvantaged	N/A	N/A	N/A	N/A		N/A	N/A	N/A	N/A	N/A	N<10	N/A	N/A	N/A	N/A	N/A	cv	N/A
Students with Disabilities	N/A	N/A	N/A	N/A		N/A	N/A	N/A	N/A	N/A		N/A	N/A	N/A	N/A	N/A	cv	N/A
Students without Disabilities	N/A	N/A	N/A	N/A	N<10	N/A	N/A	N/A	N/A	N/A	N<10	N/A	N/A	N/A	N/A	N/A	cv	N/A
Current English Learners (EL)	N/A	N/A	N/A	N/A	N<10	N/A	N/A	N/A	N/A	N/A	N<10	N/A	N/A	N/A	N/A	N/A	cv	N/A
Non-English Learners (includes Former EL Monitored 1-4 years)	N/A	N/A	N/A	N/A		N/A	N/A	N/A	N/A	N/A		N/A	N/A	N/A	N/A	N/A	cv	N/A
Former English Learner (Monitored 1-4 years)	N/A	N/A	N/A	N/A		N/A	N/A	N/A	N/A	N/A		N/A	N/A	N/A	N/A	N/A	cv	N/A
Homeless	N/A	N/A	N/A	N/A		N/A	N/A	N/A	N/A	N/A		N/A	N/A	N/A	N/A	N/A	cv	N/A
Children in Foster Care	N/A	N/A	N/A	N/A		N/A	N/A	N/A	N/A	N/A		N/A	N/A	N/A	N/A	N/A	cv	N/A
Children with Parent that is Military Connected	N/A	N/A	N/A	N/A		N/A	N/A	N/A	N/A	N/A		N/A	N/A	N/A	N/A	N/A	cv	N/A
Gifted and Talented	N/A	N/A	N/A	N/A		N/A	N/A	N/A	N/A	N/A		N/A	N/A	N/A	N/A	N/A	cv	N/A
Female Students	N/A	N/A	N/A	N/A	N<10	N/A	N/A	N/A	N/A	N/A	N<10	N/A	N/A	N/A	N/A	N/A	cv	N/A
Male Students	N/A	N/A	N/A	N/A	N<10	N/A	N/A	N/A	N/A	N/A	N<10	N/A	N/A	N/A	N/A	N/A	cv	N/A
Migrant	N/A	N/A	N/A	N/A	N<10	N/A	N/A	N/A	N/A	N/A		N/A	N/A	N/A	N/A	N/A	cv	N/A

CV is shown instead of a value because the ACT Aspire assessment was not given in school year 2019-2020 due to the COVID-19 outbreak.

\*ELP is English Learner Progress toward English language proficiency from ELPA21. Content with ELP is the school growth score. ELP is proportionately weighted in school growth depending on the percentage of students with ELP growth. Schools without a tested grade get growth from their paired school.

															2019-2			
	English Language Arts (ELA)	Math	Average ELA + Math (Content)	Science	ELP*	Content** with ELP	English Language Arts (ELA)	Math	Average ELA + Math (Content)	Science	ELP*	Content** with ELP	English Language Arts (ELA)	Math	Average ELA + Math (Content)	Science	ELP*	Content** with ELP
Grade 2																		
All Students	N/A	N/A	N/A	N/A	N<10	N/A	N/A	N/A	N/A	N/A	N<10	N/A	N/A	N/A	N/A	N/A	cv	N/A
African-American	N/A	N/A	N/A	N/A		N/A	N/A	N/A	N/A	N/A		N/A	N/A	N/A	N/A	N/A	cv	N/A
Hispanic	N/A	N/A	N/A	N/A	N<10	N/A	N/A	N/A	N/A	N/A	N<10	N/A	N/A	N/A	N/A	N/A	cv	N/A
Caucasian	N/A	N/A	N/A	N/A		N/A	N/A	N/A	N/A	N/A		N/A	N/A	N/A	N/A	N/A	cv	N/A
Economically Disadvantaged	N/A	N/A	N/A	N/A	N<10	N/A	N/A	N/A	N/A	N/A	N<10	N/A	N/A	N/A	N/A	N/A	cv	N/A
Non-Economically Disadvantaged	N/A	N/A	N/A	N/A	N<10	N/A	N/A	N/A	N/A	N/A		N/A	N/A	N/A	N/A	N/A	cv	N/A
Students with Disabilities	N/A	N/A	N/A	N/A	N<10	N/A	N/A	N/A	N/A	N/A		N/A	N/A	N/A	N/A	N/A	cv	N/A
Students without Disabilities	N/A	N/A	N/A	N/A	N<10	N/A	N/A	N/A	N/A	N/A	N<10	N/A	N/A	N/A	N/A	N/A	cv	N/A
Current English Learners (EL)	N/A	N/A	N/A	N/A	N<10	N/A	N/A	N/A	N/A	N/A	N<10	N/A	N/A	N/A	N/A	N/A	cv	N/A
Non-English Learners (includes Former EL Monitored 1-4 years)	N/A	N/A	N/A	N/A		N/A	N/A	N/A	N/A	N/A		N/A	N/A	N/A	N/A	N/A	cv	N/A
Former English Learner (Monitored 1-4 years)	N/A	N/A	N/A	N/A		N/A	N/A	N/A	N/A	N/A		N/A	N/A	N/A	N/A	N/A	cv	N/A
Homeless	N/A	N/A	N/A	N/A		N/A	N/A	N/A	N/A	N/A		N/A	N/A	N/A	N/A	N/A	cv	N/A
Children in Foster Care	N/A	N/A	N/A	N/A		N/A	N/A	N/A	N/A	N/A		N/A	N/A	N/A	N/A	N/A	cv	N/A
Children with Parent that is Military Connected	N/A	N/A	N/A	N/A		N/A	N/A	N/A	N/A	N/A		N/A	N/A	N/A	N/A	N/A	cv	N/A
Gifted and Talented	N/A	N/A	N/A	N/A		N/A	N/A	N/A	N/A	N/A		N/A	N/A	N/A	N/A	N/A	cv	N/A
Female Students	N/A	N/A	N/A	N/A	N<10	N/A	N/A	N/A	N/A	N/A	N<10	N/A	N/A	N/A	N/A	N/A	cv	N/A
Male Students	N/A	N/A	N/A	N/A	N<10	N/A	N/A	N/A	N/A	N/A	N<10	N/A	N/A	N/A	N/A	N/A	cv	N/A
Migrant	N/A	N/A	N/A	N/A		N/A	N/A	N/A	N/A	N/A	N<10	N/A	N/A	N/A	N/A	N/A	cv	N/A

CV is shown instead of a value because the ACT Aspire assessment was not given in school year 2019-2020 due to the COVID-19 outbreak.



\*ELP is English Learner Progress toward English language proficiency from ELPA21. Content with ELP is the school growth score. ELP is proportionately weighted in school growth depending on the percentage of students with ELP growth. Schools without a tested grade get growth from their paired school.



James R. Tate Elem. School - 1705029

## **MODULE:** Growth

															2019-2			
	English Language Arts (ELA)	Math	Average ELA + Math (Content)	Science	ELP*	Content** with ELP	English Language Arts (ELA)	Math	Average ELA + Math (Content)	Science	ELP*	Content** with ELP	English Language Arts (ELA)	Math	Average ELA + Math (Content)	Science	ELP*	Content** with ELP
Grade 3																		
All Students	81.4041	81.2724	81.3382	N/A	N<10	81.2665	75.8072	78.6044	77.2058	N/A	N<10	77.7825	cv	cv	cv	N/A	cv	cv
African-American	N<10	N<10	N<10	N/A	N<10	N<10	N<10	N<10	N<10	N/A	N<10		cv	cv	cv	N/A	cv	cv
Hispanic	84.6209	80.3836	82.5022	N/A	N<10	82.5212	N<10	N<10	N<10	N/A	N<10	78.1685	cv	cv	cv	N/A	cv	cv
Caucasian	80.4772	80.5253	80.5012	N/A	N<10		76.3956	79.0413	77.7185	N/A	N<10		cv	cv	cv	N/A	cv	cv
Economically Disadvantaged	80.6585	79.2615	79.9600	N/A	N<10	80.0720	77.1304	78.0281	77.5793	N/A	N<10	78.2625	cv	cv	cv	N/A	cv	cv
Non-Economically Disadvantaged	83.2681	86.2995	84.7838	N/A	N<10		72.6733	79.9694	76.3214	N/A	N<10	76.6395	cv	cv	cv	N/A	cv	cv
Students with Disabilities	N<10	N<10	N<10	N/A	N<10	N<10	73.8298	76.5939	75.2118	N/A	N<10	75.7829	cv	cv	cv	N/A	cv	cv
Students without Disabilities	82.4761	82.9070	82.6916	N/A	N<10	82.5915	76.4663	79.2746	77.8705	N/A	N<10	78.4120	cv	cv	cv	N/A	cv	cv
Current English Learners (EL)	N<10	N<10	N<10	N/A	N<10	83.7861	N<10	N<10	N<10	N/A	N<10	79.2023	cv	cv	cv	N/A	cv	cv
Non-English Learners (includes Former EL Monitored 1-4 years)	80.1089	80.9581	80.5335	N/A	N<10		76.1462	78.6581	77.4022	N/A	N<10		cv	cv	cv	N/A	cv	cv
Former English Learner (Monitored 1-4 years)				N/A						N/A			cv	cv	cv	N/A	cv	cv
Homeless				N/A						N/A			cv	cv	cv	N/A	cv	cv
Children in Foster Care	N<10	N<10	N<10	N/A	N<10					N/A			cv	cv	cv	N/A	cv	cv
Children with Parent that is Military Connected				N/A						N/A			cv	cv	cv	N/A	cv	cv
Gifted and Talented	N<10	N<10	N<10	N/A	N<10		N<10	N<10	N<10	N/A	N<10	N<10	cv	cv	cv	N/A	cv	cv
Female Students	79.3885	78.6441	79.0163	N/A	N<10	79.5049	76.8909	78.7760	77.8335	N/A	N<10	78.2185	cv	cv	cv	N/A	cv	cv
Male Students	83.0166	83.3750	83.1958	N/A	N<10	82.7119	74.2233	78.3537	76.2885	N/A	N<10	77.2199	cv	cv	cv	N/A	cv	cv
Migrant				N/A			N<10	N<10	N<10	N/A	N<10		cv	cv	cv	N/A	cv	cv

CV is shown instead of a value because the ACT Aspire assessment was not given in school year 2019-2020 due to the COVID-19 outbreak.

\*ELP is English Learner Progress toward English language proficiency from ELPA21. Content with ELP is the school growth score. ELP is proportionately weighted in school growth depending on the percentage of students with ELP growth. Schools without a tested grade get growth from their paired school.

															2019-2			
	English Language Arts (ELA)	Math	Average ELA + Math (Content)	Science	ELP*	Content** with ELP	English Language Arts (ELA)	Math	Average ELA + Math (Content)	Science	ELP*	Content** with ELP	English Language Arts (ELA)	Math	Average ELA + Math (Content)	Science	ELP*	Content** with ELP
Grade 4																		
All Students	80.5997	81.4529	81.0263	76.7943	73.5696	79.9760	82.1388	82.7730	82.4559	79.9507	N<10	82.9901	cv	cv	cv	cv	cv	cv
African-American	N<10	N<10	N<10	N<10	N<10		N<10	N<10	N<10	N<10	N<10	N<10	cv	cv	cv	cv	cv	cv
Hispanic	N<10	N<10	N<10	N<10	N<10	77.4324	86.3643	84.7430	85.5537	80.1182	N<10	85.5780	cv	cv	cv	cv	cv	cv
Caucasian	80.0180	81.4959	80.7569	78.2871	N<10		81.3134	82.9969	82.1551	80.5010	N<10		cv	cv	cv	cv	cv	cv
Economically Disadvantaged	80.7655	81.4229	81.0942	76.8103	N<10	79.7758	81.0685	81.9267	81.4976	80.2997	N<10	82.3882	cv	cv	cv	cv	cv	cv
Non-Economically Disadvantaged	79.9876	81.5637	80.7756	76.7352	N<10	80.6645	84.5047	84.6436	84.5742	79.1793	N<10		cv	cv	cv	cv	cv	cv
Students with Disabilities	N<10	N<10	N<10	N<10	N<10		N<10	N<10	N<10	N<10	N<10	N<10	cv	cv	cv	cv	cv	cv
Students without Disabilities	80.5979	81.4493	81.0236	77.0425	73.5696	79.9274	83.2335	82.6122	82.9228	80.1337	N<10	83.5501	cv	cv	cv	cv	cv	cv
Current English Learners (EL)	84.7479	86.7403	85.7441	73.5209	73.5696	79.6569	N<10	N<10	N<10	N<10	N<10	86.2839	cv	cv	cv	cv	cv	cv
Non-English Learners (includes Former EL Monitored 1-4 years)	79.7863	80.4161	80.1012	77.4362	N<10		81.4800	82.5116	81.9958	80.1882	N<10		cv	cv	cv	cv	cv	cv
Former English Learner (Monitored 1-4 years)													cv	cv	cv	cv	cv	cv
Homeless							N<10	N<10	N<10	N<10	N<10		cv	cv	cv	cv	cv	cv
Children in Foster Care													cv	cv	cv	cv	cv	cv
Children with Parent that is Military Connected													cv	cv	cv	cv	cv	cv
Gifted and Talented	N<10	N<10	N<10	N<10	N<10		N<10	N<10	N<10	N<10	N<10		cv	cv	cv	cv	cv	cv
Female Students	81.5245	82.6891	82.1068	74.2779	N<10	80.6319	81.1730	80.3407	80.7568	78.8422	N<10	81.2876	cv	cv	cv	cv	cv	cv
Male Students	79.5098	79.9958	79.7528	79.7601	N<10	79.1767	83.0735	85.1268	84.1001	81.0235	N<10	84.6440	cv	cv	cv	cv	cv	cv
Migrant													cv	cv	cv	cv	cv	cv

CV is shown instead of a value because the ACT Aspire assessment was not given in school year 2019-2020 due to the COVID-19 outbreak.



\*ELP is English Learner Progress toward English language proficiency from ELPA21. Content with ELP is the school growth score. ELP is proportionately weighted in school growth depending on the percentage of students with ELP growth. Schools without a tested grade get growth from their paired school.



James R. Tate Elem. School - 1705029

## **MODULE:** Growth

															2019-2			
	English Language Arts (ELA)	Math	Average ELA + Math (Content)	Science	ELP*	Content** with ELP	English Language Arts (ELA)	Math	Average ELA + Math (Content)	Science	ELP*	Content** with ELP	English Language Arts (ELA)	Math	Average ELA + Math (Content)	Science	ELP*	Content** with ELP
Grade 5																		
All Students	80.6333	87.9254	84.2793	80.1776	79.9378	83.6440	77.3857	78.1215	77.7536	78.8832	79.3241	77.9880	cv	cv	cv	cv	cv	cv
African-American	N<10	N<10	N<10	N<10	N<10		N<10	N<10	N<10	N<10	N<10		cv	cv	cv	cv	cv	cv
Hispanic	84.4068	95.4287	89.9177	82.8548	79.4250	85.4785	77.8260	70.8640	74.3450	85.6342	N<10	75.3095	cv	cv	cv	cv	cv	cv
Caucasian	79.2551	85.6969	82.4760	79.7885	N<10		77.7554	80.7600	79.2577	78.8374	N<10		cv	cv	cv	cv	cv	cv
Economically Disadvantaged	80.7431	89.2164	84.9797	80.9146	80.1394	84.1730	75.2643	75.9534	75.6088	75.0710	N<10	75.8742	cv	cv	cv	cv	cv	cv
Non-Economically Disadvantaged	80.3588	84.6978	82.5283	78.3348	N<10	82.2012	81.9819	82.8191	82.4005	87.1430	N<10	82.9554	cv	cv	cv	cv	cv	cv
Students with Disabilities	79.5649	81.1119	80.3384	81.4014	N<10		N<10	N<10	N<10	N<10	N<10		cv	cv	cv	cv	cv	cv
Students without Disabilities	80.8324	89.1957	85.0141	79.9494	79.9378	84.1561	77.6355	78.0339	77.8347	78.5075	79.3241	78.0604	cv	cv	cv	cv	cv	cv
Current English Learners (EL)	83.4910	97.1894	90.3402	81.6361	79.9378	85.1390	79.7695	75.2340	77.5018	90.0574	79.3241	78.4129	cv	cv	cv	cv	cv	cv
Non-English Learners (includes Former EL Monitored 1-4 years)	80.0420	86.0087	83.0253	79.8758	N<10		76.8785	78.7358	77.8071	76.5057	N<10		cv	cv	cv	cv	cv	cv
Former English Learner (Monitored 1-4 years)													cv	cv	cv	cv	cv	cv
Homeless													cv	cv	cv	cv	cv	cv
Children in Foster Care													cv	cv	cv	cv	cv	cv
Children with Parent that is Military Connected													cv	cv	cv	cv	cv	cv
Gifted and Talented	N<10	N<10	N<10	N<10	N<10	N<10	N<10	N<10	N<10	N<10	N<10		cv	cv	cv	cv	cv	cv
Female Students	81.5338	87.3202	84.4270	77.3300	78.3560	83.2128	79.8296	77.9341	78.8819	78.7412	N<10	79.1814	cv	cv	cv	cv	cv	cv
Male Students	79.4325	88.7323	84.0824	83.9743	N<10	84.3177	74.0253	78.3791	76.2022	79.0784	N<10	76.3257	cv	cv	cv	cv	cv	cv
Migrant	N<10	N<10	N<10	N<10	N<10	N<10	N<10	N<10	N<10	N<10	N<10		cv	cv	cv	cv	cv	cv

CV is shown instead of a value because the ACT Aspire assessment was not given in school year 2019-2020 due to the COVID-19 outbreak.

\*ELP is English Learner Progress toward English language proficiency from ELPA21. Content with ELP is the school growth score. ELP is proportionately weighted in school growth depending on the percentage of students with ELP growth. Schools without a tested grade get growth from their paired school.

															2019-2			
	English Language Arts (ELA)	Math	Average ELA + Math (Content)	Science	ELP*	Content** with ELP	English Language Arts (ELA)	Math	Average ELA + Math (Content)	Science	ELP*	Content** with ELP	English Language Arts (ELA)	Math	Average ELA + Math (Content)	Science	ELP*	Content** with ELP
All Grades																		
All Students	80.8730	83.7297	82.3014	78.6022	80.7286	81.9946	78.4237	79.8503	79.1370	79.4351	82.6550	79.7838	cv	cv	cv	cv	cv	cv
African-American	85.0895	79.6619	82.3757	N<10	N<10	81.1575	79.3174	78.3301	78.8237	N<10	N<10	80.3569	cv	cv	cv	cv	cv	cv
Hispanic	84.1077	87.0077	85.5577	80.7974	81.2596	83.2893	79.0448	78.0716	78.5582	82.8762	81.6955	80.2555	cv	cv	cv	cv	cv	cv
Caucasian	79.8984	82.6812	81.2898	79.1045	N<10		78.4794	80.8986	79.6890	79.7393	N<10		cv	cv	cv	cv	cv	cv
Economically Disadvantaged	80.7240	83.4677	82.0958	78.9044	80.8257	81.8237	77.8655	78.6855	78.2755	77.7822	82.3336	79.1378	cv	cv	cv	cv	cv	cv
Non-Economically Disadvantaged	81.2910	84.4642	82.8776	77.7047	N<10	82.5220	79.6796	82.4713	81.0754	83.0536	N<10	81.4244	cv	cv	cv	cv	cv	cv
Students with Disabilities	77.2220	76.5626	76.8923	79.3859	N<10	76.9402	73.3555	79.0258	76.1907	N<10	N<10	76.5878	cv	cv	cv	cv	cv	cv
Students without Disabilities	81.2927	84.5535	82.9231	78.5084	80.8756	82.5024	79.1935	79.9756	79.5846	79.3058	82.7218	80.2056	cv	cv	cv	cv	cv	cv
Current English Learners (EL)	85.7280	90.0379	87.8829	77.9474	80.7286	83.5160	79.8921	79.0079	79.4500	84.8664	82.6550	81.4113	cv	cv	cv	cv	cv	cv
Non-English Learners (includes Former EL Monitored 1-4 years)	79.9849	82.5757	81.2803	78.7343	N<10		78.1790	79.9907	79.0848	78.4574	N<10		cv	cv	cv	cv	cv	cv
Former English Learner (Monitored 1-4 years)													cv	cv	cv	cv	cv	cv
Homeless							N<10	N<10	N<10	N<10	N<10		cv	cv	cv	cv	cv	cv
Children in Foster Care	N<10	N<10	N<10	N<10	N<10								cv	cv	cv	cv	cv	cv
Children with Parent that is Military Connected													cv	cv	cv	cv	cv	cv
Gifted and Talented	82.5547	87.5231	85.0389	N<10	N<10	84.9262	83.0026	84.8918	83.9472	N<10	N<10	83.2619	cv	cv	cv	cv	cv	cv
Female Students	80.9360	83.4018	82.1689	75.9503	79.8407	81.6636	79.1230	78.9657	79.0443	78.7893	83.5303	79.7858	cv	cv	cv	cv	cv	cv
Male Students	80.8046	84.0858	82.4452	81.9398	82.0371	82.3760	77.5517	80.9534	79.2526	80.1748	81.8215	79.7814	cv	cv	cv	cv	cv	cv
Migrant	N<10	N<10	N<10	N<10	N<10	N<10	N<10	N<10	N<10	N<10	N<10	N<10	cv	cv	cv	cv	cv	cv

CV is shown instead of a value because the ACT Aspire assessment was not given in school year 2019-2020 due to the COVID-19 outbreak.



\*ELP is English Learner Progress toward English language proficiency from ELPA21. Content with ELP is the school growth score. ELP is proportionately weighted in school growth depending on the percentage of students with ELP growth. Schools without a tested grade get growth from their paired school.



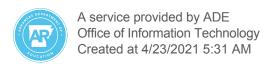
2019-2020 LEA# 1705029

Van Buren School District - 1705000

James R. Tate Elem. School - 1705029

## MODULE: English Language Proficiency of English Learners on English Language Proficiency Exam (ELPA21)

					2018-2019			2019-2020	
	Number ELs Tested	Number ELs Proficient	Percent ELs Proficient	Number ELs Tested	Number ELs Proficient	Percent ELs Proficient	Number ELs Tested	Number ELs Proficient	Percent ELs Proficient
Grade All	56	19	33.93 %	49	15	30.61 %	45	12	26.67 %
Grade K	N<10	N<10	N<10	N<10	N<10	N<10	N<10	N<10	N<10
Grade 01	N<10	N<10	N<10	N<10	N<10	N<10	N<10	N<10	N<10
Grade 02	10	4	40.00 %	N<10	N<10	N<10	N<10	N<10	N<10
Grade 03	N<10	N<10	N<10	N<10	N<10	N<10	N<10	N<10	N<10
Grade 04	10	4	40.00 %	N<10	N<10	N<10	N<10	N<10	N<10
Grade 05	12	3	25.00 %	10	2	20.00 %	N<10	N<10	N<10





Van Buren School District - 1705000

James R. Tate Elem. School - 1705029

MODULE:	SQSS																							
						2	018-2019											20	019-2020					
	Student Engagement	Science Achievement	Reading At Grade Level	Science Growth	ACT Composite >=19	Final GPA >=2.8	Community Service Learning	Computer Science Credits	On- Time Credits	ACT Readiness Benchmark	AP/IB/Concurrent Credit	Total	Student Engagement	Science Achievement	Reading At Grade Level	Science Growth	ACT Composite >=19	Final GPA >=2.8	Community Service Learning	Computer Science Credits	On- Time Credits	ACT Readiness Benchmark	AP/IB/Concurrent Credit	Total
Kindergarten										N. 40	Nudo	40.55	011									A1/A		01/
All Students  African-  American	48.55 N<10	N<10 N<10	N<10 N<10	N<10 N<10	N<10 N<10	N<10 N<10	N<10 N<10	N<10 N<10	N<10 N<10	N<10 N<10	N<10 N<10	48.55 N<10	cv	N/A N/A	N/A N/A	N/A N/A	N/A N/A	N/A N/A	N/A N/A	N/A N/A	N/A N/A	N/A N/A	N/A N/A	cv
Hispanic	N<10	N<10	N<10	N<10	N<10	N<10	N<10	N<10	N<10	N<10	N<10	N<10	cv	N/A	N/A	N/A	N/A	N/A	N/A	N/A	N/A	N/A	N/A	cv
Caucasian	51.79	N<10	N<10	N<10	N<10	N<10	N<10	N<10	N<10	N<10	N<10	51.79	cv	N/A	N/A	N/A	N/A	N/A	N/A	N/A	N/A	N/A	N/A	cv
Economically Disadvantaged	43.48	N<10	N<10	N<10	N<10	N<10	N<10	N<10	N<10	N<10	N<10	43.48	cv	N/A	N/A	N/A	N/A	N/A	N/A	N/A	N/A	N/A	N/A	cv
Non- Economically Disadvantaged	58.70	N<10	N<10	N<10	N<10	N<10	N<10	N<10	N<10	N<10	N<10	58.70	cv	N/A	N/A	N/A	N/A	N/A	N/A	N/A	N/A	N/A	N/A	cv
Students with Disabilities	N<10	N<10	N<10	N<10	N<10	N<10	N<10	N<10	N<10	N<10	N<10	N<10	cv	N/A	N/A	N/A	N/A	N/A	N/A	N/A	N/A	N/A	N/A	cv
Students without Disabilities	46.77	N<10	N<10	N<10	N<10	N<10	N<10	N<10	N<10	N<10	N<10	46.77	cv	N/A	N/A	N/A	N/A	N/A	N/A	N/A	N/A	N/A	N/A	cv
Current English Learners (EL)	N<10	N<10	N<10	N<10	N<10	N<10	N<10	N<10	N<10	N<10	N<10	N<10	cv	N/A	N/A	N/A	N/A	N/A	N/A	N/A	N/A	N/A	N/A	cv
Non-English Learners includes Former EL Monitored 1-4 rears)	49.19	N<10	N<10	N<10	N<10	N<10	N<10	N<10	N<10	N<10	N<10	49.19	CV	N/A	N/A	N/A	N/A	N/A	N/A	N/A	N/A	N/A	N/A	cv
Former English Learner Monitored 1-4 (ears)													cv	N/A	N/A	N/A	N/A	N/A	N/A	N/A	N/A	N/A	N/A	cv
Homeless													cv	N/A	N/A	N/A	N/A	N/A	N/A	N/A	N/A	N/A	N/A	cv
Children in Foster Care													cv	N/A	N/A	N/A	N/A	N/A	N/A	N/A	N/A	N/A	N/A	cv
Children with Parent that is Military Connected													cv	N/A	N/A	N/A	N/A	N/A	N/A	N/A	N/A	N/A	N/A	cv
Gifted and Talented													cv	N/A	N/A	N/A	N/A	N/A	N/A	N/A	N/A	N/A	N/A	cv
Female Students	43.33	N<10	N<10	N<10	N<10	N<10	N<10	N<10	N<10	N<10	N<10	43.33	cv	N/A	N/A	N/A	N/A	N/A	N/A	N/A	N/A	N/A	N/A	cv
Male Students	52.56	N<10	N<10	N<10	N<10	N<10	N<10	N<10	N<10	N<10	N<10	52.56	cv	N/A	N/A	N/A	N/A	N/A	N/A	N/A	N/A	N/A	N/A	cv
Migrant													cv	N/A	N/A	N/A	N/A	N/A	N/A	N/A	N/A	N/A	N/A	cv
						2	018-2019											20	019-2020					
	Student Engagement	Science Achievement	Reading At Grade Level	Science Growth	ACT Composite >=19	Final GPA >=2.8	Community Service Learning	Computer Science Credits	On- Time Credits	ACT Readiness Benchmark	AP/IB/Concurrent Credit	Total	Student Engagement	Science Achievement	Reading At Grade Level	Science Growth	ACT Composite >=19	Final GPA >=2.8	Community Service Learning	Computer Science Credits	On- Time Credits	ACT Readiness Benchmark	AP/IB/Concurrent Credit	Tota
Grade 1																								
All Students	59.70 N<10	N<10 N<10	N<10	N<10	N<10	N<10	N<10	N<10	N<10 N<10	N<10	N<10		CV	N/A	N/A	N/A	N/A	N/A	N/A	N/A	N/A	N/A N/A	N/A	CV
African- American			N<10	N<10	N<10	N<10	N<10	N<10		N<10	N<10	N<10	cv	N/A	N/A	N/A	N/A	N/A	N/A	N/A	N/A		N/A	cv
Hispanic Caucasian	N<10 57.55	N<10 N<10	N<10 N<10	N<10 N<10	N<10 N<10	N<10 N<10	N<10 N<10	N<10 N<10	N<10 N<10	N<10 N<10	N<10 N<10	N<10 57.55	cv	N/A N/A	N/A N/A	N/A N/A	N/A N/A	N/A N/A	N/A N/A	N/A N/A	N/A N/A	N/A N/A	N/A N/A	cv



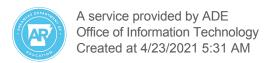
Economically Disadvantaged	57.78	N<10	57.78	cv	N/A	cv																		
Non- Economically Disadvantaged	63.64	N<10	63.64	cv	N/A	cv																		
Students with Disabilities	N<10	N<10	N<10	N<10	N<10	N<10	N<10	N<10	N<10	N<10	N<10	N<10	cv	N/A	cv									
Students without Disabilities	60.48	N<10	60.48	cv	N/A	cv																		
Current English Learners (EL)	N<10	N<10	N<10	N<10	N<10	N<10	N<10	N<10	N<10	N<10	N<10	N<10	cv	N/A	cv									
Non-English Learners (includes Former EL Monitored 1-4 years)	59.32	N<10	59.32	cv	N/A	cv																		
Former English Learner (Monitored 1-4 years)													cv	N/A	cv									
Homeless	N<10	N<10	N<10	N<10	N<10	N<10	N<10	N<10	N<10	N<10	N<10	N<10	CV	N/A	cv									
Children in Foster Care													CV	N/A	cv									
Children with Parent that is Military Connected													CV	N/A	CV									
Gifted and Talented													cv	N/A	cv									
Female Students	57.69	N<10	57.69	CV	N/A	cv																		
Male Students	62.50	N<10	62.50	cv	N/A	cv																		
Migrant	N<10	N<10	N<10	N<10	N<10	N<10	N<10	N<10	N<10	N<10	N<10	N<10	cv	N/A	cv									

James R. Tate Elem. School - 1705029



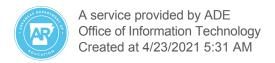
Van Buren School District - 1705000

MODULE: 9	SQSS																							
																			019-2020					
	Student Engagement	Science Achievement	Reading At Grade Level	Science Growth	ACT Composite >=19	Final GPA >=2.8	Community Service Learning	Computer Science Credits	On- Time Credits	ACT Readiness Benchmark	AP/IB/Concurrent Credit	Total	Student Engagement	Science Achievement	Reading At Grade Level	Science Growth	ACT Composite >=19	Final GPA >=2.8	Community Service Learning	Computer Science Credits	On- Time Credits	ACT Readiness Benchmark	AP/IB/Concurrent Credit	То
Grade 2																								
African-	61.29 N<10	N<10 N<10	N<10 N<10	N<10 N<10	N<10 N<10	N<10 N<10	N<10 N<10	N<10 N<10	N<10 N<10	N<10 N<10	N<10 N<10	61.29 N<10		N/A N/A	N/A N/A	N/A N/A	N/A N/A	N/A N/A	N/A N/A	N/A N/A	N/A N/A	N/A N/A	N/A N/A	cv
American Hispanic	73.08	N<10	N<10	N<10	N<10	N<10	N<10	N<10	N<10	N<10	N<10	73.08	CV	N/A	N/A	N/A	N/A	N/A	N/A	N/A	N/A	N/A	N/A	cv
Caucasian	59.09	N<10	N<10	N<10	N<10	N<10	N<10	N<10	N<10	N<10	N<10	59.09		N/A	N/A	N/A	N/A	N/A	N/A	N/A	N/A	N/A	N/A	cv
Economically Disadvantaged	58.75	N<10	N<10	N<10	N<10	N<10	N<10	N<10	N<10	N<10	N<10	58.75	cv	N/A	N/A	N/A	N/A	N/A	N/A	N/A	N/A	N/A	N/A	cv
Non- Economically Disadvantaged	65.91	N<10	N<10	N<10	N<10	N<10	N<10	N<10	N<10	N<10	N<10	65.91	cv	N/A	N/A	N/A	N/A	N/A	N/A	N/A	N/A	N/A	N/A	cv
Students with Disabilities	N<10	N<10	N<10	N<10	N<10	N<10	N<10	N<10	N<10	N<10	N<10	N<10	cv	N/A	N/A	N/A	N/A	N/A	N/A	N/A	N/A	N/A	N/A	cv
Students vithout Disabilities	60.91	N<10	N<10	N<10	N<10	N<10	N<10	N<10	N<10	N<10	N<10	60.91	cv	N/A	N/A	N/A	N/A	N/A	N/A	N/A	N/A	N/A	N/A	cv
Current English Learners (EL)	N<10	N<10	N<10	N<10	N<10	N<10	N<10	N<10	N<10	N<10	N<10	N<10	cv	N/A	N/A	N/A	N/A	N/A	N/A	N/A	N/A	N/A	N/A	cv
Non-English Learners includes Former EL Monitored 1-4 years)	58.33	N<10	N<10	N<10	N<10	N<10	N<10	N<10	N<10	N<10	N<10	58.33	cv	N/A	N/A	N/A	N/A	N/A	N/A	N/A	N/A	N/A	N/A	cv
Former English Learner Monitored 1-4 years)													CV	N/A	N/A	N/A	N/A	N/A	N/A	N/A	N/A	N/A	N/A	cv
Homeless	N<10	N<10	N<10	N<10	N<10	N<10	N<10	N<10	N<10	N<10	N<10	N<10	cv	N/A	N/A	N/A	N/A	N/A	N/A	N/A	N/A	N/A	N/A	cv
oster Care	N<10	N<10	N<10	N<10	N<10	N<10	N<10	N<10	N<10	N<10	N<10	N<10	cv	N/A	N/A	N/A	N/A	N/A	N/A	N/A	N/A	N/A	N/A	cv
Children with Parent that is Military Connected													cv	N/A	N/A	N/A	N/A	N/A	N/A	N/A	N/A	N/A	N/A	cv
Gifted and													cv	N/A	N/A	N/A	N/A	N/A	N/A	N/A	N/A	N/A	N/A	cv
Female Students	68.97	N<10	N<10	N<10	N<10	N<10	N<10	N<10	N<10	N<10	N<10	68.97	cv	N/A	N/A	N/A	N/A	N/A	N/A	N/A	N/A	N/A	N/A	cv
	54.55	N<10	N<10	N<10	N<10	N<10	N<10	N<10	N<10	N<10	N<10	54.55		N/A	N/A	N/A	N/A	N/A	N/A	N/A	N/A	N/A	N/A	cv
Migrant	N<10	N<10	N<10	N<10	N<10	N<10	N<10	N<10	N<10	N<10	N<10	N<10	cv	N/A	N/A	N/A	N/A	N/A	N/A	N/A	N/A	N/A	N/A	cv
						2	018-2019											20	019-2020					
	Student	Science Achievement	Reading At	Science Growth	ACT Composite	Final GPA >=2.8	Community Service Learning	Computer Science Credits	On- Time Credits	ACT Readiness Benchmark	AP/IB/Concurrent Credit	Total	Student Engagement	Science Achievement	Reading At Grade Level	Science Growth	ACT Composite >=19	Final GPA >=2.8	Community Service Learning	Computer Science Credits	On- Time Credits	ACT Readiness Benchmark	AP/IB/Concurrent Credit	Tot
	Engagement		Grade Level		>=19	2.0																		
Grade 3			Level																					
Grade 3	65.75	27.69	<b>Level</b> 29.23	N<10	N<10	N<10	N<10	N<10	N<10	N<10	N<10	41.87		cv	cv	N/A	N/A	N/A	N/A	N/A	N/A	N/A	N/A	cv
Grade 3 All Students African- American			Level	N<10 N<10 N<10				N<10 N<10 N<10	N<10 N<10 N<10	N<10 N<10 N<10	N<10 N<10 N<10		cv cv	cv cv		N/A N/A	N/A N/A	N/A N/A	N/A N/A	N/A N/A	N/A N/A	N/A N/A	N/A N/A	cv cv





Economically Disadvantaged	64.58	22.22	26.67	N<10	38.41	CV	cv	cv	N/A	cv														
Non- Economically Disadvantaged	68.00	40.00	35.00	N<10	49.23	cv	cv	cv	N/A	cv														
Students with Disabilities	58.82	6.25	6.25	N<10	24.49	cv	cv	cv	N/A	cv														
Students without Disabilities	67.86	34.69	36.73	N<10	47.40	cv	cv	cv	N/A	cv														
Current English Learners (EL)	N<10	N<10	N<10	N<10	N<10	N<10	N<10	N<10	N<10	N<10	N<10	N<10	cv	cv	cv	N/A	cv							
Non-English Learners (includes Former EL Monitored 1-4 years)	66.41	29.82	31.58	N<10	43.54	cv	cv	cv	N/A	cv														
Former English Learner (Monitored 1-4 years)													cv	cv	cv	N/A	cv							
Homeless													cv	cv	cv	N/A	cv							
Children in Foster Care	N<10	N<10	N<10	N<10	N<10	N<10	N<10	N<10	N<10	N<10	N<10	N<10	CV	cv	cv	N/A	cv							
Children with Parent that is Military Connected													cv	cv	cv	N/A	cv							
Gifted and Talented	N<10	N<10	N<10	N<10	N<10	N<10	N<10	N<10	N<10	N<10	N<10	N<10	CV	cv	cv	N/A	cv							
Female Students	60.98	30.77	33.33	N<10	42.02	CV	cv	cv	N/A	cv														
Male Students	71.88	23.08	23.08	N<10	41.67	cv	CV	cv	N/A	cv														
Migrant	N<10	N<10	N<10	N<10	N<10	N<10	N<10	N<10	N<10	N<10	N<10	N<10	cv	CV	cv	N/A	cv							





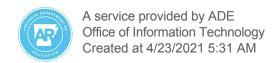
Van Buren School District - 1705000

James R. Tate Elem. School - 1705029

MODULE:	SQSS																							
																			019-2020					
	Student Engagement	Science Achievement	Reading At Grade Level	Science Growth	ACT Composite >=19	Final GPA >=2.8	Community Service Learning	Computer Science Credits	On- Time Credits	ACT Readiness Benchmark	AP/IB/Concurrent Credit	Total	Student Engagement	Science Achievement	Reading At Grade Level	Science Growth	ACT Composite >=19	Final GPA >=2.8	Community Service Learning	Computer Science Credits	On- Time Credits	ACT Readiness Benchmark	AP/IB/Concurrent Credit	То
Grade 4																								
All Students  African-  American	72.31 N<10	38.98 N<10	32.20 N<10	50.85 N<10	N<10 N<10	N<10 N<10	N<10 N<10	N<10 N<10	N<10 N<10	N<10 N<10	N<10 N<10	49.17 N<10		cv	cv	cv	N/A N/A	N/A N/A	N/A N/A	N/A N/A	N/A N/A	N/A N/A	N/A N/A	cv
Hispanic	60.00	40.00	40.00	55.00	N<10	N<10	N<10	N<10	N<10	N<10	N<10	48.75	CV	cv	CV	cv	N/A	N/A	N/A	N/A	N/A	N/A	N/A	cv
Caucasian	75.00	41.86	30.23	50.00	N<10	N<10	N<10	N<10	N<10	N<10	N<10	50.00		cv	cv	cv	N/A	N/A	N/A	N/A	N/A	N/A	N/A	C١
Economically Disadvantaged	67.05	30.95	26.19	51.19	N<10	N<10	N<10	N<10	N<10	N<10	N<10	44.12	CV	cv	cv	cv	N/A	N/A	N/A	N/A	N/A	N/A	N/A	C١
Non- Economically Disadvantaged	83.33	58.82	47.06	50.00	N<10	N<10	N<10	N<10	N<10	N<10	N<10	61.11	cv	cv	cv	cv	N/A	N/A	N/A	N/A	N/A	N/A	N/A	cv
Students with Disabilities	N<10	N<10	N<10	N<10	N<10	N<10	N<10	N<10	N<10	N<10	N<10	N<10	cv	cv	cv	cv	N/A	N/A	N/A	N/A	N/A	N/A	N/A	cv
Students without Disabilities	72.41	44.23	36.54	51.92	N<10	N<10	N<10	N<10	N<10	N<10	N<10	51.87	cv	cv	CV	cv	N/A	N/A	N/A	N/A	N/A	N/A	N/A	cv
Current English Learners (EL)	N<10	N<10	N<10	N<10	N<10	N<10	N<10	N<10	N<10	N<10	N<10	N<10	cv	cv	cv	cv	N/A	N/A	N/A	N/A	N/A	N/A	N/A	cv
lon-English earners ncludes ormer EL lonitored 1-4 ears)	75.44	41.18	29.41	50.98	N<10	N<10	N<10	N<10	N<10	N<10	N<10	50.00	cv	cv	cv	cv	N/A	N/A	N/A	N/A	N/A	N/A	N/A	cv
former English earner Monitored 1-4 ears)													cv	cv	cv	cv	N/A	N/A	N/A	N/A	N/A	N/A	N/A	C\
Homeless	N<10	N<10	N<10	N<10	N<10	N<10	N<10	N<10	N<10	N<10	N<10	N<10	cv	cv	cv	cv	N/A	N/A	N/A	N/A	N/A	N/A	N/A	C١
Children in Foster Care													cv	CV	cv	cv	N/A	N/A	N/A	N/A	N/A	N/A	N/A	C۱
Children with Parent that is Military Connected													cv	cv	cv	cv	N/A	N/A	N/A	N/A	N/A	N/A	N/A	CI
Gifted and Falented	N<10	N<10	N<10	N<10	N<10	N<10	N<10	N<10	N<10	N<10	N<10	N<10	CV	cv	cv	cv	N/A	N/A	N/A	N/A	N/A	N/A	N/A	C١
emale Students	66.13	27.59	27.59	51.72	N<10	N<10	N<10	N<10	N<10	N<10	N<10	43.64	CV	cv	cv	cv	N/A	N/A	N/A	N/A	N/A	N/A	N/A	C۱
Male Students	77.94	50.00	36.67	50.00	N<10	N<10	N<10	N<10	N<10	N<10	N<10	54.44		CV	cv	cv	N/A	N/A	N/A	N/A	N/A	N/A	N/A	C١
Migrant													cv	cv	cv	cv	N/A	N/A	N/A	N/A	N/A	N/A	N/A	cv
						2	018-2019											2	019-2020					
	Student Engagement	Science Achievement	Reading At Grade Level	Science Growth	ACT Composite >=19	Final GPA >=2.8	Community Service Learning	Computer Science Credits	On- Time Credits	ACT Readiness Benchmark	AP/IB/Concurrent Credit	Total	Student Engagement	Science Achievement	Reading At Grade Level	Science Growth	ACT Composite >=19	Final GPA >=2.8	Community Service Learning	Computer Science Credits	On- Time Credits	ACT Readiness Benchmark	AP/IB/Concurrent Credit	To
rade 5																								
Il Students	58.20	24.07	31.48	48.11	N<10	N<10		N<10	N<10	N<10	N<10	40.99		cv	cv	cv	N/A	N/A	N/A	N/A	N/A	N/A	N/A	C
African- American	N<10	N<10	N<10	N<10	N<10	N<10	N<10	N<10	N<10	N<10	N<10	N<10	CV	cv	cv	cv	N/A	N/A	N/A	N/A	N/A	N/A	N/A	C
ispanic	70.00	N<10	N<10	N<10	N<10	N<10	N<10	N<10	N<10	N<10	N<10	43.24		CV	CV	cv	N/A	N/A	N/A	N/A	N/A	N/A	N/A	C
asian	52.38	27.03	37.84	44 44	N<10	N<10	N<10	N<10	N<10	N<10	N<10		CV	L:V	CV	CV	N/A	N/A	N/A	N/A	N/A	N/A		



Economically Disadvantaged	55.68	7.69	17.95	39.47	N<10	30.94	cv	cv	cv	cv	N/A	cv												
Non- Economically Disadvantaged	64.71	66.67	66.67	70.00	N<10	66.94	cv	cv	cv	cv	N/A	cv												
Students with Disabilities	N<10	N<10	N<10	N<10	N<10	N<10	N<10	N<10	N<10	N<10	N<10	N<10	cv	cv	cv	cv	N/A	cv						
Students without Disabilities	57.63	24.53	32.08	47.12	N<10	40.78	cv	cv	cv	cv	N/A	cv												
Current English Learners (EL)	70.00	20.00	20.00	80.00	N<10	47.50	cv	cv	cv	cv	N/A	cv												
Non-English Learners (includes Former EL Monitored 1-4 years)	55.88	25.00	34.09	40.70	N<10	39.56	cv	cv	cv	cv	N/A	cv												
Former English Learner (Monitored 1-4 years)													cv	cv	cv	cv	N/A	cv						
Homeless													cv	cv	cv	cv	N/A	cv						
Children in Foster Care													CV	cv	cv	cv	N/A	cv						
Children with Parent that is Military Connected													cv	cv	cv	cv	N/A	cv						
Gifted and Talented	N<10	N<10	N<10	N<10	N<10	N<10	N<10	N<10	N<10	N<10	N<10	N<10	CV	cv	cv	cv	N/A	cv						
Female Students	52.94	30.00	36.67	44.83	N<10	41.46	CV	cv	cv	cv	N/A	cv												
Male Students	64.81	16.67	25.00	52.08	N<10	40.40	cv	cv	cv	cv	N/A	cv												
Migrant	N<10	N<10	N<10	N<10	N<10	N<10	N<10	N<10	N<10	N<10	N<10	N<10	cv	cv	cv	cv	N/A	cv						





James R. Tate Elem. School - 1705029

																		20	)19-2020					
	Student Engagement	Science Achievement	Reading At Grade Level	Science Growth	ACT Composite >=19	Final GPA >=2.8	Community Service Learning	Computer Science Credits	On- Time Credits	ACT Readiness Benchmark	AP/IB/Concurrent Credit	Total	Student Engagement	Science Achievement	Reading At Grade Level	Science Growth	ACT Composite >=19	Final GPA >=2.8	Community Service Learning	Computer Science Credits	On- Time Credits	ACT Readiness Benchmark	AP/IB/Concurrent Credit	Total
All Grades																								
All Students	60.96	30.34	30.90	49.55	N<10	N<10	N<10	N<10	N<10	N<10	N<10	46.99	cv	cv	cv	cv	N<10	N<10	N<10	N<10	N<10	N<10	N<10	cv
African- American	73.33	9.09	9.09	N<10	N<10	N<10	N<10	N<10	N<10	N<10	N<10	35.56	cv	cv	cv	cv	N<10	N<10	N<10	N<10	N<10	N<10	N<10	cv
Hispanic	65.79	22.22	22.22	65.79	N<10	N<10	N<10	N<10	N<10	N<10	N<10	47.69	cv	cv	cv	cv	N<10	N<10	N<10	N<10	N<10	N<10	N<10	cv
Caucasian	60.74	34.11	34.88	47.47	N<10	N<10	N<10	N<10	N<10	N<10	N<10	48.43	cv	cv	cv	cv	N<10	N<10	N<10	N<10	N<10	N<10	N<10	cv
Economically Disadvantaged	57.87	20.63	23.81	45.63	N<10	N<10	N<10	N<10	N<10	N<10	N<10	41.24	cv	cv	cv	cv	N<10	N<10	N<10	N<10	N<10	N<10	N<10	cv
Non- Economically Disadvantaged	67.31	53.85	48.08	59.38	N<10	N<10	N<10	N<10	N<10	N<10	N<10	59.96	cv	cv	cv	cv	N<10	N<10	N<10	N<10	N<10	N<10	N<10	cv
Students with Disabilities	62.22	4.17	4.17	N<10	N<10	N<10	N<10	N<10	N<10	N<10	N<10	33.66	cv	cv	cv	cv	N<10	N<10	N<10	N<10	N<10	N<10	N<10	cv
Students without Disabilities	60.80	34.42	35.06	49.52	N<10	N<10	N<10	N<10	N<10	N<10	N<10	48.76	cv	cv	CV	cv	N<10	N<10	N<10	N<10	N<10	N<10	N<10	cv
Current English Learners (EL)	62.00	19.23	26.92	66.67	N<10	N<10	N<10	N<10	N<10	N<10	N<10	45.83	cv	cv	cv	cv	N<10	N<10	N<10	N<10	N<10	N<10	N<10	cv
Non-English Learners (includes Former EL Monitored 1-4 years)	60.81	32.24	31.58	46.28	N<10	N<10	N<10	N<10	N<10	N<10	N<10	47.18	cv	cv	cv	CV	N<10	N<10	N<10	N<10	N<10	N<10	N<10	cv
Former English Learner (Monitored 1-4 years)													cv	cv	cv	cv								cv
Homeless	N<10	N<10	N<10	N<10	N<10	N<10	N<10	N<10	N<10	N<10	N<10	N<10	cv	cv	cv	cv	N<10	N<10	N<10	N<10	N<10	N<10	N<10	cv
Children in Foster Care	N<10	N<10	N<10	N<10	N<10	N<10	N<10	N<10	N<10	N<10	N<10	N<10	cv	cv	cv	cv								cv
Children with Parent that is Military Connected													cv	cv	cv	cv								cv
Gifted and Talented	85.00	100.00	90.00	N<10	N<10	N<10	N<10	N<10	N<10	N<10	N<10	86.49	cv	cv	cv	cv	N<10	N<10	N<10	N<10	N<10	N<10	N<10	cv
Female Students	58.33	29.59	32.65	48.28	N<10	N<10	N<10	N<10	N<10	N<10	N<10	45.41	cv	cv	cv	cv	N<10	N<10	N<10	N<10	N<10	N<10	N<10	cv
Male Students	63.73	31.25	28.75	50.93	N<10	N<10	N<10	N<10	N<10	N<10	N<10	48.77	cv	cv	cv	cv	N<10	N<10	N<10	N<10	N<10	N<10	N<10	cv
Migrant	N<10	N<10	N<10	N<10	N<10	N<10	N<10	N<10	N<10	N<10	N<10	N<10	cv	cv	cv	cv	N<10	N<10	N<10	N<10	N<10	N<10	N<10	cv

James R. Tate Elem. School - 1705029



Van Buren School District - 1705000

**MODULE: Graduation Rates** 

SEARCH • COMPARE • INFORM

		2017-2018			2018-2019			2019-2020	
	School	District	State	School	District	State	School	District	State
Four-Year Graduation Rate									
Four-Year Graduation Rate All Students		87.3 %	89.2 %		89.1 %	87.6 %		90.2 %	88.8 %
Four-Year Graduation Rate African-American		>95%	85.6 %		91.7 %	83.4 %		90.0 %	84.5
Four-Year Graduation Rate Asian		>95%	94.7 %		>95%	93.9 %		>95%	93.6
Four-Year Graduation Rate Caucasian		86.4 %	91.2 %		87.3 %	89.6 %		88.6 %	90.9
Four-Year Graduation Rate Hawaiian/Pacific Islander		N<10	72.6 %		N<10	76.1 %		N<10	70.5
Four-Year Graduation Rate Hispanic		85.1 %	85.8 %		>95%	84.7 %		90.9 %	86.8
Four-Year Graduation Rate Native American		N<10	84.0 %		N<10	78.6 %		N<10	88.7
Four-Year Graduation Rate Two or More Races		>95%	89.9 %		88.5 %	87.1 %		>95%	85.8
Four-Year Graduation Rate Economically Disadvantaged		85.0 %	86.8 %		86.2 %	84.8 %		86.7 %	86.3
Four-Year Graduation Rate Non-Economically Disadvantaged	N/A	N/A	N/A	N/A	N/A	N/A	N/A	N/A	N/A
Four-Year Graduation Rate Students with Disabilities		80.4 %	84.6 %		85.4 %	82.6 %		70.9 %	84.1
Four-Year Graduation Rate Students without Disabilities	N/A	N/A	N/A	N/A	N/A	N/A	N/A	N/A	N/A
Four-Year Graduation Rate Current English Learners (EL)		84.6 %	82.7 %		94.3 %	82.8 %		>95%	84.5
Four-Year Graduation Rate Non-English Learners (includes Former EL Monitored 1-4 years)	N/A	N/A	N/A	N/A	N/A	N/A	N/A	N/A	N/A
Four-Year Graduation Rate Homeless		N<10	81.3 %		N<10	75.6 %		N<10	77.6
Four-Year Graduation Rate Children in Foster Care		N<10	73.5 %		N<10	68.0 %		N<10	64.6
Four-Year Graduation Rate Children with Parent that is Military Connected		N<10	94.3 %		N<10	95.3 %		N<10	94.9
Four-Year Graduation Rate Gifted and Talented		N<10	97.8 %		N<10	97.3 %		N<10	97.9
Four-Year Graduation Rate Female Students		89.8 %	92.0 %		91.0 %	90.0 %		91.1 %	91.3
Four-Year Graduation Rate Male Students		84.8 %	86.6 %		87.3 %	85.2 %		89.1 %	86.4
Four-Year Graduation Rate Migrant		85.7 %	82.8 %		>95%	82.6 %		90.0 %	81.1
		2017-2018			2018-2019			2019-2020	
	School	District	State	School	District	State	School	District	Stat
Five-Year Graduation Rate									
Five-Year Graduation Rate All Students		92.1 %	90.7 %		88.5 %	90.2 %		89.8 %	89.0
Five-Year Graduation Rate African-American		>95%	87.7 %		>95%	86.8 %		91.7 %	85.1
Five-Year Graduation Rate Asian		>95%	94.8 %		>95%	96.3 %		>95%	95.5
Five-Year Graduation Rate Caucasian		91.9 %	92.1 %		87.1 %	91.8 %		87.7 %	90.8

Five-Year Graduation Rate Hawaiian/Pacific Islander		N<10	76.4 %		N<10	77.1 %		N<10	79.2 %
Five-Year Graduation Rate Hispanic		91.2 %	89.2 %		89.2 %	87.5 %		>95%	86.8 %
Five-Year Graduation Rate Native American		N<10	91.6 %		N<10	85.7 %		N<10	82.7 %
Five-Year Graduation Rate Two or More Races		86.7 %	88.1 %		>95%	90.5 %		92.3 %	88.2 %
Five-Year Graduation Rate Economically Disadvantaged		89.0 %	88.0 %		87.4 %	87.9 %		87.2 %	86.4 %
Five-Year Graduation Rate Non-Economically Disadvantaged	N/A	N/A	N/A	N/A	N/A	N/A	N/A	N/A	N/A
Five-Year Graduation Rate Students with Disabilities		89.8 %	87.7 %		83.9 %	86.7 %		90.0 %	85.2 %
Five-Year Graduation Rate Students without Disabilities	N/A	N/A	N/A	N/A	N/A	N/A	N/A	N/A	N/A
Five-Year Graduation Rate Current English Learners (EL)		>95%	86.3 %		92.1 %	85.3 %		94.3 %	85.2 %
Five-Year Graduation Rate Non-English Learners (includes Former EL Monitored 1-4 years)	N/A	N/A	N/A	N/A	N/A	N/A	N/A	N/A	N/A
Five-Year Graduation Rate Homeless		N<10	88.5 %		N<10	82.7 %		N<10	77.9 %
Five-Year Graduation Rate Children in Foster Care		N<10	87.5 %		N<10	77.3 %		N<10	68.5 %
Five-Year Graduation Rate Children with Parent that is Military Connected		N<10	100.0 %		N<10	94.7 %		N<10	96.2 %
Five-Year Graduation Rate Gifted and Talented		N<10	100.0 %		N<10	97.8 %		N<10	97.6 %
Five-Year Graduation Rate Female Students		92.0 %	92.7 %		90.0 %	92.7 %		92.4 %	91.2 %
Fire Very Order Con Both Male Obstants									
Five-Year Graduation Rate Male Students		92.3 %	88.8 %		86.9 %	87.8 %		87.4 %	86.9 %



Van Buren School District - 1705000

MODULE: College Readiness

SEARCH & COMPARE & INFORM

					2018-2019			2019-2020	
	School	District	State	School	District	State	School	District	State
American College Test (ACT)									
Participation in Grade 11 Statewide ACT Administration		416	31,425		424	31,568		359	28,61
District Provided Remediation for Students Taking ACT								Y	237
Number of Students Taking ACT in Grades 9-		562	40,561		560	39,377		451	34,97
Number of Graduates that have taken ACT in High School		388	29,421		390	29,631		396	29,97
ACT Reading Average		20.54	20.32		20.26	20.18		20.52	20.0
ACT English Average		19.28	19.44		19.79	19.28		19.45	18.9
ACT Math Average		19.39	19.12		19.66	18.91		19.34	18.5
ACT Science Average		19.86	19.95		20.13	19.74		20.16	19.5
ACT Composite Average		19.94	19.86		20.11	19.68		20.02	19.4
The School Performance website at the following link h (https://dese.ade.arkansas.gov/Offices/public-school-ad				://dese.ade.arkans	sas.gov/Offices/pub	lic-school-accoun	tability/school-perf	ormance/report-car	d
SAT® by College Board									
Number of Students Taking SAT College Admission Test		2	1,388		8	1,351		4	916
SAT Critical Reading Mean		610	589		545	591		615	592
SAT Math Mean		530	569		555	569		608	573
SAT Writing Mean									
Advanced Placement Courses (AP)									
Number of Students Taking Advanced Placement (AP) Courses		361	29,031		375	28,163		378	28,69
Number of AP Exams Taken		538	45,874		593	46,500		503	37,11
Number of AP Exams Scored 3, 4, or 5		199	15,869		255	16,863		245	16,88
nternational Baccalaureate Courses									
Number of Students Taking International Baccalaureate Courses			460			367			404
College Going Rates									
All Students		48.9 %	49.1 %		45.3 %	48.8 %		45.5 %	44.3
African-American		35.7 %	45.0 %		45.5 %	43.8 %		22.2 %	38.9
Hispanic		46.9 %	38.9 %		46.1 %	39.8 %		58.6 %	35.7
Caucasian		50.2 %	52.4 %		44.0 %	52.3 %		42.2 %	48.0
Economically Disadvantaged		36.4 %	41.3 %		37.7 %	41.2 %		36.9 %	36.9
Students with Disabilities		0.0 %	15.1 %		9.1 %	18.3 %		13.3 %	20.2
Current English Learners (EL)		37.5 %	24.0 %		31.0 %	25.9 %		18.8 %	22.6
Homeless		40.0 %	33.7 %		25.0 %	32.7 %		0.0 %	26.5
Children in Foster Care		0.0 %	40.9 %		100.0 %	40.5 %		0.0 %	29.8
Children with Parent that is Military Connected		0.0 %	58.9 %		0.0 %	54.1 %		0.0 %	51.9
Gifted and Talented		86.1 %	69.8 %		62.9 %	71.8 %		91.7 %	67.1

College Credit Accumulation Rates						
All Students	 64.8 %	54.1 %	 59.4 %	56.1 %	 63.0 %	53.9 %
African-American	 40.0 %	37.9 %	 20.0 %	39.4 %	 60.0 %	37.8 %
Hispanic	 61.1 %	49.7 %	 54.8 %	47.5 %	 55.6 %	48.1 %
Caucasian	 63.6 %	58.9 %	 61.4 %	61.4 %	 67.2 %	58.7 %
Economically Disadvantaged	 50.0 %	42.9 %	 53.4 %	44.9 %	 49.3 %	43.8 %
Students with Disabilities	 0.0 %	30.2 %	 40.0 %	23.5 %	 0.0 %	31.9 %
Current English Learners (EL)	 55.6 %	32.5 %	 55.6 %	38.1 %	 14.3 %	33.3 %
Homeless	 23.1 %	35.0 %	 28.6 %	35.5 %	 22.2 %	33.7 %
Children in Foster Care	 0.0 %	51.6 %	 0.0 %	42.0 %	 100.0 %	41.4 %
Children with Parent that is Military Connected	 100.0 %	60.8 %	 0.0 %	60.8 %	 0.0 %	53.5 %
Gifted and Talented	 72.7 %	76.5 %	 86.1 %	71.2 %	 65.7 %	73.2 %

<sup>\*</sup> The College Credit Accumulation Rate definition from the U.S. Department of Education gives high school graduates two years at an institution of higher education to complete at least one year's worth of college credit that is applicable to a degree. Students graduating in the last school year listed have not yet had two years to complete a year of college credit. Only a basic level of suppression had been applied to CGR adatasets.



Van Buren School District - 1705000

**MODULE: School Performance** 

					2018-2019			2019-2020	
	School	District	State	School	District	State	School	District	State
School Performance Rating	С	N/A	N/A	С	N/A	N/A	CV	N/A	N/A
Overall ESSA Index Score	68.39	N/A	N/A	65.54	N/A	N/A	cv	N/A	N/A
The following link https://dese.ade.ar (https://dese.ade.a card)	kansas.gov/Offi	ces/public-school	l-accountability/						
Count of Schools with Rating = A		3	152		3	169		CV	CV
Count of Schools with Rating = B		2	313		3	311		CV	CV
Count of Schools with Rating = C		6	380		5	358		cv	cv
Count of Schools with Rating = D		0	145		0	150		cv	cv
Count of Schools with Rating = F		0	44		0	38		CV	CV
CV is shown ins have a statewide 2019-2020 due	summative a	ssessment in s							
District Provide	es Textbooks	or Digital Re	sources for	all Pupils					
District Provides Textbooks or Digital Resources for all Pupils		Υ	100 %		Y	100 %		Υ	100 %
Annual Accred	itation Status	5							
Accredited	Υ	12	1,046	Υ	11	1,053	Υ	11	1,045
Accredited Cited	N	0	5	N	0	0	N	0	1
Accredited Probationary	N	0	1	N	0	1	N	0	0
Attendance Ra	te								
Attendance Rate All Students	93.52 %	93.36 %	93.92 %	94.03 %	95.1 %	94.11 %	92.97 %	94.65 %	94.03 %
Attendance Rate African American	94.02 %	93.68 %	93.83 %	94.12 %	94.7 %	93.87 %	93.47 %	94.23 %	93.57 %

Attendance Rate Hispanic	94.49 %	94.48 %	93.95 %	94.36 %	95.92 %	94.25 %	92.46 %	95.25 %	94.33 %
Attendance Rate Caucasian	93.15 %	92.96 %	93.53 %	94.11 %	94.68 %	93.68 %	93.11 %	94.38 %	93.76 %
Attendance Rate Economically Disadvantaged	93.19 %	92.75 %	93.65 %	93.55 %	94.85 %	93.83 %	92.35 %	94.09 %	93.73 %
Attendance Rate Non- Economically Disadvantaged	94.47 %	93.49 %	93.63 %	95.26 %	95.68 %	93.67 %	94.67 %	95.66 %	93.72 %
Attendance Rate Students with Disabilities	91.93 %	94.14 %	93.8 %	94.68 %	94.96 %	93.91 %	92.99 %	94.46 %	93.8 %
Attendance Rate Students without Disabilities	93.89 %	93.29 %	93.93 %	93.89 %	95.17 %	94.16 %	92.97 %	94.73 %	94.06 %
Attendance Rate English Learners (EL)	94.53 %	94.69 %	94.79 %	94.2 %	96.12 %	94.72 %	93.52 %	95.5 %	94.42 %
Attendance Rate Non-EL (includes Former EL Monitored 1-4 years)	94.53 %	94.71 %	94.96 %	94.2 %	96.29 %	95.05 %	93.52 %	95.76 %	94.84 %
Attendance Rate Former EL (Monitored 1-4 years)		95.15 %	95.64 %		96.98 %	95.75 %	%	96.54 %	95.78 %
Attendance Rate Homeless	N<10	83.36 %	90.32 %		88.16 %	90.33 %	87.99 %	83.44 %	89.74 %
Attendance Rate Children in Foster Care	N<10	95.9 %	92.95 %	N<10	94.96 %	92.7 %	98.29 %	94.39 %	92.7 %
Attendance Rate Children with Parent on Active Military Duty	N<10	94.76 %	94.51 %		95.47 %	94.92 %	%	96.39 %	95.18 %
Attendance Rate Gifted and Talented	93.98 %	94.81 %	95.79 %	96.42 %	95.95 %	95.95 %	96.88 %	96.64 %	95.94 %
Attendance Rate Female Students	93.66 %	92.84 %	93.83 %	93.7 %	95.1 %	94.06 %	93.11 %	94.79 %	93.99 %
Attendance Rate Male Students	93.38 %	93.76 %	93.96 %	94.31 %	95.06 %	94.15 %	92.88 %	94.47 %	94.05 %
Attendance Rate Migrant	N<10	93.87 %	92.07 %	N<10	95.33 %	91.92 %	95.21 %	94.49 %	91.49 %



Dropout Rate		2.20 %	2.36 %		2.10 %	2.00 %		1.18 %	1.31 %
College Remed	iation Rate								
College Remediation Rate		64.4 %	62.8 %		57.7 %	64.9 %		59.1 %	67.1 %
Enrollment									
October 1 Enrollment	395	5,798	479,258	374	5,732	478,318	384	5,637	479,432



Van Buren School District - 1705000

**MODULE: School Environment** 

MY SCHOOL INFO
SEARCH • COMPARE • INFORM

					2018-2019			2019-2020	
	School	District	State	School	District	State	School	District	State
Discipline Policies Distributed to Parents	Y	100 %	100 %	Y	100 %	100 %	Υ	100 %	100 %
Discipline Training Provided to Staff	Y	100 %	100 %	Υ	100 %	100 %	Υ	100 %	100 %
Parental nvolvement Plan Adopted	Υ	100 %	100 %	Y	100 %	100 %	Υ	100 %	100 %
District Alternative Learning Environment Compliance		Y	100 %		Y	100 %		Y	100 %
Expulsions	3	6	979	3	15	926		1	617
Veapons ncidents		13	840		20	787		7	660
Staff Assaults			852		2	744		1	687
Student Assaults		1	3,339		8	2,761		21	3,11
Referrals to Law Enforcement			66		0	95		0	55
School- elated Arrests			10		0	30		0	9

	Chronic Absences	In-School Suspensions	Out-of- School Suspensions	Expulsions	Incidents of Violence	Referrals to Law Enforcement	School- Related Arrests
All Students	74	RV	RV	RV	RV	RV	RV
African-American	RV	RV	RV	RV		RV	RV
Hispanic	RV	RV	RV	RV		RV	RV
Caucasian	61	RV	RV	RV		RV	RV
Economically Disadvantaged							
Students with Disabilities	12	RV	RV	RV		RV	RV
English Learner	RV	RV	RV	RV		RV	RV
Male	36	RV	RV	RV		RV	RV
Female	38	RV	RV	RV		RV	RV



Civil Rights Data Co	ollection (CRDC) 2	016-2017				
	Pre-K Enrollment	Percentage in Pre-K	AP Enrollment	IB Enrollment	Concurrent Enrollment	Percentage in AP/IB/Concurrent
All Students	RV	0.00 %	RV	RV	RV	0.00 %
African-American	RV	0.00 %	RV	RV	RV	0.00 %
Hispanic	RV	0.00 %	RV	RV	RV	0.00 %
Caucasian	RV	0.00 %	RV	RV	RV	0.00 %
Economically Disadvantaged						
Students with Disabilities	RV	0.00 %	RV	RV	RV	0.00 %
English Learner	RV	0.00 %	RV	RV	RV	0.00 %
Male	RV	0.00 %	RV	RV	RV	0.00 %
Female	RV	0.00 %	RV	RV	RV	0.00 %

Link for Civil Rights Data Collection: https://ocrdata.ed.gov/ (https://ocrdata.ed.gov/)

The CRDC is required by the Office for Civil Rights. CRDC collects data on key education and civil rights issues in the nation's public schools. It collects a variety of information on enrollment, programs, and services, most of which is disaggregated into the subgroups of race/ethnicity, sex, limited English proficiency, and disability. The latest CRDS data is from year 2016-2017.



Van Buren School District - 1705000

MODULE: Retention

		2017-2018			2018-2019			2019-2020	
	School	District	State	School	District	State	School	District	State
Number of Students Retained at Grade 1	0	2	1,085	0	1	948	0	0	597
Percent of Students Retained at Grade 1	0.00 %	0.46 %	2.95 %	0.00 %	0.25 %	2.58 %	0.00 %	0.00 %	1.63 %
Number of Students Retained at Grade 2	0	1	369	0	0	338	0	0	239
Percent of Students Retained at Grade 2	0.00 %	0.21 %	1.00 %	0.00 %	0.00 %	0.94 %	0.00 %	0.00 %	0.66 %
Number of Students Retained at Grade 3	0	0	158	0	0	133	0	0	88
Percent of Students Retained at Grade 3	0.00 %	0.00 %	0.42 %	0.00 %	0.00 %	0.36 %	0.00 %	0.00 %	0.24 %
Number of Students Retained at Grade 4	0	0	86	0	0	59	0	0	35
Percent of Students Retained at Grade 4	0.00 %	0.00 %	0.22 %	0.00 %	0.00 %	0.16 %	0.00 %	0.00 %	0.10 %

Number of Students Retained at Grade 5	0	0	74	0	0	53	0	0	34
Percent of Students Retained at Grade 5	0.00 %	0.00 %	0.19 %	0.00 %	0.00 %	0.14 %	0.00 %	0.00 %	0.09 %
Number of Students Retained at Grade 6	0	1	139	0	1	129	0	0	59
Percent of Students Retained at Grade	0.00 %	0.23 %	0.38 %	0.00 %	0.22 %	0.33 %	0.00 %	0.00 %	0.15 %
Number of Students Retained at Grade	0	0	209	0	0	208	0	0	87
Percent of Students Retained at Grade	0.00 %	0.00 %	0.57 %	0.00 %	0.00 %	0.57 %	0.00 %	0.00 %	0.22 %
Number of Students Retained at Grade	0	0	222	0	0	169	0	0	110
Percent of Students Retained at Grade	0.00 %	0.00 %	0.61 %	0.00 %	0.00 %	0.46 %	0.00 %	0.00 %	0.30 %



**MODULE: Teacher Quality** 

James R. Tate Elem. School - 1705029

					2018-2019		2019-2020		
	School	District	State	School	District	State	School	District	State
Percentage of Teachers Certified (Licensed)	100.0 %	92.0 %	96.8 %	100.0 %	92.1 %	95.9 %	96.8 %	91.5 %	93.1 %
Percentage of Teachers having Bachelor's Degree as Highest Degree Awarded	88.0 %	74.0 %	53.0 %	89.0 %	74.0 %	52.0 %	81.0 %	73.0 %	51.0 %
Percentage of Teachers having Master's Degree as Highest Degree Awarded	12.0 %	25.0 %	42.0 %	11.0 %	25.0 %	43.0 %	19.0 %	26.0 %	44.0 %
Percentage of Teachers with Advanced Degree	0.0 %	1.0 %	1.0 %	0.0 %	1.0 %	1.0 %	0.0 %	1.0 %	1.0 %
	School	District	State	School	District	State	School	District	State
III Economic Levels (All Quartiles All School	s)								
lumber of Teachers (Certified Teachers)	26	511	41,834	28	488	42,200	31	400	43,029
Number of Teachers Required to Receive a Summative Evaluation this year under Teacher Excellence and Support System	10	134	8,035			6,952	11	134	5,362
Number of Teachers Effective or Above under Teacher Excellence and Support System	10	134	7,845			6,731	11	134	5,156
lumber Certified by National Board for Professional Teaching Standards	3	31	2,287	4	44	2,377	4	37	2,179
lumber of Teachers Teaching with Provisional icense							0	3	532
Percentage of Teachers Teaching with Provisional License							0.0 %	0.8 %	1.2 %
lumber of Teachers Teaching with Emergency eaching Permit							0	0	740
Percentage of Teachers Teaching with Emergency Teaching Permit							0.0 %	0.0 %	1.7 %
lumber of Teachers Teaching with Emergency or Provisional Credentials							0	3	1,272
Percentage of Teachers Teaching with Emergency or Provisional Credentials							0.0 %	0.8 %	1.7 %
lumber of Teachers Teaching with Licensure exceptions (AWL, CWL or SOI) *							0	29	1,482
ercentage of Teachers Teaching with icensure Exceptions (AWL, CWL or SOI)							0.0 %	7.3 %	3.4 %
lumber of Teachers Teaching Out-of-field on dditional Licensure Plan (ALP)							0	21	2,063
Percentage of Teachers Teaching Out-of-field in Additional Licensure Plan (ALP)							0.0 %	5.3 %	4.8 %
lumber of Inexperienced Teachers	4	192	7,134	5	61	7,348	9	99	13,90
ercentage of Teachers who are nexperienced	15.4 %	37.6 %	17.1 %	17.9 %	12.5 %	17.4 %	29.0 %	24.8 %	32.3 %
umber of Teachers, Principals, and Assistant rincipals	27	534	43,663	29	510	1,862	32	423	45,45
lumber of Inexperienced Teachers, rincipals, and Assistant Principals		192					9	101	14,02



Percentage of Teachers, Principals, and		36.0 %					28.1 %	23.9 %	30.9 %
Assistant Principals who are Inexperienced	r Cabaal Waive	Liconouro COL	Cabaala of Inn	ovetion					
AWL - Act 1240 Waive Licensure, CWL - Charte						<b>-</b>			<b>-</b>
	School	District	State	School	District	State	School	District	State
High Poverty (Highest Quartile of Schools F	ree and Redu	iced Lunch Per							
Number of Teachers (Certified Teachers)		21	9,078			6,990			9,862
Number of Teachers Required to Receive a Summative Evaluation this year under Feacher Excellence and Support System			1,324			875			879
Number of Teachers Effective or Above under Feacher Excellence and Support System			1,262			819			825
Number Certified by National Board for Professional Teaching Standards			339			251			373
Number of Teachers Teaching with Provisional icense									181
Percentage of Teachers Teaching with Provisional License									1.8 %
Number of Teachers Teaching with Emergency Feaching Permit									259
Percentage of Teachers Teaching with Emergency Teaching Permit									2.6 %
Number of Teachers Teaching with Emergency or Provisional Credentials									440
Percentage of Teachers Teaching with Emergency or Provisional Credentials									4.5 %
Number of Teachers Teaching with Licensure Exceptions (AWL, CWL or SOI) *									675
Percentage of Teachers Teaching with Licensure Exceptions (AWL, CWL or SOI)									6.8 %
Number of Teachers Teaching Out-of-field on Additional Licensure Plan (ALP)									499
Percentage of Teachers Teaching Out-of-field on Additional Licensure Plan (ALP)									5.1 %
Number of Inexperienced Teachers		1	1,747			1,367			3,861
Percentage of Teachers who are nexperienced		4.8 %	19.2 %			19.6 %			39.2 %
Number of Teachers, Principals, and Assistant Principals		23	9,504			302			10,430
lumber of Inexperienced Teachers, Principals, and Assistant Principals									3,892
Percentage of Teachers, Principals, and Assistant Principals who are Inexperienced									37.3 %
AWL - Act 1240 Waive Licensure, CWL - Charte	r School Waive	e Licensure, SOI	- Schools of Inn	ovation					
	School	District	State	School	District	State	School	District	State
ow Poverty (Lowest Quartile of Schools Fr	ee and Reduc	ced Lunch Perd	centage)						
Number of Teachers (Certified Teachers)		64	12,453		73	14,212			12,540
Number of Teachers Required to Receive a Summative Evaluation this year under Feacher Excellence and Support System		7	2,507			2,466			1,583

Number of Teachers Effective or Above under Teacher Excellence and Support System	 7	2,464	 	2,407	 	1,514
Number Certified by National Board for Professional Teaching Standards	 10	877	 13	1,085	 	831
Number of Teachers Teaching with Provisional License	 		 		 	109
Percentage of Teachers Teaching with Provisional License	 		 		 	0.9 %
Number of Teachers Teaching with Emergency Teaching Permit	 		 		 	94
Percentage of Teachers Teaching with Emergency Teaching Permit	 		 		 	0.7 %
Number of Teachers Teaching with Emergency or Provisional Credentials	 		 		 	203
Percentage of Teachers Teaching with Emergency or Provisional Credentials	 		 		 	1.6 %
Number of Teachers Teaching with Licensure Exceptions (AWL, CWL or SOI) *	 		 		 	301
Percentage of Teachers Teaching with Licensure Exceptions (AWL, CWL or SOI)	 		 		 	2.4 %
Number of Teachers Teaching Out-of-field on Additional Licensure Plan (ALP)	 		 		 	493
Percentage of Teachers Teaching Out-of-field on Additional Licensure Plan (ALP)	 		 		 	3.9 %
Number of Inexperienced Teachers	 2	1,926	 11	2,422	 	3,570
Percentage of Teachers who are Inexperienced	 3.1 %	15.5 %	 15.1 %	17.0 %	 	28.5 %
Number of Teachers, Principals, and Assistant Principals	 67	12,978	 77	643	 	13,210
Number of Inexperienced Teachers, Principals, and Assistant Principals	 		 		 	3,597
Percentage of Teachers, Principals, and Assistant Principals who are Inexperienced	 		 		 	27.2 %

\*AWL - Act 1240 Waive Licensure, CWL - Charter School Waive Licensure, SOI - Schools of Innovation

	2017-20		2018-20		2019-2020		
	Distri	District		ct	District		
School Board Training							
	School Board Member	Hours of Training	School Board Member	Hours of Training	School Board Member	Hours of Training	
	Kevin Bell	11.00	Kevin Bell	10.50	Kevin Bell	21.00	
	Theresa Bell	20.75	Theresa Bell	17.75	Theresa Bell	28.75	
	Bob Freeman	0.00	Bob Freeman	34.50	Bob Freeman	45.00	
	Lance Lanier	10.00	Lance Lanier	33.75	Lance Lanier	43.75	
	Christy Mayo	22.00	Christy Mayo	23.25	Christy Mayo	34.25	
	Candice Settle-Beshears	8.00	Candice Settle-Beshears	16.50	Candice Settle-Beshears	33.00	
	Carman Young	21.25	Carman Young	23.25	Carman Young	34.25	



**MODULE: School Expenditures** 

James R. Tate Elem. School - 1705029

		2017-2018			2018-2019			2019-2020	)
	School	District	State	School	District	State	School	District	State
State and Local Expend	litures								
State and Local Personnel Expenditures	\$2,474,310	\$35,743,511	\$2,960,908,776	\$2,531,868	\$35,428,484	\$3,000,419,199	\$2,678,587	\$36,345,034	\$3,057,685,304
State and Local Non- Personnel Expenditures	\$505,799	\$8,979,691	\$990,242,548	\$514,543	\$9,510,709	\$1,026,560,444	\$573,008	\$8,560,020	\$973,723,400
State and Local Grand Total Expenditures	\$2,980,109	\$44,723,203	\$3,951,151,324	\$3,046,411	\$44,939,193	\$4,026,979,643	\$3,251,595	\$44,905,054	\$4,031,408,703
State and Local Personnel Per-pupil Expenditures	\$6,319	\$6,202	\$6,231	\$6,884	\$6,201	\$6,316	\$7,078	\$6,456	\$6,419
State and Local Non- Personnel Per-pupil Expenditures	\$1,292	\$1,558	\$2,084	\$1,399	\$1,665	\$2,161	\$1,514	\$1,521	\$2,044
State and Local Perpupil Expenditures	\$7,611	\$7,760	\$8,315	\$8,283	\$7,866	\$8,477	\$8,593	\$7,977	\$8,463
	School	District	State	School	District	State	School	District	State
Federal Expenditures									
Federal Personnel Expenditures	\$477,697	\$5,051,767	\$608,514,045	\$493,716	\$5,240,337	\$622,312,827	\$524,152	\$5,470,751	\$630,872,733
Federal Non-Personnel Expenditures	\$164,871	\$1,960,500	\$151,320,564	\$169,584	\$1,880,982	\$157,024,285	\$184,354	\$2,068,816	\$152,961,414
Federal Grand Total Expenditures	\$642,568	\$7,012,267	\$759,834,609	\$663,300	\$7,121,319	\$779,337,112	\$708,505	\$7,539,567	\$783,834,148
Federal Personnel Perpupil Expenditures	\$1,220	\$877	\$1,281	\$1,342	\$917	\$1,310	\$1,385	\$972	\$1,324
Federal Non-Personnel Per-pupil Expenditures	\$421	\$340	\$318	\$461	\$329	\$331	\$487	\$368	\$321
Federal Per-pupil Expenditures	\$1,641	\$1,217	\$1,599	\$1,804	\$1,246	\$1,641	\$1,872	\$1,339	\$1,646
	School	District	State	School	District	State	School	District	State
Total Expenditures									
Total Personnel Expenditures	\$2,952,007	\$40,795,278	\$3,569,422,821	\$3,025,584	\$40,668,821	\$3,622,732,026	\$3,202,739	\$41,815,785	\$3,688,558,037
Total Non-Personnel Expenditures	\$670,670	\$10,940,192	\$1,141,563,112	\$684,127	\$11,391,691	\$1,183,584,728	\$757,362	\$10,628,836	\$1,126,684,814



Total Grand Total Expenditures	\$3,622,677	\$51,735,470	\$4,710,985,933	\$3,709,710	\$52,060,512	\$4,806,316,754	\$3,960,101	\$52,444,621	\$4,815,242,851
Total Personnel Perpupil Expenditures	\$7,539	\$7,078	\$7,511	\$8,227	\$7,118	\$7,626	\$8,464	\$7,428	\$7,744
Total Non-Personnel Per-pupil Expenditures	\$1,713	\$1,898	\$2,402	\$1,860	\$1,994	\$2,491	\$2,001	\$1,888	\$2,365
Total Per-pupil Expenditures	\$9,252	\$8,977	\$9,914	\$10,087	\$9,112	\$10,117	\$10,465	\$9,316	\$10,109

<sup>\*</sup> Personnel Expenditures Salaries and Employee Benefits (Object Series 100 and 200)

<sup>\*\*</sup> Non-Personnel Expenditures = Personnel Expenditures subtracted from Total Expenditures.

from Total Expend	illuies.						,		
		2017-20 <sup>-</sup>	18		2018-201			2019-202	20
	School	District	State	School	District	State	School	District	State
Mills Voted		42.6	38.4		42.6	38.5		42.6	38.8
Average Teacher Salary		\$50,318	\$49,840		\$51,731	\$50,295		\$53,048	\$51,336
Extracurricular Expenditures		\$4,585,507	\$187,202,332		\$4,608,569	\$188,643,761		\$3,991,558	\$201,696,124
Capital Expenditures		\$4,191,955	\$573,071,733		\$11,580,875	\$728,022,446		\$8,533,115	\$728,645,955
Debt Service Expenditures		\$5,089,631	\$294,033,249		\$5,082,321	\$317,051,272		\$4,661,161	\$312,921,645
Free and Redu	ced Meal	s							
Percent of Students Eligible for Free and Reduced Meals	71.9 %	61.2 %	60.2 %	70.3 %	59.4 %	59.6 %	71.9 %	59.6 %	60.2 %
State Free and Reduced- Price Meal Rate††			60.6 %			59.7 %			61.0 %
National Free and Reduced- Price Meal Rate†			57.9 %			56.9 %			57.5 %

<sup>†</sup> Source: FNS National databank.

<sup>††</sup> State Free and Reduced Meal Rate includes preschool and adult education students.



2019-2020 LEA# 1705029

James R. Tate Elem. School - 1705029

Van Buren School District - 1705000

**MODULE: Alternatively Tested** 

	2017-2018				2018-2019		2019-2020			
	ELA	Math	Science	ELA	Math	Science	ELA	Math	Science	
Grade 3	RV	RV	RV	RV	RV	RV	cv	cv	cv	
Grade 4	RV	RV	RV	RV	RV	RV	cv	CV	cv	
Grade 5	RV	RV	RV	RV	RV	RV	cv	cv	cv	

Dynamic Learning Maps assessments were not given in school year 2019-2020 due to the COVID-19 outbreak.



Van Buren School District - 1705000

MODULE: Crosstab - ACT Aspire

			2019-2020				
	% Tested	% In Need of Support	% Close	% Ready	% Exceeds		
Grade 3 English Language Arts (ELA)							
All	cv	CV	cv	CV	CV		
Students with Disabilities	cv	CV	cv	CV	cv		
Students without Disabilities	cv	CV	CV	CV	CV		
English Learner	cv	CV	cv	CV	cv		
Non-English Learner	cv	CV	cv	CV	CV		
English Learner Students with Disabilities	cv	CV	cv	CV	cv		
English Learner Students without Disabilities	cv	CV	cv	CV	cv		
Non-English Learner Students with Disabilities	cv	CV	cv	CV	cv		
Non-English Learner Students without Disabilities	cv	CV	cv	CV	cv		
Female	cv	CV	cv	CV	cv		
Female Students with Disabilities	cv	cv	cv	CV	cv		
Female Students without Disabilities	cv	cv	cv	CV	cv		
Female English Learner	cv	cv	cv	CV	CV		
Female Non-English Learner	cv	cv	cv	CV	cv		
Female English Learner with Disabilities	cv	cv	cv	CV	CV		
Female English Learner without Disabilities	cv	CV	CV	CV	CV		
Female Non-English Learner with Disabilities	cv	CV	CV	CV	CV		
Female Non-English Learner without Disabilities	cv	CV	CV	CV	CV		
Male	cv	cv	cv	CV	cv		
Male Students with Disabilities	cv	CV	CV	CV	cv		
Male Students without Disabilities	cv	CV	CV	CV	CV		
Male English Learner	cv	CV	CV	CV	CV		
Male Non-English Learner	cv	CV	CV	CV	CV		
Male English Learner with Disabilities	cv	CV	cv	CV	cv		
Male English Learner without Disabilities	cv	CV	cv	CV	CV		
Male Non-English Learner with Disabilities	cv	CV	cv	CV	CV		
Male Non-English Learner without Disabilities	cv	CV	cv	CV	CV		
African-American	cv	CV	cv	CV	CV		
African-American Students with Disabilities	cv	CV	cv	CV	CV		
African-American Students without Disabilities	cv	CV	cv	CV	CV		
African-American English Learner	CV	CV	cv	CV	CV		
African-American Non-English Learner	CV	cv	CV	CV	CV		
African-American English Learner without Disabilities	CV	cv	CV	CV	CV		
African-American Non-English Learner with Disabilities	CV	cv	cv	CV	CV		
African-American Non-English Learner without Disabilities	CV	cv	CV	CV	CV		
African-American Female	CV	CV	CV	CV	CV		
African-American Female with Disabilities	CV	CV	CV	CV	CV		
African-American Female without Disabilities	cv	cv	cv	cv	cv		

			2019-20	)20	
African-American Female Non-English Learner	cv	CV	cv	cv	CV
African-American Female Non-English Learner with Disabilities	cv	CV	CV	CV	cv
African-American Female Non-English Learner without Disabilities	cv	CV	CV	CV	cv
African-American Male	cv	CV	CV	CV	CV
African-American Male with Disabilities	cv	CV	CV	CV	cv
African-American Male without Disabilities	cv	CV	CV	CV	cv
African-American Male English Learner	cv	CV	CV	CV	cv
African-American Male Non-English Learner	cv	CV	CV	CV	cv
African-American Male English Learner without Disabilities	cv	CV	CV	CV	cv
African-American Male Non-English Learner with Disabilities	cv	CV	CV	CV	cv
African-American Male Non-English Learner without Disabilities	cv	CV	CV	CV	cv
Hispanic	cv	CV	CV	CV	cv
Hispanic Students with Disabilities	CV	CV	CV	CV	CV
Hispanic Students without Disabilities	cv	CV	CV	CV	cv
Hispanic English Learner	CV	CV	cv	cv	cv
Hispanic Non-English Learner	CV	CV	cv	cv	cv
Hispanic English Learner with Disabilities	CV	CV	cv	cv	cv
Hispanic English Learner without Disabilities	CV	CV	cv	cv	cv
Hispanic Non-English Learner with Disabilities	CV	cv	cv	cv	CV
Hispanic Non-English Learner without Disabilities	cv	CV	cv	cv	cv
Hispanic Female	CV	cv	cv	cv	CV
Hispanic Female with Disabilities	CV	CV	CV	cv	CV
Hispanic Female without Disabilities	CV	CV	cv	cv	cv
Hispanic Female English Learner	CV	CV	cv	cv	cv
Hispanic Female Non-English Learner	cv	CV	CV	CV	cv
Hispanic Female English Learner with Disabilities	cv	CV	CV	CV	CV
Hispanic Female English Learner without Disabilities	CV	CV	cv	cv	cv
Hispanic Female Non-English Learner with Disabilities	cv	CV	CV	CV	cv
Hispanic Female Non-English Learner without Disabilities	cv	CV	CV	CV	cv
Hispanic Male	cv	CV	CV	CV	CV
Hispanic Male without Disabilities	CV	CV	cv	cv	cv
Hispanic Male English Learner	CV	CV	cv	cv	cv
Hispanic Male Non-English Learner	CV	CV	cv	cv	cv
Hispanic Male English Learner without Disabilities	CV	CV	CV	CV	CV
Hispanic Male Non-English Learner without Disabilities	cv	CV	cv	cv	CV
Caucasian	CV	cv	cv	cv	cv
Caucasian Students with Disabilities	CV	cv	cv	cv	cv
Caucasian Students without Disabilities	cv	CV	cv	cv	CV
Caucasian Non-English Learner	cv	cv	cv	cv	cv
Caucasian Non-English Learner with Disabilities	cv	CV	cv	cv	CV
Caucasian Non-English Learner without Disabilities	cv	CV	cv	cv	CV
Caucasian Female	cv	CV	CV	cv	cv
Caucasian Female with Disabilities	CV	cv	cv	cv	cv



	2019-2020						
Caucasian Female without Disabilities	cv	cv	cv	cv	cv		
Caucasian Female Non-English Learner	cv	cv	CV	CV	CV		
Caucasian Female Non-English Learner with Disabilities	cv	cv	CV	CV	CV		
Caucasian Female Non-English Learner without Disabilities	cv	cv	CV	CV	CV		
Caucasian Male	cv	cv	CV	CV	CV		
Caucasian Male with Disabilities	cv	cv	CV	CV	cv		
Caucasian Male without Disabilities	cv	cv	CV	CV	CV		
Caucasian Male Non-English Learner	cv	cv	CV	CV	cv		
Caucasian Male Non-English Learner with Disabilities	cv	cv	cv	cv	cv		
Caucasian Male Non-English Learner without Disabilities	cv	cv	CV	CV	cv		



Van Buren School District - 1705000

MODULE: Crosstab - ACT Aspire

% Tested % In Need % Close % Ready % Exceeds of Support **Grade 3 Mathematics** All CV CV CV CV CV Students with Disabilities CV CV CV CV CV Students without Disabilities CV CV CV CV CV English Learner CV CV CV CV CV cv CV cv CV Non-English Learner CV CV CV CV CV CV English Learner Students with Disabilities English Learner Students without Disabilities C۷ CV C۷ C۷ CV C۷ CV Non-English Learner Students with Disabilities CV CV CV Non-English Learner Students without Disabilities C۷ CV CV C۷ CV cv cv CV Female CV CV Female Students with Disabilities CV CV CV CV CV Female Students without Disabilities CV Female English Learner Female Non-English Learner CV CV CV CV CV Female English Learner with Disabilities C۷ CV cv C۷ CV Female English Learner without Disabilities CV cv CV C۷ CV Female Non-English Learner with Disabilities C۷ CV CV C۷ CV CV Female Non-English Learner without Disabilities CV CV CV CV CV CV Male CV CV CV Male Students with Disabilities CV CV CV CV CV Male Students without Disabilities cv CV cv CV CV C۷ CV CV CV Male English Learner CV Male Non-English Learner C۷ CV cv C۷ CV CV Male English Learner with Disabilities CV CV CV cv Male English Learner without Disabilities CV CV cv CV CV CV Male Non-English Learner with Disabilities CV CV CV CV Male Non-English Learner without Disabilities CV CV CV CV CV African-American CV CV CV CV CV African-American Students with Disabilities C۷ CV CV cv CV African-American Students without Disabilities CV CV CV CV CV African-American English Learner C۷ CV cv CV C۷ cv cv CV African-American Non-English Learner CV African-American English Learner without Disabilities CV CV CV CV CV African-American Non-English Learner with Disabilities CV CV CV CV CV CV African-American Non-English Learner without Disabilities CV CV CV CV

CV

CV

CV

CV

CV

CV

CV

cv

CV

CV

CV

CV

CV

cv

African-American Female

African-American Female with Disabilities

African-American Female without Disabilities

			2019-20	20	
African-American Female Non-English Learner	cv	cv	cv	cv	cv
African-American Female Non-English Learner with Disabilities	CV	cv	cv	cv	cv
African-American Female Non-English Learner without Disabilities	cv	cv	cv	cv	cv
African-American Male	CV	cv	cv	cv	cv
African-American Male with Disabilities	CV	cv	cv	cv	cv
African-American Male without Disabilities	CV	cv	cv	cv	cv
African-American Male English Learner	CV	cv	cv	cv	cv
African-American Male Non-English Learner	CV	cv	cv	cv	cv
African-American Male English Learner without Disabilities	CV	cv	cv	cv	cv
African-American Male Non-English Learner with Disabilities	CV	cv	cv	cv	cv
African-American Male Non-English Learner without Disabilities	CV	cv	cv	cv	cv
Hispanic	CV	cv	cv	cv	cv
Hispanic Students with Disabilities	CV	cv	cv	cv	cv
Hispanic Students without Disabilities	CV	cv	cv	cv	cv
Hispanic English Learner	cv	CV	CV	CV	cv
Hispanic Non-English Learner	cv	CV	CV	CV	cv
Hispanic English Learner with Disabilities	cv	CV	CV	CV	cv
Hispanic English Learner without Disabilities	cv	CV	CV	CV	cv
Hispanic Non-English Learner with Disabilities	CV	cv	cv	cv	cv
Hispanic Non-English Learner without Disabilities	CV	cv	cv	cv	cv
Hispanic Female	cv	CV	cv	cv	cv
Hispanic Female with Disabilities	CV	cv	cv	cv	cv
Hispanic Female without Disabilities	cv	CV	CV	CV	cv
Hispanic Female English Learner	cv	CV	CV	CV	cv
Hispanic Female Non-English Learner	CV	cv	cv	cv	cv
Hispanic Female English Learner with Disabilities	CV	cv	cv	cv	cv
Hispanic Female English Learner without Disabilities	cv	CV	CV	CV	cv
Hispanic Female Non-English Learner with Disabilities	CV	cv	cv	cv	cv
Hispanic Female Non-English Learner without Disabilities	CV	cv	cv	cv	cv
Hispanic Male	CV	cv	cv	cv	cv
Hispanic Male without Disabilities	CV	cv	cv	cv	cv
Hispanic Male English Learner	cv	CV	CV	CV	cv
Hispanic Male Non-English Learner	cv	CV	CV	CV	cv
Hispanic Male English Learner without Disabilities	CV	cv	cv	CV	cv
Hispanic Male Non-English Learner without Disabilities	cv	cv	CV	CV	cv
Caucasian	CV	cv	cv	CV	cv
Caucasian Students with Disabilities	CV	cv	cv	CV	cv
Caucasian Students without Disabilities	cv	cv	CV	CV	cv
Caucasian Non-English Learner	cv	cv	CV	CV	cv
Caucasian Non-English Learner with Disabilities	CV	cv	cv	CV	cv
Caucasian Non-English Learner without Disabilities	cv	cv	cv	cv	cv
Caucasian Female	cv	cv	CV	CV	cv
Caucasian Female with Disabilities	cv	CV	cv	cv	cv



	2019-2020						
Caucasian Female without Disabilities	cv	cv	cv	cv	cv		
Caucasian Female Non-English Learner	cv	cv	cv	cv	cv		
Caucasian Female Non-English Learner with Disabilities	cv	cv	CV	CV	cv		
Caucasian Female Non-English Learner without Disabilities	cv	cv	CV	CV	cv		
Caucasian Male	CV	cv	CV	CV	cv		
Caucasian Male with Disabilities	cv	cv	CV	CV	cv		
Caucasian Male without Disabilities	cv	cv	CV	CV	cv		
Caucasian Male Non-English Learner	cv	cv	CV	CV	cv		
Caucasian Male Non-English Learner with Disabilities	cv	CV	cv	cv	cv		
Caucasian Male Non-English Learner without Disabilities	cv	cv	cv	cv	cv		



Van Buren School District - 1705000

MODULE: Crosstab - ACT Aspire

	2019-2020						
	% Tested	% In Need of Support	% Close	% Ready	% Exceeds		
Grade 3 Science							
All	cv	cv	cv	CV	CV		
Students with Disabilities	cv	CV	CV	CV	CV		
Students without Disabilities	cv	CV	CV	CV	CV		
English Learner	cv	CV	cv	CV	cv		
Non-English Learner	cv	CV	cv	CV	cv		
English Learner Students with Disabilities	cv	CV	cv	CV	cv		
English Learner Students without Disabilities	cv	CV	cv	CV	cv		
Non-English Learner Students with Disabilities	cv	CV	CV	CV	cv		
Non-English Learner Students without Disabilities	cv	cv	cv	CV	CV		
Female	cv	cv	CV	CV	cv		
Female Students with Disabilities	cv	cv	cv	CV	CV		
Female Students without Disabilities	cv	cv	CV	CV	cv		
Female English Learner	cv	cv	CV	CV	cv		
Female Non-English Learner	cv	cv	CV	CV	cv		
Female English Learner with Disabilities	cv	cv	CV	CV	cv		
Female English Learner without Disabilities	cv	CV	CV	CV	CV		
Female Non-English Learner with Disabilities	cv	CV	CV	CV	CV		
Female Non-English Learner without Disabilities	cv	CV	CV	CV	CV		
Male	cv	cv	CV	CV	cv		
Male Students with Disabilities	cv	CV	CV	CV	CV		
Male Students without Disabilities	cv	CV	CV	CV	CV		
Male English Learner	cv	CV	CV	CV	CV		
Male Non-English Learner	cv	CV	CV	CV	CV		
Male English Learner with Disabilities	cv	cv	cv	CV	cv		
Male English Learner without Disabilities	cv	cv	cv	CV	cv		
Male Non-English Learner with Disabilities	cv	CV	CV	CV	CV		
Male Non-English Learner without Disabilities	cv	CV	CV	CV	CV		
African-American	cv	cv	cv	CV	cv		
African-American Students with Disabilities	cv	cv	cv	CV	cv		
African-American Students without Disabilities	CV	CV	cv	CV	CV		
African-American English Learner	CV	CV	cv	CV	CV		
African-American Non-English Learner	cv	cv	cv	CV	CV		
African-American English Learner without Disabilities	cv	cv	CV	CV	CV		
African-American Non-English Learner with Disabilities	cv	cv	CV	CV	CV		
African-American Non-English Learner without Disabilities	CV	CV	cv	CV	CV		
African-American Female	cv	cv	CV	CV	CV		
African-American Female with Disabilities	cv	cv	CV	CV	cv		
African-American Female without Disabilities	cv	cv	cv	cv	cv		

			2019-20	)20	
African-American Female Non-English Learner	CV	CV	cv	cv	CV
African-American Female Non-English Learner with Disabilities	cv	CV	CV	CV	cv
African-American Female Non-English Learner without Disabilities	CV	CV	CV	CV	cv
African-American Male	CV	CV	CV	CV	cv
African-American Male with Disabilities	cv	CV	CV	CV	cv
African-American Male without Disabilities	cv	CV	CV	CV	cv
African-American Male English Learner	cv	CV	CV	CV	cv
African-American Male Non-English Learner	cv	cv	cv	CV	cv
African-American Male English Learner without Disabilities	cv	cv	cv	CV	cv
African-American Male Non-English Learner with Disabilities	CV	cv	cv	cv	cv
African-American Male Non-English Learner without Disabilities	cv	CV	CV	CV	cv
Hispanic	cv	CV	CV	CV	cv
Hispanic Students with Disabilities	cv	cv	cv	cv	cv
Hispanic Students without Disabilities	cv	cv	cv	CV	cv
Hispanic English Learner	cv	CV	CV	CV	cv
Hispanic Non-English Learner	cv	CV	CV	CV	cv
Hispanic English Learner with Disabilities	cv	CV	CV	CV	cv
Hispanic English Learner without Disabilities	cv	CV	CV	CV	cv
Hispanic Non-English Learner with Disabilities	CV	CV	CV	CV	cv
Hispanic Non-English Learner without Disabilities	CV	CV	CV	CV	cv
Hispanic Female	CV	CV	CV	CV	cv
Hispanic Female with Disabilities	cv	CV	CV	CV	cv
Hispanic Female without Disabilities	CV	CV	CV	CV	cv
Hispanic Female English Learner	cv	CV	CV	CV	cv
Hispanic Female Non-English Learner	cv	CV	CV	CV	cv
Hispanic Female English Learner with Disabilities	CV	cv	cv	cv	cv
Hispanic Female English Learner without Disabilities	cv	CV	CV	CV	cv
Hispanic Female Non-English Learner with Disabilities	cv	CV	CV	CV	cv
Hispanic Female Non-English Learner without Disabilities	CV	cv	cv	cv	cv
Hispanic Male	CV	cv	cv	cv	cv
Hispanic Male without Disabilities	CV	cv	cv	cv	cv
Hispanic Male English Learner	CV	cv	cv	cv	cv
Hispanic Male Non-English Learner	CV	cv	cv	cv	cv
Hispanic Male English Learner without Disabilities	cv	cv	cv	cv	cv
Hispanic Male Non-English Learner without Disabilities	cv	CV	CV	cv	cv
Caucasian	cv	cv	cv	cv	cv
Caucasian Students with Disabilities	cv	cv	cv	cv	cv
Caucasian Students without Disabilities	cv	cv	CV	cv	cv
Caucasian Non-English Learner	cv	CV	CV	cv	cv
Caucasian Non-English Learner with Disabilities	cv	CV	CV	cv	cv
Caucasian Non-English Learner without Disabilities	cv	CV	CV	cv	cv
Caucasian Female	CV	CV	CV	cv	cv
Caucasian Female with Disabilities	CV	CV	cv	cv	cv



	2019-2020					
Caucasian Female without Disabilities	cv	cv	cv	cv	cv	
Caucasian Female Non-English Learner	cv	cv	CV	CV	CV	
Caucasian Female Non-English Learner with Disabilities	cv	cv	CV	CV	CV	
Caucasian Female Non-English Learner without Disabilities	cv	cv	CV	CV	CV	
Caucasian Male	cv	cv	cv	cv	cv	
Caucasian Male with Disabilities	cv	cv	CV	CV	cv	
Caucasian Male without Disabilities	cv	cv	CV	CV	cv	
Caucasian Male Non-English Learner	cv	cv	cv	CV	cv	
Caucasian Male Non-English Learner with Disabilities	cv	cv	cv	cv	cv	
Caucasian Male Non-English Learner without Disabilities	cv	cv	CV	CV	cv	



Van Buren School District - 1705000

MODULE: Crosstab - ACT Aspire

			2019-2020		
	% Tested	% In Need of Support	% Close	% Ready	% Exceeds
Grade 4 English Language Arts (ELA)					
All	cv	CV	cv	CV	cv
Students with Disabilities	cv	CV	cv	CV	cv
Students without Disabilities	cv	CV	CV	CV	cv
English Learner	cv	CV	CV	CV	cv
Non-English Learner	cv	CV	CV	CV	cv
English Learner Students with Disabilities	cv	CV	CV	CV	cv
English Learner Students without Disabilities	cv	CV	cv	CV	CV
Non-English Learner Students with Disabilities	cv	CV	cv	CV	cv
Non-English Learner Students without Disabilities	cv	CV	cv	CV	cv
Female	cv	CV	cv	CV	cv
Female Students with Disabilities	cv	CV	CV	CV	cv
Female Students without Disabilities	cv	CV	cv	CV	cv
Female English Learner	cv	CV	cv	CV	cv
Female Non-English Learner	cv	CV	cv	CV	cv
Female English Learner with Disabilities	cv	CV	cv	CV	cv
Female English Learner without Disabilities	cv	CV	cv	CV	cv
Female Non-English Learner with Disabilities	cv	CV	cv	CV	cv
Female Non-English Learner without Disabilities	cv	CV	cv	CV	cv
Male	cv	CV	cv	CV	cv
Male Students with Disabilities	cv	CV	cv	CV	cv
Male Students without Disabilities	cv	CV	cv	CV	cv
Male English Learner	cv	CV	cv	CV	cv
Male Non-English Learner	cv	CV	cv	CV	cv
Male English Learner with Disabilities	cv	CV	cv	CV	CV
Male English Learner without Disabilities	cv	CV	cv	CV	cv
Male Non-English Learner with Disabilities	cv	CV	cv	CV	cv
Male Non-English Learner without Disabilities	cv	CV	cv	CV	cv
African-American	cv	CV	cv	CV	cv
African-American Students with Disabilities	cv	CV	CV	CV	cv
African-American Students without Disabilities	cv	CV	cv	CV	cv
African-American English Learner	cv	CV	cv	CV	cv
African-American Non-English Learner	cv	CV	CV	CV	CV
African-American English Learner without Disabilities	cv	CV	cv	CV	cv
African-American Non-English Learner with Disabilities	CV	CV	CV	cv	cv
African-American Non-English Learner without Disabilities	CV	CV	CV	cv	cv
African-American Female	CV	CV	cv	CV	cv

cv

African-American Female with Disabilities

African-American Female without Disabilities

			2019-20	20	
African-American Female Non-English Learner	cv	cv	cv	cv	cv
African-American Female Non-English Learner with Disabilities	CV	cv	cv	cv	cv
African-American Female Non-English Learner without Disabilities	cv	cv	cv	cv	cv
African-American Male	CV	cv	cv	cv	cv
African-American Male with Disabilities	CV	cv	cv	cv	cv
African-American Male without Disabilities	CV	cv	cv	cv	cv
African-American Male English Learner	CV	cv	cv	cv	cv
African-American Male Non-English Learner	CV	cv	cv	cv	cv
African-American Male English Learner without Disabilities	CV	cv	cv	cv	cv
African-American Male Non-English Learner with Disabilities	CV	cv	cv	cv	cv
African-American Male Non-English Learner without Disabilities	CV	cv	cv	cv	cv
Hispanic	CV	cv	cv	cv	cv
Hispanic Students with Disabilities	CV	cv	cv	cv	cv
Hispanic Students without Disabilities	CV	cv	cv	cv	cv
Hispanic English Learner	cv	CV	CV	CV	cv
Hispanic Non-English Learner	cv	CV	CV	CV	cv
Hispanic English Learner with Disabilities	cv	CV	CV	CV	cv
Hispanic English Learner without Disabilities	cv	CV	CV	CV	cv
Hispanic Non-English Learner with Disabilities	CV	cv	cv	cv	cv
Hispanic Non-English Learner without Disabilities	CV	cv	cv	cv	cv
Hispanic Female	cv	CV	cv	cv	cv
Hispanic Female with Disabilities	CV	cv	cv	cv	cv
Hispanic Female without Disabilities	cv	CV	CV	CV	cv
Hispanic Female English Learner	cv	CV	CV	CV	cv
Hispanic Female Non-English Learner	CV	cv	cv	cv	cv
Hispanic Female English Learner with Disabilities	CV	cv	cv	cv	cv
Hispanic Female English Learner without Disabilities	cv	CV	CV	CV	cv
Hispanic Female Non-English Learner with Disabilities	CV	cv	cv	cv	cv
Hispanic Female Non-English Learner without Disabilities	CV	cv	cv	cv	cv
Hispanic Male	CV	cv	cv	cv	cv
Hispanic Male without Disabilities	CV	cv	cv	cv	cv
Hispanic Male English Learner	cv	CV	CV	CV	cv
Hispanic Male Non-English Learner	cv	CV	CV	CV	cv
Hispanic Male English Learner without Disabilities	CV	cv	cv	CV	cv
Hispanic Male Non-English Learner without Disabilities	cv	cv	CV	CV	cv
Caucasian	CV	cv	cv	CV	cv
Caucasian Students with Disabilities	CV	cv	cv	CV	cv
Caucasian Students without Disabilities	cv	cv	CV	CV	cv
Caucasian Non-English Learner	cv	cv	CV	CV	cv
Caucasian Non-English Learner with Disabilities	CV	cv	cv	CV	cv
Caucasian Non-English Learner without Disabilities	cv	cv	cv	cv	cv
Caucasian Female	cv	cv	CV	CV	cv
Caucasian Female with Disabilities	cv	CV	cv	cv	cv



	2019-2020					
Caucasian Female without Disabilities	cv	cv	CV	cv	cv	
Caucasian Female Non-English Learner	cv	cv	CV	CV	CV	
Caucasian Female Non-English Learner with Disabilities	cv	cv	CV	CV	CV	
Caucasian Female Non-English Learner without Disabilities	cv	cv	CV	CV	CV	
Caucasian Male	cv	cv	cv	cv	cv	
Caucasian Male with Disabilities	cv	cv	CV	CV	cv	
Caucasian Male without Disabilities	cv	cv	CV	CV	cv	
Caucasian Male Non-English Learner	cv	cv	cv	CV	cv	
Caucasian Male Non-English Learner with Disabilities	cv	cv	cv	CV	cv	
Caucasian Male Non-English Learner without Disabilities	cv	cv	CV	CV	cv	



Van Buren School District - 1705000

MODULE: Crosstab - ACT Aspire

	2019-2020					
	% Tested	% In Need of Support	% Close	% Ready	% Exceeds	
Grade 4 Mathematics						
All	cv	cv	cv	CV	CV	
Students with Disabilities	cv	cv	CV	CV	CV	
Students without Disabilities	cv	cv	cv	CV	cv	
English Learner	cv	cv	CV	CV	CV	
Non-English Learner	cv	cv	cv	CV	cv	
English Learner Students with Disabilities	cv	cv	cv	CV	cv	
English Learner Students without Disabilities	cv	cv	cv	CV	cv	
Non-English Learner Students with Disabilities	cv	cv	cv	CV	CV	
Non-English Learner Students without Disabilities	cv	cv	CV	CV	CV	
Female	cv	cv	CV	CV	cv	
Female Students with Disabilities	cv	cv	CV	CV	cv	
Female Students without Disabilities	cv	cv	CV	CV	CV	
Female English Learner	cv	cv	CV	CV	CV	
Female Non-English Learner	cv	cv	CV	CV	CV	
Female English Learner with Disabilities	cv	cv	cv	CV	cv	
Female English Learner without Disabilities	cv	cv	cv	CV	CV	
Female Non-English Learner with Disabilities	cv	cv	CV	CV	CV	
Female Non-English Learner without Disabilities	cv	cv	cv	CV	CV	
Male	cv	cv	cv	CV	cv	
Male Students with Disabilities	cv	cv	cv	CV	CV	
Male Students without Disabilities	cv	cv	cv	CV	cv	
Male English Learner	cv	cv	cv	CV	CV	
Male Non-English Learner	cv	cv	cv	CV	CV	
Male English Learner with Disabilities	cv	cv	cv	CV	CV	
Male English Learner without Disabilities	cv	cv	cv	CV	CV	
Male Non-English Learner with Disabilities	cv	cv	cv	CV	CV	
Male Non-English Learner without Disabilities	cv	cv	cv	CV	cv	
African-American	cv	cv	cv	CV	CV	
African-American Students with Disabilities	cv	cv	cv	CV	cv	
African-American Students without Disabilities	cv	cv	CV	CV	cv	
African-American English Learner	cv	cv	CV	CV	cv	
African-American Non-English Learner	cv	cv	cv	CV	cv	
African-American English Learner without Disabilities	cv	cv	CV	CV	cv	
African-American Non-English Learner with Disabilities	cv	cv	CV	CV	cv	
African-American Non-English Learner without Disabilities	cv	cv	CV	CV	cv	
African-American Female	cv	cv	cv	CV	cv	
African-American Female with Disabilities	cv	cv	CV	CV	cv	
African-American Female without Disabilities	CV	cv	cv	cv	CV	

			2019-20	)20	
African-American Female Non-English Learner	cv	cv	cv	cv	cv
African-American Female Non-English Learner with Disabilities	cv	CV	cv	CV	cv
African-American Female Non-English Learner without Disabilities	cv	CV	cv	CV	cv
African-American Male	CV	CV	cv	CV	cv
African-American Male with Disabilities	CV	CV	cv	CV	cv
African-American Male without Disabilities	CV	CV	cv	CV	cv
African-American Male English Learner	CV	CV	cv	CV	cv
African-American Male Non-English Learner	CV	CV	cv	CV	cv
African-American Male English Learner without Disabilities	CV	CV	cv	CV	cv
African-American Male Non-English Learner with Disabilities	CV	CV	cv	CV	cv
African-American Male Non-English Learner without Disabilities	CV	CV	cv	CV	cv
Hispanic	CV	CV	cv	CV	cv
Hispanic Students with Disabilities	CV	CV	cv	CV	cv
Hispanic Students without Disabilities	CV	CV	cv	CV	cv
Hispanic English Learner	CV	CV	CV	cv	cv
Hispanic Non-English Learner	CV	CV	CV	cv	cv
Hispanic English Learner with Disabilities	CV	CV	CV	cv	cv
Hispanic English Learner without Disabilities	CV	CV	CV	cv	cv
Hispanic Non-English Learner with Disabilities	cv	CV	cv	CV	cv
Hispanic Non-English Learner without Disabilities	cv	CV	cv	CV	cv
Hispanic Female	cv	cv	cv	cv	cv
Hispanic Female with Disabilities	CV	CV	cv	CV	cv
Hispanic Female without Disabilities	CV	CV	CV	cv	cv
Hispanic Female English Learner	CV	CV	CV	cv	cv
Hispanic Female Non-English Learner	CV	CV	cv	CV	cv
Hispanic Female English Learner with Disabilities	CV	CV	cv	CV	cv
Hispanic Female English Learner without Disabilities	CV	CV	CV	cv	cv
Hispanic Female Non-English Learner with Disabilities	CV	CV	cv	CV	cv
Hispanic Female Non-English Learner without Disabilities	CV	CV	cv	CV	cv
Hispanic Male	CV	CV	cv	CV	cv
Hispanic Male without Disabilities	CV	CV	cv	CV	cv
Hispanic Male English Learner	CV	CV	CV	cv	cv
Hispanic Male Non-English Learner	CV	CV	cv	CV	cv
Hispanic Male English Learner without Disabilities	CV	CV	CV	CV	cv
Hispanic Male Non-English Learner without Disabilities	CV	CV	CV	CV	cv
Caucasian	CV	CV	CV	CV	cv
Caucasian Students with Disabilities	cv	CV	cv	CV	cv
Caucasian Students without Disabilities	CV	CV	cv	CV	cv
Caucasian Non-English Learner	CV	CV	cv	CV	cv
Caucasian Non-English Learner with Disabilities	cv	CV	cv	CV	cv
Caucasian Non-English Learner without Disabilities	cv	CV	cv	CV	cv
Caucasian Female	CV	CV	cv	CV	cv
Caucasian Female with Disabilities	cv	CV	cv	cv	cv



	2019-2020					
Caucasian Female without Disabilities	cv	cv	cv	cv	cv	
Caucasian Female Non-English Learner	cv	cv	CV	CV	CV	
Caucasian Female Non-English Learner with Disabilities	cv	cv	CV	CV	CV	
Caucasian Female Non-English Learner without Disabilities	cv	cv	CV	CV	CV	
Caucasian Male	cv	cv	CV	CV	CV	
Caucasian Male with Disabilities	cv	cv	CV	CV	cv	
Caucasian Male without Disabilities	cv	cv	CV	CV	CV	
Caucasian Male Non-English Learner	cv	cv	CV	CV	cv	
Caucasian Male Non-English Learner with Disabilities	cv	cv	cv	cv	cv	
Caucasian Male Non-English Learner without Disabilities	cv	cv	CV	CV	cv	



MODULE: Crosstab - ACT Aspire

James R. Tate Elem. School - 1705029

2019-2020

% Tested % In Need % Close % Ready % Exceeds

% Tested % In Need % Close % Ready % of Support  Grade 4 Science  All CV	v
	v
All CV CV CV CV CV	v
741 OF OF OF OF	
Students with Disabilities CV CV CV CV CV CV	
Students without Disabilities CV CV CV CV CV CV	V
English Learner CV CV CV CV CV CV	:v
Non-English Learner CV CV CV CV CV CV	:v
English Learner Students with Disabilities CV CV CV CV CV	:v
English Learner Students without Disabilities CV CV CV CV CV CV	:v
Non-English Learner Students with Disabilities CV CV CV CV CV CV	:v
Non-English Learner Students without Disabilities CV CV CV CV CV CV	:v
Female CV CV CV CV CV CV	:v
Female Students with Disabilities CV CV CV CV CV CV	:v
Female Students without Disabilities CV CV CV CV CV CV	:v
Female English Learner CV CV CV CV CV CV	:v
Female Non-English Learner CV CV CV CV CV CV	:v
Female English Learner with Disabilities CV CV CV CV CV CV	:v
Female English Learner without Disabilities CV CV CV CV CV CV	:v
Female Non-English Learner with Disabilities CV CV CV CV CV CV	:v
Female Non-English Learner without Disabilities CV CV CV CV CV CV	:v
Male CV CV CV CV CV	:v
Male Students with Disabilities CV CV CV CV CV	:v
Male Students without Disabilities CV CV CV CV CV CV	:v
Male English Learner CV CV CV CV CV CV	:v
Male Non-English Learner CV CV CV CV CV CV	:v
Male English Learner with Disabilities CV CV CV CV CV CV	:v
Male English Learner without Disabilities CV CV CV CV CV CV	:v
Male Non-English Learner with Disabilities CV CV CV CV CV CV	:v
Male Non-English Learner without Disabilities CV CV CV CV CV CV	:v
African-American CV CV CV CV CV CV	:V
African-American Students with Disabilities CV CV CV CV CV CV	:V
African-American Students without Disabilities CV CV CV CV CV CV	:v
African-American English Learner CV CV CV CV CV CV	:v
African-American Non-English Learner CV CV CV CV CV CV	:V
African-American English Learner without Disabilities CV CV CV CV CV	:v
African-American Non-English Learner with Disabilities CV CV CV CV CV	:v
African-American Non-English Learner without Disabilities CV CV CV CV CV CV	:v
African-American Female CV CV CV CV CV CV	:v
African-American Female with Disabilities CV CV CV CV CV	:v
African-American Female without Disabilities CV CV CV CV CV CV	v

			2019-20	)20	
African-American Female Non-English Learner	CV	CV	cv	cv	CV
African-American Female Non-English Learner with Disabilities	cv	CV	CV	CV	cv
African-American Female Non-English Learner without Disabilities	CV	CV	CV	CV	cv
African-American Male	CV	CV	CV	CV	cv
African-American Male with Disabilities	cv	CV	CV	CV	cv
African-American Male without Disabilities	cv	CV	CV	CV	cv
African-American Male English Learner	CV	CV	CV	CV	cv
African-American Male Non-English Learner	cv	CV	CV	CV	cv
African-American Male English Learner without Disabilities	cv	CV	CV	CV	cv
African-American Male Non-English Learner with Disabilities	cv	CV	CV	CV	cv
African-American Male Non-English Learner without Disabilities	CV	CV	CV	CV	cv
Hispanic	CV	CV	CV	CV	cv
Hispanic Students with Disabilities	CV	CV	CV	CV	cv
Hispanic Students without Disabilities	CV	CV	CV	CV	cv
Hispanic English Learner	CV	CV	cv	cv	cv
Hispanic Non-English Learner	CV	CV	cv	cv	cv
Hispanic English Learner with Disabilities	CV	CV	cv	cv	cv
Hispanic English Learner without Disabilities	CV	CV	cv	cv	cv
Hispanic Non-English Learner with Disabilities	CV	cv	cv	cv	CV
Hispanic Non-English Learner without Disabilities	cv	CV	cv	cv	cv
Hispanic Female	CV	cv	cv	cv	CV
Hispanic Female with Disabilities	CV	CV	CV	cv	CV
Hispanic Female without Disabilities	CV	CV	cv	cv	cv
Hispanic Female English Learner	CV	CV	cv	cv	cv
Hispanic Female Non-English Learner	CV	CV	CV	CV	cv
Hispanic Female English Learner with Disabilities	cv	CV	CV	CV	cv
Hispanic Female English Learner without Disabilities	CV	CV	cv	cv	cv
Hispanic Female Non-English Learner with Disabilities	CV	CV	CV	CV	cv
Hispanic Female Non-English Learner without Disabilities	CV	CV	CV	CV	cv
Hispanic Male	cv	CV	CV	CV	cv
Hispanic Male without Disabilities	CV	CV	CV	cv	CV
Hispanic Male English Learner	CV	CV	cv	cv	cv
Hispanic Male Non-English Learner	CV	CV	cv	cv	cv
Hispanic Male English Learner without Disabilities	CV	CV	CV	CV	cv
Hispanic Male Non-English Learner without Disabilities	CV	CV	CV	CV	cv
Caucasian	CV	CV	CV	CV	cv
Caucasian Students with Disabilities	CV	CV	CV	CV	cv
Caucasian Students without Disabilities	cv	cv	cv	cv	cv
Caucasian Non-English Learner	cv	cv	cv	cv	CV
Caucasian Non-English Learner with Disabilities	CV	CV	CV	CV	cv
Caucasian Non-English Learner without Disabilities	CV	CV	CV	cv	cv
Caucasian Female	cv	CV	cv	cv	CV
Caucasian Female with Disabilities	CV	CV	CV	CV	cv



	2019-2020					
Caucasian Female without Disabilities	cv	cv	CV	cv	cv	
Caucasian Female Non-English Learner	CV	cv	CV	cv	cv	
Caucasian Female Non-English Learner with Disabilities	CV	cv	CV	cv	cv	
Caucasian Female Non-English Learner without Disabilities	CV	cv	CV	cv	cv	
Caucasian Male	CV	cv	CV	cv	cv	
Caucasian Male with Disabilities	CV	cv	CV	cv	cv	
Caucasian Male without Disabilities	CV	cv	CV	cv	cv	
Caucasian Male Non-English Learner	CV	cv	CV	cv	cv	
Caucasian Male Non-English Learner with Disabilities	cv	CV	cv	cv	cv	
Caucasian Male Non-English Learner without Disabilities	CV	cv	cv	cv	cv	



MODULE: Crosstab - ACT Aspire

% Tested % In Need % Close % Ready % Exceeds of Support Grade 5 English Language Arts (ELA) C۷ CV CV CV CV Students with Disabilities CV CV CV CV CV Students without Disabilities CV CV CV C۷ CV English Learner CV CV CV CV CV cv CV cv CV Non-English Learner CV CV CV CV CV CV English Learner Students with Disabilities English Learner Students without Disabilities C۷ CV C۷ C۷ CV C۷ CV Non-English Learner Students with Disabilities CV CV CV Non-English Learner Students without Disabilities C۷ CV CV C۷ CV cv cv CV Female CV CV Female Students with Disabilities CV CV CV CV CV Female Students without Disabilities CV Female English Learner CV Female Non-English Learner CV CV CV CV Female English Learner with Disabilities C۷ CV cv C۷ CV Female English Learner without Disabilities CV cv CV C۷ CV Female Non-English Learner with Disabilities C۷ CV CV C۷ CV CV Female Non-English Learner without Disabilities CV CV CV CV CV CV Male CV CV CV Male Students with Disabilities CV CV CV CV CV Male Students without Disabilities cv CV cv CV CV cv C۷ CV CV Male English Learner CV Male Non-English Learner C۷ CV cv C۷ CV C۷ CV Male English Learner with Disabilities CV CV CV Male English Learner without Disabilities CV CV cv CV CV CV Male Non-English Learner with Disabilities CV CV CV CV CV Male Non-English Learner without Disabilities CV CV CV CV African-American CV CV CV CV CV African-American Students with Disabilities cv CV CV cv CV African-American Students without Disabilities CV CV CV CV CV African-American English Learner C۷ CV cv CV C۷ cv cv CV African-American Non-English Learner CV African-American English Learner without Disabilities CV CV CV CV CV African-American Non-English Learner with Disabilities CV CV CV CV CV CV African-American Non-English Learner without Disabilities CV CV CV CV African-American Female CV CV CV CV CV

James R. Tate Elem. School - 1705029

CV

African-American Female with Disabilities

African-American Female without Disabilities

	2019-2020				
African-American Female Non-English Learner	CV	cv	cv	cv	CV
African-American Female Non-English Learner with Disabilities	cv	CV	CV	CV	cv
African-American Female Non-English Learner without Disabilities	CV	CV	cv	cv	CV
African-American Male	cv	CV	CV	CV	cv
African-American Male with Disabilities	cv	CV	CV	CV	cv
African-American Male without Disabilities	cv	CV	CV	CV	cv
African-American Male English Learner	cv	CV	CV	CV	cv
African-American Male Non-English Learner	cv	CV	CV	CV	cv
African-American Male English Learner without Disabilities	cv	CV	CV	CV	cv
African-American Male Non-English Learner with Disabilities	cv	CV	CV	CV	cv
African-American Male Non-English Learner without Disabilities	cv	CV	CV	CV	cv
Hispanic	cv	CV	CV	CV	cv
Hispanic Students with Disabilities	CV	CV	CV	CV	cv
Hispanic Students without Disabilities	cv	CV	CV	CV	cv
Hispanic English Learner	CV	CV	CV	CV	CV
Hispanic Non-English Learner	CV	CV	CV	CV	CV
Hispanic English Learner with Disabilities	CV	CV	CV	CV	CV
Hispanic English Learner without Disabilities	CV	CV	CV	CV	CV
Hispanic Non-English Learner with Disabilities	cv	cv	CV	CV	CV
Hispanic Non-English Learner without Disabilities	cv	CV	CV	CV	cv
Hispanic Female	cv	cv	CV	CV	CV
Hispanic Female with Disabilities	CV	CV	CV	CV	cv
Hispanic Female without Disabilities	CV	CV	CV	CV	cv
Hispanic Female English Learner	CV	CV	CV	CV	CV
Hispanic Female Non-English Learner	cv	CV	CV	CV	cv
Hispanic Female English Learner with Disabilities	cv	CV	CV	CV	cv
Hispanic Female English Learner without Disabilities	CV	CV	CV	CV	CV
Hispanic Female Non-English Learner with Disabilities	CV	CV	CV	CV	CV
Hispanic Female Non-English Learner without Disabilities	cv	CV	CV	CV	cv
Hispanic Male	cv	CV	CV	CV	cv
Hispanic Male without Disabilities	CV	CV	CV	CV	CV
Hispanic Male English Learner	CV	cv	CV	cv	CV
Hispanic Male Non-English Learner		0.0	CV		
Hispanic Male English Learner without Disabilities	cv	cv	CV	cv	cv
	cv			cv	cv
Hispanic Male Non-English Learner without Disabilities		cv	cv		
· •	cv	cv	cv	cv	cv
Hispanic Male Non-English Learner without Disabilities	CV CV	cv cv	cv cv	cv cv	cv cv
Hispanic Male Non-English Learner without Disabilities Caucasian	cv cv cv	cv cv cv	cv cv cv	cv cv	cv cv cv
Hispanic Male Non-English Learner without Disabilities  Caucasian  Caucasian Students with Disabilities	cv cv cv	cv cv cv cv	cv cv cv cv	cv cv cv	cv cv cv
Hispanic Male Non-English Learner without Disabilities  Caucasian  Caucasian Students with Disabilities  Caucasian Students without Disabilities	cv cv cv cv	cv cv cv cv cv	cv cv cv cv	cv cv cv cv	cv cv cv cv
Hispanic Male Non-English Learner without Disabilities  Caucasian  Caucasian Students with Disabilities  Caucasian Students without Disabilities  Caucasian Non-English Learner	cv cv cv cv	cv cv cv cv cv	cv cv cv cv cv	cv cv cv cv	cv cv cv cv
Hispanic Male Non-English Learner without Disabilities  Caucasian  Caucasian Students with Disabilities  Caucasian Students without Disabilities  Caucasian Non-English Learner  Caucasian Non-English Learner with Disabilities	cv cv cv cv cv	cv cv cv cv cv cv	cv cv cv cv cv cv	cv cv cv cv cv	cv cv cv cv cv



	2019-2020				
Caucasian Female without Disabilities	cv	cv	cv	cv	cv
Caucasian Female Non-English Learner	cv	cv	CV	CV	CV
Caucasian Female Non-English Learner with Disabilities	cv	cv	CV	CV	CV
Caucasian Female Non-English Learner without Disabilities	cv	cv	CV	CV	CV
Caucasian Male	cv	cv	CV	CV	CV
Caucasian Male with Disabilities	cv	cv	CV	CV	cv
Caucasian Male without Disabilities	cv	cv	CV	CV	cv
Caucasian Male Non-English Learner	cv	cv	cv	CV	CV
Caucasian Male Non-English Learner with Disabilities	cv	cv	cv	cv	cv
Caucasian Male Non-English Learner without Disabilities	cv	cv	CV	CV	cv



Van Buren School District - 1705000

	2019-2020						
	% Tested	% In Need of Support	% Close	% Ready	% Exceeds		
Grade 5 Mathematics							
All	cv	CV	cv	CV	CV		
Students with Disabilities	cv	CV	cv	CV	cv		
Students without Disabilities	cv	CV	cv	CV	CV		
English Learner	cv	CV	cv	CV	cv		
Non-English Learner	cv	CV	cv	CV	cv		
English Learner Students with Disabilities	cv	CV	cv	CV	cv		
English Learner Students without Disabilities	cv	CV	cv	CV	cv		
Non-English Learner Students with Disabilities	cv	CV	cv	CV	CV		
Non-English Learner Students without Disabilities	cv	CV	cv	CV	CV		
Female	CV	CV	CV	cv	CV		
Female Students with Disabilities	cv	CV	cv	CV	cv		
Female Students without Disabilities	cv	CV	CV	CV	CV		
Female English Learner	cv	CV	CV	CV	CV		
Female Non-English Learner	cv	CV	CV	CV	CV		
Female English Learner with Disabilities	cv	CV	cv	CV	cv		
Female English Learner without Disabilities	cv	CV	CV	CV	CV		
Female Non-English Learner with Disabilities	cv	CV	CV	CV	CV		
Female Non-English Learner without Disabilities	cv	CV	cv	CV	CV		
Male	cv	CV	cv	CV	cv		
Male Students with Disabilities	cv	CV	CV	CV	CV		
Male Students without Disabilities	cv	CV	CV	CV	CV		
Male English Learner	cv	CV	cv	CV	cv		
Male Non-English Learner	cv	CV	cv	CV	cv		
Male English Learner with Disabilities	cv	CV	CV	CV	CV		
Male English Learner without Disabilities	cv	CV	CV	CV	cv		
Male Non-English Learner with Disabilities	cv	CV	CV	CV	cv		
Male Non-English Learner without Disabilities	cv	CV	CV	CV	cv		
African-American	cv	CV	CV	CV	CV		
African-American Students with Disabilities	cv	CV	CV	CV	cv		
African-American Students without Disabilities	cv	CV	CV	CV	cv		
African-American English Learner	CV	CV	CV	cv	CV		
African-American Non-English Learner	CV	CV	CV	CV	CV		
African-American English Learner without Disabilities	CV	CV	CV	CV	CV		
African-American Non-English Learner with Disabilities	CV	CV	cv	CV	CV		
African-American Non-English Learner without Disabilities	CV	CV	CV	cv	CV		
African-American Female	CV	CV	CV	CV	CV		
African-American Female with Disabilities	CV	CV	cv	CV	CV		
African-American Female without Disabilities	cv	cv	cv	cv	cv		

African-American Female Non-English Learner	CV	CV	cv	cv	CV
African-American Female Non-English Learner with Disabilities	cv	CV	CV	CV	cv
African-American Female Non-English Learner without Disabilities	CV	CV	CV	CV	cv
African-American Male	CV	CV	CV	CV	cv
African-American Male with Disabilities	cv	CV	CV	CV	cv
African-American Male without Disabilities	cv	CV	CV	CV	cv
African-American Male English Learner	CV	CV	CV	CV	cv
African-American Male Non-English Learner	cv	CV	CV	CV	cv
African-American Male English Learner without Disabilities	cv	CV	CV	CV	cv
African-American Male Non-English Learner with Disabilities	cv	CV	CV	CV	cv
African-American Male Non-English Learner without Disabilities	CV	CV	CV	CV	cv
Hispanic	CV	CV	CV	CV	cv
Hispanic Students with Disabilities	CV	CV	CV	CV	cv
Hispanic Students without Disabilities	CV	CV	CV	CV	cv
Hispanic English Learner	CV	CV	cv	cv	cv
Hispanic Non-English Learner	CV	CV	cv	cv	cv
Hispanic English Learner with Disabilities	CV	CV	cv	cv	cv
Hispanic English Learner without Disabilities	CV	CV	cv	cv	cv
Hispanic Non-English Learner with Disabilities	CV	cv	cv	cv	CV
Hispanic Non-English Learner without Disabilities	cv	CV	cv	cv	cv
Hispanic Female	CV	cv	cv	cv	CV
Hispanic Female with Disabilities	CV	CV	CV	cv	CV
Hispanic Female without Disabilities	CV	CV	cv	cv	cv
Hispanic Female English Learner	CV	CV	cv	cv	cv
Hispanic Female Non-English Learner	CV	CV	CV	CV	cv
Hispanic Female English Learner with Disabilities	cv	CV	CV	CV	cv
Hispanic Female English Learner without Disabilities	CV	CV	cv	cv	cv
Hispanic Female Non-English Learner with Disabilities	CV	CV	CV	CV	cv
Hispanic Female Non-English Learner without Disabilities	CV	CV	CV	CV	cv
Hispanic Male	cv	CV	CV	CV	cv
Hispanic Male without Disabilities	CV	CV	CV	cv	CV
Hispanic Male English Learner	CV	CV	cv	cv	cv
Hispanic Male Non-English Learner	CV	CV	cv	cv	cv
Hispanic Male English Learner without Disabilities	CV	CV	CV	CV	cv
Hispanic Male Non-English Learner without Disabilities	cv	cv	cv	cv	CV
Caucasian	CV	CV	CV	CV	cv
Caucasian Students with Disabilities	CV	CV	CV	CV	cv
Caucasian Students without Disabilities	cv	cv	cv	cv	cv
Caucasian Non-English Learner	cv	cv	cv	cv	CV
Caucasian Non-English Learner with Disabilities	CV	CV	CV	CV	cv
Caucasian Non-English Learner without Disabilities	CV	CV	CV	cv	cv
Caucasian Female	cv	CV	cv	cv	CV
Caucasian Female with Disabilities	CV	CV	CV	CV	cv



	2019-2020					
Caucasian Female without Disabilities	cv	cv	cv	cv	cv	
Caucasian Female Non-English Learner	CV	cv	CV	CV	cv	
Caucasian Female Non-English Learner with Disabilities	CV	cv	CV	CV	cv	
Caucasian Female Non-English Learner without Disabilities	CV	cv	CV	CV	cv	
Caucasian Male	CV	cv	CV	CV	cv	
Caucasian Male with Disabilities	CV	cv	CV	CV	cv	
Caucasian Male without Disabilities	CV	cv	CV	CV	cv	
Caucasian Male Non-English Learner	CV	cv	CV	CV	cv	
Caucasian Male Non-English Learner with Disabilities	CV	CV	cv	cv	cv	
Caucasian Male Non-English Learner without Disabilities	CV	cv	CV	CV	cv	



Van Buren School District - 1705000

			2019-2020		
	% Tested	% In Need of Support	% Close	% Ready	% Exceeds
Grade 5 Science					
All	cv	CV	cv	CV	CV
Students with Disabilities	cv	CV	cv	CV	CV
Students without Disabilities	cv	CV	cv	CV	CV
English Learner	cv	CV	cv	CV	CV
Non-English Learner	cv	CV	cv	CV	CV
English Learner Students with Disabilities	cv	CV	cv	CV	CV
English Learner Students without Disabilities	cv	CV	cv	CV	CV
Non-English Learner Students with Disabilities	cv	CV	cv	CV	CV
Non-English Learner Students without Disabilities	cv	CV	cv	CV	CV
Female	cv	CV	cv	CV	CV
Female Students with Disabilities	cv	CV	cv	CV	CV
Female Students without Disabilities	cv	CV	CV	CV	CV
Female English Learner	cv	CV	CV	CV	CV
Female Non-English Learner	cv	CV	cv	CV	CV
Female English Learner with Disabilities	cv	CV	cv	CV	CV
Female English Learner without Disabilities	cv	CV	CV	CV	CV
Female Non-English Learner with Disabilities	cv	CV	cv	CV	CV
Female Non-English Learner without Disabilities	cv	CV	cv	CV	CV
Male	cv	CV	cv	CV	CV
Male Students with Disabilities	cv	CV	CV	CV	CV
Male Students without Disabilities	cv	CV	CV	CV	CV
Male English Learner	cv	CV	cv	CV	CV
Male Non-English Learner	cv	CV	CV	CV	CV
Male English Learner with Disabilities	cv	CV	CV	CV	CV
Male English Learner without Disabilities	cv	CV	CV	CV	CV
Male Non-English Learner with Disabilities	cv	CV	CV	CV	CV
Male Non-English Learner without Disabilities	cv	CV	CV	CV	CV
African-American	cv	CV	CV	CV	CV
African-American Students with Disabilities	cv	CV	CV	CV	CV
African-American Students without Disabilities	cv	CV	CV	CV	CV
African-American English Learner	cv	CV	CV	CV	CV
African-American Non-English Learner	CV	CV	CV	CV	CV
African-American English Learner without Disabilities	CV	CV	CV	CV	CV
African-American Non-English Learner with Disabilities	CV	CV	CV	CV	CV
African-American Non-English Learner without Disabilities	CV	CV	CV	CV	CV
African-American Female	CV	CV	CV	CV	cv
African-American Female with Disabilities	CV	CV	CV	CV	cv
African-American Female without Disabilities	cv	cv	cv	cv	cv

African-American Female Non-English Learner	CV	CV	cv	cv	CV
African-American Female Non-English Learner with Disabilities	cv	CV	CV	CV	cv
African-American Female Non-English Learner without Disabilities	cv	CV	CV	CV	cv
African-American Male	CV	CV	CV	CV	cv
African-American Male with Disabilities	cv	CV	CV	CV	cv
African-American Male without Disabilities	cv	CV	CV	CV	cv
African-American Male English Learner	CV	CV	CV	CV	cv
African-American Male Non-English Learner	CV	CV	CV	CV	cv
African-American Male English Learner without Disabilities	cv	CV	CV	CV	cv
African-American Male Non-English Learner with Disabilities	cv	CV	CV	CV	cv
African-American Male Non-English Learner without Disabilities	CV	CV	CV	CV	cv
Hispanic	CV	CV	cv	cv	cv
Hispanic Students with Disabilities	CV	CV	CV	CV	cv
Hispanic Students without Disabilities	CV	CV	CV	CV	cv
Hispanic English Learner	CV	CV	cv	cv	cv
Hispanic Non-English Learner	CV	CV	cv	cv	cv
Hispanic English Learner with Disabilities	CV	CV	cv	cv	cv
Hispanic English Learner without Disabilities	CV	CV	cv	cv	cv
Hispanic Non-English Learner with Disabilities	cv	cv	cv	cv	CV
Hispanic Non-English Learner without Disabilities	cv	CV	cv	cv	cv
Hispanic Female	cv	cv	cv	cv	CV
Hispanic Female with Disabilities	CV	CV	CV	cv	cv
Hispanic Female without Disabilities	CV	CV	cv	cv	cv
Hispanic Female English Learner	CV	CV	cv	cv	cv
Hispanic Female Non-English Learner	CV	CV	cv	cv	cv
Hispanic Female English Learner with Disabilities	CV	CV	CV	CV	cv
Hispanic Female English Learner without Disabilities	CV	CV	cv	cv	cv
Hispanic Female Non-English Learner with Disabilities	CV	CV	cv	cv	cv
Hispanic Female Non-English Learner without Disabilities	CV	CV	CV	CV	cv
Hispanic Male	CV	CV	CV	CV	cv
Hispanic Male without Disabilities	CV	CV	cv	cv	cv
Hispanic Male English Learner	CV	CV	cv	cv	cv
Hispanic Male Non-English Learner	CV	CV	cv	cv	cv
Hispanic Male English Learner without Disabilities	CV	CV	CV	CV	cv
Hispanic Male Non-English Learner without Disabilities	cv	CV	cv	cv	CV
Caucasian	cv	cv	cv	cv	CV
Caucasian Students with Disabilities	cv	cv	cv	cv	CV
Caucasian Students without Disabilities	CV	CV	CV	cv	cv
Caucasian Non-English Learner	cv	CV	cv	cv	CV
Caucasian Non-English Learner with Disabilities	cv	CV	cv	cv	CV
Caucasian Non-English Learner without Disabilities	cv	CV	cv	cv	CV
Caucasian Female	cv	cv	cv	cv	cv
Caucasian Female with Disabilities	cv	CV	CV	CV	cv



	2019-2020					
Caucasian Female without Disabilities	cv	cv	cv	cv	cv	
Caucasian Female Non-English Learner	cv	cv	CV	CV	CV	
Caucasian Female Non-English Learner with Disabilities	cv	cv	CV	CV	CV	
Caucasian Female Non-English Learner without Disabilities	cv	cv	CV	CV	CV	
Caucasian Male	cv	cv	CV	CV	CV	
Caucasian Male with Disabilities	cv	cv	CV	CV	cv	
Caucasian Male without Disabilities	cv	cv	CV	CV	CV	
Caucasian Male Non-English Learner	cv	cv	CV	CV	cv	
Caucasian Male Non-English Learner with Disabilities	cv	cv	cv	cv	cv	
Caucasian Male Non-English Learner without Disabilities	cv	cv	CV	CV	cv	



Van Buren School District - 1705000

	2019-2020					
	% Tested	% In Need of Support	% Close	% Ready	% Exceeds	
All Grades English Language Arts (ELA)						
All	CV	CV	CV	CV	CV	
Students with Disabilities	CV	CV	CV	CV	CV	
Students without Disabilities	CV	cv	CV	CV	CV	
English Learner	CV	CV	CV	CV	CV	
Non-English Learner	CV	CV	CV	CV	CV	
English Learner Students with Disabilities	CV	CV	CV	CV	CV	
English Learner Students without Disabilities	CV	CV	CV	CV	cv	
Non-English Learner Students with Disabilities	cv	CV	cv	CV	CV	
Non-English Learner Students without Disabilities	cv	CV	cv	CV	CV	
Female	cv	cv	cv	cv	CV	
Female Students with Disabilities	cv	cv	CV	CV	CV	
Female Students without Disabilities	CV	CV	CV	CV	cv	
Female English Learner	CV	CV	CV	CV	CV	
Female Non-English Learner	CV	CV	CV	CV	CV	
Female English Learner with Disabilities	cv	cv	CV	CV	CV	
Female English Learner without Disabilities	CV	cv	cv	cv	CV	
Female Non-English Learner with Disabilities	CV	CV	CV	CV	CV	
Female Non-English Learner without Disabilities	CV	CV	CV	CV	CV	
Male	cv	cv	CV	CV	CV	
Male Students with Disabilities	CV	cv	cv	cv	CV	
Male Students without Disabilities	CV	CV	CV	CV	CV	
Male English Learner	CV	CV	cv	CV	cv	
Male Non-English Learner	CV	cv	cv	cv	CV	
Male English Learner with Disabilities	cv	cv	CV	CV	CV	
Male English Learner without Disabilities	cv	cv	CV	CV	CV	
Male Non-English Learner with Disabilities	cv	cv	CV	CV	CV	
Male Non-English Learner without Disabilities	CV	cv	cv	cv	CV	
African-American	CV	CV	CV	CV	CV	
African-American Students with Disabilities	cv	cv	CV	CV	CV	
African-American Students without Disabilities	cv	cv	CV	CV	CV	
African-American English Learner	cv	cv	cv	cv	cv	
African-American Non-English Learner	CV	cv	CV	CV	cv	
African-American English Learner without Disabilities	CV	cv	CV	CV	cv	
African-American Non-English Learner with Disabilities	CV	cv	CV	CV	cv	
African-American Non-English Learner without Disabilities	CV	CV	CV	CV	CV	
African-American Female	CV	CV	CV	CV	CV	
			01/			
African-American Female with Disabilities	CV	CV	CV	CV	CV	

African-American Female Non-English Learner	cv	cv	cv	cv	cv
African-American Female Non-English Learner with Disabilities	cv	CV	cv	cv	cv
African-American Female Non-English Learner without Disabilities	cv	CV	cv	CV	cv
African-American Male	CV	CV	cv	cv	cv
African-American Male with Disabilities	cv	CV	cv	cv	cv
African-American Male without Disabilities	cv	CV	cv	cv	cv
African-American Male English Learner	CV	CV	cv	cv	cv
African-American Male Non-English Learner	CV	CV	cv	cv	cv
African-American Male English Learner without Disabilities	cv	CV	cv	cv	cv
African-American Male Non-English Learner with Disabilities	cv	CV	cv	cv	cv
African-American Male Non-English Learner without Disabilities	CV	CV	cv	cv	cv
Hispanic	CV	CV	cv	cv	cv
Hispanic Students with Disabilities	CV	CV	cv	cv	cv
Hispanic Students without Disabilities	CV	CV	cv	cv	cv
Hispanic English Learner	CV	cv	CV	CV	cv
Hispanic Non-English Learner	CV	cv	CV	CV	cv
Hispanic English Learner with Disabilities	CV	cv	CV	CV	cv
Hispanic English Learner without Disabilities	CV	cv	CV	CV	cv
Hispanic Non-English Learner with Disabilities	cv	CV	cv	cv	cv
Hispanic Non-English Learner without Disabilities	cv	CV	cv	cv	cv
Hispanic Female	CV	cv	cv	CV	CV
Hispanic Female with Disabilities	CV	CV	cv	cv	cv
Hispanic Female without Disabilities	CV	cv	CV	CV	cv
Hispanic Female English Learner	CV	cv	CV	CV	cv
Hispanic Female Non-English Learner	CV	CV	cv	cv	cv
Hispanic Female English Learner with Disabilities	cv	CV	cv	cv	cv
Hispanic Female English Learner without Disabilities	CV	cv	CV	CV	cv
Hispanic Female Non-English Learner with Disabilities	CV	CV	cv	cv	cv
Hispanic Female Non-English Learner without Disabilities	cv	CV	cv	cv	cv
Hispanic Male	cv	CV	cv	cv	cv
Hispanic Male without Disabilities	CV	CV	cv	cv	cv
Hispanic Male English Learner	CV	CV	cv	cv	cv
Hispanic Male Non-English Learner	cv	CV	cv	cv	cv
Hispanic Male English Learner without Disabilities	cv	CV	cv	cv	cv
Hispanic Male Non-English Learner without Disabilities	CV	cv	CV	CV	cv
Caucasian	CV	CV	cv	cv	cv
Caucasian Students with Disabilities	cv	CV	cv	cv	cv
Caucasian Students without Disabilities	CV	cv	cv	cv	cv
Caucasian Non-English Learner	CV	CV	cv	cv	cv
Caucasian Non-English Learner with Disabilities	CV	CV	cv	cv	cv
Caucasian Non-English Learner without Disabilities	CV	CV	cv	CV	cv
Caucasian Female	cv	cv	CV	CV	cv
Caucasian Female with Disabilities	CV	cv	cv	cv	cv



	2019-2020					
Caucasian Female without Disabilities	cv	cv	cv	cv	cv	
Caucasian Female Non-English Learner	cv	cv	CV	CV	CV	
Caucasian Female Non-English Learner with Disabilities	cv	cv	CV	CV	CV	
Caucasian Female Non-English Learner without Disabilities	cv	cv	CV	CV	CV	
Caucasian Male	cv	cv	CV	CV	CV	
Caucasian Male with Disabilities	cv	cv	CV	CV	cv	
Caucasian Male without Disabilities	cv	cv	CV	CV	CV	
Caucasian Male Non-English Learner	cv	cv	CV	CV	cv	
Caucasian Male Non-English Learner with Disabilities	cv	cv	cv	cv	cv	
Caucasian Male Non-English Learner without Disabilities	cv	cv	CV	CV	cv	



Van Buren School District - 1705000

All Grades Mathematics  All C V CV							
All Grades Mathematics  All C V CV				2019-2020			
All CV CV CV CV CV CV CV CV CV Students with Disabilities CV		% Tested		% Close	% Ready	% Exceeds	
Students with Disabilities	All Grades Mathematics						
Students without Disabilities	All	CV	CV	cv	CV	CV	
English Learner  CV C	Students with Disabilities	cv	CV	CV	CV	CV	
Non-English Learner         CV         CV <td>Students without Disabilities</td> <td>cv</td> <td>CV</td> <td>CV</td> <td>CV</td> <td>CV</td>	Students without Disabilities	cv	CV	CV	CV	CV	
English Learner Students with Disabilities  CV C	English Learner	cv	CV	cv	CV	CV	
English Learner Students without Disabilities         CV	Non-English Learner	cv	CV	cv	CV	cv	
Non-English Learner Students with Disabilities         CV         CV <th< td=""><td>English Learner Students with Disabilities</td><td>cv</td><td>CV</td><td>cv</td><td>CV</td><td>cv</td></th<>	English Learner Students with Disabilities	cv	CV	cv	CV	cv	
Non-English Learner Students without Disabilities         CV	English Learner Students without Disabilities	cv	CV	cv	CV	cv	
Female         CV         CV <th< td=""><td>Non-English Learner Students with Disabilities</td><td>cv</td><td>CV</td><td>cv</td><td>CV</td><td>cv</td></th<>	Non-English Learner Students with Disabilities	cv	CV	cv	CV	cv	
Female Students with Disabilities         CV	Non-English Learner Students without Disabilities	cv	CV	cv	CV	cv	
Female Students without Disabilities         CV	Female	cv	CV	cv	CV	cv	
Female English Learner         CV         CV<	Female Students with Disabilities	cv	CV	CV	CV	CV	
Female Non-English Learner         CV         CV <th< td=""><td>Female Students without Disabilities</td><td>cv</td><td>CV</td><td>CV</td><td>CV</td><td>CV</td></th<>	Female Students without Disabilities	cv	CV	CV	CV	CV	
Female English Learner with Disabilities  CV  CV  CV  CV  CV  CV  CV  CV  CV  C	Female English Learner	cv	CV	CV	CV	CV	
Female English Learner without Disabilities         CV	Female Non-English Learner	cv	CV	CV	CV	CV	
Female Non-English Learner with Disabilities         CV         C	Female English Learner with Disabilities	cv	CV	cv	CV	cv	
Female Non-English Learner without Disabilities  CV	Female English Learner without Disabilities	cv	CV	cv	CV	cv	
Male Students with Disabilities CV CV CV CV CV CV CV CV Male Students with Disabilities CV CV CV CV CV CV CV CV CV Male Students without Disabilities CV CV CV CV CV CV CV CV CV Male English Learner CV Male English Learner CV Male English Learner with Disabilities CV Male Ron-English Learner without Disabilities CV	Female Non-English Learner with Disabilities	cv	CV	CV	CV	CV	
Male Students with Disabilities  CV CV CV CV CV CV  Male Students without Disabilities  CV CV CV CV CV CV  Male English Learner  CV CV CV CV CV CV  Male English Learner  CV CV CV CV CV CV  Male English Learner with Disabilities  CV CV CV CV CV CV CV  Male English Learner with Disabilities  CV CV CV CV CV CV CV  Male English Learner with Disabilities  CV CV CV CV CV CV CV  Male Non-English Learner with Disabilities  CV CV CV CV CV CV CV  Male Non-English Learner without Disabilities  CV CV CV CV CV CV CV  African-American  CV CV CV CV CV CV CV  African-American Students with Disabilities  CV CV CV CV CV CV CV  African-American Students without Disabilities  CV CV CV CV CV CV CV  African-American English Learner  CV CV CV CV CV CV CV  African-American English Learner  CV CV CV CV CV CV CV  African-American Non-English Learner  CV CV CV CV CV CV CV  African-American Non-English Learner without Disabilities  CV CV CV CV CV CV CV  African-American Non-English Learner without Disabilities  CV CV CV CV CV CV CV  African-American Non-English Learner without Disabilities  CV CV CV CV CV CV CV  African-American Non-English Learner without Disabilities  CV CV CV CV CV CV CV  African-American Non-English Learner without Disabilities  CV CV CV CV CV CV CV  African-American Non-English Learner without Disabilities  CV CV CV CV CV CV CV  African-American Female  CV CV CV CV CV CV CV  African-American Female  CV CV CV CV CV CV CV	Female Non-English Learner without Disabilities	CV	CV	cv	CV	CV	
Male Students without Disabilities  CV CV CV CV CV CV  Male English Learner  CV CV CV CV CV CV  Male Non-English Learner  CV CV CV CV CV CV  Male English Learner with Disabilities  CV CV CV CV CV CV  Male English Learner without Disabilities  CV CV CV CV CV CV CV  Male Non-English Learner with Disabilities  CV CV CV CV CV CV CV  Male Non-English Learner without Disabilities  CV CV CV CV CV CV CV  Male Non-English Learner without Disabilities  CV CV CV CV CV CV CV  African-American  CV CV CV CV CV CV CV  African-American Students with Disabilities  CV CV CV CV CV CV CV  African-American Students without Disabilities  CV CV CV CV CV CV CV  African-American English Learner  CV CV CV CV CV CV CV  African-American Non-English Learner  CV CV CV CV CV CV CV  African-American Non-English Learner with Disabilities  CV CV CV CV CV CV CV  African-American Non-English Learner with Disabilities  CV CV CV CV CV CV CV  African-American Non-English Learner with Disabilities  CV CV CV CV CV CV CV  African-American Non-English Learner with Disabilities  CV CV CV CV CV CV CV  African-American Non-English Learner with Disabilities  CV CV CV CV CV CV CV CV  African-American Non-English Learner with Disabilities  CV CV CV CV CV CV CV CV  African-American Female  CV CV CV CV CV CV CV CV  African-American Female  CV CV CV CV CV CV CV CV  African-American Female	Male	cv	CV	cv	CV	CV	
Male English Learner  CV CV CV CV CV CV  Male Non-English Learner  CV CV CV CV CV CV  Male English Learner with Disabilities  CV CV CV CV CV CV  Male English Learner without Disabilities  CV CV CV CV CV CV  Male English Learner with Disabilities  CV CV CV CV CV CV  Male Non-English Learner with Disabilities  CV CV CV CV CV CV  Male Non-English Learner without Disabilities  CV CV CV CV CV CV CV  African-American  CV CV CV CV CV CV CV  African-American Students with Disabilities  CV CV CV CV CV CV CV  African-American Students without Disabilities  CV CV CV CV CV CV CV  African-American English Learner  CV CV CV CV CV CV CV  African-American Non-English Learner  CV CV CV CV CV CV CV  African-American Non-English Learner without Disabilities  CV CV CV CV CV CV CV  African-American Non-English Learner without Disabilities  CV CV CV CV CV CV CV  African-American Non-English Learner without Disabilities  CV CV CV CV CV CV CV  African-American Non-English Learner without Disabilities  CV CV CV CV CV CV CV  African-American Non-English Learner without Disabilities  CV CV CV CV CV CV CV  African-American Non-English Learner without Disabilities  CV CV CV CV CV CV CV  African-American Female  CV CV CV CV CV CV CV CV  African-American Female  CV CV CV CV CV CV CV  CV CV CV CV  African-American Female	Male Students with Disabilities	cv	CV	cv	CV	CV	
Male Non-English Learner  CV CV CV CV CV  Male English Learner with Disabilities  CV CV CV CV CV  Male English Learner without Disabilities  CV CV CV CV CV CV  Male English Learner without Disabilities  CV CV CV CV CV CV  Male Non-English Learner with Disabilities  CV CV CV CV CV CV  Male Non-English Learner without Disabilities  CV CV CV CV CV CV  African-American  CV CV CV CV CV CV  African-American Students with Disabilities  CV CV CV CV CV CV  African-American Students without Disabilities  CV CV CV CV CV CV  African-American English Learner  CV CV CV CV CV CV  African-American Non-English Learner  CV CV CV CV CV CV  African-American English Learner without Disabilities  CV CV CV CV CV CV  African-American Non-English Learner with Disabilities  CV CV CV CV CV CV  African-American Non-English Learner with Disabilities  CV CV CV CV CV CV CV  African-American Non-English Learner without Disabilities  CV CV CV CV CV CV CV  African-American Non-English Learner without Disabilities  CV CV CV CV CV CV CV  African-American Non-English Learner without Disabilities  CV CV CV CV CV CV CV  African-American Non-English Learner without Disabilities  CV CV CV CV CV CV CV  African-American Female  CV CV CV CV CV CV CV  CV CV CV CV  African-American Female  CV CV CV CV CV CV CV  CV CV CV CV  African-American Female with Disabilities  CV CV CV CV CV CV CV	Male Students without Disabilities	cv	CV	CV	CV	CV	
Male English Learner with Disabilities  CV CV CV CV CV  Male English Learner without Disabilities  CV CV CV CV CV  Male Non-English Learner with Disabilities  CV CV CV CV CV  Male Non-English Learner without Disabilities  CV CV CV CV CV CV  African-American  CV CV CV CV CV CV  African-American Students with Disabilities  CV CV CV CV CV CV  African-American Students without Disabilities  CV CV CV CV CV CV  African-American English Learner  CV CV CV CV CV CV  African-American English Learner  CV CV CV CV CV CV  African-American Non-English Learner  CV CV CV CV CV CV  African-American Non-English Learner without Disabilities  CV CV CV CV CV CV  African-American Non-English Learner with Disabilities  CV CV CV CV CV CV  African-American Non-English Learner with Disabilities  CV CV CV CV CV CV  African-American Non-English Learner without Disabilities  CV CV CV CV CV CV  African-American Non-English Learner without Disabilities  CV CV CV CV CV CV  African-American Non-English Learner without Disabilities  CV CV CV CV CV CV CV  African-American Female  CV CV CV CV CV CV CV  CV CV CV CV  African-American Female  CV CV CV CV CV CV CV  CV CV CV CV  African-American Female	Male English Learner	CV	CV	cv	CV	CV	
Male English Learner without Disabilities  CV CV CV CV CV CV  Male Non-English Learner with Disabilities  CV CV CV CV CV CV  Male Non-English Learner without Disabilities  CV CV CV CV CV CV  African-American  CV CV CV CV CV CV  African-American Students with Disabilities  CV CV CV CV CV CV  African-American Students without Disabilities  CV CV CV CV CV CV  African-American English Learner  CV CV CV CV CV CV  African-American Non-English Learner  CV CV CV CV CV CV  African-American English Learner without Disabilities  CV CV CV CV CV CV  African-American Non-English Learner without Disabilities  CV CV CV CV CV CV  African-American Non-English Learner with Disabilities  CV CV CV CV CV CV  African-American Non-English Learner without Disabilities  CV CV CV CV CV CV  African-American Non-English Learner without Disabilities  CV CV CV CV CV CV CV  African-American Female  CV CV CV CV CV CV CV  CV CV CV CV  African-American Female  CV CV CV CV CV CV CV CV  CV CV CV CV CV  African-American Female  CV CV CV CV CV CV CV CV  African-American Female with Disabilities  CV CV CV CV CV CV CV  African-American Female with Disabilities	Male Non-English Learner	cv	CV	cv	CV	cv	
Male Non-English Learner with Disabilities  CV  CV  CV  CV  CV  CV  CV  CV  CV  C	Male English Learner with Disabilities	cv	CV	cv	CV	cv	
Male Non-English Learner without Disabilities  CV  CV  CV  CV  CV  CV  CV  CV  CV  C	Male English Learner without Disabilities	cv	CV	cv	CV	cv	
African-American  CV CV CV CV CV  African-American Students with Disabilities  CV CV CV CV CV  African-American Students without Disabilities  CV CV CV CV CV  African-American English Learner  CV CV CV CV CV  African-American English Learner  CV CV CV CV CV  African-American English Learner  CV CV CV CV CV CV  African-American English Learner without Disabilities  CV CV CV CV CV CV  African-American Non-English Learner with Disabilities  CV CV CV CV CV CV  African-American Non-English Learner without Disabilities  CV CV CV CV CV CV  African-American Non-English Learner without Disabilities  CV CV CV CV CV CV  African-American Female  CV CV CV CV CV CV CV  African-American Female  CV CV CV CV CV CV CV	Male Non-English Learner with Disabilities	cv	CV	cv	CV	cv	
African-American Students with Disabilities  CV  CV  CV  CV  CV  CV  CV  CV  CV  C	Male Non-English Learner without Disabilities	cv	CV	cv	CV	CV	
African-American Students without Disabilities  CV  CV  CV  CV  CV  CV  CV  CV  CV  C	African-American	cv	CV	cv	CV	CV	
African-American English Learner  CV CV CV CV CV CV  African-American Non-English Learner  CV CV CV CV CV CV  African-American English Learner without Disabilities  CV CV CV CV CV  African-American Non-English Learner with Disabilities  CV CV CV CV CV  African-American Non-English Learner without Disabilities  CV CV CV CV CV  African-American Female  CV CV CV CV CV CV  African-American Female  CV CV CV CV CV CV  CV CV CV CV  CV CV CV CV	African-American Students with Disabilities	cv	CV	cv	CV	cv	
African-American Non-English Learner  CV CV CV CV CV CV  African-American English Learner without Disabilities  CV CV CV CV CV  African-American Non-English Learner with Disabilities  CV CV CV CV CV  African-American Non-English Learner without Disabilities  CV CV CV CV CV  African-American Female  CV CV CV CV CV CV  CV CV CV  CV CV CV  CV CV CV  CV CV CV  CV CV CV CV  CV CV CV CV  CV CV CV CV CV	African-American Students without Disabilities	cv	CV	cv	CV	CV	
African-American English Learner without Disabilities CV CV CV CV CV  African-American Non-English Learner with Disabilities CV CV CV CV CV  African-American Non-English Learner without Disabilities CV CV CV CV CV  African-American Female CV CV CV CV CV CV CV  African-American Female with Disabilities CV CV CV CV CV CV CV	African-American English Learner	cv	CV	cv	CV	CV	
African-American English Learner without Disabilities CV CV CV CV CV  African-American Non-English Learner with Disabilities CV CV CV CV CV  African-American Non-English Learner without Disabilities CV CV CV CV CV  African-American Female CV CV CV CV CV CV CV  African-American Female with Disabilities CV CV CV CV CV CV CV	African-American Non-English Learner	cv	CV	CV	CV	CV	
African-American Non-English Learner with Disabilities CV CV CV CV CV  African-American Non-English Learner without Disabilities CV CV CV CV CV  African-American Female CV CV CV CV CV CV  African-American Female with Disabilities CV CV CV CV CV CV	•	cv	CV	CV	CV	CV	
African-American Non-English Learner without Disabilities CV CV CV CV CV CV African-American Female CV	•	cv	CV	CV	CV	CV	
African-American Female CV CV CV CV CV CV African-American Female with Disabilities CV CV CV CV CV CV	•	cv	CV	cv	CV	CV	
	•	CV	CV	CV	CV	CV	
	African-American Female with Disabilities	CV	CV	CV	CV	CV	
Atrican-American Female Without Disabilities CV CV CV CV CV	African-American Female without Disabilities	CV	CV	CV	CV	CV	

African-American Female Non-English Learner	cv	cv	cv	cv	cv
African-American Female Non-English Learner with Disabilities	cv	CV	cv	cv	cv
African-American Female Non-English Learner without Disabilities	cv	CV	cv	CV	cv
African-American Male	CV	CV	cv	cv	cv
African-American Male with Disabilities	CV	CV	cv	CV	cv
African-American Male without Disabilities	CV	cv	cv	CV	cv
African-American Male English Learner	CV	cv	cv	CV	cv
African-American Male Non-English Learner	CV	cv	cv	CV	cv
African-American Male English Learner without Disabilities	CV	cv	cv	CV	cv
African-American Male Non-English Learner with Disabilities	CV	cv	cv	CV	cv
African-American Male Non-English Learner without Disabilities	CV	cv	cv	CV	cv
Hispanic	CV	cv	cv	CV	cv
Hispanic Students with Disabilities	CV	cv	cv	CV	cv
Hispanic Students without Disabilities	CV	cv	cv	CV	cv
Hispanic English Learner	CV	cv	CV	cv	cv
Hispanic Non-English Learner	CV	cv	CV	cv	cv
Hispanic English Learner with Disabilities	CV	cv	CV	cv	cv
Hispanic English Learner without Disabilities	CV	cv	CV	cv	cv
Hispanic Non-English Learner with Disabilities	cv	cv	cv	cv	cv
Hispanic Non-English Learner without Disabilities	cv	cv	cv	cv	cv
Hispanic Female	CV	cv	CV	cv	cv
Hispanic Female with Disabilities	CV	CV	cv	cv	cv
Hispanic Female without Disabilities	CV	cv	CV	cv	cv
Hispanic Female English Learner	CV	cv	CV	cv	cv
Hispanic Female Non-English Learner	CV	cv	cv	CV	cv
Hispanic Female English Learner with Disabilities	CV	CV	cv	CV	cv
Hispanic Female English Learner without Disabilities	CV	cv	CV	cv	cv
Hispanic Female Non-English Learner with Disabilities	CV	cv	cv	CV	cv
Hispanic Female Non-English Learner without Disabilities	CV	CV	cv	CV	cv
Hispanic Male	CV	CV	cv	CV	cv
Hispanic Male without Disabilities	CV	CV	cv	cv	cv
Hispanic Male English Learner	CV	cv	cv	CV	cv
Hispanic Male Non-English Learner	CV	cv	cv	CV	cv
Hispanic Male English Learner without Disabilities	cv	CV	cv	cv	cv
Hispanic Male Non-English Learner without Disabilities	CV	CV	cv	cv	cv
Caucasian	CV	CV	cv	cv	cv
Caucasian Students with Disabilities	cv	CV	cv	cv	cv
Caucasian Students without Disabilities	CV	CV	cv	cv	cv
Caucasian Non-English Learner	CV	CV	cv	cv	cv
Caucasian Non-English Learner with Disabilities	cv	CV	cv	cv	cv
Caucasian Non-English Learner without Disabilities	cv	CV	cv	cv	cv
Caucasian Female	CV	CV	cv	cv	cv
Caucasian Female with Disabilities	cv	CV	cv	CV	cv



	2019-2020					
Caucasian Female without Disabilities	cv	cv	cv	cv	cv	
Caucasian Female Non-English Learner	CV	cv	cv	CV	cv	
Caucasian Female Non-English Learner with Disabilities	CV	cv	CV	CV	cv	
Caucasian Female Non-English Learner without Disabilities	CV	cv	CV	CV	cv	
Caucasian Male	CV	cv	CV	CV	cv	
Caucasian Male with Disabilities	CV	cv	cv	CV	cv	
Caucasian Male without Disabilities	CV	cv	CV	CV	cv	
Caucasian Male Non-English Learner	CV	cv	cv	CV	cv	
Caucasian Male Non-English Learner with Disabilities	CV	cv	cv	CV	cv	
Caucasian Male Non-English Learner without Disabilities	CV	cv	cv	CV	cv	



Van Buren School District - 1705000

MODULE: Crosstab - ACT Aspire

			2019-2020		
	% Tested	% In Need of Support	% Close	% Ready	% Exceeds
All Grades Science					
All	cv	CV	cv	CV	cv
Students with Disabilities	cv	CV	cv	CV	cv
Students without Disabilities	CV	CV	cv	CV	CV
English Learner	cv	CV	cv	cv	cv
Non-English Learner	CV	CV	cv	CV	CV
English Learner Students with Disabilities	CV	CV	cv	CV	CV
English Learner Students without Disabilities	cv	CV	CV	CV	CV
Non-English Learner Students with Disabilities	CV	CV	cv	CV	CV
Non-English Learner Students without Disabilities	CV	CV	cv	CV	CV
Female	CV	CV	cv	CV	CV
Female Students with Disabilities	cv	CV	cv	CV	CV
Female Students without Disabilities	cv	CV	cv	CV	cv
Female English Learner	CV	CV	cv	CV	CV
Female Non-English Learner	CV	CV	cv	CV	CV
Female English Learner with Disabilities	cv	CV	CV	CV	CV
Female English Learner without Disabilities	cv	CV	cv	CV	cv
Female Non-English Learner with Disabilities	cv	CV	cv	CV	CV
Female Non-English Learner without Disabilities	cv	CV	CV	CV	CV
Male	cv	CV	CV	CV	CV
Male Students with Disabilities	CV	CV	cv	CV	CV
Male Students without Disabilities	cv	CV	cv	CV	CV
Male English Learner	cv	CV	cv	CV	CV
Male Non-English Learner	cv	CV	CV	CV	CV
Male English Learner with Disabilities	cv	CV	CV	CV	CV
Male English Learner without Disabilities	cv	CV	CV	CV	CV
Male Non-English Learner with Disabilities	cv	CV	CV	CV	CV
Male Non-English Learner without Disabilities	cv	CV	CV	CV	cv
African-American	cv	CV	CV	CV	CV
African-American Students with Disabilities	cv	CV	CV	CV	CV
African-American Students without Disabilities	cv	CV	cv	CV	CV
African-American English Learner	cv	CV	CV	CV	CV
African-American Non-English Learner	CV	CV	cv	CV	CV
African-American English Learner without Disabilities	cv	CV	CV	CV	cv
African-American Non-English Learner with Disabilities	cv	CV	CV	CV	cv
African-American Non-English Learner without Disabilities	cv	CV	CV	CV	cv
African-American Female	cv	CV	cv	CV	CV
African-American Female with Disabilities	cv	CV	CV	CV	cv
African-American Female without Disabilities	cv	CV	cv	CV	CV

James R. Tate Elem. School - 1705029

			2019-20	20	
African-American Female Non-English Learner	cv	cv	cv	cv	cv
African-American Female Non-English Learner with Disabilities	CV	cv	cv	cv	cv
African-American Female Non-English Learner without Disabilities	cv	cv	cv	cv	cv
African-American Male	CV	cv	cv	cv	cv
African-American Male with Disabilities	CV	cv	cv	cv	cv
African-American Male without Disabilities	CV	cv	cv	cv	cv
African-American Male English Learner	CV	cv	cv	cv	cv
African-American Male Non-English Learner	CV	cv	cv	cv	cv
African-American Male English Learner without Disabilities	CV	cv	cv	cv	cv
African-American Male Non-English Learner with Disabilities	CV	cv	cv	cv	cv
African-American Male Non-English Learner without Disabilities	CV	cv	cv	cv	cv
Hispanic	CV	cv	cv	cv	cv
Hispanic Students with Disabilities	CV	cv	cv	cv	cv
Hispanic Students without Disabilities	CV	cv	cv	cv	cv
Hispanic English Learner	cv	CV	CV	CV	cv
Hispanic Non-English Learner	cv	CV	CV	CV	cv
Hispanic English Learner with Disabilities	cv	CV	CV	CV	cv
Hispanic English Learner without Disabilities	cv	CV	CV	CV	cv
Hispanic Non-English Learner with Disabilities	CV	cv	cv	cv	cv
Hispanic Non-English Learner without Disabilities	CV	cv	cv	cv	cv
Hispanic Female	cv	CV	cv	cv	cv
Hispanic Female with Disabilities	CV	cv	cv	cv	cv
Hispanic Female without Disabilities	cv	CV	CV	CV	cv
Hispanic Female English Learner	cv	CV	CV	CV	cv
Hispanic Female Non-English Learner	CV	cv	cv	cv	cv
Hispanic Female English Learner with Disabilities	CV	cv	cv	cv	cv
Hispanic Female English Learner without Disabilities	cv	CV	CV	CV	cv
Hispanic Female Non-English Learner with Disabilities	CV	cv	cv	cv	cv
Hispanic Female Non-English Learner without Disabilities	CV	cv	cv	cv	cv
Hispanic Male	CV	cv	cv	cv	cv
Hispanic Male without Disabilities	CV	cv	cv	cv	cv
Hispanic Male English Learner	cv	CV	CV	CV	cv
Hispanic Male Non-English Learner	cv	CV	CV	CV	cv
Hispanic Male English Learner without Disabilities	CV	cv	cv	CV	cv
Hispanic Male Non-English Learner without Disabilities	cv	cv	CV	CV	cv
Caucasian	CV	cv	cv	CV	cv
Caucasian Students with Disabilities	CV	cv	cv	CV	cv
Caucasian Students without Disabilities	cv	cv	CV	CV	cv
Caucasian Non-English Learner	cv	cv	CV	CV	cv
Caucasian Non-English Learner with Disabilities	CV	cv	cv	CV	cv
Caucasian Non-English Learner without Disabilities	cv	cv	cv	cv	cv
Caucasian Female	cv	cv	CV	CV	cv
Caucasian Female with Disabilities	cv	CV	cv	cv	cv



	2019-2020					
Caucasian Female without Disabilities	cv	cv	cv	cv	cv	
Caucasian Female Non-English Learner	cv	cv	CV	CV	CV	
Caucasian Female Non-English Learner with Disabilities	cv	cv	CV	CV	CV	
Caucasian Female Non-English Learner without Disabilities	cv	cv	CV	CV	CV	
Caucasian Male	cv	cv	CV	CV	CV	
Caucasian Male with Disabilities	cv	cv	CV	CV	cv	
Caucasian Male without Disabilities	cv	cv	CV	CV	CV	
Caucasian Male Non-English Learner	cv	cv	CV	CV	cv	
Caucasian Male Non-English Learner with Disabilities	cv	cv	cv	CV	cv	
Caucasian Male Non-English Learner without Disabilities	cv	cv	CV	CV	cv	



2019-2020 LEA# 1705029

James R. Tate Elem. School - 1705029

Van Buren School District - 1705000

**MODULE: Crosstab - Graduation Rates** 

	2019-2020
Four Year Graduation Rates	
Four Year Graduation Rates are not available.	



2019-2020 LEA# 1705029

James R. Tate Elem. School - 1705029

Van Buren School District - 1705000

**MODULE: Crosstab - Graduation Rates** 

	2019-2020
Five Year Graduation Rates	
Five Year Graduation Rates are not available.	



Van Buren School District - 1705000

MODULE: Crosstab - Growth

			2040	9-2020		
	Mean Math VAS	Mean ELA VAS	Mean Content VAS	Mean Science VAS	Mean ELP VAS	Mean Content w/ELP VAS
Grade 1						
All	CV	CV	CV	cv	CV	CV
Students with Disabilities	CV	CV	CV	cv	CV	CV
Students without Disabilities	CV	CV	CV	cv	CV	CV
English Learner	CV	CV	CV	CV	CV	CV
Non-English Learner	CV	CV	CV	CV	CV	CV
English Learner Students with Disabilities	CV	CV	CV	CV	CV	CV
English Learner Students without Disabilities	CV	CV	CV	CV	CV	CV
Non-English Learner Students with Disabilities	CV	CV	CV	CV	CV	CV
Non-English Learner Students without Disabilities	CV	CV	CV	CV	CV	CV
Female	CV	CV	CV	CV	CV	CV
Female Students with Disabilities	CV	CV	CV	CV	CV	CV
Female Students without Disabilities	CV	cv	CV	CV	CV	CV
Female English Learner	CV	CV	CV	CV	CV	CV
Female Non-English Learner	CV	CV	CV	CV	CV	CV
Female English Learner with Disabilities	CV	CV	CV	CV	CV	CV
Female English Learner without Disabilities	CV	CV	CV	CV	CV	CV
Female Non-English Learner with Disabilities	cv	cv	cv	cv	CV	CV
Female Non-English Learner without Disabilities	CV	CV	CV	CV	CV	CV
Male	CV	CV	CV	CV	CV	CV
Male Students with Disabilities	CV	cv	CV	CV	CV	CV
Male Students without Disabilities	CV	CV	CV	CV	CV	CV
Male English Learner	CV	CV	CV	CV	CV	CV
Male Non-English Learner	CV	CV	CV	CV	CV	CV
Male English Learner with Disabilities	CV	CV	CV	CV	CV	CV
Male English Learner without Disabilities	CV	CV	CV	CV	CV	CV
Male Non-English Learner with Disabilities	CV	CV	CV	CV	CV	CV
Male Non-English Learner without Disabilities	CV	CV	CV	CV	CV	CV
African-American	CV	CV	CV	CV	CV	CV
African-American Students with Disabilities	CV	CV	CV	CV	CV	CV
African-American Students without Disabilities	cv	cv	cv	CV	cv	CV
African-American English Learner	CV	CV	CV	CV	CV	CV
African-American Non-English Learner	CV	CV	CV	CV	CV	CV
African-American English Learner without Disabilities	cv	cv	cv	cv	CV	CV
African-American Non-English Learner with Disabilities	CV	CV	CV	CV	CV	CV
African-American Non-English Learner without Disabilities	CV	cv	cv	CV	CV	CV
African-American Female	CV	CV	CV	cv	CV	CV
African-American Female with Disabilities	cv	CV	cv	cv	cv	cv

			20	19-2020		
African-American Female without Disabilities	cv	cv	cv	cv	cv	cv
African-American Female Non-English Learner	CV	cv	cv	cv	cv	cv
African-American Female Non-English Learner with Disabilities	cv	CV	cv	cv	cv	cv
African-American Female Non-English Learner without Disabilities	CV	cv	cv	cv	cv	cv
African-American Male	CV	cv	cv	cv	cv	cv
African-American Male with Disabilities	cv	CV	cv	cv	cv	cv
African-American Male without Disabilities	CV	cv	cv	cv	cv	cv
African-American Male English Learner	cv	cv	cv	cv	cv	cv
African-American Male Non-English Learner	cv	cv	CV	cv	cv	cv
African-American Male English Learner without Disabilities	cv	cv	cv	cv	cv	cv
African-American Male Non-English Learner with Disabilities	cv	cv	CV	cv	cv	cv
African-American Male Non-English Learner without Disabilities	CV	CV	CV	CV	CV	cv
Hispanic	CV	CV	CV	CV	CV	cv
Hispanic Students with Disabilities	cv	cv	CV	CV	cv	CV
Hispanic Students without Disabilities	cv	cv	cv	cv	cv	cv
Hispanic English Learner	cv	cv	CV	cv	cv	cv
Hispanic Non-English Learner	cv	cv	CV	cv	cv	cv
Hispanic English Learner with Disabilities	cv	cv	cv	cv	cv	cv
Hispanic English Learner without Disabilities	cv	cv	CV	cv	cv	cv
Hispanic Non-English Learner with Disabilities	CV	CV	CV	CV	CV	cv
Hispanic Non-English Learner without Disabilities	cv	cv	cv	cv	cv	cv
Hispanic Female	CV	CV	CV	CV	CV	cv
Hispanic Female with Disabilities	cv	CV	cv	cv	CV	cv
Hispanic Female without Disabilities	cv	CV	cv	cv	CV	cv
Hispanic Female English Learner	CV	CV	cv	cv	CV	cv
Hispanic Female Non-English Learner	CV	CV	cv	cv	cv	cv
Hispanic Female English Learner with Disabilities	CV	CV	cv	cv	cv	cv
Hispanic Female English Learner without Disabilities	CV	CV	cv	cv	cv	cv
Hispanic Female Non-English Learner with Disabilities	cv	CV	cv	cv	CV	cv
Hispanic Female Non-English Learner without Disabilities	cv	CV	cv	cv	CV	cv
Hispanic Male	cv	CV	cv	cv	CV	cv
Hispanic Male without Disabilities	cv	CV	cv	cv	CV	cv
Hispanic Male English Learner	CV	CV	cv	cv	cv	cv
Hispanic Male Non-English Learner	cv	CV	cv	cv	CV	cv
Hispanic Male English Learner without Disabilities	CV	cv	CV	cv	cv	CV
Hispanic Male Non-English Learner without Disabilities	CV	cv	CV	cv	cv	cv
Caucasian	CV	cv	CV	cv	cv	CV
Caucasian Students with Disabilities	cv	CV	cv	cv	CV	cv
Caucasian Students without Disabilities	CV	cv	CV	cv	cv	CV
Caucasian Non-English Learner	CV	cv	CV	cv	cv	CV
Caucasian Non-English Learner with Disabilities	CV	cv	CV	cv	cv	CV
Caucasian Non-English Learner without Disabilities	CV	cv	CV	cv	cv	CV
Caucasian Female	CV	cv	CV	cv	cv	CV
Caucasian Female with Disabilities	CV	CV	CV	CV	cv	cv

			201	9-2020		
Caucasian Female without Disabilities	cv	cv	cv	cv	cv	CV
Caucasian Female Non-English Learner	CV	CV	cv	CV	CV	cv
Caucasian Female Non-English Learner with Disabilities	CV	CV	cv	CV	CV	cv
Caucasian Female Non-English Learner without Disabilities	CV	CV	cv	CV	CV	cv
Caucasian Male	CV	cv	cv	cv	cv	cv
Caucasian Male with Disabilities	CV	CV	cv	cv	cv	CV
Caucasian Male without Disabilities	CV	cv	cv	cv	cv	CV
Caucasian Male Non-English Learner	CV	cv	cv	cv	cv	cv
Caucasian Male Non-English Learner with Disabilities	CV	cv	cv	cv	cv	CV
Caucasian Male Non-English Learner without Disabilities	CV	cv	cv	cv	cv	CV
	Mean Math VAS	Mean ELA VAS	Mean Content VAS	Mean Science VAS	Mean ELP VAS	Mean Content w/ELP VAS
Grade 2						
All	CV	CV	CV	CV	CV	CV
Students with Disabilities	CV	CV	CV	CV	CV	cv
Students without Disabilities	CV	CV	CV	CV	CV	cv
English Learner	CV	cv	cv	cv	cv	CV
Non-English Learner	CV	cv	cv	cv	cv	CV
English Learner Students with Disabilities	CV	CV	cv	cv	cv	cv
English Learner Students without Disabilities	CV	CV	cv	cv	cv	cv
Non-English Learner Students with Disabilities	CV	CV	cv	CV	cv	CV
Non-English Learner Students without Disabilities	CV	CV	cv	cv	cv	cv
Female	CV	CV	CV	CV	CV	cv
Female Students with Disabilities	CV	CV	CV	CV	CV	CV
Female Students without Disabilities	CV	cv	cv	cv	cv	CV
Female English Learner	CV	CV	CV	CV	CV	cv
Female Non-English Learner	CV	CV	CV	CV	CV	cv
Female English Learner with Disabilities	CV	CV	CV	CV	CV	cv
Female English Learner without Disabilities	CV	cv	cv	cv	cv	CV
Female Non-English Learner with Disabilities	CV	CV	CV	CV	CV	CV
Female Non-English Learner without Disabilities	CV	CV	CV	CV	CV	cv
Male	CV	CV	cv	CV	cv	CV
Male Students with Disabilities	CV	CV	CV	CV	CV	CV
Male Students without Disabilities	CV	CV	CV	CV	CV	CV
Male English Learner	CV	CV	CV	CV	CV	CV
Male Non-English Learner	CV	CV	cv	cv	cv	cv
Male English Learner with Disabilities	CV	cv	CV	cv	cv	CV
Male English Learner without Disabilities	CV	cv	CV	cv	cv	CV
Male Non-English Learner with Disabilities	CV	cv	cv	cv	cv	CV
Male Non-English Learner without Disabilities	CV	cv	CV	cv	cv	CV
African-American	CV	cv	CV	cv	cv	CV
African-American Students with Disabilities	CV	cv	cv	CV	cv	CV
African-American Students without Disabilities	CV	CV	CV	CV	CV	CV

				2019-2020		
African-American English Learner	cv	cv	cv	cv	cv	CV
African-American Non-English Learner	cv	cv	cv	cv	cv	cv
African-American English Learner without Disabilities	cv	cv	cv	cv	cv	cv
African-American Non-English Learner with Disabilities	cv	cv	cv	cv	cv	cv
African-American Non-English Learner without Disabilities	cv	cv	cv	cv	cv	cv
African-American Female	cv	cv	cv	cv	cv	cv
African-American Female with Disabilities	cv	cv	cv	cv	cv	cv
African-American Female without Disabilities	cv	cv	cv	cv	cv	cv
African-American Female Non-English Learner	cv	cv	cv	cv	cv	cv
African-American Female Non-English Learner with Disabilities	cv	cv	cv	cv	cv	cv
African-American Female Non-English Learner without Disabilities	cv	cv	cv	cv	cv	cv
African-American Male	cv	cv	cv	cv	cv	cv
African-American Male with Disabilities	cv	cv	cv	cv	cv	cv
African-American Male without Disabilities	cv	cv	cv	cv	cv	cv
African-American Male English Learner	cv	CV	cv	cv	CV	cv
African-American Male Non-English Learner	cv	cv	cv	cv	cv	cv
African-American Male English Learner without Disabilities	cv	cv	cv	cv	cv	cv
African-American Male Non-English Learner with Disabilities	cv	CV	cv	cv	CV	cv
African-American Male Non-English Learner without Disabilities	cv	cv	cv	cv	cv	cv
Hispanic	cv	cv	cv	cv	cv	cv
Hispanic Students with Disabilities	cv	CV	cv	cv	cv	cv
Hispanic Students without Disabilities	cv	cv	cv	cv	cv	cv
Hispanic English Learner	cv	cv	cv	cv	cv	cv
Hispanic Non-English Learner	cv	cv	cv	cv	cv	cv
Hispanic English Learner with Disabilities	cv	cv	cv	cv	cv	cv
Hispanic English Learner without Disabilities	cv	cv	cv	cv	cv	cv
Hispanic Non-English Learner with Disabilities	cv	cv	cv	cv	cv	cv
Hispanic Non-English Learner without Disabilities	cv	cv	cv	cv	cv	cv
Hispanic Female	cv	cv	cv	cv	cv	cv
Hispanic Female with Disabilities	cv	cv	cv	cv	cv	cv
Hispanic Female without Disabilities	cv	cv	cv	cv	cv	cv
Hispanic Female English Learner	cv	cv	cv	cv	cv	cv
Hispanic Female Non-English Learner	cv	cv	cv	cv	cv	cv
Hispanic Female English Learner with Disabilities	cv	cv	cv	cv	cv	cv
Hispanic Female English Learner without Disabilities	cv	cv	cv	cv	cv	cv
Hispanic Female Non-English Learner with Disabilities	cv	cv	cv	cv	cv	cv
Hispanic Female Non-English Learner without Disabilities	cv	cv	cv	cv	cv	cv
Hispanic Male	cv	cv	cv	cv	cv	cv
Hispanic Male without Disabilities	cv	cv	cv	cv	cv	cv
Hispanic Male English Learner	cv	cv	cv	cv	cv	cv
Hispanic Male Non-English Learner	cv	cv	cv	cv	cv	cv
Hispanic Male English Learner without Disabilities	cv	cv	cv	cv	cv	cv
Hispanic Male Non-English Learner without Disabilities	cv	cv	cv	cv	cv	cv
Caucasian	cv	cv	cv	cv	cv	cv

			201	9-2020		
Caucasian Students with Disabilities	cv	CV	cv	cv	cv	CV
Caucasian Students without Disabilities	cv	CV	cv	cv	CV	cv
Caucasian Non-English Learner	CV	CV	CV	CV	CV	cv
Caucasian Non-English Learner with Disabilities	CV	CV	cv	CV	CV	CV
Caucasian Non-English Learner without Disabilities	CV	CV	CV	CV	CV	cv
Caucasian Female	CV	CV	cv	CV	CV	CV
Caucasian Female with Disabilities	CV	CV	cv	CV	CV	CV
Caucasian Female without Disabilities	CV	CV	CV	CV	CV	cv
Caucasian Female Non-English Learner	CV	CV	CV	CV	CV	cv
Caucasian Female Non-English Learner with Disabilities	CV	CV	cv	cv	CV	CV
Caucasian Female Non-English Learner without Disabilities	CV	CV	CV	CV	CV	cv
Caucasian Male	CV	CV	CV	CV	CV	cv
Caucasian Male with Disabilities	CV	CV	CV	CV	CV	cv
Caucasian Male without Disabilities	CV	CV	CV	CV	CV	cv
Caucasian Male Non-English Learner	CV	CV	cv	cv	CV	CV
Caucasian Male Non-English Learner with Disabilities	CV	CV	cv	cv	CV	CV
Caucasian Male Non-English Learner without Disabilities	CV	CV	CV	CV	CV	cv
	Mean Math	Mean ELA	Mean	Mean	Mean ELP	Mean
	VAS	VAS	Content	Science VAS	VAS	Content w/ELP VAS
Grade 3						
All	CV	CV	CV	CV	CV	CV
Students with Disabilities	CV	CV	CV	CV	CV	cv
Students without Disabilities	CV	CV	CV	CV	CV	cv
English Learner	CV	CV	CV	CV	CV	cv
Non-English Learner	CV	CV	CV	CV	CV	CV
English Learner Students with Disabilities	cv	CV	CV	CV	CV	CV
English Learner Students without Disabilities	CV	CV	CV	CV	CV	CV
Non-English Learner Students with Disabilities	CV	CV	CV	CV	CV	CV
Non-English Learner Students without Disabilities	cv	CV	CV	CV	CV	CV
Female	cv	CV	CV	CV	CV	CV
Female Students with Disabilities	cv	CV	CV	CV	CV	CV
Female Students without Disabilities	cv	CV	cv	cv	cv	cv
Female English Learner	cv	CV	cv	cv	cv	cv
Female Non-English Learner	cv	cv	cv	cv	CV	cv
Female English Learner with Disabilities	cv	cv	cv	CV	cv	cv
Female English Learner without Disabilities	cv	cv	cv	CV	cv	cv
Female Non-English Learner with Disabilities	cv	cv	CV	CV	cv	cv
Female Non-English Learner without Disabilities	cv	cv	CV	CV	CV	cv
Male	cv	cv	CV	CV	cv	cv
Male Students with Disabilities	CV	CV	CV	CV	cv	cv
Male Students without Disabilities	cv	cv	CV	CV	cv	cv
Male English Learner	CV	CV	CV	CV	CV	cv
Male Non-English Learner	CV	CV	CV	CV	CV	cv



			204			
			201	9-2020		
Male English Learner with Disabilities	CV	CV	CV	CV	CV	cv
Male English Learner without Disabilities	CV	CV	CV	CV	CV	cv
Male Non-English Learner with Disabilities	CV	CV	CV	CV	CV	cv
Male Non-English Learner without Disabilities	CV	CV	CV	CV	CV	cv
African-American	CV	CV	CV	CV	CV	cv
African-American Students with Disabilities	CV	CV	CV	CV	CV	cv
African-American Students without Disabilities	CV	CV	CV	CV	CV	cv
African-American English Learner	CV	CV	CV	CV	CV	cv
African-American Non-English Learner	CV	CV	CV	CV	CV	cv
African-American English Learner without Disabilities	CV	CV	CV	CV	CV	cv
African-American Non-English Learner with Disabilities	CV	CV	CV	CV	CV	cv
African-American Non-English Learner without Disabilities	cv	CV	cv	cv	cv	cv
African-American Female	cv	CV	cv	cv	cv	cv
African-American Female with Disabilities	cv	cv	cv	CV	cv	CV
African-American Female without Disabilities	cv	CV	CV	CV	CV	cv
African-American Female Non-English Learner	cv	CV	cv	cv	cv	cv
African-American Female Non-English Learner with Disabilities	CV	CV	CV	CV	CV	cv
African-American Female Non-English Learner without Disabilities	CV	cv	CV	CV	CV	cv
African-American Male	CV	CV	CV	CV	CV	cv
African-American Male with Disabilities	CV	CV	CV	CV	CV	cv
African-American Male without Disabilities	CV	cv	CV	CV	CV	cv
African-American Male English Learner	cv	CV	CV	CV	CV	cv
African-American Male Non-English Learner	cv	CV	cv	cv	CV	cv
African-American Male English Learner without Disabilities	cv	CV	cv	cv	CV	cv
African-American Male Non-English Learner with Disabilities	cv	CV	cv	cv	cv	cv
African-American Male Non-English Learner without Disabilities	cv	CV	cv	cv	CV	cv
Hispanic	cv	CV	cv	cv	CV	cv
Hispanic Students with Disabilities	cv	CV	cv	cv	CV	cv
Hispanic Students without Disabilities	cv	CV	CV	CV	CV	cv
Hispanic English Learner	cv	CV	cv	cv	CV	cv
Hispanic Non-English Learner	cv	CV	cv	cv	CV	cv
Hispanic English Learner with Disabilities	cv	CV	cv	cv	cv	cv
Hispanic English Learner without Disabilities	CV	CV	CV	CV	CV	cv
Hispanic Non-English Learner with Disabilities	CV	CV	CV	CV	CV	cv
Hispanic Non-English Learner without Disabilities	cv	cv	CV	CV	CV	cv
Hispanic Female	cv	cv	CV	CV	CV	cv
Hispanic Female with Disabilities	CV	CV	CV	CV	CV	cv
Hispanic Female without Disabilities	cv	cv	cv	CV	cv	CV
Hispanic Female English Learner	cv	CV	cv	CV	CV	CV
Hispanic Female Non-English Learner	cv	CV	cv	CV	CV	CV
Hispanic Female English Learner with Disabilities	cv	cv	CV	CV	CV	CV
Hispanic Female English Learner without Disabilities	cv	cv	CV	CV	CV	CV
Hispanic Female Non-English Learner with Disabilities	cv	cv	CV	CV	CV	CV
Hispanic Female Non-English Learner without Disabilities	cv	cv	cv	cv	cv	CV

			2019	9-2020		
Hispanic Male	CV	cv	cv	cv	CV	cv
Hispanic Male without Disabilities	CV	cv	CV	CV	CV	CV
Hispanic Male English Learner	CV	cv	cv	CV	cv	CV
Hispanic Male Non-English Learner	CV	cv	cv	CV	cv	cv
Hispanic Male English Learner without Disabilities	CV	cv	cv	CV	cv	CV
Hispanic Male Non-English Learner without Disabilities	CV	cv	cv	CV	cv	CV
Caucasian	CV	cv	cv	CV	cv	CV
Caucasian Students with Disabilities	cv	cv	CV	cv	CV	CV
Caucasian Students without Disabilities	cv	cv	CV	cv	CV	CV
Caucasian Non-English Learner	CV	cv	CV	cv	CV	cv
Caucasian Non-English Learner with Disabilities	cv	cv	CV	cv	CV	CV
Caucasian Non-English Learner without Disabilities	CV	cv	cv	CV	cv	CV
Caucasian Female	CV	cv	cv	CV	cv	CV
Caucasian Female with Disabilities	CV	cv	cv	CV	cv	CV
Caucasian Female without Disabilities	CV	cv	cv	CV	cv	CV
Caucasian Female Non-English Learner	CV	CV	CV	CV	CV	cv
Caucasian Female Non-English Learner with Disabilities	CV	cv	cv	CV	CV	CV
Caucasian Female Non-English Learner without Disabilities	CV	CV	CV	CV	CV	cv
Caucasian Male	CV	cv	cv	CV	CV	CV
Caucasian Male with Disabilities	CV	cv	cv	CV	CV	cv
Caucasian Male without Disabilities	CV	cv	cv	CV	CV	CV
Caucasian Male Non-English Learner	CV	cv	cv	CV	CV	CV
Caucasian Male Non-English Learner with Disabilities	CV	CV	CV	CV	CV	CV
Caucasian Male Non-English Learner without Disabilities	CV	CV	CV	CV	CV	CV
	Mean Math VAS	Mean ELA VAS	Mean Content VAS	Mean Science VAS	Mean ELP VAS	Mean Content w/ELP VAS
Grade 4						
All	CV	cv	cv	CV	CV	CV
Students with Disabilities	CV	CV	CV	CV	CV	CV
Students without Disabilities	CV	CV	cv	CV	cv	cv
English Learner						
	CV	cv	cv	cv	cv	cv
Non-English Learner	cv		cv	cv		cv cv
Non-English Learner English Learner Students with Disabilities		cv			cv	
	cv	cv	cv	CV	cv	CV
English Learner Students with Disabilities	cv cv	cv cv	cv	cv cv	cv cv	cv cv
English Learner Students with Disabilities English Learner Students without Disabilities	cv cv	cv cv cv	cv cv	cv cv	cv cv cv	cv cv
English Learner Students with Disabilities English Learner Students without Disabilities Non-English Learner Students with Disabilities	cv cv cv	cv cv cv cv	cv cv cv	cv cv cv	cv cv cv cv	cv cv cv
English Learner Students with Disabilities  English Learner Students without Disabilities  Non-English Learner Students with Disabilities  Non-English Learner Students without Disabilities	cv cv cv cv	cv cv cv cv	cv cv cv cv	cv cv cv cv	cv cv cv cv	cv cv cv cv
English Learner Students with Disabilities  English Learner Students without Disabilities  Non-English Learner Students with Disabilities  Non-English Learner Students without Disabilities  Female	cv cv cv cv	cv cv cv cv cv	cv cv cv cv	cv cv cv cv	cv cv cv cv cv	cv cv cv cv
English Learner Students with Disabilities  English Learner Students without Disabilities  Non-English Learner Students with Disabilities  Non-English Learner Students without Disabilities  Female  Female Students with Disabilities	cv cv cv cv cv	CV CV CV CV CV CV	cv cv cv cv cv	cv cv cv cv cv	cv cv cv cv cv cv	cv cv cv cv cv
English Learner Students with Disabilities  English Learner Students without Disabilities  Non-English Learner Students with Disabilities  Non-English Learner Students without Disabilities  Female  Female Students with Disabilities  Female Students without Disabilities	cv cv cv cv cv cv	CV CV CV CV CV CV	cv cv cv cv cv			
English Learner Students with Disabilities  English Learner Students without Disabilities  Non-English Learner Students with Disabilities  Non-English Learner Students without Disabilities  Female  Female Students with Disabilities  Female Students without Disabilities  Female English Learner	cv cv cv cv cv cv	CV CV CV CV CV CV CV CV	CV CV CV CV CV CV CV	CV CV CV CV CV CV CV	CV CV CV CV CV CV CV CV	cv cv cv cv cv cv

				2019-2020		
Female Non-English Learner with Disabilities	cv	cv	cv	cv	cv	cv
Female Non-English Learner without Disabilities	cv	cv	cv	cv	cv	cv
Male	cv	cv	CV	cv	cv	cv
Male Students with Disabilities	cv	cv	cv	cv	cv	cv
Male Students without Disabilities	cv	cv	cv	cv	cv	cv
Male English Learner	cv	cv	CV	cv	cv	cv
Male Non-English Learner	cv	cv	CV	cv	cv	cv
Male English Learner with Disabilities	cv	cv	CV	cv	cv	cv
Male English Learner without Disabilities	cv	cv	cv	cv	cv	cv
Male Non-English Learner with Disabilities	cv	cv	CV	cv	cv	cv
Male Non-English Learner without Disabilities	cv	cv	CV	cv	cv	cv
African-American	cv	cv	cv	cv	cv	cv
African-American Students with Disabilities	cv	cv	cv	cv	cv	cv
African-American Students without Disabilities	cv	cv	cv	cv	cv	cv
African-American English Learner	cv	cv	CV	cv	cv	cv
African-American Non-English Learner	cv	cv	CV	cv	cv	cv
African-American English Learner without Disabilities	cv	cv	CV	cv	cv	cv
African-American Non-English Learner with Disabilities	cv	cv	cv	cv	cv	cv
African-American Non-English Learner without Disabilities	cv	cv	CV	cv	cv	cv
African-American Female	cv	cv	cv	cv	cv	cv
African-American Female with Disabilities	cv	cv	cv	cv	cv	cv
African-American Female without Disabilities	cv	cv	cv	cv	cv	cv
African-American Female Non-English Learner	cv	cv	CV	cv	cv	cv
African-American Female Non-English Learner with Disabilities	cv	cv	CV	cv	cv	cv
African-American Female Non-English Learner without Disabilities	cv	cv	cv	cv	cv	cv
African-American Male	cv	cv	cv	cv	cv	cv
African-American Male with Disabilities	cv	cv	cv	cv	cv	cv
African-American Male without Disabilities	cv	cv	CV	cv	cv	cv
African-American Male English Learner	cv	cv	cv	cv	cv	cv
African-American Male Non-English Learner	cv	cv	cv	cv	cv	cv
African-American Male English Learner without Disabilities	cv	cv	cv	cv	cv	cv
African-American Male Non-English Learner with Disabilities	cv	cv	cv	cv	cv	cv
African-American Male Non-English Learner without Disabilities	cv	CV	cv	CV	CV	cv
Hispanic	cv	cv	cv	cv	cv	cv
Hispanic Students with Disabilities	cv	cv	cv	cv	cv	cv
Hispanic Students without Disabilities	cv	cv	cv	cv	cv	cv
Hispanic English Learner	cv	cv	cv	cv	cv	cv
Hispanic Non-English Learner	cv	cv	cv	cv	cv	cv
Hispanic English Learner with Disabilities	cv	cv	cv	cv	cv	cv
Hispanic English Learner without Disabilities	cv	cv	cv	cv	cv	cv
Hispanic Non-English Learner with Disabilities	cv	cv	cv	cv	cv	cv
Hispanic Non-English Learner without Disabilities	cv	cv	cv	cv	cv	cv
Hispanic Female	cv	cv	cv	cv	cv	cv
Hispanic Female with Disabilities	cv	cv	cv	cv	cv	cv

			201	9-2020		
Hispanic Female without Disabilities	cv	cv	cv	cv	cv	CV
Hispanic Female English Learner	cv	cv	cv	cv	cv	cv
Hispanic Female Non-English Learner	cv	CV	CV	CV	cv	cv
Hispanic Female English Learner with Disabilities	cv	CV	CV	CV	cv	cv
Hispanic Female English Learner without Disabilities	cv	CV	CV	CV	cv	cv
Hispanic Female Non-English Learner with Disabilities	cv	cv	CV	CV	CV	cv
Hispanic Female Non-English Learner without Disabilities	cv	CV	CV	CV	cv	cv
Hispanic Male	cv	cv	CV	cv	cv	CV
Hispanic Male without Disabilities	cv	cv	CV	cv	cv	CV
Hispanic Male English Learner	cv	CV	CV	CV	cv	cv
Hispanic Male Non-English Learner	cv	CV	CV	CV	cv	cv
Hispanic Male English Learner without Disabilities	cv	CV	CV	CV	cv	cv
Hispanic Male Non-English Learner without Disabilities	cv	CV	CV	CV	cv	cv
Caucasian	cv	cv	CV	cv	cv	CV
Caucasian Students with Disabilities	cv	cv	CV	cv	cv	CV
Caucasian Students without Disabilities	cv	cv	CV	CV	CV	cv
Caucasian Non-English Learner	cv	cv	CV	CV	CV	cv
Caucasian Non-English Learner with Disabilities	cv	cv	cv	cv	cv	cv
Caucasian Non-English Learner without Disabilities	cv	cv	cv	cv	cv	cv
Caucasian Female	cv	cv	cv	cv	cv	cv
Caucasian Female with Disabilities	cv	cv	cv	cv	CV	cv
Caucasian Female without Disabilities	cv	cv	cv	cv	cv	cv
Caucasian Female Non-English Learner	cv	cv	CV	CV	CV	cv
Caucasian Female Non-English Learner with Disabilities	cv	cv	CV	CV	CV	cv
Caucasian Female Non-English Learner without Disabilities	cv	cv	cv	cv	cv	cv
Caucasian Male	cv	cv	CV	CV	CV	cv
Caucasian Male with Disabilities	cv	cv	CV	CV	CV	cv
Caucasian Male without Disabilities	cv	CV	CV	CV	CV	CV
Caucasian Male Non-English Learner	cv	cv	CV	CV	CV	cv
Caucasian Male Non-English Learner with Disabilities	cv	cv	CV	CV	CV	cv
Caucasian Male Non-English Learner without Disabilities	cv	CV	CV	CV	cv	cv
	Mean Mati VAS	n Mean ELA VAS	Mean Content VAS	Mean Science VAS	Mean ELP VAS	Mean Content w/ELP VAS
Grade 5						
All	cv	cv	CV	cv	cv	CV
Students with Disabilities	cv	cv	CV	cv	cv	CV
Students without Disabilities	cv	cv	CV	cv	cv	CV
English Learner	cv	cv	CV	cv	cv	CV
Non-English Learner	cv	cv	CV	cv	cv	CV
English Learner Students with Disabilities	cv	cv	cv	cv	cv	CV
English Learner Students without Disabilities	cv	cv	CV	cv	CV	CV
Non-English Learner Students with Disabilities	cv	CV	CV	cv	CV	CV
Non-English Learner Students without Disabilities	cv	CV	CV	CV	CV	CV
						-

Female   CV
Female Students with Disabilities         CV
Female Students without Disabilities         CV
Female English Learner         CV         CV<
Female Non-English Learner         CV         CV <th< td=""></th<>
Female English Learner with Disabilities         CV
Female English Learner without Disabilities         CV
Female Non-English Learner with Disabilities         CV         C
Female Non-English Learner without Disabilities         CV         CV <t< td=""></t<>
Male         CV         C
Male Students with Disabilities         CV
Male Students without Disabilities         CV
Male English Learner         CV
Male Non-English Learner         CV         C
Male English Learner with Disabilities         CV
Male English Learner without Disabilities         CV         CV </td
Male Non-English Learner with Disabilities         CV         CV<
Male Non-English Learner without Disabilities         CV
African-American CV CV CV CV CV CV CV African-American Students with Disabilities CV CV CV CV CV CV CV African-American Students without Disabilities CV CV CV CV CV CV CV CV African-American English Learner CV African-American Non-English Learner
African-American Students with DisabilitiesCVCVCVCVCVAfrican-American Students without DisabilitiesCVCVCVCVCVAfrican-American English LearnerCVCVCVCVCVCVAfrican-American Non-English LearnerCVCVCVCVCVCV
African-American Students without Disabilities CV CV CV CV CV CV CV CV CV African-American English Learner CV
African-American English Learner CV
African-American Non-English Learner CV CV CV CV CV CV
African-American English Learner without Disabilities CV CV CV CV CV CV
African-American Non-English Learner with Disabilities CV CV CV CV CV CV
African-American Non-English Learner without Disabilities CV CV CV CV CV CV
African-American Female CV CV CV CV CV CV
African-American Female with Disabilities CV CV CV CV CV CV
African-American Female without Disabilities CV CV CV CV CV CV
African-American Female Non-English Learner CV CV CV CV CV CV
African-American Female Non-English Learner with Disabilities CV CV CV CV CV CV
African-American Female Non-English Learner without Disabilities CV CV CV CV CV CV
African-American Male CV CV CV CV CV CV
African-American Male with Disabilities CV CV CV CV CV CV
African-American Male without Disabilities CV CV CV CV CV CV
African-American Male English Learner CV CV CV CV CV CV
African-American Male Non-English Learner CV CV CV CV CV CV
African-American Male English Learner without Disabilities CV CV CV CV CV CV
African-American Male Non-English Learner with Disabilities CV CV CV CV CV CV
African-American Male Non-English Learner without Disabilities CV CV CV CV CV CV
Hispanic CV CV CV CV CV CV
Hispanic Students with Disabilities CV CV CV CV CV CV CV
Hispanic Students without Disabilities CV CV CV CV CV CV CV
Hispanic English Learner CV CV CV CV CV CV



			201	9-2020		
Hispanic Non-English Learner	cv	cv	cv	cv	cv	CV
Hispanic English Learner with Disabilities	CV	CV	cv	cv	CV	cv
Hispanic English Learner without Disabilities	CV	CV	CV	CV	CV	cv
Hispanic Non-English Learner with Disabilities	cv	CV	cv	cv	cv	CV
Hispanic Non-English Learner without Disabilities	cv	CV	cv	cv	cv	CV
Hispanic Female	CV	CV	cv	cv	CV	cv
Hispanic Female with Disabilities	cv	CV	cv	cv	cv	CV
Hispanic Female without Disabilities	CV	CV	CV	CV	CV	cv
Hispanic Female English Learner	CV	CV	CV	CV	CV	cv
Hispanic Female Non-English Learner	CV	cv	cv	CV	CV	CV
Hispanic Female English Learner with Disabilities	CV	cv	cv	CV	CV	CV
Hispanic Female English Learner without Disabilities	CV	cv	cv	CV	CV	CV
Hispanic Female Non-English Learner with Disabilities	CV	CV	CV	CV	CV	cv
Hispanic Female Non-English Learner without Disabilities	CV	CV	cv	CV	CV	cv
Hispanic Male	CV	CV	cv	CV	CV	cv
Hispanic Male without Disabilities	CV	CV	cv	CV	CV	cv
Hispanic Male English Learner	cv	CV	cv	cv	cv	cv
Hispanic Male Non-English Learner	CV	CV	CV	CV	CV	CV
Hispanic Male English Learner without Disabilities	CV	CV	CV	CV	CV	CV
Hispanic Male Non-English Learner without Disabilities	CV	CV	CV	CV	CV	CV
Caucasian	CV	CV	CV	CV	CV	cv
Caucasian Students with Disabilities	CV	cv	cv	CV	CV	cv
Caucasian Students without Disabilities	CV	CV	CV	CV	CV	CV
Caucasian Non-English Learner	CV	CV	CV	CV	CV	CV
Caucasian Non-English Learner with Disabilities	CV	cv	cv	cv	CV	cv
Caucasian Non-English Learner without Disabilities	CV	CV	CV	CV	CV	CV
Caucasian Female	CV	CV	CV	CV	CV	CV
Caucasian Female with Disabilities	CV	CV	CV	cv	CV	cv
Caucasian Female without Disabilities	CV	cv	cv	CV	CV	cv
Caucasian Female Non-English Learner	CV	cv	cv	CV	CV	cv
Caucasian Female Non-English Learner with Disabilities	CV	CV	CV	CV	CV	CV
Caucasian Female Non-English Learner without Disabilities	CV	cv	cv	CV	CV	cv
Caucasian Male	CV	CV	CV	CV	CV	cv
Caucasian Male with Disabilities	CV	CV	CV	CV	CV	cv
Caucasian Male without Disabilities	CV	CV	CV	CV	CV	cv
Caucasian Male Non-English Learner	CV	CV	CV	CV	CV	cv
Caucasian Male Non-English Learner with Disabilities	CV	CV	CV	CV	CV	CV
Caucasian Male Non-English Learner without Disabilities	CV	cv	CV	CV	CV	CV
	Mean Math VAS	Mean ELA VAS	Mean Content VAS	Mean Science VAS	Mean ELP VAS	Mean Content w/ELP VAS
All Grades						
All	CV	CV	CV	CV	CV	CV
Students with Disabilities	cv	CV	CV	CV	cv	CV



			2	2019-2020		
Students without Disabilities	CV	cv	CV	CV	cv	CV
English Learner	CV	cv	CV	CV	cv	CV
Non-English Learner	CV	cv	CV	CV	cv	CV
English Learner Students with Disabilities	CV	cv	CV	CV	cv	CV
English Learner Students without Disabilities	CV	cv	cv	CV	cv	CV
Non-English Learner Students with Disabilities	cv	CV	CV	cv	CV	CV
Non-English Learner Students without Disabilities	CV	cv	CV	CV	cv	CV
Female	CV	cv	CV	CV	cv	CV
Female Students with Disabilities	CV	cv	cv	CV	cv	cv
Female Students without Disabilities	CV	cv	CV	CV	cv	CV
Female English Learner	CV	cv	CV	CV	cv	CV
Female Non-English Learner	CV	cv	CV	CV	cv	CV
Female English Learner with Disabilities	CV	cv	cv	CV	cv	CV
Female English Learner without Disabilities	cv	cv	cv	cv	cv	cv
Female Non-English Learner with Disabilities	cv	CV	cv	cv	cv	cv
Female Non-English Learner without Disabilities	cv	cv	cv	cv	cv	cv
Male	cv	cv	cv	cv	cv	cv
Male Students with Disabilities	cv	cv	cv	cv	cv	CV
Male Students without Disabilities	cv	cv	cv	cv	cv	cv
Male English Learner	cv	cv	cv	cv	cv	cv
Male Non-English Learner	cv	cv	cv	cv	cv	cv
Male English Learner with Disabilities	cv	cv	cv	cv	cv	cv
Male English Learner without Disabilities	cv	CV	cv	cv	cv	cv
Male Non-English Learner with Disabilities	cv	CV	CV	cv	CV	CV
Male Non-English Learner without Disabilities	cv	CV	cv	cv	cv	cv
African-American	cv	CV	cv	cv	cv	cv
African-American Students with Disabilities	cv	CV	CV	cv	CV	CV
African-American Students without Disabilities	CV	cv	cv	CV	cv	CV
African-American English Learner	cv	CV	cv	cv	cv	cv
African-American Non-English Learner	cv	CV	cv	cv	cv	cv
African-American English Learner without Disabilities	cv	CV	CV	cv	CV	CV
African-American Non-English Learner with Disabilities	cv	CV	CV	cv	CV	CV
African-American Non-English Learner without Disabilities	cv	CV	cv	cv	cv	cv
African-American Female	cv	CV	cv	cv	cv	cv
African-American Female with Disabilities	cv	cv	cv	cv	cv	cv
African-American Female without Disabilities	cv	cv	cv	cv	cv	cv
African-American Female Non-English Learner	cv	cv	cv	cv	cv	cv
African-American Female Non-English Learner with Disabilities	cv	cv	cv	cv	cv	cv
African-American Female Non-English Learner without Disabilities	cv	cv	cv	cv	cv	cv
African-American Male	cv	cv	cv	cv	cv	cv
African-American Male with Disabilities	cv	cv	cv	cv	cv	cv
African-American Male without Disabilities	cv	cv	cv	cv	cv	cv
African-American Male English Learner	cv	cv	cv	cv	cv	cv
African-American Male Non-English Learner	cv	cv	cv	cv	cv	cv



				2019-2020		
African-American Male English Learner without Disabilities	cv	cv	cv	cv	cv	cv
African-American Male Non-English Learner with Disabilities	cv	cv	cv	cv	cv	cv
African-American Male Non-English Learner without Disabilities	cv	cv	CV	cv	cv	cv
Hispanic	cv	CV	CV	cv	cv	cv
Hispanic Students with Disabilities	cv	CV	CV	cv	cv	cv
Hispanic Students without Disabilities	cv	cv	CV	cv	cv	cv
Hispanic English Learner	cv	cv	cv	cv	cv	cv
Hispanic Non-English Learner	cv	cv	cv	cv	cv	cv
Hispanic English Learner with Disabilities	cv	cv	cv	cv	cv	cv
Hispanic English Learner without Disabilities	cv	cv	cv	cv	cv	cv
Hispanic Non-English Learner with Disabilities	cv	cv	cv	cv	cv	cv
Hispanic Non-English Learner without Disabilities	cv	cv	cv	cv	cv	cv
Hispanic Female	cv	CV	CV	cv	cv	cv
Hispanic Female with Disabilities	cv	cv	cv	cv	cv	cv
Hispanic Female without Disabilities	cv	cv	cv	cv	cv	cv
Hispanic Female English Learner	cv	cv	cv	cv	cv	cv
Hispanic Female Non-English Learner	cv	cv	cv	cv	cv	cv
Hispanic Female English Learner with Disabilities	cv	cv	cv	cv	CV	cv
Hispanic Female English Learner without Disabilities	cv	cv	cv	cv	CV	cv
Hispanic Female Non-English Learner with Disabilities	cv	cv	cv	cv	CV	cv
Hispanic Female Non-English Learner without Disabilities	cv	cv	cv	cv	cv	cv
Hispanic Male	cv	cv	cv	cv	cv	cv
Hispanic Male without Disabilities	cv	cv	cv	cv	cv	cv
Hispanic Male English Learner	cv	cv	CV	cv	cv	cv
Hispanic Male Non-English Learner	cv	cv	cv	cv	cv	cv
Hispanic Male English Learner without Disabilities	cv	cv	cv	cv	cv	cv
Hispanic Male Non-English Learner without Disabilities	cv	cv	CV	cv	cv	cv
Caucasian	cv	cv	CV	cv	cv	cv
Caucasian Students with Disabilities	cv	cv	cv	cv	cv	cv
Caucasian Students without Disabilities	cv	cv	CV	cv	cv	cv
Caucasian Non-English Learner	cv	CV	CV	cv	cv	cv
Caucasian Non-English Learner with Disabilities	cv	CV	CV	cv	cv	cv
Caucasian Non-English Learner without Disabilities	cv	cv	CV	cv	cv	cv
Caucasian Female	cv	cv	CV	cv	cv	cv
Caucasian Female with Disabilities	cv	CV	CV	cv	cv	cv
Caucasian Female without Disabilities	cv	cv	cv	cv	cv	cv
Caucasian Female Non-English Learner	cv	cv	cv	cv	CV	cv
Caucasian Female Non-English Learner with Disabilities	cv	cv	cv	cv	CV	cv
Caucasian Female Non-English Learner without Disabilities	cv	cv	cv	cv	cv	cv
Caucasian Male	cv	cv	cv	cv	cv	cv
Caucasian Male with Disabilities	cv	cv	CV	cv	cv	cv
Caucasian Male without Disabilities	cv	cv	cv	cv	CV	cv
Caucasian Male Non-English Learner	cv	cv	cv	cv	CV	cv
Caucasian Male Non-English Learner with Disabilities	cv	cv	CV	cv	cv	cv



	2019-2020					
Caucasian Male Non-English Learner without Disabilities	cv	cv	cv	cv	cv	cv